SOIR WEDIA GUIDE





MEDIA INFORMATION

- 2 2016 Steelers Schedule
- 3 2015 NFL Final Standings
- 4 2016 NFL Week-by-Week Schedule
- 6 Steelers Staff Directory
- 7 Important Dates
- 8 Steelers Ownership Group
- 9 Training Camp History
- 10 Heinz Field Fun Facts
- 11 Steelers Media Guidelines
- 16 Heinz Field Diagram
- 18 Steelers Community Relations Programs
- 23 Youth Football

FOOTBALL STAFF

- 26 Mike Tomlin Bio
- 29 Coaches/Scouts/Staff Bios

2016 PLAYERS

- 68 Veteran Bios
- 263 2016 Draft Picks
- 267 2016 Rookie Free Agents
- 272 Alphabetical Roster

2015 SEASON IN REVIEW

- 273 Final Regular Season Statistics
- 276 Attendance Figures
- 277 2015 Game Summaries
- 295 Starting Lineups
- 296 Season Highs

STEELERS HISTORY

- 298 History of the Steelers/Timeline
- 306 Steelers Super Bowl Recaps
- 314 Steelers in the Hall of Fame
- 318 Steelers All-Time Uniforms
- 320 Steelers Postseason Experience
- **321** Steelers in the Postseason **323** Steelers/Opponent Longest Plays
- 325 Coldest/Warmest Games-
- Records at Heinz Field

 326 Records/Attendance at
- Three Rivers Stadium
- 327 Monday/Thursday/Saturday/ Sunday Night Results
- 329 Steelers Misc. Records
- 330 Steelers in Overtime
- 332 Biggest Wins/Losses
- 333 The Last Time
- 335 The Last Time (Postseason)
- **338** Division Playoff Races
- 342 Steelers Quarterback Records
- 343 Steelers Attendance Records
- 346 83 Years with the Steelers
- **355** Preseason Results
- **357** Steelers vs. Opponents
- **369** Steelers in the Pro Bowl
- **371** Steelers Honors and Awards
- 377 All-Time Roster
- 388 All-Time Jersey Numbers
- 396 All-Time Draft Picks

STEELERS RECORDS

- 410 All-Time Individual Leaders
- 421 Team Records
- 425 Year-by-Year First Downs
- **426** Year-by-Year Offensive/ Defensive Statistics
- **428** Misc. Offensive/Defensive
- 430 Year-by-Year Leaders
- 438 100/300-Yard Performances
- 458 All-Time Cumulative Statistics

Photo Credits:


All photos Karl Roser/Mike Fabus/Arron Anastasia/ Pittsburgh Steelers except the following:

Al'Svakocie. Pittsburgh skyline page 10. AP/Puskar. Heinz AV/Svakocie. Pittsburgh skyline page 10. Alex page 10. Heinz AV/Svakocie. Pittsburgh skyline page 31. AV/Svakocie. Pittsburgh skyline page 31. AV/Svakocie. Skaeie page 36. AV/Svakocie. Skaeie page 37. AV/Svakocie. Skaeie page 36. AV/Svakocie. Pittsburgh page 37. Av/Svakoc

Design: Actual Size

PRESEASON

STEELERS 2016 Schedule



GAMEI	Friday, Aug. 12 7:00 P.M. (KDKA-TV)	LIONS
GAME 2	Thursday, Aug. 18 7:00 P.M. (KDKA-TV)	PHILADELPHIA EAGLES
E 3	Friday Aug 26	 NEW ORLEANS





BROWNS

1:00 P.M. (CBS/KDKA-TV)

[•] Times and TV network may change due to flexible scheduling. All times are Eastern.

2015 FINAL STANDINGS

AMERICAN FOOTBALL CONFERENCE						
East Division	W	L	T	Pct.	Pts	OP
New England •	12	4	0	.750	465	315
N.Y. Jets	10	6	0	.625	387	314
Buffalo	8	8	0	.500	379	359
Miami	6	10	0	.375	310	389
North Division	W	L	T	Pct.	Pts	OP
Cincinnati •	12	4	0	.750	419	279
Pittsburgh •	10	6	0	.625	423	319
Baltimore	5	11	0	.313	328	401
Cleveland	3	13	0	.188	278	432
South Division	W	L	T	Pct.	Pts	OP
Houston •	9	7	0	.563	339	313
Indianapolis	8	8	0	.500	333	408
Jacksonville	5	11	0	.313	376	448
Tennessee	3	13	0	.188	299	423
West Division	W	L	T	Pct.	Pts	OP
Denver •	12	4	0	.750	355	296
Kansas City •	11	5	0	.688	405	287
Oakland	7	9	0	.438	359	399
San Diego	4	12	0	.250	320	398

NATIONAL FOOTBALL CONFERENCE						
East Division	W	L	T	Pct.	Pts	OP
Washington •	9	7	0	.563	388	379
Philadelphia	7	9	0	.438	377	430
N.Y. Giants	6	10	0	.375	420	442
Dallas	4	12	0	.250	275	374
North Division	W	L	T	Pct.	Pts	OP
Minnesota •	11	5	0	.688	365	302
Green Bay •	10	6	0	.625	368	323
Detroit	7	9	0	.438	358	400
Chicago	6	10	0	.375	335	397
South Division	W	L	T	Pct.	Pts	0P
Carolina •	15	1	0	.938	500	308
Atlanta	8	8	0	.500	339	345
New Orleans	7	9	0	.438	408	476
Tampa Bay	6	10	0	.375	342	417
West Division	W	L	T	Pct.	Pts	0P
Arizona •	13	3	0	.813	489	313
Seattle •	10	6	0	.625	423	277
St. Louis	7	9	0	.438	280	330
San Francisco	5	11	0	.313	238	387



Wild Card Weekend

Saturday, Jan. 9, 2016

Kansas City Chiefs 30, Houston Texans 0

Pittsburgh Steelers 18, Cincinnati Bengals 16

Sunday, Jan. 10, 2016

N Seattle Seahawks 10, Minnesota Vikings 9

Green Bay Packers 35, Washington Redskins 18

Divisional Playoffs

Saturday, Jan. 16, 2016

Arizona Cardinals 26, Green Bay Packers 20

New England Patriots 27, Kansas City Chiefs 20

Sunday, Jan. 17, 2016

Carolina Panthers 31, Seattle Seahawks 24

M Denver Broncos 23, Pittsburgh Steelers 16

Conference Championships Sunday, Jan. 24, 2016

Carolina Panthers 49, Arizona Cardinals 15

M Denver Broncos 20, New England Patriots 18



2016 Pro Bowl

Sunday, Jan. 31, 2016,

at Aloha Stadium in Honolulu, Hawaii

Team Irvin 49, Team Rice 27



Super Bowl 50 Sunday, Feb. 7, 2016, at Levi's Stadium in Santa Clara, Calif.

Denver Broncos 24, Carolina Panthers 10

2016 NATIONAL FOOTBALL LEAGUE SCHEDULE

_					WEEK 7	
hiii	rsday, September 8, 2016		Thursday, September 29, 201	6	Thursday, October 20, 2016	_
	Panthers at Broncos	8:30	49. Dolphins at Bengals	8:25	93. Bears at Packers	8:
	day, September 11, 2016		Sunday, October 2, 2016		Sunday, October 23, 2016	
	Buccaneers at Falcons	1:00	50. Colts at Jaguars		94. Giants at Rams	
	Vikings at Titans	1:00	51. Titans at Texans	1:00	95. Saints at Chiefs	1
	Browns at Eagles	1:00	52. Browns at Redskins	1:00	96. Colts at Titans	1:
	Bengals at Jets	1:00	53. Seahawks at Jets	1:00	97. Vikings at Eagles	1
	Raiders at Saints	1:00	54. Bills at Patriots	1:00	98. Browns at Bengals	1
	Chargers at Chiefs	1:00	55. Panthers at Falcons	1:00	99. Redskins at Lions	1
	Bills at Ravens	1:00	56. Raiders at Ravens	1:00	100. Raiders at Jaguars	1
	Bears at Texans	1:00	57. Lions at Bears	1:00	101. Bills at Dolphins	1
0.	Packers at Jaguars	1:00	58. Broncos at Buccaneers	4:05	102. Ravens at Jets	1
1.	Dolphins at Seahawks	4:05	59. Rams at Cardinals	4:25	103. Buccaneers at 49ers	4
2.	Giants at Cowboys	4:25	60. Saints at Chargers	4:25	104. Chargers at Falcons	4
	Lions at Colts	4:25	61. Cowboys at 49ers	4:25	105. Patriots at Steelers	4
4.	Patriots at Cardinals	8:30	62. Chiefs at Steelers	8:30	106. Seahawks at Cardinals •	8
	day, September 12, 2016		Monday, October 3, 2016		Monday, October 24, 2016	
5.	Steelers at Redskins	7:10	63. Giants at Vikings	8:30	107. Texans at Broncos	8
6.	Rams at 49ers	10:20	Byes: Packers, Eagles		Byes: Panthers, Cowboys	
W	EEK 2		WEEK 5		WEEK 8	
hui	rsday, September 15, 2016		Thursday, October 6, 2016		Thursday, October 27, 2016	Ξ
7.	Jets at Bills	8:25	64. Cardinals at 49ers	8:25	108. Jaguars at Titans	8
un	day, September 18, 2016		Sunday, October 9, 2016		Sunday, October 30, 2016	
8.	49ers at Panthers	1:00	65. Patriots at Browns	1:00	109. Redskins at Bengals	
9.	Cowboys at Redskins	1:00	66. Eagles at Lions	1:00	110. Chiefs at Colts	:
0.	Bengals at Steelers	1:00	67. Bears at Colts	1:00	111. Raiders at Buccaneers	:
1.	Saints at Giants	1:00	68. Titans at Dolphins	1:00	112. Seahawks at Saints	
2.	Dolphins at Patriots	1:00	69. Redskins at Ravens	1:00	113. Lions at Texans	
3.	Chiefs at Texans	1:00	70. Texans at Vikings	1:00	114. Jets at Browns	:
4.	Titans at Lions	1:00	71. Jets at Steelers	1:00	115. Packers at Falcons	
5.	Ravens at Browns	1:00	72. Falcons at Broncos	4:05	116. Patriots at Bills	
6.	Seahawks at Rams	4:05	73. Bengals at Cowboys	4:25	117. Chargers at Broncos	
7.	Buccaneers at Cardinals	4:05	74. Bills at Rams	4:25	118. Cardinals at Panthers	
	Jaguars at Chargers	4:25	75. Chargers at Raiders	4:25	119. Eagles at Cowboys •	1
	Falcons at Raiders	4:25	Giants at Packers	8:30	Monday, October 31, 2016	
		4:25	Monday, October 10, 2016		120. Vikings at Bears	1
1.	Packers at Vikings	8:30	77. Buccaneers at Panthers	8:30	Byes: Ravens, Rams, Dolphins, Giants,	
	day, September 19, 2016		Byes: Jaguars, Chiefs, Saints, Seahawks		Steelers, 49ers	
2.	Eagles at Bears	8:30	WEEK 6		WEEK 9	
W	EEK 3		Thursday, October 13, 2016		Thursday, November 3, 2016	-
hiii	rsday, September 22, 2016		78. Broncos at Chargers	8:25	120. Falcons at Buccaneers	
	Texans at Patriots	8:25	Sunday, October 16, 2016	0.23	Sunday, November 6, 2016	
	day, September 25, 2016	0.23	79. 49ers at Bills	1:00	121. Lions at Vikings	
	Cardinals at Bills	1:00	80. Eagles at Redskins	1:00	122. Eagles at Giants	
	Raiders at Titans	1:00	81. Browns at Titans	1:00	123. Jets at Dolphins	
6.	Redskins at Giants	1:00	82. Ravens at Giants	1:00	124. Jaguars at Chiefs	
7.	Browns at Dolphins	1:00	83. Panthers at Saints	1:00	125. Cowboys at Browns	
3.	Ravens at Jaguars	1:00	84. Jaguars at Bears	1:00	126. Steelers at Ravens	1
	Lions at Packers	1:00	85. Rams at Lions	1:00	127. Saints at 49ers	
).).	Broncos at Bengals	1:00	86. Steelers at Dolphins	1:00	128. Panthers at Rams	
	Vikings at Panthers	1:00	87. Bengals at Patriots	1:00	129. Colts at Packers	
2.		4:05	88. Chiefs at Raiders	4:05	130. Titans at Chargers	
	49ers at Seahawks	4:05	89. Falcons at Seahawks	4:25	131. Broncos at Raiders	
4.	Jets at Chiefs	4:25	90. Cowboys at Packers	4:25	Monday, November 7, 2016	
5.	Chargers at Colts	4:25	91. Colts at Texans •	8:30	132. Bills at Seahawks	
6.	Steelers at Eagles	4:25	Monday, October 17, 2016		Byes: Cardinals, Bears, Bengals, Texans,	
	Bears at Cowboys	8:30	92. Jets at Cardinals	8:30	Patriots, Redskins	

2016 NATIONAL FOOTBALL LEAGUE SCHEDULE

WEEK 10	
Thursday, November 10, 2016	
133. Browns at Ravens	8:25
Sunday, November 13, 2016	
134. Texans at Jaguars	1:00
135. Broncos at Saints	1:00
136. Rams at Jets	1:00
137. Falcons at Eagles	1:00
138. Chiefs at Panthers	1:00
139. Bears at Buccaneers	1:00
140. Vikings at Redskins	1:00
141. Packers at Titans	1:00
142. Dolphins at Chargers	4:05
143. 49ers at Cardinals	4:25
144. Cowboys at Steelers	4:25
145. Seahawks at Patriots •	8:30
Monday, November 14, 2016	
146. Bengals at Giants	8:30
Byes: Bills, Lions, Colts, Raiders	

WEEK 11	
Thursday, November 17, 2016	
147. Saints at Panthers	8:25
Sunday, November 20, 2016	
148. Steelers at Browns	1:00
149. Ravens at Cowboys	1:00
150. Jaguars at Lions	1:00
151. Titans at Colts	1:00
152. Bills at Bengals	1:00
153. Buccaneers at Chiefs	1:00
154. Bears at Giants	1:00
155. Cardinals at Vikings	1:00
156. Dolphins at Rams	4:05
157. Patriots at 49ers	4:25
158. Eagles at Seahawks	4:25
159. Packers at Redskins •	8:30
Monday, November 21, 2016	
160. Texans at Raiders	8:30
Byes: Falcons, Broncos, Jets, Chargers	

WEEK 12	
Thursday, November 24, 2016	i
161. Vikings at Lions	12:30
162. Redskins at Cowboys	4:30
163. Steelers at Colts	8:30
Sunday, November 27, 2016	
164. Titans at Bears	1:00
165. Jaguars at Bills	1:00
166. Bengals at Ravens	1:00
167. Cardinals at Falcons	1:00
168. Giants at Browns	1:00
169. Rams at Saints	1:00
170. 49ers at Dolphins	1:00
171. Chargers at Texans	1:00
172. Seahawks at Buccaneers	4:05
173. Panthers at Raiders	4:25
174. Chiefs at Broncos	4:25
175. Patriots at Jets •	8:30
Monday, November 28, 2016	
176. Packers at Eagles	8:30

WEEK 13	
Thursday, December 1, 2016	
177. Cowboys at Vikings	8:25
Sunday, December 4, 2016	
178. Chiefs at Falcons	1:00
179. Lions at Saints	1:00
180. Rams at Patriots	1:00
181. Broncos at Jaguars	1:00
182. Texans at Packers	1:00
183. Eagles at Bengals	1:00
184. Dolphins at Ravens	1:00
185. 49ers at Bears	1:00
186. Bills at Raiders	4:05
187. Giants at Steelers	4:25
188. Redskins at Cardinals	4:25
189. Buccaneers at Chargers	4:25
190. Panthers at Seahawks	8:30
Monday, December 5, 2016	
191. Colts at Jets	8:30
Byes: Browns, Titans	

WEEK 14	
Thursday, December 8, 2016	
192. Raiders at Chiefs	8:25
Sunday, December 11, 2016	
193. Steelers at Bills	1:00
194. Broncos at Titans	1:00
195. Saints at Buccaneers	1:00
196. Redskins at Eagles	1:00
197. Cardinals at Dolphins	1:00
198. Chargers at Panthers	1:00
199. Bengals at Browns	1:00
200. Bears at Lions	1:00
201. Texans at Colts	1:00
202. Vikings at Jaguars	1:00
203. Jets at 49ers	4:05
204. Falcons at Rams	4:25
205. Seahawks at Packers	4:25
206. Cowboys at Giants •	8:30
Monday, December 12, 2016	
207. Ravens at Patriots	8:30

WEEK 15	
Thursday, December 15, 2016	
208. Rams at Seahawks	8:25
Saturday, December 17, 2016	
209. Dolphins at Jets	8:25
Sunday, December 18, 2016	
210. Packers at Bears	1:00
211. Buccaneers at Cowboys	1:00
212. Jaguars at Texans	1:00
213. Browns at Bills	1:00
214. Eagles at Ravens	1:00
215. Titans at Chiefs	1:00
216. Lions at Giants	1:00
217. Colts at Vikings	1:00
218. Saints at Cardinals	4:05
219. 49ers at Falcons	4:05
220. Patriots at Broncos	4:25
221. Raiders at Chargers	4:25
222. Steelers at Bengals •	8:30
Monday, December 19, 2016	
223 Panthers at Redskins	8.30

WEEK 16	
Thursday, December 22, 2016	
225. Giants at Eagles	8:25
Saturday, December 24, 2016	
226. Dolphins at Bills	1:00
227. Buccaneers at Saints	1:00
228. Jets at Patriots	1:00
229. Titans at Jaguars	1:00
230. Vikings at Packers	1:00
231. Chargers at Browns	1:00
232. Redskins at Bears	1:00
233. Falcons at Panthers	1:00
234. Colts at Raiders	4:05
235. Cardinals at Seahawks	4:25
236. 49ers at Rams	4:25
237. Bengals at Texans	8:25
Sunday, December 25, 2016	
238. Ravens at Steelers	4:30
239. Broncos at Chiefs •	8:30
Monday, December 26, 2016	
240. Lions at Cowboys	8:30

WEEK 17	
Sunday, January 1, 2017	
241. Saints at Falcons	1:00
242. Ravens at Bengals	1:00
243. Giants at Redskins	1:00
244. Texans at Titans	1:00
245. Panthers at Buccaneers	1:00
246. Packers at Lions	1:00
247. Jaguars at Colts	1:00
248. Patriots at Dolphins	1:00
249. Bears at Vikings	1:00
250. Bills at Jets	1:00
251. Cowboys at Eagles	1:00
252. Browns at Steelers	1:00
253. Cardinals at Rams	4:25
254. Raiders at Broncos	4:25
255. Chiefs at Chargers	4:25
256. Seahawks at 49ers	4:25

Sunday night games in Weeks 5-16 subject to change; Week 17 game TBD

STEELERS Staff Directory



ADMINISTRATIVE/FOOTBALL OFFICES

UPMC Rooney Sports Complex

3400 South Water Street Pittsburgh, PA 15203 Phone: 412-432-7800

Administration

Daniel M. Rooney, Chairman Arthur J. Rooneu II. President Arthur J. Rooney Jr., Vice President Diane Lowe, Administrative Assistant Rebecca Mihalcik. Administrative Assistant

Coaching

Mike Tomlin, Head Coach John Mitchell. Assistant Head Coach/ Defensive Line

Todd Haley, Offensive Coordinator Keith Butler, Defensive Coordinator Danny Smith, Special Teams Coordinator James Daniel, Tight Ends Coach Randu Fichtner. Quarterbacks Coach Carnell Lake, Defensive Backs Coach Richard Mann. Wide Receivers Coach Mike Munchak, Offensive Line Coach Jerry Olsavsky, Inside Linebackers Coach Joey Porter, Outside Linebackers Coach James Saxon, Running Backs Coach Shaun Sarrett. Offensive Assistant Steve Meyer, Coaching Assistant Daniel Martin Rooney,

Coaching Assistant Garrett Giemont, Conditioning Coordinator Marcel Pastoor, Conditioning Assistant

Terry Cousin, Player Engagement Coordinator

Chrissy Bulger, Administrative Assistant Mia Daudet, Administrative Assistant Football Operations

Kevin Colbert, Vice President & General Manager Omar Khan, Vice President of Football &

Business Administration Dan Rooney Jr., Player Personnel

Coordinator Phil Kreidler, College Scouting Coordinator Brandon Hunt, Pro Scouting Coordinator

Rick Reiprish, Senior Assistant, College Scouting

Coordinator

Mark Bruener, College Scout Mike Butler, College Scout Dan Colbert, College/Pro Scout Mark Gorscak, College Scout Chidi Iwuoma, BLESTO Scout Bruce McNorton, College Scout Dave Petett, Pro/College Scout Samir Suleiman. Football Administration Karim Kassam, Analytics & Football Research Coordinator

Maureen Mannion, Administrative **Assistant**

Karen Mercalde, Administrative Assistant Denzel Martin, Scouting Intern B.J. McNorton. Scouting Intern

Communications

Burt Lauten. Director of Communications Dominick Rinelli, Public Relations/ Media Manager

Ryan Scarpino, Public Relations Assistant Mike Annarella, Public Relations Intern Football Equipment

Rodgers Freyvogel, Equipment Manager Patrick Noone, Field Manager/Assistant **Equipment Manager**

Adam Regan, Equipment/Field Assistant Derek Rinehart, Equipment Intern Chris Nutile, Equipment Intern Viden

Bob McCartney, Director of Video & Facilities

Andy Lizanich, Assistant Director of Video Todd Lewis, Video Assistant Kory Hartbauer, Video Assistant

Athletic Training

John Norwig, Head Athletic Trainer Jon Andino, Assistant Athletic Trainer/ Physical Therapist

Sonia Gusland, Assistant Athletic Trainer Daveon Lee, Assistant Athletic Trainer

Medical

Dr. Tony Yates, Physician, Internal Medicine Dr. James P. Bradley, Physician,

Orthopedic Surgery Dr. Mark Duca, Physician,

Internal Medicine Dr. Joseph Maroon, Physician, Neurosurgery

Dr. Craig Mauro, Physician, Orthopedic Surgery

Business Office

Mark Hart, Vice President of Planning and Development Bob Tyler, Vice President of Finance Jodie Spagnolli, Controller Kelly Serafin, Payroll/Benefits Coordinator

Jody Lubawski, Stadium Accounting Manager

Barbara Snyder, Stadium Payroll/ Benefits Coordinator

Jacob Bettwy, Merchandise Accounting Manager

Klavin Boyd, Senior Accountant/Analyst Colleen Kimmel, Accounts Payable Specialist

Katrina Smith, Human Resources & Office Manager

Dan Ferens, Business Administration Tyrone Ryan, Receptionist Lauren Pascucci, Front Office Intern Jerry Langan, Stationary Engineer Information Technology

Scott Phelps, Vice President of Technology

Jon Pugliano, Business & Football Systems Manager

Craig Pelat, Network & Security Manager Richard Hilinski, Systems Engineer Joe Veltri, Applications Developer Samuel Mansfield, IT Intern

Steelers.com/Digital and Social Media

Reagan Berube, Director of Content Jeff Brown, Digital Media Manager Zach Galia, Social Media Coordinator Scott Graham, Digital Media Coordinator Stephen Finerty, Executive Producer Christopher Burns, Game Day Producer Brian Tirpak, Video Production Manager Emile Khoury, Video Producer Gerard Schaefer, Video Producer Jason Pischke, Media Production Specialist Missi Matthews, Steelers.com/Steelers

TV Reporter

Bob Labriola, Editor Steelers Digest/ Contributor Steelers.com

Teresa Varley, Assistant Editor Steelers Digest/Contributor Steelers.com Karl Roser, Team Photographer

Jourdan Gottlieb, Digital Media Intern

Community Relations

Jaime Greenwald, Manager of Community Relations Stacie Lawrence, Administrative Assistant

STEELERS Staff Directory



Sales and Marketing

Ryan Huzjak, Vice President Sales & Marketing

A.J. Poole, Director of Corporate Partnerships & Activation

Tim Post, Corporate Partnerships Manager Kathy Wallace, Corporate Partnerships Manager

Melanie Harris, Business Analytics Manager

Marie Zeitler, Partnership Activation Manager

Chelsea Zahn, Partnership Activation Specialist

Leah Scattergood, Partnership Coordinator Amy Regan, Partnership Administrator Kristen Lewandowski. Premium Seating

Sales Manager Melanie Wilmot, Premium Seating Account Executive

Rick Giugliano, Director of Marketing & Events

John Simpson, Event Marketing Manager Mike Marchinsky, Youth and High School Football Marketing Manager

Lynne Molyneaux, Alumni Relations Manager

Jonathan Mancuso, Marketing Coordinator Constance Zelinsky,

Administrative Assistant

Creative Development. Merchandising and eCommerce

Susan McGalla, Vice President of Business Strategy and Creative Development

Tim Carey, Director of Merchandise Operations

Renae McNabb, Administration Assistant for Merchandise Operations

Jessi Sabatini, Strategy Coordinator Lindsay Ebken, Merchandise Manager of Apparel

Amanda Traczuk, Assistant Merchandise Buyer

Emily Bensko, Merchandise Planning Manager

Robb Gedrys, Division Manager -Store Operations & Special Projects Gina Faiola, eComm Merchandise Manager

Stephanie Beck, Manager of Fulfillment and Logistics

Sam Rogiero, Merchandising Manager of Novelties and Stadium

Janice O'Toole, Assistant Merchandising Manager of Novelties and Stadium

Jim Moon, Manager of Allocation, Warehouse and Designated Categories

Danny Williamson, Driver/Warehouse Mark Byrnes, Warehouse Manager

Ron Curtis, Steelers Authentic & Memorabilia Manager

Sheryl Speer, Accounts Payable -Purchasing

Abigail Oxenreiter, Logistics Intern Mike Murphy, Creative Services

Brittany Zeman, Email Marketing Manager

Cait Malay, Email Specialist Suzanne Guzzo. Director of Steelers Nation Unite

Mike Hustava. Steelers Nation Unite Marketing Coordinator

Lindseu Spirk. Steelers Nation Unite Community Management Specialist

GROVE CITY PREMIUM OUTLETS

Susan Kalafut, Store Manager Debbi Gabler, Store Assistant Manager SOUTH HILLS VILLAGE

Courtney Duzyk, Store Manager Dustin Obuchowski, Store Assistant Manager

WESTMORELAND MALL

Corey Flannagan, Store Manager PETERSEN EVENTS CENTER

Michelle Redinger, Manager Brian Rogiero, Store Assistant Manager

Ticket Operations

Ben Lentz, Director of Ticketing Libby Patcher, Season Ticket Assistant Chris McMurtrie, Ticket Office Services Specialist

Rami Qarooni, Ticket Operations Assistant Dave Wolfe, Ticket Sales & Retention Account Executive

Brandon Wrobel, Ticket Sales & Retention Account Executive

Stadium Operations

Jim Sacco, Vice President of Stadium Operations & Management Rob Thompson, Director of Stadium **Event Operations**

Greg Hoyer, Stadium Event Operations Manager

Dave Steiner, Audio/Video Manager Kevin Fleming, Audio/Video Technician

MARKETING/MERCHANDISE/ TICKET OPERATIONS

Heinz Field

100 Art Rooney Avenue Pittsburgh, PA 15212

Main Switchboard: 412-697-7700 Phone: 412-323-1200

Cauce Little Pastoor, Director of Club Events & Operations

Rachel Hornak, Club Events Assistant Meghan McCabe, Club Events Assistant Brian Opacic, Director of Facilities Steve Euerman, Facilities Manager Chris Ecton, Sports Turf Operations Manager

John Fox, Playing Surface Staff Andy Lipinski, Playing Surface Staff Bill Ellinger, Playing Surface Staff Tim Williams, Director of Stadium Security Jim Tabaka, Shipping and Receiving Manager

John Wodarek, Event Operations Dixie Smith, Luxury Suite Manager Heidi Edwards, Project Coordinator Halie Girgash, Stadium Operations Project Assistant

Brittany Bellovich, Administrative Assistant

Geneva Jordan, Receptionist

IMPORTANT DATES

July 28

Team Reports to Training Camp Aua. 12

Preseason Game vs. Detroit

Aug. 18

Team Breaks Camp Aug. 18

Preseason Game vs. Philadelphia

Preseason Game at New Orleans

Roster cut down to 75 players

Sept. 1 Preseason Game at Carolina

Sent. 3 Roster cut down to 53 players

Sept. 4 Club may establish a practice

squad of 10 players.

NFL Kickoff Weekend 2016 Sept. 12

Season Opener at Washington Jan. 7-8 Wild Card Weekend

Ian. 14-15 Divisional Playoffs

AFC/NFC Championships

AFC/NFC Pro Bowl, Orlando, Florida

Super Bowl LI, Houston, Texas

PITTSBURGH STEELERS Ownership Group



Dan Rooney



Art Rooney II



Rob Citrone



Paul Evanson



Jack McGinley



Larry Paul



Stephen Paul



Bruce Rauner



Art Rooney, Jr.



Brian Rooney



John Rooney



Paul Sams



John Stallworth



Benjamin Statler



Scott Swank



David Tepper




Thomas Tull



Peter Varischetti



Mike Wilkins



THE STEELERS have held their annual training camp at several locations throughout club history before settling on their current camp home at Saint Vincent College. The 2016 season marks the 51st consecutive year that the Steelers have held their preseason training camp in Latrobe, Pa. The Steelers' 51-year tenure at Saint Vincent College ranks second (tied with Minnesota) in the NFL for training camp longevity, trailing only the Green Bay Packers, who have held their preseason camp at St. Norbert College in DePere, Wisc., for 59 years. The final two weeks of the Steelers' 1966 training camp were held at Saint Vincent College after beginning camp at the University of Rhode Island.

The Steelers first full camp at Saint Vincent College took place in 1967.

The following is a complete list of places where the Pittsburgh Steelers have held their training camps, along with the years they were there:

LOCATION	YEARS
Moore Field (Pittsburgh, Pa.)	1933-37
St. Francis College (Loretto, Pa.)	1938-40
Hershey, Pa.	1941-42, 1945-46
Philadelphia, Pa.	1943
Waukesha, Wisc.	1944
Alliance College (Cambridge Springs, Pa.)	1947-51
St. Bonaventure College (Allegany, N.Y.)	1952-57
California State Teachers College (California, Pa.)	1958-60
Slippery Rock College (Slippery Rock, Pa.)	1961
West Liberty College (Wheeling, W. Va.)	1962-63
University of Rhode Island (Kingston, R.I.)	1964-66
Saint Vincent College (Latrobe, Pa.)	1966-Present

HEINZ FIELD Fun Facts



OWNER: Sports and Exhibition Authority of Pittsburgh and Allegheny County

DEVELOPER: Pittsburgh Steelers

TENANTS: Pittsburgh Steelers, University of Pittsburgh **ARCHITECT:** HOK Sports

CONSTRUCTION MANAGER: Hunt Construction Group/Mascaro [A Joint Venture]

GROUND BREAKING: June 18, 1999

SQUARE FOOTAGE: 1.49 million square feet

SEATING CAPACITY: 68,400 seats

CLUB SEATING: 8,610 seats

SUITES: 136

CLUB LOUNGES: 3 — UPMC Club & Club West approximately 45,000 square feet, Champions Club 20,000 square feet. RESTROOMS: 25 women's, 25 men's and 8 family.

CONCESSIONS: 50 concession stands.

MERCHANDISE: 16 Novelty Locations, 6 Gift Shops, 5 Program

Stands and 4 Merchandise Locations.

LOCKER ROOMS: Steelers' locker room is 6,000 square feet, Panthers' locker room is 4,600 square feet and both visiting locker rooms are 2,600 square feet. SCOREBOARDS: Heinz Field has two Daktronics HD LED video boards. The video board in the south end zone is 28 x 96 and the during the 2014 offseason a 35 x 72 foot video board was installed in the northwest corner of the stadium. The new board features a 13HD pixel layout and gives fans that had a limited view of the main Daktronics board in the south end a perfect vantage point.

TELEVISION SETS: 650

PLAYING SURFACE: The turf is a blend of four varieties of Kentucky Bluegrass, covering just over two acres. The soil is a twelve inch, sand-based root zone, meeting USGA specifications for particle size. Under the root zone approximately 40 miles of ¾ inch piping heat the soil. Below the heating system there is a four inch layer of pea gravel which contains drain pipes that empty into a 22-inch collector pipe surrounding the perimeter of the field.

SIGHT LINES: 60 feet from sideline to first row and 25 feet from end zone to first row.

ESCALATORS: 5

ELEVATORS: 7 Passenger and 2 Freight

PEDESTRIAN RAMPS: 4


FEDEX GREAT HALL: Located on the ground level of the East side of Heinz Field. The FedEx Great Hall is home to Pittsburgh Steelers and University of Pittsburgh memorabilia, Hall of Fame artifacts, Quaker Steak & Lube and Primanti Brothers. HIGH SCHOOL MURALS: Throughout Heinz Field there are 60 murals from area high schools that have won a WPIAL or City League Football Championship.

WPIAL CHAMPIONS AT HEINZ FIELD: Opened for the 2014 season, the display honors every WPIAL Champion since 2001, the first year of Heinz Field.

SOUTH PLAZA EXPANSION: An additional 2,633 seats were added to Heinz Field prior to the start of the 2015 season. The new seats are a mixture of general reserved seating, club seating and an additional five suites. The South Plaza also offers three new premium concessions, Burgatory, "Mac N'at" and Papa John's Pizza.

HEINZ KETCHUP

Bottles Facts: The bottles are exact replicas—down to the embossed "57" on the bottle's neck—of the Heinz Ketchup 14 ounce glass bottle. Each bottle includes 8,000 pounds of fiberglass, 375 feet of neon tubing and 20,500 light-emitting diodes (LEDs). Each Heinz Ketchup Bottle measures 35 feet X 9 feet and each weighs 8,000 pounds, both totaling 16,000 pounds, the equivalent of 53—300 pound NFL linemen. If the Heinz Ketchup bottles were filled with Heinz Ketchup, they would contain 1,664,000 fluid ounces each. That is enough to give each person seated at Heinz Field at least one 14-ounce bottle of ketchup to take home. If both bottles were emptied, the entire football field would be covered in 3/4 of an inch of ketchup. Approximately 4,500 footballs could fit into each scoreboard ketchup bottle.



MEDIA RELATIONS STAFF

Burt Lauten, Director of Communications
Dominick Rinelli, Public Relations/Media Manager
Ryan Scarpino, Public Relations Assistant
Mike Annarella, Public Relations Intern

MEDIA RELATIONS CONTACT INFORMATION

During the Week:

Direct—(412) 432-7820 Main—(412) 432-7800 Fax—(412) 432-7878 Game Day (Heinz Field):

Press Box—(412) 697-7198 Media Workroom—(412) 697-7700, x-6530

Press Box Fax—(412) 697-7125

Media-Only Site

The Steelers' Media Relations department offers a "Media-Only" section on the team's website, www.steelers.com. This service enables registered media to view the media guide, necessary game releases, stats, rosters, injury reports, quotes and much more, including media policies and information about Heinz Field. To register for this service:

Go to **www.steelers.com** and click on News on the top navigation bar. Media-Only Access will be the last option on the drop down bar. Click on it and register. Once your registration is approved you will receive an automated email.

You can also go directly to http://members.steelers.com/ to register. If you have any problems, please email Teresa Varley at varleyt@steelers.nfl.com.

The Steelers reserve the right to deny access at the team's discretion to the Media-Only portion of the club's website.

PRESS INFORMATION

All Steelers press releases and weekly media packets are distributed via email and are posted on the team's Media-Only site, www.steelers.com/mediarelations/. Most general press releases are also posted on www.steelers.com. Please see the above guidelines to register for the Steelers' Media-Only site.

Please contact Steelers Media Relations to be added to the team's email distribution list for all press releases and media advisories.

Media can access the latest league press information by visiting the NFL's media site at **www.nflmedia.com**. The NFL's official website address is **www.nfl.com**.

Additional NFL news and labor-related information can be found at **www.nfllabor.com**.

DRIVING DIRECTIONS

Directions To Heinz Field From Airport:

- Merge onto I-376 E toward Pittsburgh/Turnpike East/I-79
- I-376 East becomes I-279 North
- Continue on I-279 and take exit 1B on the left toward North Shore
- Turn slight left onto Reedsdale Street.
- Left onto Allegheny Avenue, which becomes North Shore Drive
- \bullet Follow North Shore Drive, which circles Heinz Field.

Directions To Airport From Heinz Field:

- Head South on Art Rooney Avenue toward W General Robinson Street.
- Turn Left onto W General Robinson Street.
- Turn Left onto Tony Dorsett Drive
- Turn left onto Reedsdale Street and merge onto I-279 South toward I-376 East/Fort Pitt Bridge/Airport/Monroeville.
- Continue on I-279 South and it becomes I-376 West.
- Take PA-576-TPKE E exit, EXIT 6, toward US-22/Airport
- Take exit, US 22 West toward Airport.

Directions To Steelers Practice Facility From Airport

- Take Route 60 South toward Pittsburgh, which turns into I-279 North.
- Follow I-279 North through Fort Pitt Tunnel. Get in right lane before entering tunnel.
- right lane before entering tunnel.
 Exit tunnel and follow sign toward 376 East/Mon-
- Get in left lane and exit left at Grant Street exit (it will be your first exit).
- Go through light and make first right turn at next light onto First Avenue.
- Make second left turn onto "B" Street.

roeville.

- . Make first right turn onto Second Avenue.
- Follow Second Avenue past Tenth Street Bridge, and all the way to the Hot Metal Bridge (29th Street).
- Turn right onto Hot Metal Street/29th Street and cross the Hot Metal Bridge.
- At the end of the bridge make an immediate left at the first light onto South Water Street.
- The Steelers offices are located in the fourth building on the right.

Directions To Airport From Steelers Practice Facility

- Turn left out of parking lot and go to first light.
- Turn right at light and cross Hot Metal Bridge.
- Turn left at light onto Second Avenue.
- Follow Second Avenue past 10th Street Bridge (on left) and Armstrong Tunnels (on right).
- Continue past next light and make a left on "B" Street.
- Make first right onto First Avenue and continue two blocks to light.

2016

PITTSBURGH STEELERS Media Guidelines

- Turn left onto Grant Street and stay in left lane.
- Follow signs toward I-279 South/Fort Pitt Tunnel/ Airport.
- Go through Fort Pitt Tunnel and continue on I-279 South and it will turn into US 22 West/US 30 West.
- Take US 22 West toward Airport.

MEDIA INFO

Directions To Steelers Training Camp From Pittsburgh (West)

- Follow I-376 East approximately 12-13 miles to the Pennsylvania Turnpike/I-76.
- Follow the Turnpike/I-76 East for approximately 11 miles.
- Take first exit (Exit #7 Irwin) and follow signs for Route 30 East.
- Continue on Route 30 East for approximately 18 miles.
- As you come down a long hill just before getting to Latrobe, you will see a sign on the right for St. Vincent College at a traffic light.
- Turn left onto the St. Vincent campus.
- Follow the road to the right and loop left to the guard gate.
- If you arrive at Arnold Palmer Airport (on right), you've gone too far on Route 30.

Directions To Steelers Training Camp From East

- Follow Pennsylvania Turnpike/I-76 West to New Stanton.
- Follow Route 119 North to Route 30 East.
- Follow Route 30 East to Latrobe.
- As you come down a long hill just before getting to Latrobe, you will see a sign on the right for St. Vincent College at a traffic light.
- Turn left onto the St. Vincent campus.
- Turn left just prior to the practice fields.
- If you arrive at Arnold Palmer Airport (on right), you've gone too far.

CREDENTIALS

Home Games: Credential requests for Steelers home games must be submitted to credentials@steelers. nfl.com no later than seven days prior to the game. The Steelers reserve the right to deny any request.

Due to recommended security procedures, user names must be provided for every credential that is requested. Please specify which credential users need field access throughout the entire game and those who need pre-game field access only.

All parties should be aware that the names submitted for the credentials must be the names that show up to the stadium with valid government-issued photo identification. Once the credentialed members of the media arrive at Heinz Field, their credential number will be on a security list and matched with a name.

Credentials cannot be transferred or altered on game days or days leading up to the game to reflect a credential user other than the person the credential was issued to by the Steelers organization.

Media who are assigned to cover every Steelers' home game may apply for season credentials. Season-long credentials will be distributed prior to the team's first preseason game.

Media who receive credentials on a game-by-game basis must pick up their credentials at Media Will Call located at Heinz Field next to the Steelers administrative offices entrance on Allegheny Avenue, across from the Carnegie Science Center. Government-issued photo identification is required to pick up credentials at Will Call.

Due to recommended security procedures, the Steelers do not mail out credentials.

Road Games: Pittsburgh media traveling to Steelers' road games must submit their requests to credentials@steelers.nfl.com no later than seven days prior to the road game. The Steelers reserve the right to deny any request.

GAME DAY

Parking

Parking at and around Heinz Field is limited and not all credentialed media will receive a parking pass. Following are additional game day parking recommendations for media who do not receive parking passes:

Utilize parking areas Downtown, in Station Square, Rivers Casino garage or one of the Port Authority's Park and Ride Lots.

Downtown parking is available at eight (8) Pittsburgh Authority Garages, the Mon Wharf and the Convention Center. Recommended private garages include the Brunner Advertising Building, the PPG Building, Fifth Avenue Place and US Steel Building.

From Downtown parking lots, media can access Heinz Field via sidewalks on the Roberto Clemente Bridge and the Ft. Duquesne Bridge.

Reserved, pre-sold parking lots around the stadium open five hours before kickoff.

Satellite truck parking requests must be submitted by completing the satellite parking request form which can be obtained by emailing Brittany Bellovich (bellovichb@steelers.nfl.com). Questions regarding satellite parking should be directed to Brittany Bellovich.

Television trucks will park in the satellite truck lot located on Allegheny Avenue, across from the Carnegie Science Center, adjacent to the stadium.

Due to limited space, all requests will not be granted. Requests should be submitted no later than the Monday leading up to a Sunday game.

PITTSBURGH STEELERS Media Guidelines

Will Call

Media Will Call is located at Heinz Field next to the Steelers' administrative offices entrance on Allegheny Avenue, across from the Carnegie Science Center.

All media picking up credentials on game day must do so at Media Will Call.

Media Will Call opens four hours prior to kickoff.

A valid form of government-issued photo identification is required to pick up credentials.

Media Will Call is not the same as the general ticket Will Call window, which is located between the Great Hall and Gate B on the northeast side of Heinz Field.

Phone Lines

Media interested in setting up a game day phone line at Heinz Field should log onto **www.steelers.com/mediaphones**. Please contact Greg Hoyer with any questions at [412] 697-7147.

Frequency Coordinator

Please contact the NFL Game Day Coordinator, Otto Schellin, via email at **GDCSteelers@NFL.com** before game day. Please be advised that the holder of NFL game credentials employing a wireless radio frequency device such as a wireless microphone, communications radio, etc. (cell phones excluded) must register their frequency information. Please distribute the attached info to your media.

Internet

The press box and photo rooms at Heinz Field are equipped with wireless internet access. You will be supplied with this information in those areas.

Directions to Heinz Field Locker Rooms (from Press Box)

Steelers: Exit press box to the left to elevator bank. Take elevator to ground level. Proceed straight through Steelers Administrative Offices lobby to rear doors. Walk through doors approximately 30 feet and Steelers locker room is on your right. For the Steelers interview room, make a sharp right prior to the rear doors of the Steelers lobby.

Visitors: Exit press box to the left to elevator bank. Take elevator to ground level. Proceed straight through Steelers Administrative Offices lobby to rear doors. Proceed through the rear lobby doors and make a left. Follow corridor about 50 yards. The visiting locker room is on your right. The visiting interview room is inside the locker room entrance.

TRAINING CAMP

Credentials

Media seeking credentials to the Steelers training camp at Saint Vincent College (Latrobe, Pa.) must first contact the team's media relations department for approval by emailing **credentials@steelers.nfl.com**. Guidelines will be provided at that time. The Steelers reserve the right to deny media credentials to the team's training camp. Requests will be reviewed on a case-by-case basis.

Check-in

All media covering Steelers training camp must immediately check in at the team's media relations office located at St. Benedict Hall. All media must present a valid photo ID for a media credential.

Credentialed media will receive access to designated areas of the Steelers training camp facility, including the media workroom in Benedict Hall, practice fields and the cafeteria. Interviews are prohibited inside the team's cafeteria. Media members are prohibited from entering the players'/ coaches' dormitory or locker room at any time.

Parking

Upon check-in media will be provided with a parking pass and will be directed to park in the upper parking lot behind the team's dormitories. Parking passes are required for all media attending Steelers training camp.

Interviews

All interview requests must be approved by the Steelers' media relations department.

Players are generally available on the field after each practice. Locker room access is prohibited during training camp. Interviews of any kind are prohibited in the team's cafeteria.

Coach Tomlin is generally available on the field on a daily basis after the team's final practice of the day. On the days when Coach Tomlin holds his weekly press conference, he will not be available to media after practice.

The team's Offensive, Defensive, and Special Teams Coordinators and assistant coaches are generally available after each practice with the approval of the Steelers' media relations department.

All interview requests for Steelers' owners, director of football operations or other football/non-football staff must first be approved by Steelers' media relations. Live shots are allowed in designated areas at Steelers' training camp. Steelers' media relations must be notified in advance of any TV live shots.

TV/radio sit-down interviews must be approved in advance by Steelers' media relations.

Media members are permitted to utilize all social networking tools (Twitter, Facebook, blogging, text alerts, etc.) only during practices that are open to the public.

PITTSBURGH STEELERS Media Guidelines

UPMC Rooney Sports Complex Practice Field Access

MEDIA INFO

Credentialed print and electronic media are allowed to watch Steelers practices in their entirety. All media must be at field level. Media are prohibited from watching practice from the hillside without prior approval from the team's media relations department. Videotaping any portion of practice from the hillside or other remote locations is strictly prohibited. All access guidelines will be explained to media upon arrival.

All photographers (still and video) are allowed to tape warm-ups and individual position drills. Photographers are prohibited from taping any one-on-one or team drills, including 7-on-7 drills or anytime players are in a team formation. All photographers are prohibited from any use of their cameras anywhere on Saint Vincent's campus other than the designated spots on the practice fields and outside of the cafeteria.

Media are allowed to tape stand-ups during the designated periods when video cameras may shoot practice, any other exceptions must be cleared through Steelers' media relations.

Media are prohibited from interacting with players and coaches during practice.

In the event of inclement weather, the team may be forced to practice indoors. Media may be allowed to attend indoor practices (at the team's discretion), but access will be limited.

Media are asked to silence cell phones and pagers before entering the practice area.

The Steelers reserve the right to change their access policy without prior notice.

IN SEASON/OFF-SEASON

UPMC Rooney Sports Complex

All Steelers daily football operations take place at the team's headquarters at the UPMC Rooney Sports Complex and not at Heinz Field. Coaches and players are at Heinz Field only on game days.

All media visiting Steelers headquarters must sign in at the front desk upon arrival and receive a day badge. Badges must be worn at all times.

All media must remain in the team's media workroom while at the team's headquarters. The team's first and second floor lobby areas are not to be used for workspace or to conduct interviews.

Media are to access the practice fields from the first floor only.

Media setting up for sit-down interviews must be chaperoned to designated areas by Steelers' media relations.

Coaching offices and team meeting rooms are off limits to media. Interviews and any videotaping in the Steelers parking lot are prohibited. The team requires all interviews at the team's headquarters only be conducted in the team's locker room and other areas specifically designated by the team's media relations department.

While we understand the importance of breaking news, our expectation is that all media that cover the team will respect club policies that close walk-thru's and offseason workouts to the media, and that media will not resort to alternate means of recording those sessions even from a remote location. Media that continue to violate this request may have their access to the team's practice facility or on game days subject to review.

Press conferences, media availabilities, open practice sessions and other Steelers activities at the UPMC Rooney Sports Complex or Heinz Field may not be broadcast live by an individual or media outlet. This includes the use of social media applications such as Ustream, Periscope and Meerkat, among others.

UPMC Rooney Sports Complex Camera Credential Policy

The Pittsburgh Steelers require all visiting media who intend to use any type of electronic recording device to comply with the following policies when covering the team at club practices or events. The policies govern the online use of audio and video interviews and press conference content on non-game days and weekdays. These rules are designed to enable news organization websites to "illustrate" their coverage of the NFL with daily audio/video sound bites that supplement and complement the work of their reporters and columnists:

- All media members are required to wear credentials when on-site covering the Steelers at team headquarters.
- Camera operators may shoot video and still photos only in designated areas at the Steelers headquarters. These areas include and are limited to the practice field, locker room, media workroom and areas designated by the club's media relations department only. Still photographers do not have access to the locker room.
- Up to 90 seconds per day of audio and/or video of interviews or press conferences with NFL employees (including, but not limited to, players and coaches) or of team practice footage may be used on the Internet by credentialed news organizations. The content may not be used live and may be archived for no more than 24 hours. This applies to both game days and non-game days.

PITTSBURGH STEELERS Media Guidelines

Video/audio material comprised entirely of a credentialed media organization employee providing commentary or analysis, including stand-up video/ audio material shot on the field or at other stadium or club facility locations (subject to generally applicable safety and venue management restrictions or shooting locations and times), may be distributed via media organizations' Internet sites.

The usage conditions are as follows:

- The page featuring the audio/video must provide links to NFL.com and the corresponding club site.
 For example: For more info, go to www.nfl.com and www.steelers.com.
- The content may be used only in an editorial context (such as in links that illustrate stories or in multimedia news sections) and may not be presented in stand alone multimedia entertainment sections of third party websites.
- No integrated advertising is permitted. Footage may appear on pages with banners and contextual ads, but the ads may not be specifically related to the NFL audio/video content.

Practice Field Access

Only local Pittsburgh media are allowed to watch Steelers practices. All access guidelines will be explained to media upon arrival.

Out of town media are prohibited from watching any portion of the team's practices.

All photographers are allowed to tape warm-ups and individual position drills. Photographers are prohibited from taping any one-on-one or team drills, including 7-on-7 drills or anytime the players are in a team formation.

Media are allowed to tape stand-ups during the designated periods when video cameras may shoot practice.

Media may not shoot video of the team leaving the field at the end of practice.

Any other exceptions must be cleared through Steelers' media relations.

Media are prohibited from interacting with players and coaches during practice.

Media are asked to silence cell phones and pagers before entering the practice area.

The Steelers reserve the right to change their access policy without prior notice.

Media are to access the practice fields from the first floor only.

Interviews

All interview requests must be approved by the Steelers' media relations department. The Steelers ask that media respect the privacy of players/coaches/staff and refrain from approaching any members of the organization or their families at their places of residence. Media that continue to violate this request may have their access to the team's practice facility or on game days subjected to review.

Players are generally available in the locker room only at lunchtime and after practice on Wednesdays and Thursdays. Players are available in the locker room after practice only on Fridays. Player interviews are not to be conducted on the practice field or in other areas outside of the locker room, including the parking lot area, without prior approval from the Steelers' media relations department. Still photographers are not allowed in the Steelers' locker room.

Coach Tomlin will hold a weekly press conference every Tuesday at noon in the Steelers' media workroom. He will also be available after practice on Wednesdays and Thursdays (upon request) in the media workroom.

The team's Offensive, Defensive, and Special Teams Coordinators will generally be available on Thursdays. Assistant coaches are available only with the approval of the Steelers' media relations department. The best time to interview assistant coaches is as they leave the field after practice.

Only Coach Tomlin will be available to media on game days. Assistant coaches are not available for interviews on game days.

All interview requests for Steelers' owners, director of football operations or other football/non-football staff must first be approved by Steelers' media relations.

Live shots are allowed in designated areas at Steelers' headquarters. Steelers' media relations must be notified in advance of any TV live shots.

Satellite trucks are required to park on the side of the Steelers' practice facility (near the train tracks). Media must seek prior approval for any exceptions.

TV/radio sit-down interviews must be approved in advance by Steelers' media relations.

Interviews of any kind are prohibited in the team's cafeteria.

Parking

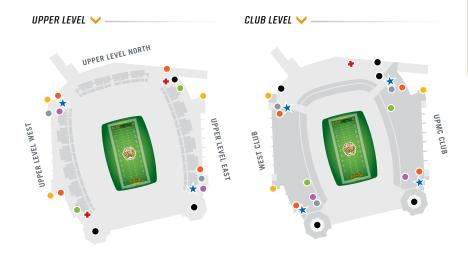
All media are required to park on the opposite side of the Steelers' indoor practice facility from the team's offices.

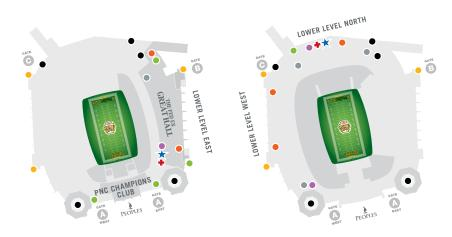
Media with physical disabilities should make prior arrangements with Steelers' media relations for access to handicapped parking.



LOWER LEVEL V

MEDIA INFORMATION





> LOOKING FOR SOMETHING? -

- ATM RESTROOM
- FAMILY
- ESCALATOR
- ★ GUEST SERVICES
- MERCHANDISE FIRST AID



STEELERS Community Outreach Programs



American Heart Association

The Steelers, the NFL and the American Heart Association (AHA) partner on the Play 60 Challenge, a health and fitness program that incorporates physical activity for middle school students into daily classroom and after-school activities. The Steelers also support the AHA's annual Heart Walk.

Art Rooney Scholarship Fund

The Art Rooney Scholarship Fund, in partnership with the Pittsburgh Promise, annually provides college scholarships for three graduating seniors at high schools located on Pittsburgh's North Side, where Art Rooney Sr. himself spent most of his life. The annual Gatorade/ Steelers 5K Race, Fitness Walk and Kids' Kickoff Run is the major fundraiser for the scholarship fund. The event features a 3.1-mile level course on the North Side highlighted by a spectacular finish in Heinz Field.

Breast Cancer Awareness

The Steelers participate in numerous breast cancer awareness initiatives each year, including the NFL's "A Crucial Catch" for Breast Cancer Awareness month, the Susan G. Komen Race for the Cure, player hospital visits and special pink-logoed merchandise sales.

At the breast cancer awareness game in October, the team recognizes local breast cancer survivors in a pregame ceremony. Pink Terrible Towels are distributed to all fans at the game in partnership with UPMC and Ford. In addition, proceeds from the sale of pink Steelers merchandise are donated to breast cancer charities. Many Steelers players wear pink uniform items to bring more awareness to this important cause.

As part of the Steelers' breast cancer awareness activities, players who have a loved one affected by the disease serve as chefs at the "Cooking and Eating for a Healthy Life" class at Magee Women's Hospital of UPMC. In attendance are breast cancer survivors who enjoy the players' efforts in the kitchen.

Members of the Zeta Tau Alpha sorority distribute breast cancer information outside Heinz Field before the breast cancer awareness game.

Cancer Caring Center

A portion of the proceeds from the annual Steelers Style Fashion Show goes to the Cancer Caring Center. A current player chairs the annual Cancer Caring walk and has lunch with the top 10 fundraisers. The Cancer Caring Center is dedicated to helping people diagnosed with cancer, their families and friends cope with the emotional impact of cancer.

CASA

Steelers players annually participate in the CASA (Court Appointed Special Advocates) backpack giveaway. CASA works with children in the child welfare system that are neglected or abused. The advocates serve as a voice for the children in court and other situations to help ensure that every child has a safe, supportive and permanent home.

Catholic Youth Association

The Steelers organization annually supports the Art Rooney Award dinner, named for the team's founder, Art Rooney, Sr. For more than 80 years, Catholic Youth has served the most vulnerable members of our community, children and the elderly. Rob Citrone received the 2016 Art Rooney Award for community leadership.



Children's Hospital of Pittsburgh of UPMC

Children's Hospital of Pittsburgh to bring a smile to kids who are battling health issues. Players participate in various events for patients and their families, including the WDVE Radiothon at the hospital. Children's receives proceeds from the 50/50 raffle at a late season game.

Cystic Fibrosis

Defensive end Cameron Heyward serves as honorary co-chair of the 65 Roses Sports Auction which features several teammates and benefits the Cystic Fibrosis Foundation. The foundation raises funds for research to discover a cure for the disease.

Extra Mile Education Foundation

Head Coach Mike Tomlin serves as a board member of the Extra Mile Education Foundation. The foundation provides support for parochial elementary schools educating children of inner-city families. Extra Mile Education Foundation subsidies make tuition in the schools affordable for disadvantaged families seeking a quality, values-based education.

Gala Pittsburgh Sports Night

Each fall, the Steelers host a "Gala Pittsburgh Sports Night" at Heinz Field to raise much-needed funds for North Side children and their families who attend local Catholic schools. The evening features current and former Steelers players, Pirates and Penguins, as well as athletes from local universities.

Greater Pittsburgh Community Food Bank

Steelers players and Head Coach Mike Tomlin annually donate Thanksgiving turkeys for more than 400 needy families in the Pittsburgh area.



STEELERS Community Outreach Programs



Heroes at Heinz Field

The Steelers annually partner with VA Health Care VISN 4 for a special evening at Heinz Field for Operation Enduring Freedom and Operation Iragi Freedom veterans. Participants, many injured in the war, try out their football skills with the help of Steelers players. The players enjoy the opportunity to thank the "true heroes" for their service to ensure our continued freedom.

Holy Family Institute-Pittsburgh Steelers Courage House

Greta Rooney, wife of Art Rooney II, chairs the annual Courage House Awards luncheon. Each year a Steelers player is chosen as the Ed Block Courage Award winner for overcoming illness or injury. Cornerback William Gay was chosen by his teammates and received the 2015 award from Head Coach Mike Tomlin.

Leukemia/Lymphoma Society Light the Night Walk

For the seventh year in a row in 2015, several Steelers players and family members attended the annual Leukemia & Lymphoma Society Light the Night Walk at Heinz Field in support of Elijah Smith, son of former Steelers defensive end Aaron Smith and his wife Jaimie. who is a leukemia survivor.

Make-A-Wish

The Steelers organization works closely with Make-A-Wish to grant wishes. The wish experiences include meeting favorite players, a behind-the-scenes look at the Steelers practice facility and tickets to a home game. QB Ben Roethlisberger makes an annual donation to Make-A-Wish from his personal foundation.

Daniel Hutto with his favorite Steeler, wide receiver Antonio Brown.

Muscular Dystrophy Association (MDA)

Each year, several current and former Steelers along with mascot Steely McBeam participate in MDA's Pittsburgh Muscle Team which benefits families living with neuromuscular diseases in Western Pennsylvania. At the event, players partner with child ambassadors, who are battling the disease, in a variety of fun activities.

NFL Play 60

The NFL's program for an active generation encourages kids to be physically active for 60 minutes each day in an effort to combat childhood obesity. Many Steelers events incorporate the Play 60 message with players and coaches demonstrating the importance of fitness and activity. The Steelers provide grants to local schools that participate in the Play 60 Challenge. The team partners with the American Dairy Association North East to promote Fuel Up to Play 60 (FUTP60) which encourages students to eat healthy.

NFL Walter Payton Man of the Year

The team's Walter Payton Man of the Year award is given annually to a player who best represents the late Chicago running back's commitment to community. Defensive end Cameron Heyward was the 2015 winner.



Prostate Cancer Awareness

Each September, during prostate cancer awareness month, former Steelers linebacker and prostate cancer survivor Robin Cole hosts a booth outside Heinz Field before a home game to help promote awareness of the disease. Several of Robin's brothers are also survivors, and they lost their father to prostate cancer. In tribute to his dad, and to promote screening and early detection, Robin founded the Obediah Cole Prostate Cancer Foundation.

Rookie Club

The Rookie Club enables first-year Steelers to work as a group in order to gain confidence in their ability to interact with the community. It is an introduction to community service during the players' first year with the team and provides a sense of camaraderie.

Salvation Army - Project Bundle-Up

Players and their families annually take disadvantaged children shopping for winter outerwear as part of the Salvation Army's Project Bundle-Up program. Patricia Rooney, wife of Steelers Chairman Dan Rooney, and Joe DiNardo, retired WTAE-TV weatherman, are founders of the program. In addition, Salvation Army receives a portion of the proceeds from the 50/50 raffle at a late season game.





Steelers Alumni Weekend

Each year the team reunites a group of former players for Alumni Weekend. The weekend includes a fundraising dinner on Saturday night to benefit the UPMC Sports Medicine Concussion Program. The dinner is highlighted by the alumni sharing stories of their playing days and a silent auction. On game day the players are introduced to the fans at halftime.

Steelers Style Fashion Show

The team's annual fashion show features current players and their families modeling clothing from local and national retailers. The show is chaired by Greta & Art Rooney II and Kiya & Mike Tomlin, with two current Steelers players serving as co-captains. Proceeds benefit the UPMC Sports Medicine Concussion Program and the Cancer Caring Center.

Steely McBeam

Mascot Steely McBeam makes appearances at training camp, home games, Children's Hospital and numerous charitable events. For more information, visit www. steelers.com and click on Community.



- Cornerback Ross Cockrell and friend pause for a photo.
- Smiles abound after a great afternoon.

STEELERS Community Outreach Programs



Steelers players and students pose for a "team photo" after a fun activity session.

United Way

2016

MEDIA INFO

The Steelers support the United Way through various events during the year. The annual Hometown Huddle is a program throughout the NFL partnering players with local United Way agencies to encourage volunteerism and giving back to the community. Steelers United Way spokesman Cameron Heyward visits local corporations to encourage support of the annual campaign. Players and staff also participate in the annual Day of Caring.

The Steelers annually host the United Way's campaign kickoff at halftime of a preseason game, featuring three corporate participants in a field goal competition. The winner presents the United Way with its first campaign donation of the year.



Urban Impact Foundation

The Urban Impact Foundation (UIF) is a faith-based, nonprofit corporation which fosters Christian community development on Pittsburgh's North Side. One of the outreaches is through athletic programs and events. Many Steelers players participate in a football clinic held by UIF on Pittsburgh's North Side each summer.

Head Coach Mike Tomlin participates in the annual ManUp Pittsburgh conference which encourages local men to be better fathers and role models.

Veterans/Military

Steelers players visit the local VA Hospitals to spend time with the patients who have served our country. At several home games each year, veterans and active military personnel are honored for their service to the United States. Color guards, representing all branches of the military, are present at each home game.

For Veterans Day, the Steelers honor a veteran from each of the wars going back to World War II.

Westmoreland County Food Bank

Steelers fans attending the night practice at training camp each August help the less fortunate in Westmoreland County by donating food and money to the local food bank. Giant Eagle matches the food donation pound-for-pound which means twice as many residents are fed.

Women's Center and Shelter of Greater Pittsburgh

Cornerback William Gay, whose mother was a victim of domestic violence, provides holiday dinners at the Women's Center & Shelter. The organization works to put a face on domestic violence and, in doing so, aims to help survivors heal, encourage batterers to seek help and build empathy and understanding of this issue. The Steelers also support the center's fundraising efforts.



USA Football Heads Up Program

The Steelers, along with the National Football League and USA Football, are working hard to improve the safety of football at all levels, especially with youth and high school players. USA Football's Heads Up Football program is a comprehensive solution to player safety which promotes coaching education and certification, equipment fitting, concussion recognition and awareness, heat and hydration, and heads up tackling. More than 150,000 coaches nationwide are implementing Heads Up Football in their programs. USA Football will train Player Safety Coaches for local leagues, who will then train the coaches, players and parents for only \$10 per coach within the organization. Learn more at www.usafootball.com.

Youth Football in Steelers Country Show on ROOT Sports

A weekly show completely dedicated to the passion of youth and high school football in Western Pennsylvania, Youth Football in Steelers Country is a must watch for anyone who loves youth football. The show airs each Thursday on ROOT Sports at 6 p.m. and can also be viewed on Steelers.com. The show features great weekly matchups at both levels of youth football, selects a Coach and Player of the Week, and gives a Most Valuable Person award. This award goes to someone who has gone above and beyond and dedicated themselves to making a better team or organization.

High School Football

Each year, the Steelers host four WPIAL Championship Games at Heinz Field in November. Each class champion is then hosted at a Steelers game to honor their accomplishment.

WPIAL Champions at Heinz Field presented by UPMC

An area in the west main concourse of Heinz Field designed to honor the WPIAL Football Champions from 2001-present. The display features the current champions' framed memorabilia, video highlights of the championship games, and mini-helmets of each of the teams in the WPIAL and City Leagues.

PROGRAMS FOR PLAYERS:

Steelers Youth Football Camps

These two-day football camps for boys and girls ages 6-14 offer instruction from the area's best high school coaches and current and former Steelers. Held in June and July at California University of PA, Slippery Rock University of PA and West Allegheny High School in Imperial, these non-contact camps provide instruction on every position, proper tackling, two tickets to a Steelers preseason game, a camp T-shirt and more.

2016 MEDIA INFO

STEELERS Youth Football

Steelers/USA Football Month (August)

The Steelers and USA Football celebrate the start of football during preseason games through in-stadium banners, promos on the Daktronics video board and by inviting youth football teams to enjoy the preseason games. Youth football programs that have been involved with the Steelers Youth Football and USA Football's programs have had the opportunity to send some players to the games, many of which have never seen a game in person before. Among the programs that have benefitted from programs offered include Beaver, Braddock, Gateway, Jeannette, Montour, Moon, North Hills and more.

Gatorade Junior Training Camp

These non-contact camps are free for boys and girls ages 7-14, and hosted at Heinz Field during the Rib and Kickoff Festival and prior to the annual night practice during training camp outside of Latrobe Memorial Stadium. The two hour session emphasizes football fun drills, and teaches proper tackling as well as skills at running back, quarterback, wide receiver and defensive back.

Youth Football Co-Captains

With help from Dick's Sporting Goods, the Steelers have two youth football players serve as co-captains for each home game at Heinz Field. The two players enjoy pregame hospitality, sideline passes for pregame warm-ups and tickets to the game.

Youth Football Games at Halftime

Presented by Dick's Sporting Goods, the Steelers host three youth football games at halftime. Both teams get a series from the 10-yard line in a first and goal scenario, and the crowd goes crazy when they score. The teams also receive game programs, Terrible Towels and team photos.

Youth Football Teams at Training Camp

The Steelers and Dick's Sporting Goods help celebrate Back to Football by inviting youth teams to welcome the Steelers onto the field each day of training camp. The players, decked out in their own jerseys, make a tunnel for the players as they walk to the practice field.



Punt, Pass & Kick

The Steelers and the NFL continue to host the league's longest running grassroots initiative at a late season home game at Heinz Field. The regional championship is held at the team's indoor practice facility during the morning, and those competitors get to enjoy the game at Heinz Field and display their passing talents at halftime.

Youth Football Camp in Mexico

In May, the Steelers headed to Mexico City to host adult and youth football camps for fans of all ages. The camp stressed proper fundamentals that were taught by Steelers defensive end Stephon Tuitt, and Steelers alumni Jerome Bettis, Willie Parker, Antwaan Randle El and Craig Wolfley.

PROGRAMS FOR COACHES:

Steelers Coaching Clinic

This annual youth football coaching seminar incorporates classroom instruction, roundtable discussion and on-field sessions with our Coach of the Week winners. In addition, coaches are educated on Health & Safety with a speaker from the UPMC Concussion Program.

High School Coach of the Week

Each week, a local coach is honored as a High School Coach of the Week. This coach has either led his team to a big victory, an upset win, or done something special in their community. Each winner is invited to a Steelers home game, presented with a certificate, and receives a \$1,000 grant from the Steelers and the National Football League Foundation. A Coach of the Year is also selected, and his program receives a \$2,000 grant to improve his football program.





TOMLIN'S Coaching Experience

Total Coaching Experience 22 Seasons

NFL Coaching Experience 16 Seasons

Coaching Timeline

1995

Virginia Military Institute Wide Receivers

1996

University of Memphis **Graduate Assistant**

Arkansas State University Wide Receivers

Arkansas State University Defensive Backs

1999-2000

University of Cincinnati

Defensive Backs

Tampa Bay Buccaneers Defensive Backs

Minnesota Vikings **Defensive Coordinator**

2007-2016

Pittsburgh Steelers Head Coach

> MIKE TOMLIN Head Coach

Mike Tomlin was named the 16th head coach in Pittsburgh Steelers history on January 22, 2007. Hired at the age of 34, Tomlin became only the third head coach hired by the Steelers since 1969.

Through nine seasons, Tomlin has accomplished many things that have never been done in the team's storied history. His 92-52 regular-season record (.639) is the best start in franchise history, and he became the youngest head coach in NFL history to both coach in and win a Super Bowl when he led the Steelers to a 27-23 victory over the Arizona Cardinals in Super Bowl XLIII (26 years, 323 days). By winning the Super Bowl in only his second season as a head coach, he also became the fastest to win a Super Bowl title in Steelers history.

Over the past three seasons, Tomlin has led the team to an 11-2 record in the month of December/Januaru.

In his nine years as head coach of the Steelers, Tomlin has led Pittsburgh to four AFC North titles, most recently in 2014, and has guided the Steelers to the playoffs six times, including two trips to the Super Bowl (XLIII and XLV). Tomlin has won at least five home games in each of his first nine years, including six at Heinz Field in 2015.

Tomlin has sent a total of 36 selections to the NFL's annual Pro Bowl, including three following the 2015 season. Additionally, Tomlin was appointed by Commissioner Roger Goodell to the NFL's Competition Committee in March, 2013.

Tomlin is one of only seven coaches in league history to win a Super Bowl within his first two seasons as an NFL head coach. Tomlin is the only head coach in Steelers history to lead the team to two Super Bowls in his first four seasons at the helm. including an appearance against the Green Bay Packers in Super Bowl XLV. He is one of only two Steelers head coaches to win three division titles in his first four seasons.

Tomlin is very active in the community and was recognized, along with his wife Kiua, in Februaru, 2013, but he Chuck Cooper Foundation with the Career Achievement in Leadership Diversity and Community Service Award. He has also been a spokesman for the Steelers' and UPMC Sports Medicine's "Don't Hit the Head, Don't Use the Head" program, which is in conjunction with USA Football's Head's Up program that promotes safety in all levels of football. Tomlin also participates in the annual ManUp Pittsburgh conference which encourages local men to be better fathers and role models. In addition, he serves on the board of directors of the Extra Mile Education Foundation, which provides support for parochial elementary schools educating children of inner-city families.

This past year, despite significant injuries to multiple starters, the Steelers finished with a 10-6 record (2nd in the AFC North) and advanced to the Divisional Round of the playoffs following an 18-16 victory over the Cincinnati Bengals in the Wild Card game. The Steelers finished third in the NFL in total offense (1st in the AFC), while the defense posted 48 sacks under first-year defensive coordinator Keith Butler. The 48 sacks were the third-most in the NFL in 2015.

Wide receiver Antonio Brown finished the 2015 season tied for the NFL lead with 136 receptions and finished second with 1,834 receiving yards, both single-season records in team history, while being voted Team MVP. An Associated Press All-Pro first-team and Pro Bowl selection, Brown became the first player in NFL history with consecutive 125catch campaigns while recording a franchise record nine 100-yard games.

MIKE TOMLIN

Quarterback Ben Roethlisberger had another dynamic year in 2015, finishing first in the NFL in passing yards per game (328.2) and 350-yard passing games (six total). With a 40-completion game in 2015, Roethlisberger became the first quarterback in NFL history to register two games with 40 or more completions. He eclipsed 3,500 yards for the third straight season and was selected to the Pro Bowl.

In 2014, Tomlin, who has a defensive coaching background, orchestrated one of the top offensive outputs in team history. The Steelers broke numerous offensive records, including points scored [436], total yards (6,577), passing yards/game (301.6) and total first downs (379).

On an individual basis in 2014, Tomlin guided Roethlisberger, Brown and running back Le'Veon Bell – whom all made the Pro Bowl – to record-setting years. Roethlisberger had personal bests in passing yards (4,952), completions (408) and passing TDs (32, T-2007), while Brown posted 129 receptions, 1,698 receiving yards and 13 receiving TDs. Bell, in his first full year as a starter, who was also named Team MVP, broke the Steelers' records for scrimmage yards (2,215) as well as receptions (83) and receiving yards (854) by a running back.

Arguably one of his best coaching performances may possibly have come in the second half of the 2013 season. Despite an 0-4 and 2-6 start to the season, the Steelers finished the regular season surging to a 6-2 second-half record, falling just short of the playoffs. However, he rallied the team despite numerous injuries on both sides of the ball, to stick together and finished second in the AFC North.

In 2012, Tomlin led the Steelers to a 27-10 victory over the New York Jets in the home opener, becoming the first coach in team history to win his first six home openers. The Steelers finished the season with the top-ranked overall defense [275.8 yards/game] and finished first in passing defense [185.2 yards/game].

In 2011, Tomlin led the Steelers to a 12-4 record, marking the second straight season the team posted 12 wins, which was only the second time in team history it had been achieved. The Steelers finished the season with the top-ranked total defense (271.8 ypg) and scoring defense (14.2 ppg). Pittsburgh posted a 7-1 record at home in 2011, for the second time in Tomlin's career (2007). He also had five players (Roethlisberger, Mike Wallace, Maurkice Pouncey, Troy Polamalu and Brown) selected to the Pro Bowl following the season.

Tomlin's seven road wins during the 2010 regular season tied a Steelers record previously set in 1978 and 2004. The Steelers finished second in total defense under Tomlin's guidance in 2010, allowing only 276.8 yards per game. Pittsburgh led the NFL and set a team record in rushing defense, yielding only 62.8 yards per game [1,004 yards], the third-best total in NFL history dating back to 1970. The Steelers also established an NFL record in 2010 by not allowing an opponent to rush for more than 75 yards in any of their first eight games during the regular season.

In all, the Steelers' defense led the NFL in 2010 in rushing yards allowed (62.8 yds./game), points allowed (232), touchdowns (22), quarterback sacks (48), rushing average (3.0), yards per play (4.5) and yards allowed on first down (4.08). It finished second in the league in passing average (6.31), turnover advantage (+14) and red-zone efficiency (40.0, tied).

Under Tomlin, the Steelers broke new ground on offense in 2009. Pittsburgh's offense ranked seventh in the NFL (ninth passing, 19th rushing) but became the first unit in team history to boast a 4,000-yard passer (Roethlisberger), two 1,000-yard receivers (Hines Ward, Santonio Holmes) and a 1,000-yard rusher (Rashard Mendenhall) in the same season. Pittsburgh's defense ranked fifth in the NFL (third vs. run, 16th vs. pass) while leading the AFC and finishing one shy of the NFL lead with 47 quarterback sacks.

The Steelers continued to be dominant at Heinz Field under Tomlin in 2009. Pittsburgh finished with a 6-2 home record after finishing 7-1 (2007) and 6-2 (2008) at home during Tomlin's first two seasons.

Tomlin finished the 2008 season with a 12-4 record and his second consecutive AFC North Division title, becoming the only Steelers head coach to win division crowns in each of his first two seasons. He

MIKE TOMLIN

also set a record with 22 regular-season wins in his first two years at the helm and is the only Steelers head coach to win at least 10 games in each of his first two seasons. Tomlin's .688 winning percentage [22-10] after two years is the best in Steelers history.

The Steelers' defense was dominant under Tomlin's guidance in 2008, leading the NFL in total defense [237.2], pass defense [156.9], points per game [13.9], total yards per play [3.9], rushing yards per attempt (3.3), passing yards per attempt (4.7) and third-down efficiency (31.4), while finishing second in rushing defense (80.3).

Tomlin led the Steelers to a 10-6 record in 2007 and became just the second coach in team history to post a winning record, win a division title and earn a plauoff berth in his inaugural season. Tomlin began his head coaching career by becoming only the second Steelers head coach to win his first three games. During 2007, the Steelers became just the fifth team in NFL history to win their first four home games by at least 20 points.

Tomlin guided the Steelers to the NFL's top-ranked defense in 2007, yielding only 266.4 yards per game. The Steelers' defense ranked third in the NFL against both the run (89.9 avg.) and the pass (176.5 avg.), and also finished third in the league in total yards allowed per play [4.6]. Pittsburgh's defense led the NFL in passing yards per play (5.7) and first downs allowed per game (15.6), and finished second in the league in points allowed per game [16.8].

The Steelers' offense finished third in the NFL in rushing (135.5 avg.) during Tomlin's first season, sparked by Willie Parker, who led the league in rushing before injuring his leg in Week 16. Roethlisberger enjoyed a record-setting season during Tomlin's first year, establishing new team records for touchdown passes (32) and passer rating (104.1) while earning his first career Pro Bowl appearance.

Tomlin was the NFL's second-youngest head coach in 2007, and he became only the second Steelers' coach in team history to win at least 10 games during his first year at the helm. The Steelers posted a 7-1 record at home in 2007 and were 5-1 in the AFC North (3-0 at home).

Tomlin spent the 2006 season as the Minnesota Vikings' defensive coordinator. That season, the Vikings ranked eighth in the NFL in total defense and first against the run while not allowing a 100-yard rusher the entire season.

Tomlin was the defensive backs coach with the Tampa Bay Buccaneers from 2001-05. In 2002, Tomlin guided one of the most productive defensive backfields in the NFL, culminating with its performance in Super Bowl XXXVII. The secondary recorded four of the team's five interceptions, returning two for touchdowns, to help Tampa Bay capture the franchise's first Super Bowl title.

Before joining Tampa Bay's staff, Tomlin served two seasons as the defensive backs coach at the University of Cincinnati [1999-00]. He took over a secondary that ranked 111th in the nation in pass defense in 1998 and helped them improve to 61st overall in his first season. Under Tomlin's direction in 2000, the Bearcats ranked eighth in the nation in interceptions as well as fourth nationally in total turnovers.

Prior to joining the Cincinnati staff, Tomlin had a short stint on the coaching staff at Tennessee-Martin and then spent two seasons at Arkansas State, coaching wide receivers in 1997 before switching to defensive backs in 1998. Tomlin spent the 1996 season as a graduate assistant at the University of Memphis, where he worked with the Tiger defensive backs and special teams units. He began his coaching career in 1995 as wide receivers coach at Virginia Military Institute.

Tomlin was a three-year starter at wide receiver at William & Mary (1990-94) and finished his career with 101 receptions for 2,054 yards and 20 touchdown catches. A first-team All-Yankee Conference selection in 1994, he established a school record with a 20.2 yards-per-catch average.



MITCHELL'S Coaching Timeline

1973-1976 University of Alabama Defensive Line

1977-1982 University of Arkansas

Defensive Line

Birmingham Stallions (USFL) Defensive Line

Temple University Defensive Ends

1987-1989 Louisiana State University Linebackers

1000

1986

Louisiana State University Defensive Coordinator/ Linebackers

1991-1993 Cleveland Browns

Defensive Line

Pittsburgh Steelers Defensive Line

2007-2016

Pittsburgh Steelers Assistant Head Coach/ Defensive Line

> JOHN MITCHELL Assistant Head Coach/Defensive Line

John Mitchell is in his 23rd season as the Steelers' defensive line coach, ranking him as the longest-tenured current member of the Steelers' coaching staff. He remained with the team following Mike Tomlin's hiring in January of 2007, and he was promoted to assistant head coach.

Mitchell joined the Steelers' coaching staff on January 31, 1994, and is entering his 44th season of coaching, including 15 years at the college level and two in the United States Football League. This will be his 26th season as an NFL coach.

Since Mitchell's arrival in Pittsburgh in 1994, the Steelers' defensive front has helped the team lead the NFL in rush defense five times and finish in the top-10 in the league a total of 17 times. The team only allowed one 100-yard rusher for a stretch of 50 straight regular-season games from 2007-10, and in 2010, the defense allowed only 62.8 rushing yards per game. That figure is a team record and is the third-fewest average in a single season out of any NFL team since the 1970 NFL merger.

In 2015, the Steelers finished fifth in the league in rush defense, allowing 92.1 yards per game to opponents. Pittsburgh also tied for the second-fewest rushing first downs allowed (71) in the NFL and yielded six rushing touchdowns, the second-fewest on the season.

Defensive end Cameron Heyward led the team in sacks for the second consecutive season, as he registered 7.0 sacks in 2015. It marked the first time since 2003-04 that a defensive lineman led the team or tied for the team lead in sacks two straight seasons. Second-year defensive end Stephon Tuitt finished second on the team with a career-high 6.5 sacks in 2015.

Heyward and Tuitt finishing first and second on the team in sacks marked the first time since 1990 that two Steelers' defensive linemen finished first and second on the team in sacks.

Heyward started all 16 games for the first time in his career in 2014, and he set a career-high with 7.5 sacks, tying for the team lead. He became the first defensive lineman since 2004 (Aaron Smith) to lead or tie for the team lead in sacks in a single season. He also led the team with 21 quarterback pressures.

The Steelers' defensive line guided the group to tops in the NFL in total defense and second in rush defense, giving up 90.6 rushing yards per game in 2012. Defensive end Brett Keisel led the team with a career-high 40 quarterback pressures. He also led the line with 58 tackles and had the second-most sacks (4.5) in a single season in his career.

In 2011, the Steelers defense continued to dominate opposing offenses, only giving up 4.5 yards per play, 271.8 yards per game and 14.2 points per game, ranking first in the NFL in all three categories. Pittsburgh put on a defensive showcase in 2010 by leading the NFL in at least eight categories, including total sacks [48] and fewest points allowed (232). They became the first team in NFL history to hold their opponents to 75 or fewer rushing yards in each of their first eight games.

Continued on next page

JOHN MITCHELL



Strong play by Mitchell's line was a huge reason why the Steelers finished the 2008 regular season second overall in the NFL against the run. In 2009, Pittsburgh's defense ranked fifth in the NFL while leading the AFC and finishing one shy of the NFL lead with 47 sacks. Mitchell was instrumental in the development of five-time Pro Bowler Casey Hampton, who became the first Steelers defensive lineman to be named Steelers' MVP or Co-MVP since Hall of Famer Joe Greene in 1970.

A former All-America defensive end for Alabama, Mitchell was the first African-American to play for the University of Alabama. Mitchell's early years in coaching were spent studying under two of college football's greatest coaches, as he was the defensive line coach under Paul "Bear" Bryant at Alabama [1973-76] and the defensive line coach at Arkansas [1977-82] under Lou Holtz.

In 1983, Mitchell made his first move to the professional level. From 1983-85 he served as the defensive line coach for the USFL's Birmingham Stallions. He returned to the college ranks in 1986 as the defensive ends coach at Temple University. Mitchell was then hired by Louisiana State University in 1987. He spent four years at LSU, coaching linebackers (1987-90). In 1990, Mitchell also served as LSU's defensive coordinator, becoming the first African-American defensive coordinator in SEC history.

Mitchell joined the NFL ranks in 1991 with the Cleveland Browns, where he tutored two Pro Bowl defensive tackles, Michael Dean Perry and Rob Burnett. Mitchell accepted his current appointment following three seasons coaching the defensive line for the Browns.

A two-time All-American defensive end at Eastern Arizona Junior College from 1969-70, Mitchell then transferred to Alabama. A starter at defensive end from 1971-72, Mitchell earned All-America honors in 1972. He earned a bachelor's degree in social work in 1972, and in 2009 he was elected into the Alabama Sports Hall of Fame.

Born in Mobile, Ala., Mitchell and his wife, Joyce, live in Pittsburgh.



BUTLER'S Coaching Timeline

1990-1994 University of Memphis Linebackers

1995-1997

University of Memphis Linebackers/Defensive Ends & Special Teams

1998

Arkansas State University Defensive Coordinator & Linebackers

1999-2002

Cleveland Browns Linebackers

2003-2014 Pittsburgh Steelers

Linebackers

2015-2016

Pittsburgh Steelers Defensive Coordinator

KEITH BUTLER Defensive Coordinator

Keith Butler is in his second season as the team's defensive coordinator, after being promoted to the position on January 13, 2015.

Butler had served as the team's linebackers coach for 12 seasons (2003-2014). He was originally hired by the Steelers on January 28, 2003, after serving the previous four seasons (1999-2002) as the linebackers' coach of the Cleveland Browns. Butler remained on the Steelers' staff following Mike Tomlin's hiring in January of 2007.

Butler and Tomlin previously worked together at Memphis in 1996, when Butler coached the linebackers, defensive ends and special teams units, and Tomlin served as the Tigers' defensive backs coach.

Since Butler arrived in Pittsburgh in 2003, he has been instrumental in the development of Steelers' linebackers. He was honored in 2008 when he was named NFL Linebacker Coach of the Year by Pro Football Weekly.

In his first season as the Steelers' defensive coordinator in 2015, Pittsburgh's defense tied for the league lead with seven red zone takeaways. The Steelers' defense also finished in the top-10 in numerous categories, including second in fewest rushing touchdowns allowed (6), third in sacks (48.0), fifth in fewest rushing yards allowed per game (91.2) and sixth in interceptions (17). Pittsburgh's 48.0 sacks and 17 interceptions were both the most the team registered in a single-season since 2010.

In Butler's final season coaching linebackers in 2014, the group was led by Lawrence Timmons, who was selected to his first Pro Bowl. Timmons led the Steelers with 132 tackles, which was good for second-most in the AFC.

Butler also was reunited with James Harrison in 2014. Harrison was signed early in the season due to a number of injuries to the linebacker group. Harrison recorded 5.5 sacks on the year, and he also tied Jason Gildon for the most-multi sack games in team history [17].

In 2013, linebackers Timmons and Jason Worilds led a unit that lost two veterans, Larry Foote and LaMarr Woodley, to season-ending injuries early in the year. Timmons led the team with a career-high 155 tackles. Worilds led the team with a career-high 8.0 sacks.

Butler's linebackers helped Pittsburgh's defense secure the NFL's number-one ranking in 2012. Five different linebackers each recorded four or more sacks in 2012 for the first time in team history, since sacks became an official statistic in 1982. Timmons had a memorable 2012 campaign, as he became the first Steeler to lead the team or tie for the team high in tackles, interceptions and sacks since Joey Porter in 2002.

Continued on next page

FOOTBALL STAFF

KEITH BUTLER



Butler's guidance helped Harrison become one of the league's most elite performers. Harrison, the 2008 NFL Defensive Player of the Year, earned two straight team MVP awards (2007-08), recorded the longest interception return in Super Bowl history (100 yards for a touchdown in Super Bowl XLIII), and he earned five straight Pro Bowl Selections (2007-11). Harrison still holds the team record for sacks in a season, a career-high 16.0 in 2008.

Butler's coaching also guided Woodley, who owns an NFL record for posting 2.0 sacks in each of his first four postseason games. Besides Harrison, Woodley is the only player in team history to record at least 10.0 sacks in three straight seasons (2008-10). The two teamed up to produce the most sacks in a single-season by a duo (27.5) in 2008.

Prior to joining the Browns' staff, Butler spent nine years coaching in the college ranks, beginning at his alma mater, Memphis, where he coached linebackers from 1990-97, and also coached defensive ends and special teams (1995-97). He then served as defensive coordinator and linebackers coach at Arkansas State in 1998.

Butler was selected by the Seattle Seahawks in the second round of the 1978 NFL Draft and played linebacker for 10 seasons (1978-87), all with Seattle. He started 132-of-146 games in his career, and still ranks second on the club's all-time tackles list with 813.

A three-year starter at inside linebacker for Memphis, Butler led the team in tackles his junior and senior seasons. He finished his collegiate career with 384 tackles and seven interceptions. He was named a 1977 Associated Press All-American and played in the 1977 Senior Bowl and Blue-Gray All-Star Game. Butler was born in Anniston, Ala. He and his wife Janet have three sons, Blake, Brandon and Brett.



HALEY'S Coaching Timeline

1995-1996 New York Jets Scouting Department Assistant

1997-2000 New York Jets Wide Receivers/ Offensive Assistant

2001-2003 Chicago Bears Wide Receivers

2004-2005 Dallas Cowboys Wide Receivers

2006
Dallas Cowboys
Passing Game Coordinator/
Wide Receivers

2007-2008
Arizona Cardinals
Offensive Coordinator

2009-2011 Kansas City Chiefs Head Coach

2012-2016
Pittsburgh Steelers
Offensive Coordinator

> TODD HALEY Offensive Coordinator

Todd Haley is in his fifth season as the Steelers' offensive coordinator, after being hired on February 7, 2012. Haley is in his 22nd season in the NFL and his 20th as a coach.

In 2015, the Steelers suffered numerous injuries on offense. Center Maurkice Pouncey and running back Le'Veon Bell each suffered season-ending injuries, and quarterback Ben Roethlisberger did not start five games due to injury. Despite not having these Pro Bowl players, Pittsburgh's offense got significant contributions from all players, as the group managed to rank in the top-five in numerous categories.

The Steelers tied for the NFL lead by averaging 6.3 yards per play. Pittsburgh's offense also ranked third in the league in net yards per game (395.4) and passing yards per game (287.7). The Steelers' offense also tied for fourth in the NFL in points per game (26.4), and the group ranked fifth in the league in plays of 20 or more yards (76) and rushing plays of 20 or more yards (15).

In 2015, Roethlisberger led the league in passing yards per game [328.2], and he set the team's single-season record by completing 68.0% of his passes. Wide receiver Antonio Brown set new single-season team records by recording 136 receptions for 1,834 yards. Running back DeAngelo Williams, in his first season as a Steeler, tied for the league lead with 11 rushing touchdowns, and he totaled 1,274 scrimmage yards.

The Steelers' offense had a record-setting season in 2014, establishing new franchise single-season records in points (436), total net yards (6,577), passing yards per game (301.6), total first downs (379) and individual 100-yard receiving games (12). Pittsburgh's offense also finished first in the NFL in time of possession (32:24), yards per first-down play (6.42) and tied for first (Green Bay) in the NFL in yards per play (6.2). Pittsburgh also scored 30 points seven times on the season to tie a franchise record for most 30-point games in a single season (1975 and 1979).

In 2014, the Steelers became the first NFL team since the 1976 Baltimore Colts to have three different players finish in the top-two in passing yards, receiving yards and scrimmage yards in a single-season.

Roethlisberger threw for a team record 4,952 yards, which was also tied for the most in the NFL (Drew Brees, New Orleans). He also set the single-season team record with 408 completions. Brown set a single-season Steelers' record with 13 receiving touchdowns. Bell set the single-season team record for yards from scrimmage (2,215), receptions by a running back (83), receiving yards for a running back (854) and total first downs (114).

In 2012, his first season as offensive coordinator, the Steelers' offense finished second in the NFL in time of possession [32:07], fourth in red zone scoring [91.8%] and 10th in third-down efficiency [42%].

Prior to joining the Steelers, Haley was the head coach of the Kansas City Chiefs for the majority of three seasons (2009-11). In his second season as the Chiefs' head coach, the team completed the greatest single-season turnaround in franchise history, and the 2010 Chiefs reached the postseason for the first time since 2006.

Continued on next page

TODD HALEY



Following the club's highest win total since 2005, Haley was named the 101 AFC Coach of the Year voted on by national media members and was also awarded NFL Alumni Coach of the Year.

Before becoming head coach of the Chiefs, he served as the Arizona Cardinals' offensive coordinator for two seasons (2007-08). During his tenure with the Cardinals, the team won the club's first division title since 1975 and played in Super Bowl XLIII. Under Haley's guidance, Arizona's offense was one of the league's most explosive units. In 2008, Arizona tied for third in the league with a franchise-record 427 points, finished fourth in total offense, averaging 365.8 yards per game and finished second in the league in passing offense. The Cardinals also became just the fifth team in NFL history to have three wide receivers eclipse 1,000 yards in the same season.

From 1999 to 2006, Haley spent time as wide receivers coach for the Dallas Cowboys, Chicago Bears and New York Jets, helping each team earn a playoff berth. Haley began his NFL career as an assistant in the Jets scouting department in 1995, where he scouted regionally and assisted in player evaluations.

Haley earned a degree in communications from the University of North Florida in 1991. In February of 2010, Haley received the Distinguished Alumni Achievement Award, the highest award given by the University of North Florida Alumni Association, recognizing those who have made a significant contribution to their profession, community and society. He was a member of the golf squads at the University of Florida and the University of Miami, and participated in the NCAA golf tournament during his time with the Gators.

Haley is the son of Dick Haley, former Director of Player Personnel for the Pittsburgh Steelers [1971-91). As a youth, Haley was a ball boy for the Steelers and attended Steelers training camps with his father. Alongside his father, Haley would watch the Steelers' game and practice film.

Haley was born in Atlanta, Ga., but attended Upper St. Clair High School in Pittsburgh, Pa. He and his wife, Chrissy, have four daughters, Taylor, Peyton, Kady and Ella, and one son, Richard Todd, Jr.



SMITH'S Coaching Timeline

1976

Edinboro State Graduate Assistant

1977-1978

Pittsburgh Central Catholic High School Defensive Backs

1979

Clemson University Graduate Assistant

1980-1983

The College of William & Mary Assistant

1984-1986

The Citadel, The Military College of South Carolina Assistant

1987-1994

Georgia Institute of Technology (Georgia Tech) Running Backs/Wide Receivers/Defensive Backs

1995-1998

Philadelphia Eagles Defensive Backs/ Special Teams

1999-2000

Detroit Lions Tight Ends

2001-2003 Buffalo Bills

Special Teams Coordinator

2004-2012

Washington Redskins Special Teams Coordinator

2013-2016

Pittsburgh Steelers Special Teams Coordinator

> DANNY SMITH Special Teams Coordinator

Danny Smith is in his fourth season with the Steelers as the special teams coordinator. Smith was hired on January 31, 2013.

In 2015, the Steelers lost kicker Shaun Suisham for the season in the team's first preseason contest due to a knee injury. Pittsburgh then went through two other kickers (Garrett Hartley and Josh Scobee) before signing Chris Boswell prior to the team's Week 5 game.

Though Boswell had never kicked in an NFL game, he made 29 field goals and 26 PATs for a total of 113 points in just 12 games. He set rookie/first-year single-season team records in field goals made (29), points (113) and field goal percentage (90.6). Boswell's 29 made field goals tied for fifth on the team's single-season field goals made chart.

Smith also was working with a first-year punter, Jordan Berry. Berry set the Steelers' single-season record (since 1976) for the highest percentage of punts downed inside the 20-yard line (47.5). That percentage also placed him third in the NFL in 2015. In addition, Berry tied the team's single-season net punting record with a 39.1 net average.

In 2014, Smith got solid efforts from Suisham and punter Brad Wing. Suisham made 29-of-32 field goal attempts and all 45 of his PATs for a total of 132 points, good for fourth in the AFC. Wing averaged 43.7 yards per punt in his debut NFL season in 2014. His gross punting average was the fifth-highest total in team history for a rookie or first-year player in a single season.

In the Steelers' Week 17 showdown with the Cincinnati Bengals, the AFC North Championship was on the line. Smith's punt return units cleared the way for Antonio Brown to return a punt 71 yards for a touchdown. It marked the second straight season Brown returned a punt for a touchdown against Cincinnati.

In his first season as the Steelers' special teams coordinator in 2013, Suisham had a career year, connecting on 30-of-32 field goals, which are a career high and are tied for the third-most field goals made in a single season in Steelers history. His 93.8 field goal percentage (minimum 15 attempts) also set a new single-season team record.


In addition to being selected to the Pro Bowl as a wide receiver in 2013, Brown was also selected as a return specialist. He recorded a 67-yard punt return for a touchdown in Week 15 versus Cincinnati, which was one of his five returns of 40 or more yards on the season.

Prior to joining Pittsburgh, Smith served as the Washington Redskins' special teams coordinator from 2004-2012. He helped establish Washington's special teams as one of the top coverage and return units in the NFL.

In 2011, Smith's special teams units ranked first in the NFC in kickoff return average allowed (20.8 yards) for the second consecutive season. Also in 2011, Smith guided Graham Gano to a career season. Gano finished the season with a career-high 31 field goals made. In Week 9, Gano set a team record for the longest field goal, when he connected on a 59-yarder.

Continued on next page

DANNY SMITH



The Redskins finished first in the NFC in kickoff return average allowing 19.0 yards per return, and second in the NFC in opponent's average starting position on kickoffs (23.7-yard line) in 2010.

Smith's teams also produced two of the biggest plays of the 2009 Redskins' season. Hunter Smith had an eight-yard touchdown run on a fake field goal in Week 1, and he threw a 35-yard touchdown in Week 10. In doing so, Smith became the first specialist in NFL history to rush for a touchdown and throw a touchdown in the same season.

Smith's units ranked among the best in the NFL in 2006, finishing fourth in the NFL in kickoff coverage and eighth in the NFL in punt coverage. The season was filled with numerous special teams splash plays, including one kickoff return for a touchdown, one punt return for a touchdown, two blocked punts and one blocked field goal.

Prior to joining the Redskins, Smith was the special teams coordinator for the Buffalo Bills (2001-03), coached tight ends for the Detroit Lions (1999-2000), and he split duties as the defensive backs and special teams coach for the Philadelphia Eagles (1995-98).

Smith spent eight years (1987-94) as an assistant coach for Georgia Tech, where he coached running backs, wide receivers and defensive backs. He was on the staff for the Yellow Jackets' 1990 team that was named co-NCAA National Champions.

Smith played defensive back for Edinboro State College from 1971-1975, and he was elected to the Edinboro University Athletics Hall of Fame in 2007. His first collegiate coaching position came as a graduate assistant at his alma mater in 1976. Smith also was an assistant coach at Clemson University (1979), The College of William & Mary (1980-83) and The Citadel, the Military College of South Carolina (1984-86).

Born and raised in Pittsburgh, Pa., Smith attended Pittsburgh Central Catholic High School. He coached at Central Catholic (1977-78), helping tutor future Pro Football Hall of Fame quarterback Dan Marino. Smith is married to Elaine, of Ambridge, Pa. They have three children, Erin, Courtney and Jason.



DANIEL'SCoaching Timeline

1974-1980 Enterprise High School (Enterprise, Ala.) Offensive Line

1981-1992 Auburn University Offensive Line

1993-1996 New York Giants Tight Ends

1997-99, 2001-03 Atlanta Falcons Tight Ends

2000 Atlanta Falcons Offensive Line

2004-2016
Pittsburgh Steelers
Tight Ends

> JAMES DANIEL Tight Ends Coach

James Daniel is in his 13th season coaching tight ends for the Steelers. Daniel, who was hired on January 24, 2004, remained with the team following Mike Tomlin's hiring in January of 2007.

Under Daniel's guidance, former tight end Heath Miller became one of the top pass catchers in franchise history. Miller, who retired on February 19, 2016, left the Steelers as the team's all-time leader in receptions (592), receiving yards (6,569) and receiving touchdowns (45) by a tight end.

Overall, Miller ranks second in career receptions, fourth in receiving yards and receiving touchdowns, and sixth in scrimmage yards (6,577) in Steelers' annals. Miller is one of four players to record 500 receptions, one of five players to record 6,000 receiving yards and one of five players to record 40 receiving touchdowns in team history.

Miller is one of 12 tight ends in NFL history to reach 6,000 career receiving yards, and at the conclusion of the 2015 season, his 592 receptions are the sixth-most in NFL history by a tight end, and his 6,569 career receiving yards are the ninth-most in NFL history at the position group.

In 2015, Miller recorded 500 receiving yards for the ninth straight season to become just the second player in team history to accomplish that feat (Hines Ward). Also in 2015, he became just the second player in team history (Ward) to record at least one reception in 100 straight regular-season games played (Miller, 103).

Miller became the first tight end to ever be selected as team MVP in 2012, the same season he earned his second Pro Bowl selection. Miller earned his first Pro Bowl selection in 2009, the same season he set the team's single-season record for receptions by a tight end [76].

In 2007, Daniel groomed a young group of tight ends that finished the season with 11 receiving touchdowns, which are the most combined receiving touchdowns of any Steelers' tight end corps in team history.

During his tenure with the Atlanta Falcons (1997-2003), Daniel was instrumental in the development of Pro Bowler Alge Crumpler. Daniel began his NFL coaching career as the tight ends coach of the New York Giants from 1993-96. However, Daniel's first experience in the NFL came through the NFL's Fellowship Program in 1988 with the New Orleans Saints, and in 1992 with the Denver Broncos, who were led by Head Coach Dan Reeves. Daniel served under Reeves for his first 11 years in the NFL.

He began his coaching career in the college ranks as the offensive line coach at Auburn University (1981-92) for Head Coach Pat Dye. During Daniel's 12 years at Auburn, the Tigers appeared in nine postseason bowl games, four of his linemen earned All-America honors and several were selected All-SEC.

Prior to Auburn, Daniel coached for seven years at Enterprise High School (Enterprise, Ala.) from 1974-80. During his tenure, 11 of his offensive linemen earned college scholarships.

A native of Wetumpka, Ala., Daniel was a three-year starter (offensive guard) and four-year letter winner at Alabama State University from 1970-73. Daniel is married to Myrtis.



FICHTNER'S Coaching Timeline

1984-1985 Purdue University Student Assistant

1986-1987 University of Michigan **Graduate Assistant**

1988

University of Southern California Volunteer Coach

University of Nevada, Las Vegas (UNLV) **Tight Ends**

1990-1993

University of Memphis Wide Receivers/Quarterbacks

1994-1996

Purdue University Wide Receivers/ **Recruiting Coordinator**

1997-2000

Arkansas State University Offensive Coordinator/ Quarterbacks

2001-2006

University of Memphis Offensive Coordinator/ Quarterbacks

2007-2009

Pittsburgh Steelers Wide Receivers

Pittsburgh Steelers Quarterbacks

> RANDY FICHTNER Quarterbacks Coach

Randy Fichtner is in his seventh season coaching the Steelers' quarterbacks, after spending three seasons as the team's wide receivers coach. Fichtner was hired by Head Coach Mike Tomlin on January 29, 2007.

In Fichtner's six seasons (2010-15) as the team's quarterbacks coach, Ben Roethlisberger has totaled some very impressive numbers. Over that span, he has thrown for 23,693 yards with 145 touchdowns for a passer rating of 95.7, all of which rank in the top-10 in the NFL. Roethlisberger has also been selected to three Pro Bowls in that span (2011, 2014-15).

In addition, Roethlisberger has a completion percentage of 64.7, has thrown 180 passes for at least 25 yards, and he boasts a regular season record of 53-30 during that span.

Despite missing four games due to a knee injury in 2015, Roethlisberger led the NFL in passing yards per game (328.2), and he set a single-season team record by completing 68.0% of his passes. On December 20, 2015, Roethlisberger completed 40 passes against Denver at Heinz Field to become the first quarterback in NFL history to have two 40-completion games in a career.

In Roethlisberger's absence, Fichtner had to prepare quarterbacks Mike Vick and Landry Jones, both of which never started a game for Pittsburgh. Under Fichtner's guidance, Vick and Jones helped lead the team to a 3-2 record in the five games Roethlisberger did not start.

Roethlisberger had a season for the ages in 2014, as he set numerous singleseason team records, including attempts (608), completions (408), passing yards [4,952] and 300-yard games [9]. Roethlisberger also tied his single-season record with 32 touchdown passes (2007) and finished tied for the NFL lead (Drew Brees, New Orleans) in passing yards.

In a Week 8 game vs. Indianapolis in 2014, Roethlisberger set the single-game team record in completions (40), passing yards (522) and passing touchdowns [6]. With his 522-yard performance, he became the first quarterback in NFL history to throw for at least 500 yards in multiple games in a career. The following week, Roethlisberger threw six more touchdowns vs. the Baltimore Ravens to give him an NFL record 12 touchdown passes in a two-game span.

In Fichtner's final year as wide receivers coach in 2009, the Steelers had two 1,000-yard receivers (Hines Ward and Santonio Holmes). In 2008, Ward topped 1,000 yards (1,043) for the fifth time in his career, and Holmes was named MVP of Super Bowl XLIII after he caught nine passes for 131 yards, including the gamewinning touchdown reception with 35 seconds remaining in the fourth quarter.

Fichtner, who instituted the spread offense at Memphis, was an integral part of the Tiger football team for six years. He was hired in 2001 to serve as the offensive coordinator and quarterbacks coach, and his offense re-wrote the Memphis record book for six seasons.

RANDY FICHTNER

Fichtner spent four years (1997-2000) at Arkansas State University. He arrived in Jonesboro as the quarterbacks coach in the spring of 1997 and was promoted to offensive coordinator in August of 1997. During his tenure with the Indians, Fichtner worked with Cleo Lemon, who set virtually every Arkansas State passing and total offense record.

Prior to joining the staff at Arkansas State, Fichtner spent three years at his alma mater, Purdue University, serving as wide receivers coach and recruiting coordinator from 1994-96. His original stint with Memphis came from 1990-94, when he coached wide receivers and quarterbacks. During his tenure, Fichtner worked with future NFL All-Pro Isaac Bruce.

Fichtner worked as a student assistant and graduate assistant at Purdue (1985-86) and at the University of Michigan (1986-87), before serving as a volunteer coach at the University of Southern California in 1988. He landed his first full-time position in 1989 as the tight ends coach at UNLV, and worked for the Rebels for one season before going to Memphis.

A native of Cleveland, Ohio, Fichtner was a standout football player at Meadville Area Senior High School in Meadville, Pa. He played defensive back at Purdue and graduated in 1985 with a bachelor's degree in health promotion.

His father, Ross, played safety for the Cleveland Browns [1960-67] and the New Orleans Saints [1968]. Ross saw action in 106 career games, and he recorded 27 interceptions for 581 yards, three of which were returned for touchdowns. Ross was named second-team All-NFL in 1966 and was a member of the 1964 Browns NFL Championship team.

Fichtner is married to the former Jennifer Parker of Covington, Tenn., and the couple has three children, a son, Nathaniel Ross, and two daughters, Shelby Brooke and Kirby Lynn.



LAKE'S Coaching Timeline

Philadelphia Eagles Training Camp Volunteer

2009 University of California, Los Angeles (UCLA) **Defensive Backs**

Green Bay Packers Coaching Intern

Pittsburgh Steelers Defensive Backs

CARNELL LAKE Defensive Backs Coach

Carnell Lake is in his sixth season with the Steelers as the team's defensive backs coach. He was hired by the Steelers on March 7, 2011.

In 2015, the Steelers' secondary totaled 12 interceptions, two of which were returned for touchdowns. The 12 interceptions by the defensive backs were the most in a single-season by Pittsburgh since 2010. Four defensive backs recorded at least two interceptions, with safety Mike Mitchell leading the group with three.

Cornerback William Gay recorded his fifth career pick-six in 2015, which is tied for the most interceptions returned for touchdowns in Steelers' history. Gay returned an interception 23 yards for a touchdown at Cincinnati on December 13, 2015, which marked his fifth consecutive interception returned for a score, establishing an NFL record.

Lake's coaching throughout the 2014 season guided many young players in the secondary, Cornerbacks Brice McCain and Antwon Blake, who played primarily on special teams throughout their careers, saw significant playing time due to injuries to various players. McCain recorded three interceptions, one of which was returned for a touchdown to seal a Week 5 victory at Jacksonville. Blake saw action in all 16 games, where he recorded one interception, one forced fumble and one fumble recovery.

The secondary also got a boost from veteran cornerback Gay. He set a singleseason career-high with three interceptions, all three of which were returned for touchdowns. Gay's three pick-sixes on the season set a franchise record for a single season, and was tops in the NFL for 2014.

In each of Lake's first three seasons as defensive backs coach, the Steelers finished in the top-10 in pass defense, marking the first time since 1999-2001 that the Steelers finished in the top-10 in pass defense three straight years.

The Steelers' secondary finished top-10 in the league in 2013 in numerous categories, including completion percentage allowed (fifth, 57.8), fewest passing first downs allowed (fifth, 174) and fewest pass plays of 25+ yards allowed (tied-eighth, 25).

Safety Troy Polamalu guided the veteran group in 2013, and earned his eighth Pro Bowl selection for his efforts. Polamalu set a single-season career-high with five forced fumbles. He returned one interception for a touchdown to become just the fifth player in team history to record five career defensive touchdowns. He was named AFC Defensive Player of the Week for his Week 12 performance at Cleveland.

In 2012, the Steelers' secondary led a defense that finished first in the NFL in pass defense for the second straight season, allowing 185.2 passing yards per game. The Steelers' secondary was part of a defense that also allowed the fewest yards per pass attempt (6.04), the fewest pass plays of 25+ yards (19) and the second-fewest yards allowed after the catch [1,376].

CARNELL LAKE

In Lake's first season in 2011, he coached the Steelers' secondary that held 10 teams to 170 net passing yards or less during the regular season. Pittsburgh only gave up 21 pass plays of 25+ yards in 2011, which tied for the fewest allowed in the NFL.

Lake played safety and cornerback for the Steelers (1989-98), the Jacksonville Jaguars (1999-00) and the Baltimore Ravens (2001). Following his retirement from football after the 2001 season, Lake worked in a private business before starting his career in coaching with the Philadelphia Eagles during their 2009 training camp and as an intern with the Green Bay Packers in 2010.

Lake was selected by the Steelers in the second round (34th overall) of the 1989 NFL Draft and won the Joe Greene Great Performance Award, given annually to the Steelers' top rookie. Lake went on to earn five Pro Bowl trips (four with the Steelers and one with the Jacksonville Jaguars). He finished his Steelers' career with 15 fumble recoveries and 16 interceptions. In 1997 Lake was named AFC Defensive Player of the Year, and was later named to the NFL 1990s All-Decade Team.

A three-year starter for the Bruins at outside linebacker, Lake was a first-team All-America selection as a senior (1988) as well as earning the National Football Foundation Hall of Fame Scholar Athlete Award. He was inducted into the UCLA Athletics Hall of Fame in 2000. Lake finished his college career with 45.5 tackles for loss and 25.5 sacks.

Born in Salt Lake City, Utah, Lake moved to California and attended Culver City High School (Culver City, Calif.). He and his wife, Monica, have three children, Siena, Quentin and Austin.



MANN'S Coaching Timeline

1970-1973 Aliquippa High School (Aliquippa, Pa.) Wide Receivers

1974-1979 Arizona State University Wide Receivers

1980-1981 University of Louisville Wide Receivers

Baltimore/Indianapolis Colts Wide Receivers

1985 Cleveland Browns

Wide Receivers/Tight Ends 1986-1993 Cleveland Browns

Wide Receivers

New York Jets Wide Receivers

1995

New York Jets Wide Receivers/Tight Ends

New York Jets Wide Receivers

1997-1998 **Baltimore Ravens** Wide Receivers

1999-2000

Kansas City Chiefs Wide Receivers

Washington Redskins Wide Receivers

2002-2008 Tampa Bay Buccaneers Wide Receivers

Tampa Bay Buccaneers Assistant Head Coach/

Wide Receivers 2013-2016

Pittsburgh Steelers Wide Receivers

> RICHARD MANN Wide Receivers Coach

Richard Mann is in his fourth season as the Steelers' wide receivers coach, after being hired on February 13, 2013. Mann is entering his 32nd season as an assistant coach in the NFL.

In 2015, wide receiver Antonio Brown broke his own franchise single-season records by recording 136 receptions for 1,834 yards. His 136 receptions tied for the NFL lead, and his 1,834 receiving yards were the second-most in the NFL. Brown also set a single-season franchise record by recording nine 100-yard games. On November 8, 2015, against the Oakland Raiders, he set single-game team records in receptions (17), receiving yards (284) and scrimmage yards (306). Brown was named first-team All-Pro by the Associated Press and The Sporting News, and he earned his fourth Pro Bowl selection in 2015.

Wide receiver Markus Wheaton finished seventh in the NFL by averaging 17.0 yards per reception in 2015. Second-year wide receiver Martavis Bryant recorded six receiving touchdowns in 2015 to give him a total of 14 receiving touchdowns in his career, which are the fourth-most in Steelers' history by a player in their first two seasons with the team.

In 2014, Mann's receiving corps totaled 12 individual 100-yard games, setting a new single-season team record. Brown set the single-season team record with 13 receiving touchdowns, and he averaged 106.1 receiving yards per game to become the first receiver in team history to average more than 100.0 yards per game throughout a single season in 2014.

As a rookie, Bryant recorded eight receiving touchdowns in 2014. He became one of four players in NFL history to record seven or more touchdowns in their first seven games. Bryant also recorded a 94-yard touchdown reception, the second-longest pass play in team history. He was honored with the Joe Greene Great Performance Award, given annually to the team's top rookie.

In Mann's first season as wide receivers coach in 2013, Brown was named Steelers' MVP, and veteran wide receiver Jerricho Cotchery led the team with 10 receiving touchdowns.

Prior to joining Pittsburgh, Mann had been assisting and consulting players as they prepare for the NFL Draft as well as coaching in All-Star games. He coached wide receivers for the Tampa Bay Buccaneers from 2002-09, and also served as assistant head coach in his final year in 2009. From 2002-08, the Buccaneers had at least one 1,000-yard receiver in each season, which is the longest streak in franchise history.

One of those receivers was Antonio Bryant. In 2008, Bryant led the team in receptions, receiving yards and receiving touchdowns. For his efforts, he was named Comeback Player of the Year by The Sporting News.

From 2005-07, Joey Galloway had three consecutive 1,000-yard seasons, to become the first player in Buccaneers' history to accomplish the feat. Galloway recorded a career-high 1,287 receiving yards in 2005. During that year, he surpassed the 1,000-yard mark in 11 games, which is the fastest in franchise history.

RICHARD MANN

In 2003, Mann's receiving corps guided the Buccaneers' offense to finish top-10 in the NFL for only the second time in team history, and Keenan McCardell earned a trip to the Pro Bowl. In 2002, Buccaneers' wide receivers totaled 184 receptions for 2,281 yards with 16 receiving touchdowns, as the group helped guide the team to its first and only Super Bowl (XXXVII) victory over the Oakland Raiders.

Prior to joining the Buccaneers, Mann served as the wide receivers coach for the Washington Redskins (2001), the Kansas City Chiefs (1999-2000) and the Baltimore Ravens (1997-98). He also was an assistant with the New York Jets (1994-96) where he coached the wide receivers (1994, 1996) and both the tight ends and wide receivers (1995). While with the Jets, Mann coached Rob Moore, who earned a trip to the Pro Bowl in 1994. Moore is currently the wide receivers coach for the Oakland Raiders.

From 1985-93, Mann served as an assistant coach for the Cleveland Browns. In his first season with the Browns, he coached both the tight ends and wide receivers, and then coached the wide receivers the remainder of his time with Cleveland. During his tenure, Mann coached Hall of Famer Ozzie Newsome and Pro Bowler Webster Slaughter. He got his first NFL coaching job with the Baltimore/Indianapolis Colts (1982-84), coaching wide receivers.

Prior to joining the NFL ranks, Mann served as an assistant at the University of Louisville (1980-81) and at his alma mater, Arizona State University (1974-79). He was a three-year starter for the Sun Devils from 1966-68.

Mann is a native of Aliquippa, Pa. He attended Aliquippa High School and was part of the team's 1964 WPIAL Championship team. Mann coached at Aliquippa from 1970-1973, starting out at the junior high level and then working his way to the high school level, where he coached wide receivers. Mann is a member of the Aliquippa and the Beaver County (Pa.) Halls of Fame. He and his wife, Karen, have four children, daughters Deven and Brittany, and sons Richard II and Mario. Richard II is currently a pro scout for the Washington Redskins.



MUNCHAK'S Coaching Timeline

1994-1996 Houston Oilers Offensive Assistant/Qualitu Control

1997-2010 Houston Oilers/Tennessee Oilers/Tennessee Titans Offensive Line

2011-2012 Tennessee Titans Head Coach

2014-2016 Pittsburgh Steelers Offensive Line

MIKE MUNCHAK Offensive Line Coach

Mike Munchak is in his third season as the offensive line coach for the Steelers, after being hired on January 23, 2014.

Munchak is entering his 35th season in the NFL, having spent 32 of those years as a player, and later as a coach, with the Tennessee Titans/Houston Oilers organization. Munchak served as the head coach of the Tennessee Titans from 2011-2013.

On August 4, 2001, Munchak was recognized for his outstanding playing career when he was inducted into the Pro Football Hall of Fame.

Munchak's group stared in the face of adversity in 2015, as the unit lost Pro Bowl center Maurkice Pouncey to a season-ending leg injury during the preseason, and the group lost tackle/guard Kelvin Beachum to a season-ending knee injury in Week 6. With the "Next man up" approach, center Cody Wallace and offensive tackle Alejandro Villanueva each stepped into the starting lineup and remained there for the entire regular season and postseason.

In 2015, the offensive line helped block for an offense that finished tied for first in the NFL in yards per play (6.3), third in the league in net yards per game (395.4) and net passing yards per game (287.7), tied for fourth in the NFL in points per game (26.4) and fifth in the league in plays of at least 20 yards (76).

In Munchak's first season as the Steelers' offensive line coach in 2014, the line helped block for an offense that set numerous single-season team records and led the NFL in multiple categories.

The team set single-season records in points (436), total net yards (6,577), passing uards per game (301.6) and total first downs (379). Pittsburgh's offense also finished first in the NFL in time of possession [32:24], yards per first-down play (6.42) and tied for first (Green Bay) in the NFL in yards per play (6.2). The Steelers also scored 30 points seven times on the season to tie a franchise record for most 30-point games in a single season (1975 and 1979).

The line helped pave the way for quarterback Ben Roethlisberger, wide receiver Antonio Brown and running back Le'Veon Bell to have record-breaking seasons and all earn Pro Bowl honors. Center Maurkice Pouncey also earned a trip to the Pro Bowl, his fourth honor in five career seasons.

In his three seasons as the head coach of the Titans, Munchak compiled a 22-26 record (.458). He posted 15 wins in his first two seasons as the Titans' head coach, which were the third-most wins by a coach in his first two full seasons with the team. Munchak's first season as head coach in 2011 saw the Titans finish with a 9-7 record, which was the team's first winning season since 2008 and made him one of only two rookie head coaches (Jim Harbaugh, San Francisco 49ers) to post a winning record in 2011.

MIKE MUNCHAK

Prior to taking over as head coach, Munchak spent 14 years (1997-2010) as Tennessee's offensive line coach. During his tenure, four of his offensive linemen totaled 10 Pro Bowl invitations and led the way for five different running backs to total an NFL-high 12 1,000-yard rushing seasons. The Titans ranked seventh in the league in rushing yards (124.5 yards per game) and finished in the top 10 in rushing seven times from 1997-2010. From 1997-2013, the Titans are the only team to produce 16 1,000-yard rushers.

In 2009, Munchak's offensive line group helped pave the way for a 2,000-yard rushing season by Chris Johnson. Johnson became only the sixth player in NFL history to reach that mark and was named the Offensive Player of the Year.

In Munchak's 14 seasons as offensive line coach, only twice did the team start the same five linemen from one season to the next. However, the Titans allowed the second-fewest sacks (28.3 per season) in the NFL from 1997-2010. In 2003, the offensive line provided protection for QB Steve McNair to garner NFL co-MVP honors.

Munchak began his coaching career with the Oilers as an offensive assistant in 1994, before officially becoming an offensive quality control coach for the 1995-96 seasons. Then Titans head coach Jeff Fisher promoted Munchak to offensive line coach prior to the start of the 1997 season, where he remained until he took over as the Titans' head coach in 2011.

The Oilers selected Munchak with the eighth pick in the 1982 NFL Draft, making him the first offensive lineman chosen that year. Munchak played guard for Houston for 12 seasons from 1982-93 and started 156 regular season games (seventh-most in franchise history) and 10 postseason contests. Munchak was selected to nine Pro Bowls (1984-85, '87-'93) during his career and was named to the NFL's 1980s "All-Decade" team. The team retired Munchak's number 63 jersey in 1996 and he was inducted into the Titans/Oilers Hall of Fame in 1999.

Munchak played his collegiate football at Penn State from 1979-81 and earned a business degree. Among his many honors, he is also a member of the Pennsylvania, Texas and Polish-American Sports Halls of Fame.

Munchak is a native of Scranton, Pa., and is married to Marci. They have two grown daughters, Alexandria and Julie.



OLSAVSKY'S Coachina Timeline

Thomas Jefferson High School (Jefferson Hills, Pa.) Volunteer

ennn

Chaney High School (Youngstown, Ohio) Volunteer

2001

Duquesne University Volunteer

2002

University of North Carolina Assistant Strength Coach

Youngstown State University Linebackers Coach

2010-2014

Pittsburgh Steelers Defensive Assistant

2015-2016

Pittsburgh Steelers Inside Linebackers

> JERRY OLSAVSKY Inside Linebackers

Jerry Olsavsky is in his second season as the team's inside linebackers coach. Olsavsky was promoted to his current position on February 6, 2015.

In Olsavsky's first season coaching the inside linebackers, the unit was once again led by Lawrence Timmons. Timmons finished the season with 119 tackles, 5.0 sacks, one interception and one forced fumble. It marked the fourth straight season Timmons recorded at least 100 tackles and the third straight season he led the team in tackles.

Second-year player Ryan Shazier finished second on the team in tackles, while adding 3.5 sacks and two forced fumbles, despite missing four games due to various injuries. In Week 2 vs. San Francisco, Shazier had a breakout game, recording 15 tackles, one sack, one forced fumble and one fumble recovery. Shazier also led the team in tackles [20] and forced fumbles [2] during the postseason.

Another member of Olsavsky's group, Vince Williams, led the team with 11 special teams tackles.

Prior to his promotion, Olsavsky was a defensive assistant for five seasons. He assisted all areas of the defensive staff in their daily operations.

In Olsavsky's five years as a defensive assistant, the Steelers' defense ranked top-two in the league in total defense three times, including back-to-back years [2011-12] as the number-one ranked defense.

A 10-year NFL veteran, Olsavsky spent seven seasons coaching linebackers for Youngstown State University. Prior to coaching at Youngstown State, Olsavsky spent one year as an assistant strength coach at the University of North Carolina. He also coached at his alma mater, Chaney High School in Youngstown and at Duquesne University.

Olsavsky, was selected by the Steelers in the 10th round (258th overall) of the 1989 NFL Draft, and played linebacker from 1989-97. He saw action in 108 games for the Steelers, making 227 tackles, while also excelling on special teams. Olsavsky battled back from a career threatening knee injury in 1993 and helped lead the Steelers to a berth in Super Bowl XXX. In 1995, he was the recipient of the Steelers' Ed Block Courage Award, given annually to the Steeler that overcomes many obstacles only to achieve great success on the field. Olsavsky finished his playing career in 1998 with the Baltimore Ravens.

Playing collegiately at the University of Pittsburgh, Olsavsky was a first-team Kodak All-American as a senior in 1988, when he made 129 tackles. He became the Panthers' first defensive player since 1976 to record more than 100 tackles in three consecutive seasons. He earned his degree in information science in 1990.

Olsavsky was born in Youngstown, Ohio, and he resides in Pittsburgh with his three children, Joseph, Emma and Dominic.



PORTER'SCoaching Timeline

2013 Colorado State University Undergraduate Student

Assistant

2014

Pittsburgh Steelers

Defensive Assistant
2015-2016
Pittsburgh Steelers
Outside Linebackers

> JOEY PORTER Outside Linebackers

Joey Porter is in his second season as the team's outside linebackers coach. Porter was promoted on February 6, 2015, after serving as a defensive assistant for the team for the 2014 season.

Porter is entering his 16th NFL season and third as a coach. He spent 13 seasons [1999-2011] as a linebacker, playing with Pittsburgh, Miami and Arizona. He spent the 2013 season as an undergraduate student assistant coach at his alma mater, Colorado State Universitu.

In his first season coaching the outside linebackers in 2015, his group totaled 15.0 of the team's 48.0 sacks. The group was led by James Harrison, who totaled 5.0 sacks for the eighth time in a single season in his career. Harrison also added one interception and two forced fumbles.

Rookie linebacker Bud Dupree totaled 4.0 sacks on the season, which was tied for the fifth-most sacks in the NFL by a rookie. His 4.0 sacks also tied for third on the Steelers' all-time sacks list by a rookie. For his efforts, Dupree was honored with the Joe Greene Great Performance Award, given annual to the Steelers' top rookie.

Porter was originally drafted by the Steelers in the third round [73rd overall] of the 1999 NFL Draft, and played for Pittsburgh from 1999-2006. He spent the 2007-09 seasons with the Miami Dolphins before playing his final two years [2010-11] with the Arizona Cardinals. Porter started 171-of-188 career games, as he registered 98.0 sacks, 25 forced fumbles, 12 interceptions, nine fumble recoveries, three defensive touchdowns and one safety. His 60.0 sacks as a member of the Steelers rank third in franchise history, since sacks became an official statistic in 1982.

Porter also started 11 postseason games in which he played (10 with Pittsburgh), and he was a key member of Pittsburgh's Super Bowl XL team. He registered 6.0 sacks and one forced fumble in his postseason career.

A four-time Pro Bowler and a four-time All-Pro, Porter was named to the NFL's All-Decade Team for the 2000's. During the 2008 season, Porter registered his 70th career sack, which made him the first player in NFL history with 10 career interceptions and 70.0 career sacks. Porter was also the only NFL player to register at least 5.0 sacks in each season from 2000-10, recording at least 9.0 sacks six times in that span.

Porter played at Colorado State from 1995-98, registering 20.0 career sacks in two seasons on defense after spending his first two collegiate seasons on offense. His 14.0 sacks as a senior earned him all-WAC honors and invites to both the East-West Shrine Game and the Senior Bowl. Porter still ranks fifth on the school's all-time sacks list and his 14.0 sacks in 1998 are the second-most in a single season in school history. In November of 2013, Porter was inducted into the Colorado State Athletics Hall of Fame. He graduated from Colorado State with a degree in liberal arts in May, 2014.



SAXON'S Coaching Timeline

Rutgers University Running Backs

1999

Menlo College Volunteer Assistant

Buffalo Bills Running Backs

2001-2007 Kansas City Chiefs

Running Backs

2008-2010 Miami Dolphins Running Backs

2011-2013 Minnesota Vikings Running Backs

2014-2016 Pittsburgh Steelers Running Backs

> JAMES SAXON Running Backs Coach

James Saxon is in his third season as the running backs coach for the Steelers, after being hired on January 28, 2014. Saxon is entering his 25th season in the NFL as either a player or coach.

In his 16 years as an NFL running backs coach, Saxon has helped his backs reach the Pro Bowl 12 times, and he has had a running back surpass the 1,000-yard rushing mark in a single season nine times.

In 2015, running back Le'Veon Bell was lost for the season due to a knee injury he sustained in Week 8. Veteran running back DeAngelo Williams contributed in a big way, as he totaled 1,274 scrimmage yards and tied for the league lead with 11 rushing touchdowns. He was the only AFC player to register at least 1,000 scrimmage yards and at least 10 rushing touchdowns. Williams tied the single-game franchise record by rushing for three touchdowns Week 2 vs. San Francisco.

After Williams suffered a foot injury that kept him out of the postseason, backup running backs Jordan Todman and Fitzgerald Toussaint contributed in the postseason, combining for 230 scrimmage yards in two games.

Saxon coached Bell to a breakout season in just his second year in the league in 2014. Bell was named Steelers' MVP, and he set numerous single-season records, including yards from scrimmage (2,215), first downs (114), receptions by a running back (83) and receiving yards by a running back (854). He became the first player since Walter Payton (1976) to total at least 200 yards from scrimmage in three straight games.

Bell rushed for an AFC-best 1,361 yards in 2014, the fifth-highest total in a single season in team history. He also became just the second player in NFL history to record at least 1,350 rushing yards and 850 receiving yards in a single season (Marshall Faulk, 1999). In games 11-14, Bell totaled 830 yards from scrimmage, which tied him for the fourth-most in a four-game span in NFL history.

In 2012, Saxon helped guide Minnesota Vikings running back Adrian Peterson to the second-best single-season rushing performance in NFL history with 2,097 yards and a first-team All-Pro selection. That year, Peterson became only the third player in Minnesota history to be named NFL MVP and was also named the NFL Offensive Player of the Year. Peterson set or tied numerous team and league records in 2012, including the most rushing yards in the month of December [861] in NFL history and his 10 games of more than 100 rushing yards tied his own team record (2008). In addition to Peterson's accolades, FB Jerome Felton was a second-team All-Pro selection and earned a Pro Bowl spot for the first time in his career.

Prior to Minnesota, Saxon spent three seasons (2008-10) coaching running backs for the Miami Dolphins, including Ricky Williams and Ronnie Brown, who he helped reach the Pro Bowl following the 2008 season. In 2009, the Dolphins finished with the NFL's fourth-best rushing attack (139.4 yards per game) and Williams led the team with 1,121 rushing yards. The Dolphins also used Brown and Williams in the Wildcat package as a wrinkle in their offense.

JAMES SAXON

Saxon spent seven seasons (2001-07) with the Kansas City Chiefs, helping a trio of the top backs in franchise history (Priest Holmes, Larry Johnson and Tony Richardson) earn seven Pro Bowl selections. Holmes and Johnson totaled five 1,000-yard rushing seasons between them in Saxon's tenure. Holmes and Johnson also rank first and second, respectively, in team history in career yardage and own four of the top single-season rushing totals in team history, including Johnson's team-record 1,789 yards in 2006.

The 2003 season saw Holmes set the Kansas City single-season record with 27 rushing touchdowns, which at the time was also an NFL record. Holmes played his entire career under Saxon, finishing with 24 100-yard rushing games, which was later topped by Johnson's 30 such performances.

Saxon broke into the NFL as a running backs coach with the Buffalo Bills in 2000, after spending three seasons in the collegiate ranks. Saxon spent one season as a volunteer assistant coach at Menlo College in 1999 and spent two seasons coaching running backs at Rutgers University (1997-98).

Saxon was a sixth round draft choice (139th overall) by the Kansas City Chiefs in 1988. He spent eight seasons as an NFL running back, playing for the Chiefs (1988-91), Dolphins (1992-94) and Philadelphia Eagles (1995). In his career, Saxon played in 111 games during the regular season and in eight postseason contests. During the regular season, Saxon totaled 214 touches for 1,048 scrimmage yards.

Saxon began his collegiate career at American River Junior College (1984-85). He then transferred to San Jose State University (1986-87), where he totaled 609 rushing yards and nine touchdowns on 118 carries in two seasons. He recorded 78 receptions for 732 yards and four touchdowns, while also throwing four touchdown passes.

A native of Beaufort, S.C., Saxon attended Battery Creek High School in Burton, S.C. He is married to Shannon and their son, Devin, played football at Harvard.



STAFF

SARRETT'S Coachina Timeline

Streetsboro High School (OH) Offense and Defensive Line Coach/Co-Strength Coach

2005

Marshall University Defense Quality Control/ Graduate Assistant/ Defensive Line Assistant

Marshall University Defense Graduate Assistant/ Defensive Line Assistant

2006-2007

Marshall University Offensive Graduate Assistant/Offensive Line Assistant

2008-2011

Duke University Offensive Quality Control/ Offensive Line Assistant

2012-2016

Pittsburgh Steelers Offensive Assistant

> SHAUN SARRETT Offensive Assistant

Shaun Sarrett is in his fifth season with the Steelers as the team's offensive assistant. Sarrett helps coach the offensive line and assists the offensive coaching staff with game preparation, video analysis and the scouting of opponents.

The offensive line lost Pro Bowl center Maurkice Pouncey to a season-ending leg injury during the preseason, and the group lost tackle/guard Kelvin Beachum to a season-ending knee injury in Week 6 of the 2015 season. But with the "Next man up" approach, the group rallied.

In 2015, the offensive line helped block for an offense that finished tied for first in the NFL in yards per play (6.3), third in the league in net yards per game (395.4) and net passing yards per game (287.7), tied for fourth in the NFL in points per game (26.4) and fifth in the league in plays of at least 20 yards (76).

In 2014, Sarrett helped coach the offensive line to one of its finest seasons in team history. The offensive line helped block for the offense to set single-season records in points (436), total net yards (6,577), passing yards per game (301.6) and total first downs (379). Pittsburgh's offense also finished first in the NFL in time of possession (32:24), yards per first-down play (6.42) and tied for first (Green Bay) in the NFL in yards per play (6.2).

Sarrett spent four seasons as the offensive quality control and offensive line assistant coach for Duke University. During the 2011 season, Sarrett assumed Ron Middleton's tight end coaching responsibilities when an injury sidelined him. He joined the Duke staff after spending two years as a graduate assistant at Marshall University, where he earned a master's degree in special education. Prior to his stint at Marshall, he served as an offensive and defensive line coach at Streetsboro High School (Streetsboro, Ohio).

A native of Beckley, W. Va., Sarrett played guard for Kent State University and was a three-year letterman. He received the Dick Scesniak Award for overcoming adversity during the 2003 season, and he earned his degree in health education in 2004.



MEYER'S Coaching Timeline

2010-2012 St. Vincent College Assistant Coach

2013-2014Pittsburgh Steelers
Scouting Intern

2015-2016 Pittsburgh Steelers Coaching Assistant

> STEVE MEYER Coaching Assistant

Steve Meyer is in his second season as one of the team's coaching assistants, after serving as the team's scouting intern for two seasons (2013-14).

Meyer assists in the daily operations for the offense, defense and special teams units. His responsibilities include game preparation, video analysis and scouting of opponents.

Prior to joining the Steelers as a scouting intern, Meyer served as an assistant coach for the Saint Vincent Bearcats for three seasons (2010-12). He played wide receiver for the Bearcats (2007-09), and he graduated from Saint Vincent College in 2010 with a degree in communications.

Meyer, a native of Turtle Creek, Pa., played wide receiver at Woodland Hills High School, where he was a two-time WPIAL AAAA football champion (2001-02). Steve and his wife, Ashley, reside in Pittsburgh.



> DANIEL MARTIN ROONEY Coaching Assistant

Daniel Martin Rooney is in his first season as one of the team's coaching assistants, after previously serving as the Steelers' scouting assistant from 2014-15.

Prior to joining the Steelers, Rooney completed the Junior Rotational Program at the NFL League Offices (2012-14), where he assisted numerous departments, including public and community relations, digital media and media strategy, and business development.

A Pittsburgh native, Rooney was team captain for the football and basketball teams at Shady Side Academy. He played quarterback for Dartmouth College (2008-11), and he graduated in June of 2012 with a bachelor's degree in history/sociology.

Rooney is the grandson of Steelers' Chairman Dan Rooney and the son of Steelers' President Art Rooney II.



GIEMONT'S Coaching Timeline

1970-1977 Los Angeles Rams Training Assistant

1978-1982 Los Angeles Rams Assistant Trainer

1983-1989 Los Angeles Rams Strength and Conditioning Trainer

1990-1991 Los Angeles Rams Strength and Conditioning Coach

1992-1994 Chicago Cubs Director of Physical Development

1995-2001 Oakland Raiders

Strength and Conditioning Coach

Oakland Raiders Strength and Conditioning Coordinator

2003-2005 Tampa Bay Buccaneers Strength and Conditioning Coordinator

2007-2016 Pittsburgh Steelers **Conditioning Coordinator**

> GARRETT GIEMONT Conditioning Coordinator

Garrett Giemont is in his 10th season as conditioning coordinator for the Steelers after being hired on January 31, 2007.

Over the past two years, Giemont has been honored with two awards, the NFL's 2015 Strength and Conditioning Coach of the Year by Samson Equipment, and Giemont was named NFL Strength & Conditioning Coach of the Year by American Football Monthly at the end of the 2014 season.

Giemont was also named the 2008 Strength and Conditioning Coach of the Year/ Super Bowl Achievement Award from the Professional Football Strength and Conditioning Coaches Society.

Giemont has 30+ years of experience in the NFL, and served as the Tampa Bay Buccaneers' strength and conditioning coordinator prior to joining the Steelers. He was with Tampa Bay from 2003-05.

Giemont was named Coach of the Year by The Professional Football Strength and Conditioning Coaches Society after the 2002 season while working for the Oakland Raiders under head coach Bill Callahan. Giemont spent eight seasons as a member of the Raiders' staff, including the first seven as strength and conditioning coach and the final season as strength and conditioning coordinator.

Prior to joining the Raiders, Giemont spent three seasons in Major League Baseball as the Director of Physical Development for the Chicago Cubs (1992-94). He originally entered the NFL with the Los Angeles Rams in 1970 as a part-time training assistant and served as the Rams' assistant trainer from 1978-82. From 1983-89. Giemont was the Rams' strength and conditioning trainer and worked as the team's strength and conditioning coach from 1990-91.

Giemont and his wife, Sonya, have two sons, Jackson and Jett.





> MARCEL PASTOOR Conditioning Assistant

Marcel Pastoor is in his 13th season as the Steelers' conditioning assistant and his 16th overall season with the team.

Pastoor assists conditioning coordinator Garrett Giemont with the strength and conditioning program.

Pastoor received his undergraduate degree from Virginia Tech in exercise physiology and kinesiology in 2000. He completed his masters from the University of Pittsburgh in exercise physiology, graduating with honors in 2003.

Prior to joining the Steelers, Pastoor interned with the Washington Redskins in 1998 and was the volunteer assistant strength coach for Radford University from 1999-2001.

Pastoor and his wife Cayce have a daughter, Catelyn Ann, and a son, Carter Matthew.



> TERRY COUSIN Player Engagement Coordinator

Terry Cousin is in his second season with Pittsburgh as the team's Player Engagement Coordinator.

Cousin works in the area of player development, assisting players with life skills on and off the field, and helping players transition to life after football.

Prior to joining the Steelers, Cousin served as the Chicago Bears' Director of Player Engagement (2014), the Director of Player Engagement for the Tampa Bay Buccaneers (2012-13) and the Director of Player Development for his alma mater, the University of South Carolina (2010-11).

While working for the Buccaneers, Cousin created a program called Buccaneer University, which helped players with education, internships, benefits and financial services. He was also the main contact between the Buccaneers' players and community relations department, assisting with player involvement in the community. Cousin also helped relocate players when they came to Tampa and aided Buccaneers rookies with their transition into the NFL.

During his two years at South Carolina, Cousin worked with student athletes across multiple sports. He also served as a sideline reporter for the Gamecocks' radio broadcasts and did features on student athletes for Steve Spurrier's television show. Cousin was a four-year letterman for the South Carolina football team (1993-96), and he also ran track. He was the 1993 Scott Sinclair Freshman Award winner.

A former NFL cornerback, Cousin enjoyed a 12-year career, playing for the Bears, Atlanta Falcons, Miami Dolphins, Carolina Panthers, New York Giants, Jacksonville Jaguars and Cleveland Browns. He originally signed with the Bears in 1997 as an undrafted rookie free agent out of South Carolina.

Cousin and his wife, Carmen, have two daughters.



COLBERT'S Coaching Timeline

RI ESTO Scout

1985-1989 Miami Dolphins College Scout

1990-1999 **Detroit Lions**

Pro Scouting Director

2000-2010 Pittsburgh Steelers Director of Football Operations

2011-2016 Pittsburgh Steelers General Manager

> KEVIN COLBERT General Manager

Kevin Colbert is in his 17th season with the Steelers, and his sixth year as the team's General Manager. Colbert joined the Steelers on February 15, 2000, and served as the team's Director of Football Operations in his first 11 seasons.

In his 16 seasons with the Steelers, Colbert helped assemble teams that have won two Super Bowls (XL and XLIII), three AFC Championships, seven division titles, earned 10 playoff berths and recorded at least eight wins in 15 seasons.

Colbert oversees the personnel area of the team and supervises the scouting staff. Among his duties, he is in charge of administering player acquisitions and transactions, including the NFL Draft, free agent signings and trades, and evaluating pro and college personnel. He also serves as the Steelers' liaison with the NFL office and the other NFL teams on football matters.

Colbert served as the Detroit Lions' pro scouting director from 1990-99. He was responsible for scouting NFL players, NFL Europe and the Canadian Football League. He also assisted in the evaluation of college talent.

Prior to joining the Lions, Colbert spent five seasons as a college scout for the Miami Dolphins (1985-89) and one season (1984) with the BLESTO Scouting Service.

Colbert began his career as a coach and has experience in three sports - football, basketball and baseball. He was the backfield coach and recruiting coordinator at Ohio Wesleyan University for three years (1981-83), and in 1984, he also served as the school's head baseball coach.

From 1979-81, Colbert was a graduate assistant basketball coach at Robert Morris University. He also served as the school's head baseball coach in 1981.

Born and raised in Pittsburgh, Colbert graduated from North Catholic High School and received his bachelor's degree from Robert Morris in 1979. He and his wife, Janis, have three children, Kacie, Jennifer and Daniel, and three grandchildren, Avery, Colby and Brock.





> OMAR KHAN Vice President of Football & Business Administration

Omar Khan is in his 20th season in the NFL and 16th season with the Pittsburgh Steelers, having served in numerous positions within the organization.

In his current role, Khan works with the day-to-day overall management of the Football Operations Department, working closely with President Art Rooney II, General Manager Kevin Colbert and Head Coach Mike Tomlin. He is in charge of overseeing many different areas and functions of the organization.

Prior to joining the Steelers, Khan worked with the New Orleans Saints for four years. In 2000, he served as Football Operations/Coaching Assistant where he supervised the overall operation of the football program and assisted the offensive coordinator in the day-to-day operations of the offense. From 1998-99, Khan served as New Orleans' Player Personnel Assistant. His duties included assisting in pro scouting, negotiating player contracts, government affairs and football administration, as well as serving as interim Player Programs Director during the 1998 season. In 1997, Khan was a Player Personnel Intern, primarily working with scouting and research.

Khan joined the Saints after spending the 1996 season as an undergraduate assistant with the Tulane University football program.

Khan is involved in many activities and organizations throughout the Pittsburgh region, including serving on the executive board of Visit Pittsburgh, and being extremely active within Pittsburgh's growing Hispanic community. In 2005, Khan was selected to attend the NFL Manager Program at Stanford University Executive Education Graduate School of Business. In 2013, he was selected to attend the NFL Career Development Symposium for front office personnel.

Khan, a graduate of Tulane, was born in New Orleans, La. He and his wife Kristen reside in Mt. Lebanon, Pa. The couple has one daughter, Sophia.



DAN ROONEY JR. Player Personnel Coordinator

Dan Rooney Jr. is in his fifth season as player personnel coordinator after spending 16 seasons as a college scout for the Steelers. Rooney's duties include scouting college players, primarily in the Southeast, while also being involved in pro scouting and salary cap management.

He is the grandson of Steelers' founder, "The Chief" Art Rooney, Sr., the son of Steelers' Chairman, Dan Rooney, and brother of Steelers' President, Art Rooney II.

Rooney graduated from Washington & Jefferson College in 1986 with a degree in business administration. He played football for legendary Head Coach John Luckhardt, and was named an all-conference safety as a sophomore. After graduation, Rooney worked under Coach Luckhardt as an assistant coach from 1986 to 1990.

In 1991, Rooney spent a season with the NFL Europe League office, which at the time was located in Dallas, Texas. His primary responsibilities were to Team Dallas, a spare parts team that supplied the league with replacements for injured players.

In 1993, Rooney moved to Durham, N.C., where he taught and coached at the high school level. He coached for Gary Merrill at Northern Durham High, one of the state's top high school programs. From 1995-97, Rooney coached at Leesville Road High School in Raleigh, N.C.

Rooney and his wife, Dr. Allison Evanoff, live in Gastonia, N.C. They have two sons, John Patrick and Brendan Charles.



> PHIL KREIDLER College Scouting Coordinator

Phil Kreidler is in his 26th season with in the Steelers personnel department and his fourth as college scouting coordinator. Kreidler spent his first eight years with the team scouting college players, and was given additional responsibilities of scouting pro teams in 2000.

From 1988-90, Kreidler served as a graduate assistant coach at the University of Cincinnati, where he helped coach the wide receivers and quarterbacks.

Kreidler attended Furman University, where he played free safety. He was a member of the 1985 1-AA national finalist and Southern Conference champion Paladin squad. He graduated in 1988 with a degree in history.

Kreidler and his wife, Kim, have one son, Jeff, and live in Pittsburgh.



> BRANDON HUNT Pro Scouting Coordinator

Brandon Hunt is in his seventh season as the Steelers' pro scouting coordinator, after spending two years (2007-2009) as a pro scout for the Houston Texans. In his current position, Hunt is responsible for scouting Steelers' opponents and evaluating pro players. In 2014, he was selected to attend the NFL Career Development Symposium for front office personnel.

Hunt joined the Texans in the summer of 2007, and served as a pro scout for the team until being hired by the Steelers. Prior to joining Houston, Hunt spent the 2005 and 2006 seasons as an intern in the Steelers' scouting department, where he helped with both college and pro scouting. He was on board when the team won Super Bowl XL to give the franchise its fifth Lombardi Trophy.

Hunt's professional career began as a graduate assistant at Indiana University of Pennsylvania in 2004, and after a year there he was hired by the Steelers to work in their player personnel department.

Hunt attended IUP, where he was a four-year starter at guard and center from 2000-03. He captained the team as a senior and earned first-team AII-PSAC and AII-Region honors at guard. He earned his Bachelor of Science degree in management information systems in December 2003, and a Master's Degree in business administration in August 2006.

Born in Los Angeles, Calif., Hunt was raised in Pittsburgh where he attended Pine-Richland High School and lettered in football and track.

Hunt resides in Pittsburgh with his wife Shawnika. The couple has two sons, Chayton Robert and Brayden Major.



> RICK REIPRISH Senior Assistant, College Scouting

Rick Reiprish is in his second season with the Steelers' personnel department as the team's Senior Assistant, College Scouting. He was hired on May 16, 2015.

Reiprish brings 35 years of personnel experience to Pittsburgh, most recently serving as the Director of College Scouting for the New Orleans Saints for 11 years (2004-14). Prior to joining the Saints, he spent eight years with the Jacksonville Jaguars (1994-2002), first as the team's Director of College Scouting before being elevated to Director of Player Personnel in 1998.

Reiprish began his NFL career as a southeast scout with BLESTO from 1979-82, before joining the Kansas City Chiefs as a personnel scout for two years. He spent 10 years with the Seattle Seahawks [1984-94], serving as an area scout before being promoted to eastern scout supervisor in 1989.

A native of Shamokin, Pa., Reiprish graduated from Villanova University in 1972, where he played wide receiver and tight end. He earned a master's degree in education-administration and supervision from Austin Peay in 1974. He coached the wide receivers and running backs at Austin Peay from 1973-76, before joining the staff at East Tennessee State in 1977, where he tutored the quarterbacks and running backs. In 1978, he served as the offensive line coach at North Alabama.

Reiprish is married to Julie. The couple has two children, Andrew and Ashleigh.



MARK BRUENER College Scout

Mark Bruener is in his fourth season as a college scout for the Steelers, after previously serving three seasons as Pittsburgh's BLESTO scout.

Bruener played tight end in the NFL for 14 seasons, the first nine as a member of the Steelers (1995-2003) and the final five with the Houston Texans (2004-08). He was drafted by the Steelers in the first round (27th overall) of the 1995 NFL Draft, and he played in 126 games, making 108 starts. His 137 receptions and 16 receiving touchdowns each rank fifth all-time in team history for a tight end. Bruener was also known for his excellent blocking skills. In his nine seasons with the Steelers, the team averaged 2,142 rushing yards per year. In 1998, Bruener was voted Steelers' Sprint Man of the Year for his dedication to community service.

He graduated from the University of Washington with a degree in economics. Bruener started his final three seasons at tight end, and finished his career with 90 receptions, which were the most by a tight end in team history at the time. During his freshman season, in which he saw action in all 12 games, the Huskies went undefeated and were named co-NCAA National Champions.

Bruener formerly served on the NFL Players Association Executive Committee. Prior to joining the Steelers' scouting staff full-time, Bruener spent the summer of 2010 interning in the Steelers' scouting department during training camp.

A native of Aberdeen, Wash., Bruener currently lives in Woodinville, Wash., with his wife, Traci, two daughters, Allie and Chloie, and three sons, Carson, Braydon and Hudson



> MIKE BUTLER College Scout

Mike Butler is in his fourth season of his second stint with the Steelers scouting department and his 29th season as a scout in the NFL. Butler previously spent four seasons with the team's personnel department from 1983-86.

Butler's last NFL assignment was as a regional scout for the Detroit Lions during the 2007 and 2008 seasons. Before joining the Lions, Butler spent 19 seasons (1987-2005) in the Indianapolis Colts' scouting department, serving as the team's director of college scouting for his final six seasons. Prior to being promoted to that position in 2000, Butler served one season as regional scouting director and the 12 seasons before that as an area scout.

Butler got his start in scouting as an intern in the Steelers player personnel department in 1983 and remained with the team through the 1986 season.

He is the son of Pro Football Hall of Famer and former Steelers defensive back Jack Butler, Jack was an All-Pro for the Steelers from 1951-59 and then served as the director of the BLESTO Scouting Combine for 44 years (1963-2007).

Butler earned his master's degree in sports leadership from Duquesne University in 2011. He received his bachelor's degree in fine arts from Indiana University of Pennsylvania in 1983. Butler currently resides in Pittsburgh with his wife Shari, son John David, and twin daughters, Mackenzie and Michaela.



> DAN COLBERT College/Pro Scout

Dan Colbert is in his sixth season with the Steelers and fourth as a Northeast/Mid-Atlantic college scout and pro scout. Colbert originally joined the Steelers' scouting department in the summer of 2011 as a player personnel intern.

Colbert graduated from Miami (Ohio) University in 2011 with a degree in health and sports studies. While at Miami, Colbert served as a student assistant for the football program from 2007-2011, working in the team's video department.

A Pittsburgh native, Colbert is a 2007 graduate of Mars Area High School, where he lettered in basketball. He is the son of Steelers' General Manager Kevin Colbert.



> MARK GORSCAK College Scout

Mark Gorscak is in his 22nd season with the Steelers. This season marks Gorscak's 19th year as an area scout after spending his first three years as the Steelers' BLESTO scout.

Gorscak previously coached on the high school and college levels for 16 years. His first coaching experience was at Perkiomen (Pa.) Prep School. He followed that with coaching assignments at Western Maryland College, Dickinson College (his alma mater), Gulliver Prep (Fla.) High School and two tenures at Weber State University.

In 1987, between stints at Weber State, he became the first general manager of the Pittsburgh Gladiators in its inaugural season in the Arena Football League.

Additionally, Gorscak has been an athletic administrator at Dickinson and Weber State. He graduated with a degree in psychology from Dickinson and received a master's degree in sports administration from St. Thomas University in Miami, Fla.

Gorscak is a native of Donora, Pa., and currently resides in Pittsburgh. He was inducted into the Mid Mon Valley All Sports Hall of Fame in 2010.



> CHIDI IWUOMA BLESTO Scout

Chidi lwuoma is in his fourth year with the Steelers as the team's BLESTO Scout.

Most recently, Iwuoma served as the University of California's Assistant Director of Student-Athlete Development from 2010-12. In that role, he was responsible for assisting in the academic performance of the football team. Prior to that, Iwuoma worked in Cal's Athletic Study Center from 2009-10, assisting student athletes with academics.

Iwuoma, a former Steelers' defensive back, played in the NFL from 2001-07 and was a member of Pittsburgh's Super Bowl XL team. He also spent time with the Detroit Lions, New England Patriots, Tennessee Titans and St. Louis Rams.

After his playing days, Iwuoma earned a master's degree in education from the University of California in 2009. A Los Angeles native, Iwuoma played collegiately at the University of California and graduated with a degree in social welfare in 2001.

Chidi is married. The couple has three children.



> BRUCE MCNORTON College Scout

Bruce McNorton is in his 17th season as a member of the Steelers' scouting department.

McNorton, who joined the Steelers in May of 2000, had previously worked with General Manager Kevin Colbert as a part-time scout with the Detroit Lions.

McNorton enjoyed a 10-year playing career as a defensive back with the Lions and Miami Dolphins.

A highly successful coach at Pontiac Northern High School in Michigan, McNorton was selected as the 1999 Class-A District Coach of the Year and led his team to the state quarterfinals.

He has three children, daughters Mykeshia and Brittney, and son Bruce Jr., who is the Steelers' scouting intern.



> DAVE PETETT Pro/College Scout

David Petett is in his 13th season with the Steelers, where he has served in a number of roles during his tenure.

He is entering his fourth season as a pro/college scout, which focuses primarily on evaluating pro personnel for the advanced scouting report, "short list" upkeep and pro free agency, while also handling college scouting responsibilities.

Prior to his current role, Petett served three years as a Northeast/Mid-Atlantic scout and six years as the team's West Coast BLESTO scout, where he oversaw his own area of the country as part of evaluating college talent in preparation for the NFL draft. Petett initially joined the Steelers in 2004 as the player personnel intern.

Prior to joining the Steelers, Petett spent the 2003 season as a student assistant at the University of Wisconsin, where he worked closely with the coaching staff, assisting with the defensive line and special teams units.

Petett, a Pittsburgh native, graduated from Shady Side Academy where he lettered in football and baseball. He graduated from Lehigh University with a degree in political science, while being a four-year starter on the defensive line. He earned honorable mention All-America honors after his senior season in 2000.

Petett currently resides in Wexford, Pa., with his wife, Jaime, along with their two children, Lawson and Taelin-Irene.





> SAMIR SULEIMAN Football Administration Coordinator

Samir Suleiman (Suh-meer Sool-e-min) is in his 16th season in the NFL and fourth season as the Steelers' Football Administration Coordinator. Suleiman assists primarily with the management of the salary cap, player contract negotiations and team logistics.

Previously, he worked for the St. Louis Rams (2000-09) during the team's "Greatest Show on Turf" Super Bowls era, first, as one of the youngest Directors in the NFL in the newly-created position of Director of Football Administration, then was promoted to Director of Football Operations in 2005, where he was the team's secondary football executive, primary negotiator and liaison with the NFL Office and helped oversee all aspects of football operations (player personnel, coaching, medical, video, equipment and player programs) as well as evaluated both pro and college players.

In 2005, he was selected to represent the Rams at the NFL-Stanford University Graduate School of Business Executive Education Program for Managers, and in 2008, Suleiman was a panelist on football analytics at the MIT Sloan Sports Business Conference. Prior to joining the Rams, he served as Manager of Contract Information for the Jacksonville Jaguars (1998-1999) when the franchise won their only two division championships to date. He was also hired in 2011 as an Expert Witness for the winning Defense in the Aldra Wilson v. Chad J. Prusmack, M.D. malpractice lawsuit.

Suleiman began his career in 1997 with the NFL Management Council, for which he monitored club compliance with the salary cap and analyzed player contracts, and was a member of the Club Services Committee (2001-09) that oversees technology development and all MC/Club interaction. He is one of only a few executives that have worked at the NFL Office and for three winning organizations.

Born in Washington, D.C., Suleiman was a letterman in four sports in high school and earned a Bachelor of Science degree in Sport Management from James Madison University where he played wide receiver on the 1994 Lambert Cup Championship football team, and in 2003, was presented with an Outstanding Alumnus Award. He also played semi-pro football for the Brooklyn (NY) Mariners that won the 1997 Garden State Football League Championship.



> KARIM KASSAM Analytics & Football Research Coordinator

Karim Kassam is in his second year as the team's Analytics & Football Research Coordinator. He works with the personnel staff to examine college prospects and with the coaching staff to analyze opponent tendencies.

Prior to joining the Steelers, Kassam served as a Senior Director of Quantitative Analytics at Legendary Entertainment and was a faculty member in the Department of Social and Decision Sciences at Carnegie Mellon University.

He earned his Ph.D. in psychology from Harvard University in 2010. His research at Harvard and Carnegie Mellon focused on emotions and their influence on decision making.

Kassam was born in Sudbury, Ontario, Canada. He resides in the Shadyside neighborhood of Pittsburgh.



> BOB MCCARTNEY Video/Facilities Coordinator

Bob McCartney has had many responsibilities in his 43 years as the Steelers' film and video director. He was named film director in 1973, until the advent of video in 1986 when the NFL went from film to videotape format.

McCartney has been a member of the organization for all six Super Bowl titles.

Prior to taking over the filming operation, McCartney worked in the Steelers' ticket office. He also currently serves as the Steelers' facility coordinator for their head-quarters at the UPMC Rooney Sports Complex.

McCartney, a Pittsburgh native, attended South Hills Catholic High School. He graduated from Wheeling Jesuit University (Wheeling, W. Va.) in 1972 with a bachelor's degree in English.

Born in Pittsburgh, McCartney and his wife Gail have two children, daughter Kathleen and son Robert, who is a pro personnel assistant for the Tampa Bay Buccaneers. The couple also has two grandchildren, twin boys Jack and Braden.





> JOHN NORWIG Head Athletic Trainer

John Norwig is in his 26th season as the Steelers' head athletic trainer and his 37th year in athletic training.

Norwig was honored twice in 2015 for his efforts and contributions throughout his career. In June, he was inducted to the Pennsylvania Athletic Trainers' Hall of Fame. In February, Norwig was honored with the Fain-Cain Memorial Award at the NFL Physicians Society Scientific Meeting and Symposium. The award is given annually to the Professional Football Athletic Trainers Society member who best reflects the virtues of a certified athletic trainer and displays the highest level of professionalism.

From February 2008 until February 2014, Norwig served as President of the Professional Football Athletic Trainers' Society. He also was chosen as a 2008 recipient of the Most Distinguished Athletic Trainer Award from the National Athletic Trainers' Association. The Steelers' athletic training staff was named 2008 Professional Football Athletic Training Staff of the Year by the Professional Football Athletic Training Society (PFATS).

Norwig's career began in 1979 as the athletic trainer at Bellefonte High School (Bellefonte, Pa.). Norwig then served six years as assistant athletic trainer and health education instructor at Penn State (1980-85). During that time he assisted the San Francisco 49ers at their 1984 training camp. He then became head athletic trainer at Vanderbilt (1986-91) before joining the Steelers.

Norwig earned a bachelor's degree in health and physical education from Penn State in 1979 and a master's in health education in 1984. He is a member of the American College of Sports Medicine, American Orthopedic Society for Sports Medicine, the Pennsylvania Athletic Trainer's Society and the National Athletic Trainers Association. In October of 2011, Norwig was named a Penn State Alumni Fellow, the highest award given by the Penn State Alumni Association recognizing those for their outstanding professional accomplishments.

Born in Hanover, Pa., Norwig and his wife Emily have three children, daughter Erin, and sons Nicholas and Luke. The Norwigs live in the North Hills of Pittsburgh.



> JON ANDINO Assistant Athletic Trainer/Physical Therapist

Jon Andino is in his third season with the Steelers as team's assistant athletic trainer/physical therapist. He served as an athletic training intern with the team in 2007 while he attended the University of Pittsburgh.

Prior to joining the Steelers, Andino served as an assistant trainer/physical therapist for the Miami Dolphins (2011-2013).

He graduated summa cum laude from the University of Pittsburgh in 2008 with a B.S. in Athletic Training. Andino is also a graduate of the University of Pittsburgh's Doctor of Physical Therapy program and earned his Doctor of Physical Therapy degree in 2011. Prior to completing his doctorate, he interned for one year at the Centers for Rehab Services (CRS) Westmoreland Athletic Club in Greensburg, Pa.

Andino currently serves as a faculty mentor for the University of Pittsburgh Medical Center (UPMC) CRS Physical Therapy Sports Residency Program. In addition to being a member of the National Athletic Trainers' Association (NATA), he also serves as a member of the NATA Convention Program Committee. Andino is also a member of the Pennsylvania Athletic Trainers' Society and the American Physical Therapy Association.

Andino is a native of Eldersburg, Md. He lives in the Friendship neighborhood of Pittsburgh.



> SONIA GYSLAND Assistant Athletic Trainer

Sonia Gysland is in her sixth season as an assistant athletic trainer for the Steelers.

Prior to joining the Steelers, Gysland was with the Duke Blue Devils, serving as an assistant athletic trainer for the football team.

Gysland completed a graduate assistantship at the University of North Carolina, working with football and both men's and women's tennis. Gysland also held internships with the Ohio State University athletic teams during the 2009 season and the Pittsburgh Steelers during their 2008 training camp.

Gysland graduated from the University of Wisconsin in 2007 with a degree in kinesiology and earned a master's degree in athletic training from North Carolina in 2009.

Sonia and her husband, Dan, reside in the Greenfield section of Pittsburgh.





> DAVEON LEE Assistant Athletic Trainer

Daveon Lee is in his first season as a Steelers' assistant athletic trainer. He served as the Steelers' athletic training intern for the 2014 and 2015 seasons.

Prior to joining the Steelers, Lee served as a graduate assistant certified athletic trainer for the University of Pittsburgh men's soccer team from 2012-14. He also served as the certified athletic trainer for Greater Latrobe High School from 2009-12.

Lee earned his masters of science degree in sports medicine and nutrition, and he also earned two bachelor's degrees, one in athletic training and one in psychology, from the University of Pittsburgh.

Lee was born in Kingston, Jamaica. He and his fiancé, Monica, live in the South Hills of Pittsburgh.



> RODGERS FREYVOGEL Equipment Manager

Rodgers Freyvogel is in his 37th season with the Steelers and his 20th as the team's equipment manager.

Freyvogel oversees all of the purchasing, fitting, customizing, issuing and reconditioning of the Steelers equipment and uniforms.

Freyvogel joined the Steelers as field manager in 1980 and was responsible for the preparation and maintenance of the Steelers' practice fields, while assisting equipment manager Tony Parisi.

Born in Pittsburgh, Freyvogel grew up on Pittsburgh's North Side, where he attended North Catholic High School. He and his wife, Rebecca, currently live in Warrendale and have two sons, William and Trevor.



> PATRICK NOONE Field Manager/Assistant Equipment Manager

Patrick Noone is in his seventh season as the Steelers' field manager/assistant equipment manager and his 10th overall season with the team.

Noone joined the organization in 2006 as an equipment intern, a position he held for four years before being promoted to his current position.

Noone is responsible for preparing the field for practice and game day, setting up the locker room for both players and coaches, and assisting equipment manager Rodgers Freyvogel in the issuing and reconditioning of the players' equipment and uniforms

A native of Pittsburgh and a Penn Hills High School graduate, Noone graduated from the University of Pittsburgh in 2007 with a degree in history. He served as a student manager for the Panthers' football team from 2002-05. Noone and his wife, Samantha, reside in Pittsburgh. They have twin daughters, Abigail and Alexandra.



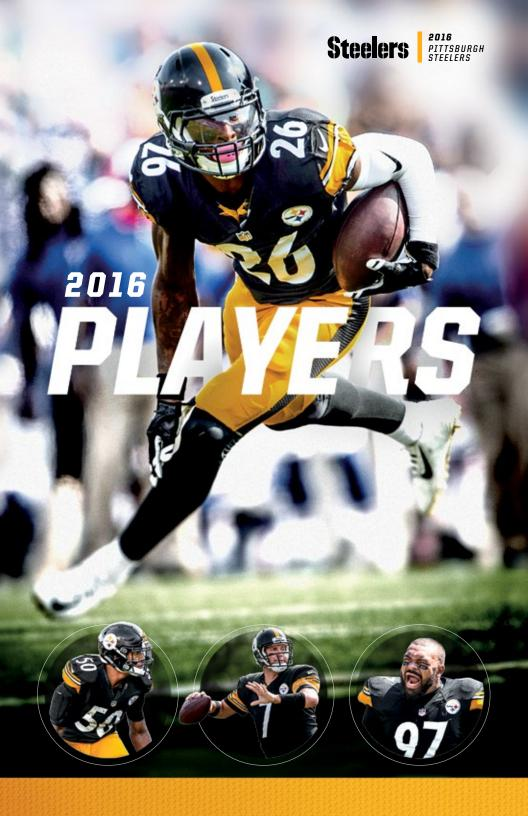
> ADAM REGAN Equipment/Field Assistant

Adam Regan is in his third season as an equipment/field assistant. He assists in field preparation for practices and games, setting up the locker rooms and with any uniform and equipment needs for players.

Regan started as a ballboy in 2003. Since that time he has assisted the Steelers' equipment staff in a variety of ways, including serving as an equipment intern.

A native of Pittsburgh, he attended Duquesne University, graduating with a degree in professional communications and organizational leadership in 2008. Regan also attended local Central Catholic High School.

Adam is married to Ashley. The couple has one son, Major.





LE'VEON BELL RB

HEIGHT: 6-1 WEIGHT: 225 COLLEGE: Michigan State BORN: Feb. 18, 1992 BIRTHPLACE: Reynoldsburg, Ohio HOW ACQUIRED: D2 - '13 (#48) NFL EXPERIENCE: 4th year



Joined Jerome Bettis as the second player in franchise history to record at least 4,000 yards from scrimmage in their first three seasons with the team (2013-15: 4,166).

Named Steelers' MVP, earned first-team Associated Press All-Pro honors, earned his first Pro Bowl selection, named to PFWA's All-NFL and All-AFC Teams, named PFWA's Most Improved Player, named NFL 101 AFC Co-Offensive Player of the Year, named FedEx Ground Player of the Year, named NFL.com's Fantasy Player of the Year and was named ESPN.com's AFC North Most Valuable Player all in 2014.

Named FedEx Ground Player of the Week three times (Weeks 3, 11 and 14) in 2014 and was named AFC Offensive Player of the Week once (Week 14).

Set the single-season team record for yards from scrimmage (2,215) in 2014.

Set the single-season team record for running backs in receptions (83) and receiving yards (854) in 2014.

Set the team single-season first down record (since 1991) with 114 total first downs in 2014.

Rushed for 2,221 yards in his first two seasons in his NFL career, the most by a Steeler in their first two years with the team (2013-14).

Set the franchise record for the most yards from scrimmage by a Steeler in their first two seasons [2013-14: 3,474].

Won the Joe Greene Great Performance Award, given annually to the team's top rookie in 2013.

Set the rookie single-season franchise record with 1,259 yards from scrimmage in 2013.

Was named Pepsi Next Rookie of the Week for Week 16 in 2013.

(35-35/0-0): Placed on the Steelers' Reserve/ PRO Injured List on November 2, 2015, due to a

right knee injury...activated to the Steelers' 53-man roster on September 23, 2015...suspension lifted on September 21, 2015...placed on the Reserve/Suspended by Commissioner List on September 5, 2015... originally drafted by the Steelers in the second round (48th overall) of the 2013 NFL Draft.

(6-6/0-0): Started all six games he played 2015 in after being activated to the team's 53-man roster on September 23...totaled 556 rushing yards and three rushing touchdowns, as he averaged 4.9 yards per carry...added 24 receptions for 136 yards... placed on the team's Reserve/Injured List due to a right knee injury on November 2.

9/27 at St. Louis: Totaled 132 scrimmage yards (62 rushing and 70 receiving) with one rushing score, his 20th career touchdown.

10/1 vs. Baltimore: Rushed for 129 yards and recorded 21 receiving yards...surpassed Barry Foster for the sixth-most rushing yards in team history...surpassed Walter Abercrombie for the seventh-most receptions by a running back in team history.

10/12 at San Diego: Scored on a one-yard run as time expired, lifting the Steelers to a 24-20 win...totaled 127 yards from scrimmage, his fourth straight regular-season game that he has played in with at least 100 yards from scrimmage...totaled 105 yards from scrimmage in the first half, the third time he recorded 100-yards from scrimmage in the first half of a game in his career....set a career-high with 89 rushing yards in the first half...became the first Steeler with at least 85 rushing yards in the first half of a game since Isaac Redman [11/4/12]...surpassed Rashard Mendenhall for the fifth-most rushing yards by a Steeler in his first three seasons with the team...tied Barry Sanders (494) for the most yards from scrimmage in a player's first three Monday Night Football games...tied Dick Hoak for the sixth-most receptions by a Steelers' running back... surpassed Abercrombie for the sixth-most receiving yards by a running back in team history.

LE'VEON BELL

10/18 vs. Arizona: Totaled a game-high 88 rushing yards on 24 carries...surpassed John Henry Johnson for the fourth-most rushing yards by a Steelers running back in his first three seasons with the team.

10/25 at Kansas City: Recorded his eighth career 100-yard game, rushing for 121 yards with a long of 42 yards...extended his consecutive games streak with at least a 20-yard run to five games...eclipsed the 50-yard rushing mark in the first half for the 11th time in his career...totaled 137 scrimmage yards, the 21st game of his career with at least 100 scrimmage yards... reached 500 rushing yards for the third straight season, becoming the first Steeler to do so since Mendenhall (2009-11)...tied Fran Rogel for the fifth-most receptions by a running back in team history.

11/1 vs. Cincinnati: Left the game in the second quarter due to a right knee injury and did not return...prior to his injury, surpassed Franco Harris for the third-most rushing yards by a Steeler in his first three seasons with the team...took over sole possession of fifth place on the team's all-time receptions chart by a running back.

(16-16/0-0): Started all 16 games at RB during the regular season for the first time

in his NFL career...was inactive for the lone postseason game due to a knee injury sustained Week 17 vs. Cincinnati...set career-highs in rushing yards (1,361), receptions (83), receiving yards (854), receiving touchdowns (3) and tied a career-high with eight rushing touchdowns...joined Marshall Faulk (1999) as the only players in NFL history to rush for 1,350 yards and record 850 receiving yards in a single-season... became the third player in NFL history (Barry Sanders, 1994, and Faulk, 2000) to eclipse 2,000 scrimmage yards in a season without fumbling...rushed for the fifth-most yards (1,361) in a single season in team history....joined Jerome Bettis as just the second player in team history to rush for 2,200 yards in their first two seasons with the team...recorded at least 100 scrimmage yards in 13 games, the second-most in a single season by a Steeler.

9/7 vs. Cleveland: Started at RB for the first time in a season opener in his career...totaled 109 rushing yards on 21 carries with one rushing touchdown...the touchdown was a 38-yarder, the longest rushing touchdown of his career...has rushed for at least one touchdown in four straight regular-season games, the longest team streak since Jerome Bettis in 2004...his six receptions tied for the team lead...eclipsed 100 rushing yards and

50 receiving yards in the same contest for the first time in his career...marked just the 10th time in team history that a running back totaled at least 100 rushing yards and 50 receiving yards in the same game and the first time since Amos Zereoue in 2002.

9/11 at Baltimore: Totaled 107 yards from scrimmage [59 rushing and 48 receiving]...passed the 1,000 rushing yard mark in his career becoming the eighth player in team history to reach 1,000 rushing yards in their first two years with the team...reached the 1,500 scrimmage yard mark for his career.

9/21 at Carolina: Named FedEx Ground Player of the Week after totaling 147 rushing yards on 21 carries... recorded a career-long 81-yard rush in the third quarter...marked the first 80-plus yard rush by a Steeler since Willie Parker in 2005.

10/20 vs. Houston: Set a single-game career-high with eight receptions...eclipsed 100 yards from scrimmage in the first half for the second time in his career with 110 scrimmage yards (127, vs. Cleveland, 9/7/14)... recorded a two-yard touchdown reception, his first career receiving touchdown.

10/26 vs. Indianapolis: Totaled 148 scrimmage yards... became the first player in team history to open the season with 100 yards from scrimmage in each of the first eight games...his eight-game streak was also the longest since 1992 (Barry Foster, 10 games)...recorded a run of 10 or more yards for the 10th straight game, the longest streak since Jerome Bettis (11 games, 2001-02).

11/2 vs. Baltimore: Caught a five-yard touchdown pass in the second quarter.

11/9 at N.Y. Jets: Tied a career high with eight receptions.

11/17 at Tennessee: Named FedEx Ground Player of the Week after establishing a career-high in rushing yards (204)...became the first Steeler since Willie Parker (2006) to eclipse 200 yards from scrimmage in a single game...became the fourth player in team history to record 200 rushing yards in a single game (fourth-highest total).

11/30 vs. New Orleans: Established career-highs in receiving yards [159] and yards from scrimmage [254]...tied his career-high with eight receptions...his 159 receiving yards are the most by a running back in team history in a single game...became just the third

LE'VEON BELL .

running back in team history to have 100 receiving yards in a single game...became the first player in team history to have back-to-back games with at least 200 scrimmage yards...became the first player in team history with 150 receiving yards and 50 rushing yards in the same game...totaled 95 rushing yards with one score, a one-yard run...rushed for 71 yards in the first quarter, a personal best in the opening quarter of a game...set a career-long reception of 48 yards...became the first Steeler since 2010 to rush for 1,000 yards in a single season...is the eighth different Steeler to record 1,000 rushing yards in a single season...becomes the third running back in team history to record 500 receiving yards in a single season...became the fifth Steeler to total 1,500 scrimmage yards in a single season... became the first player since 2007 (Parker) to record 10 games with 100 scrimmage yards.

12/7 at Cincinnati: Named FedEx Ground Player of the Week...totaled 235 yards from scrimmage to join Walter Payton (1977) as just the second player in league history to record three straight 200 yards from scrimmage games...rushed for 185 yards, the second-most in a single game in his career...marked his fifth career 100-yard game...recorded three total touchdowns (two rushing, one receiving)...became the sixth player in team history to have two rushing touchdowns and one receiving touchdown in the same game and first player since 2008 (Mewelde Moore, 10/19 at Cincinnati)... became the first Steelers running back since 2006 (Parker) to have three receiving touchdowns in a single season...became just the second player in team history (Bettis) to total 3,000 scrimmage yards in their first two seasons with the team.

12/14 at Atlanta: Totaled 119 scrimmage yards (47 rushing, 72 receiving) with two rushing touchdowns... became the seventh player in team history to record two rushing touchdowns in back-to-back games and the first since 2002 [Bettis]...marked his third career multi-touchdown game...is the first Steeler with five touchdowns over a two-game span in a single season since 1990 (Eric Green)...became the first Steeler in team history to eclipse 2,000 scrimmage yards in the first 14 games of a season.

12/21 vs. Kansas City: Tallied 72 yards from scrimmage with one rushing touchdown...eclipsed 1,300 rushing yards on the season, marking the first time since 2007 a Steelers' player (Parker) eclipsed 1,300 rushing yards...matched his career-high with eight rushing touchdowns...has a rushing touchdown in five

straight games, a career-best streak...is the third player in team history to rush for a touchdown in five straight games (Harris, Willie Asbury)...joined Harris, Foster, Bettis and Mendenhall as the fifth Steelers player to record at least eight rushing touchdowns in back-toback seasons.

12/28 vs. Cincinnati: Totaled 100 scrimmage yards (80 receiving, 20 rushing) before leaving the game in the third quarter with a knee injury and did not return.

(13-13): Started the final 13 games at running back after being inactive for the first three games due to a right foot injury suffered in the second game of the preseason...became the third Steelers' rookie to rush for at least 800 yards (860) during the regular season (Harris, 1,055 and Bam Morris, 836)...is the second Steelers' rookie to record at least 90 yards from scrimmage in eight games since 1960 (Harris, 8)...finished with eight rushing touchdowns on the season, which tied for second among Steelers' rookies in rushing touchdowns during the regular season.

9/29 vs. Minnesota: Made his NFL debut and became the first Steelers' rookie to rush for two touchdowns in a game since Morris (12/4/94 at Cincinnati).

11/28 at Baltimore: Registered a long run of 43 yards to the Baltimore eight-yard line in the third quarter... marked the longest run against Baltimore on the season.

12/15 vs. Cincinnati: Recorded 107 yards from scrimmage...registered a one-yard touchdown run...converted a fourth-and-four with a 16-yard reception in the first quarter...became the third rookie in team history to reach 1,000 scrimmage yards.

12/22 at Green Bay: Named Pepsi Next NFL Rookie of the Week...totaled 124 rushing yards on 26 carries with one touchdown...became the Steelers' first 100-yard rusher in 23 regular-season games...became the first Steelers' rookie to rush for 100 yards since Willie Parker in 2004...totaled 52 rushing yards in the first quarter to become the fourth Steelers' player to record at least 50 rushing yards in the first quarter of a regular-season game since 2000.

12/29 vs. Cleveland: Totaled 96 yards from scrimmage...marked his third straight game with 90+ yards from scrimmage, becoming the second Steelers' rookie to record at least 90 yards from scrimmage in three straight games since 1960...became the first Steelers'

LE'VEON BELL

running back to record at least one rushing touchdown in three straight games since Rashard Mendenhall [2010 season]...on the Steelers' second scoring drive, recorded 47 total yards on nine touches, including a five-yard touchdown run to give Pittsburgh a 14-0 lead.

COLLEGE Appeared in 40 games (2010-12), starting his final 19 contests at Michigan

State...carried 671 times for 3,346 yards with 33 touchdowns...had 78 receptions for 531 yards with one touchdown...added 219 yards on 11 kickoff returns, 18 yards on three punt returns and completed his only pass attempt for 29 yards...had 4,114 all-purpose yards, the ninth-best total in school history...his rushing attempts ranked sixth in school history...his 3,346 rushing yards ranked seventh in school annals...his 33 rushing touchdowns were sixth on the team's alltime record chart...his 34 total touchdowns were tied for fifth in school annals...in 19 starts, rushed 477 times for 2,309 yards with 19 touchdowns...the team was 18-3 (.857) when he scored at least one rushing touchdown...in 2012, was a consensus All-Big Ten Conference first-team choice and Doak Walker Award semifinalist, and was named All-America honorable mention by

Sports Illustrated...also in 2012, won the Big Ten rushing title, averaging 137.92 yards per game, the thirdbest mark in the NCAA FBS, to become the first Spartan to win the Big Ten overall rushing title since Tico Duckett in 1990...in 2011, was named All-Big Ten Conference honorable mention by the league's coaches and media...earned Big Ten Conference All-Freshman honors from ESPN.com and Rivals.com in 2010...majored in sociology.

PERSONAL

Attended Madison High School (Groveport, Ohio), where he lettered three

times in football, and also excelled in basketball and track and field...as a senior, accounted for 1,750 all-purpose yards with 25 touchdowns...the Super Prep and Prep Star All-Midwest pick and first-team All-OCC pick carried 200 times for 1,333 yards with 21 touchdowns as a senior...amassed 1,100 rushing yards with 13 touchdowns to again earn All-OCC recognition as a junior...first earned postseason honors as a sophomore as the All-Ohio Capital Conference second-team choice scored nine touchdowns with 789 rushing yards...son of Lisa A. Bell...Full name: Le'Veon Andrew Bell.

BELL'S 2015 GAME-BY-GAME STATISTICS															
		RUSHING								RECEIVING					
Date	Opponent	GP	GS	Att	Yds	Avg	Lg	TD	No	Yds	Avg	Lg	TD		
9/10	at New England														
9/20	SAN FRANCISCO		RESERVE/SUSPENDED LIST												
9/27	at St. Louis	1	1	19	62	3.3	23	1	7	70	10.0	20	0		
10/1	BALTIMORE	1	1	22	129	5.9	22	1	7	21	3.0	9	0		
10/12	at San Diego	1	1	21	111	5.3	32	1	4	16	4.0	9	0		
10/18	ARIZONA	1	1	24	88	3.7	22	0	0	0	0.0	0	0		
10/25	at Kansas City	1	1	17	121	7.1	42	0	4	16	4.0	7	0		
11/1	CINCINNATI	1	1	10	45	4.5	7	0	2	13	6.5	8	0		
11/2 – SEASON RESERVE/INJURED LIST															
SEASO	N TOTALS	6	6	113	556	4.9	42	3	24	136	5.7	20	0		

				RECEIVING									
Date	Opponent	GP	GS	Att	Yds	Avg	Lg	TD	No	Yds	Avg	Lg	TD
9/7	CLEVELAND	1	1	21	109	5.2	38t	1	6	88	14.7	30	0
9/11	at Baltimore	1	1	11	59	5.4	21	0	5	48	9.6	19	0
9/21	at Carolina	1	1	21	147	7.0	81	0	2	10	5.0	12	0
9/28	TAMPA BAY	1	1	19	63	3.3	16	0	6	46	7.7	17	0
10/5	at Jacksonville	1	1	15	82	5.5	29	0	5	36	7.2	12	0
10/12	at Cleveland	1	1	18	82	4.6	12	0	4	23	5.8	16	0
10/20	HOUSTON	1	1	12	57	4.8	20	0	8	88	11.0	43	1
10/26	INDIANAPOLIS	1	1	24	92	3.8	17	0	6	56	9.3	17	0
11/2	BALTIMORE	1	1	10	20	2.0	5	0	5	38	7.6	12	1
11/9	at N.Y. Jets	1	1	11	36	3.3	8	0	8	33	4.1	10	0
11/17	at Tennessee	1	1	33	204	6.2	27	1	2	18	9.0	10	0
11/30	NEW ORLEANS	1	1	21	95	4.5	18	1	8	159	19.9	48	0
12/7	at Cincinnati	1	1	26	185	7.1	53	2	6	50	8.3	10t	1
12/14	at Atlanta	1	1	20	47	2.4	13t	2	5	72	14.4	44	0

LE'VEON BELL -

				D	USHING					DE	CEIVING		
Date	Opponent	GP	GS	Att	Yds	Avg	Lg	TD	No	Yds	Avg	Lg	1
12/21		1	1	20	63	3.2	- 6	1	1	9	9.0	- 5	
	CINCINNATI	1	1	8	20	2.5	6	0	6	80	13.3	26	
	N TOTALS	16	16	290	1.361	4.7	81	8	83	854	10.3	48	
					•	-		-					
	BALTIMORE							4 CT 11/15					
1/3	EASON TOTALS	0	0	0	0	0.0	0 0	ACTIVE	0	0	0.0	0	
PU313	EASUN IUIALS	U	U	U	U	0.0	U	U	U	U	0.0	U	
BEL	L'S 2013 GAME-B	Y-GAM	E STATI:	STICS									
				R	USHING					RE	CEIVING		
Date	Opponent	GP	GS	Att	Yds	Avg	Lg	TD	No	Yds	Avg	Lg	
9/8	TENNESSEE						IN	ACTIVE					
9/16	at Cincinnati						IN	ACTIVE					
9/22	CHICAGO						IN	ACTIVE					
9/29	vs. Minnesota	1	1	16	57	3.6	11	2	4	27	6.8	19	
10/13	at N.Y. Jets	1	1	16	34	2.1	7	0	3	22	7.3	12	
10/20	BALTIMORE	1	1	19	93	4.9	11	0	1	6	6.0	6	
10/27	at Oakland	1	1	13	24	1.8	8	1	5	27	5.4	11	
11/3	at New England	1	1	16	74	4.6	25	0	4	65	16.3	29	
11/10	BUFFALO	1	1	22	57	2.6	9	1	3	39	13.0	34	
11/17	DETROIT	1	1	18	36	2.0	13	0	4	52	13.0	43	
11/24	at Cleveland	1	1	23	80	3.5	13	0	2	18	9.0	11	
11/28	at Baltimore	1	1	16	73	4.6	43	1	7	63	9.0	29	
12/8	MIAMI	1	1	15	61	4.1	9	0	5	19	3.8	10	
12/15	CINCINNATI	1	1	24	57	2.4	8	1	5	50	10.0	17	
12/22	at Green Bay	1	1	26	124	4.8	25	1	1	5	5.0	5	
12/29	CLEVELAND	1	1	20	90	4.5	15	1	1	6	6.0	6	
SEASO	N TOTALS	13	13	224	860	3.5	43	8	45	399	8.9	43	
DEL	L'S CAREER TOTA	10											
		Lo											
REGU	LAR SEASON				USHING					DE	CEIVING		
Date	Opponent	GP	GS	Att	Yds	Avg	Lg	TD	No	Yds	Avg	Lg	
2013	Pittsburgh	13	13	224	860	3.5	43	8	45	399	8.9	43	
2014	Pittsburgh	16	16	290	1.361	4.7	81	8	83	854	10.3	48	
2015	Pittsburgh	6	6	113	556	4.9	42	3	24	136	5.7	20	
	TALS	35	35	647	2,777	4.3	81	19	152	1,389	9.1	48	

REGULAR-SEASON SINGLE-GAME HIGHS:

Attempts: 33, at Tennessee, 11/17/14; Yards: 204, at Tennessee, 11/17/14; Avg. (Min. 10 Att.): 7.1, at Cincinnati, 12/7/14; Long: 81, Receiving Yards: 159, vs. New Orleans, 11/30/14; Receiving Long: 48, vs. New Orleans, 11/30/14; Receiving Touchdowns: 1, three times, last at Cincinnati, 12/7/14.

PUSIS	EASUN												
				RU	SHING					RE	CEIVING		
Date	Opponent	GP	GS	Att	Yds	Avg	Lg	TD	No	Yds	Avg	Lg	TD
2014	Pittsburgh						IN.	ACTIVE					
2015	Pittsburgh					RE	SERVE	INJURED	LIST				
NFL TO	TALS	0	0	0	0	0.0	0	0	0	0	0.0	0	0



JORDAN BERRY P

HEIGHT: 6-5
WEIGHT: 195
COLLEGE: Eastern Kentucky
BORN: March 18, 1991

BIRTHPLACE: Essendon, Victoria, Australia HOWACOUIRED: FA – '15 NFLEXPERIENCE: 2nd year

PRO

(16-0/2-0): Signed with the Steelers on April 14. 2015.

(16-0/2-0):Performed all of the team's punt-

ing duties in all 16 regular-season games and in both postseason contests ...tied the Steelers' single regular-season record with a 39.1 net punting average (Daniel Sepulveda, 2010)...47.5% (28-of-59) of his punts during the regular season landed inside the opponent's 20-yard line, the best percentage of punts landed inside the opponent's 20-yard line by a Steeler since the statistic was first tracked in 1976... his 28 punts downed inside the 20-yard line tied for the fifth-most in a single regular-season in team history since the statistic was first tracked in 1976... recorded his first career special teams tackle 10/25 at Kanas City.

9/10 at New England: Made his NFL debut.

10/12 at San Diego: Had a career-best six punts downed inside the Chargers' 20-yard line...marked the first time a Steelers' punter had six punts downed inside the opponent's 20-yard line since October 15, 2000 (Josh Miller).

10/19 vs. Arizona: Connected on a career-long 79-yard punt.

2014 (0-0/0-0): Was not on an NFL roster.

COLLEGE

Finished his Eastern Kentucky career [2010-13] with 229 punts for 9,509

yards for an average of 41.0 yards per punt...in 2013, registered a career-best and set the single-season school record with a 43.8 yards per punt average, while also connecting on a career long punt of 77 yards...led the conference in punts inside the 20-yard line (19) in 2012, while earning the team's Special Teams Player of the Year award...named first-team All-0VC in 2011, and was named second-team All-0VC and to the 0VC's All-Newcomer team in 2010...majored in physical education.

PERSONAL

Attended Melbourne High School (South Yarra, Victoria, Australia)...

played club American football for the Western Crusaders in 2008...starter on the Australian national team for the 2009 Junior World Championship of American Football qualifier against New Zealand...played Australian football in 2007 and 2008 for Melbourne High, Aberfeldie football club and Calder Cannons football club...son of Jason and Louise Berry...Full name: Jordan Thomas Berry.

BER	<i>RY'S</i> 2015 GAME	-BY-GA	ME STAT	ISTICS								
Date	Opponent	GP	No	Yds	Avg	Ret	Yds	Net	TB	In 20	Lg	Blk
9/10	at New England	1	2	87	43.5	1	1	43.0	0	0	50	0
9/20	SAN FRANCISCO	1	3	142	47.3	2	11	43.7	0	2	62	0
9/27	at St. Louis	1	4	196	49.0	3	32	41.0	0	2	57	0
10/1	BALTIMORE	1	6	239	39.8	1	14	37.5	0	2	51	0
10/12	at San Diego	1	8	322	40.3	2	5	39.6	0	6	56	0
10/18	ARIZONA	1	5	238	47.6	2	23	39.0	1	1	79	0
10/25	at Kansas City	1	2	91	45.5	1	25	33.0	0	1	48	0
11/1	CINCINNATI	1	6	213	35.5	3	38	29.2	0	3	46	0
11/8	OAKLAND	1	5	208	41.6	1	1	41.4	0	3	51	0
11/15	CLEVELAND	1	1	42	42.0	0	0	42.0	0	0	42	0
11/29	at Seattle	1	2	79	39.5	0	0	39.5	0	1	43	0
12/6	INDIANAPOLIS	1	1	37	37.0	0	0	37.0	0	0	37	0
12/13	at Cincinnati	1	2	98	49.0	0	0	49.0	0	1	53	0
12/20	DENVER	1	6	232	38.7	1	4	38.0	0	4	44	0
12/27	at Baltimore	1	3	131	43.7	1	-1	44.0	0	1	46	0
1/3	at Cleveland	1	3	156	52.0	1	12	41.3	1	1	57	0
NFL TO	TALS	16	59	2,511	42.6	19	165	39.1	2	28	79	0

JORDAN BERRY

BER	R y's 2015 gam	E-BY-GAN	ME STATI	STICS (Co	ntinued)							
POSTS	SEASON											
Date	Opponent	GP	No	Yds	Avg	Ret	Yds	Net	TB	In 20	Lg	Blk
1/9	at Cincinnati	1	7	293	41.9	2	34	37.0	0	3	47	0
1/17	at Denver	1	6	238	39.7	1	42	29.3	1	1	52	0
NFL TO	ITALS	2	13	531	40.9	3	76	33.5	1	4	52	0

Career Special Teams Tackles (1): 1 in '15.



ISSAC BLAKENEY WR

HEIGHT: 6-6 WEIGHT: 225 **COLLEGE:** Duke BORN: Nov. 18, 1992

BIRTHPLACE: Monroe, N.C. HOW ACQUIRED: FA - '16 NFL EXPERIENCE: 1st year

(0-0/0-0): Signed a Reserve/Future contract PRO with the Steelers on February 4, 2016... released from the Washington Redskins' practice squad on October 16, 2015...added to the Redskins' practice squad on October 5, 2015...released by the San Francisco 49ers on September 4, 2015...originally signed with the 49ers as an undrafted rookie free agent on May 5, 2015.

(0-0/0-0) (WAS): Spent portions of the season on the Redskins' practice squad.

COLLEGE

Saw action in 40 games with 18 starts for Duke (2010-14)...recorded 98

receptions for 1,093 yards with 12 receiving touchdowns...at the time he left Duke, was tied for 13th on the school's all-time chart for receiving touchdowns...was also a member of Duke's track and field team in the spring of 2014, where he competed in the 4x100 and 4x200 relays...at the ACC Championship meet, he and his teammates posted a time of 41.15 in the 4x100 relay, marking the second-fastest time in Duke history...graduated in December of 2014 with a degree in sociology.

PERSONAL

Attended Monroe High School (Monroe, N.C.)...lettered two years in foot-

ball, as he helped the squad to a two-year overall record of 20-5 with two state playoff appearances... as a senior in 2009, earned all-conference and allcounty honors in football...also lettered in basketball and track and field...in 2010, helped Monroe to a 32-1 final record and the 1A state championship in basketball, earning MVP honors in the 62-46 title game win over Goldsboro following a 24-point, 15-rebound performance...at the 2010 1-A state championship track meet, claimed first place in both the triple jump (49-2) and long jump (22-9.5)...also captured state 2A titles in the triple jump in both 2008 and 2009...was named 2010 athlete of the year by the Charlotte Observer... son of Yolanda Blakeney and Michael Wright.



CHRIS BOSWELL K

HEIGHT: 6-2
WEIGHT: 185
COLLEGE: Rice
BORN: March 16, 1991

BIRTHPLACE: Fort Worth, Texas HOW ACQUIRED: FA - '15 NFL EXPERIENCE: 2nd year

CAREER HIGHLIGHTS

Named AFC Special Teams Player of the Month (December/January) and AFC Special Teams Player of the Week (Week 6) during the 2015 season.

Set a Steelers' record for the most field goals made by a rookie/first-year player in a single regular season with 29 in 2015.

Set the team record for most points (113) by a rookie/first-year player in a single regular season in 2015.

His 90.6 field goal percentage in 2015 ranks first among rookie/first-year players in team history (min. 10 attempts) in a single season.

Tied a team record for the most field goals in a single postseason (7) in 2015.

[12-0/2-0]: Signed with the Steelers on October 3, 2015...released by the N.Y. Giants on September 5, 2015...signed by the Giants on September 2, 2015...released by the Giants on August 16, 2015...signed by the Giants on January 7, 2015... released from the Houston Texans' practice squad on September 30, 2014...added to the Texans' practice squad on September 24, 2014...released by the Texans on August 30, 2014...originally signed with the Texans as an undrafted rookie agent on May 16, 2014.

[12-0/2-0] (PIT): Converted 29-of-32 FGs [90.6%] and 26-of-27 PATs for a total of 113 points...his 29 field goals are tied for the fifth-most field goals made in a single regular season in team history...his 90.6 field goal percentage is tied for fourth on the team's all-time single regular season field goal percentage list...recorded two special teams tackles (one, 11/29 at Seattle and 12/6 vs. Indianapolis) during the regular season...became the second player in team history (Gary Anderson, 1989) to record multiple three field goal games in a single postseason...signed with the Steelers on October 3, 2015.

10/12 at San Diego: Made his NFL debut...connected on a 47-yarder for his only attempt of the game.

10/18 vs. Arizona: Named AFC Special Teams Player of the Week...made all four of his field goal attempts [47, 48, 51 and 28]...his 51-yarder was a career long... became the first Steelers kicker since Shaun Suisham to make four field goals in a game [10/20/13 vs. Baltimore].

11/8 vs. Oakland: Connected on three-of-four field goals, including a game-winning 18-yarder with two seconds remaining in the game...marked his first career game-winning kick.

12/6 vs. Indianapolis: Converted three-of-four attempts...tied his career long with a 51-yard make.

12/13 at Cincinnati: Made all four attempts (42, 47, 45 and 31), matching a single-game career high in made field goals.

12/20 vs. Denver: Totaled at least 10 points for the sixth straight game, tying a franchise record held by Gary Anderson (1985).

1/3 at Cleveland: Became the seventh kicker in team history to record 110 points in a single season.

AFC Wild Card Game 1/9 at Cincinnati: Made his postseason debut and converted all four attempts [39, 30, 34 and 35]...kicked a game-winning 35-yarder with 14 seconds remaining in the game...tied a Steelers' postseason record for most field goals made in a game...set the record for the most field goals made by a rookie/ first-year player in a playoff game...became the sixth kicker in team history to record at least 10 points in a playoff game.

AFC Divisional Playoff 1/17 at Denver: Converted all three attempts [43, 28 and 47]...became the sixth kicker in team history to reach 20 points in a single postseason and the ninth rookie/first-year kicker in NFL history to accomplish that feat...his seven field goals made in a single postseason are tied for the most in a single postseason in Steelers' history and are the second-most in NFL history by a rookie/first-year player...his 22 postseason points are the ninth-most in NFL history by a rookie/first-year kicker.

CHRIS BOSWELL

2015

(0-0) (HOU): Spent one week (Week 3) on the Texans' practice squad.

Saw action in 51 games for Rice (2010-13), both as a kicker and punter...finished his career 65-of-88 on field goals and 164-172 on PATs for a total of 359 points...his 65 field goals and 164 PATs are both school records...his 65 career field goals were also the third-most in Conference USA history at the time... added 16 punts for 647 yards (40.4 avg.)...in 2013, was selected to play in the Senior Bowl, and he was named Conference USA Special Teams Player of the Week three times...set school single-season records for field goals [23] and points [114] in 2012...in 2011, was named first-

team All-Conference USA by Rivals.com, second-team by Phil Steele and was an honorable mention selection by Conference USA coaches...earned All-Freshman honors from league coaches in 2010...majored in kinesiology.

PERSONAL

ONAL Attended Fossil Ridge High School (Forth Worth, Texas)...was a four-time, All-Dis-

trict 5-5A selection...converted on 39-of-43 field goals in his career and was perfect on 172 career PAT attempts... named AP All-State first team and to the Texas Sportswriters Association Class 5A All-State second team as a senior... selected to play in the 2009 US Army All-American Bowl in San Antonio...also played baseball and soccer...son of Rick and Dawn Boswell...Full name: Christopher Lynn Boswell.

HUS	SWELL'S 2015 G	AME-BY	GAME S	TATISTIC	S							
SCORII	NG											
Date	Opponent	G	FG	FGA	Pct	Lg	Blk	XP	XPA	Pct	Blk	Pts
9/10 -	- 10/1					NO	T WITH A 1	TEAM				
10/12	at San Diego	1	1	1	100.0	47	0	3	3	100.0	0	6
10/18	ARIZONA	1	4	4	100.0	51	0	1	1	100.0	0	13
10/25	at Kansas City	1	2	2	100.0	36	0	1	1	100.0	0	7
11/1	CINCINNATI	1	1	1	100.0	32	0	1	1	100.0	0	4
11/8	OAKLAND	1	3	4	75.0	38	0	3	3	100.0	0	12
11/15	CLEVELAND	1	3	3	100.0	34	0	1	2	50.0	0	10
11/29	at Seattle	1	3	3	100.0	44	0	1	1	100.0	0	10
12/6	INDIANAPOLIS	1	3	4	75.0	51	0	4	4	100.0	0	13
12/13	at Cincinnati	1	4	4	100.0	47	0	3	3	100.0	0	15
12/20	DENVER	1	2	2	100.0	41	0	4	4	100.0	0	10
12/27	at Baltimore	1	1	1	100.0	34	0	2	2	100.0	0	5
1/3	at Cleveland	1	2	3	66.7	39	0	2	2	100.0	0	8
NFL TO	TALS	12	29	32	90.6	51	0	26	27	96.3	0	113
POSTS	SEASON											
1/9	at Cincinnati	1	4	4	100.0	39	0	0	0	0.0	0	12
1/17	at Denver	1	3	3	100.0	47	0	1	1	100.0	0	10
NFL TO	TALS	2	7	7	100.0	47	0	1	1	100.0	0	22
FIELD	CUVIC											
	GUALS											
Date	Opponent		1-19	Pct	20-29	Pct	30-39	Pct	40-49	Pct	50+	Pct
Date 9/10 -	Opponent		1-19	Pct	20-29		30-39 IT WITH A 1		40-49	Pct	50+	Pct
9/10 -	Opponent		1-19 0-0	Pct 0.0	20-29				40-49 1-1	Pct 100.0	50 +	Pct 0.0
9/10 - 10/12	Opponent - 10/1					NO	T WITH A 1	TEAM				
9/10 - 10/12 10/18	Opponent - 10/1 at San Diego		0-0	0.0	0-0	N 0	0-0	TEAM 0.0	1-1	100.0	0-0	0.0
9/10 - 10/12 10/18	Opponent - 10/1 at San Diego ARIZONA		0-0	0.0	0-0 1-1	0.0 100.0	0-0 0-0	0.0 0.0	1-1 2-2	100.0 100.0	0-0 1-1	0.0
9/10 - 10/12 10/18 10/25	Opponent - 10/1 at San Diego ARIZONA at Kansas City		0-0 0-0 0-0	0.0 0.0 0.0	0-0 1-1 1-1	0.0 100.0 100.0	0-0 0-0 1-1	0.0 0.0 0.0 100.0	1-1 2-2 0-0	100.0 100.0 0.0	0-0 1-1 0-0	0.0 100.0 0.0
9/10 - 10/12 10/18 10/25 11/1 11/8	Opponent - 10/1 - at San Diego - ARIZONA - at Kansas City - CINCINNATI		0-0 0-0 0-0 0-0	0.0 0.0 0.0 0.0	0-0 1-1 1-1 0-0	0.0 100.0 100.0 0.0	0-0 0-0 0-0 1-1 1-1	0.0 0.0 0.0 100.0 100.0	1-1 2-2 0-0 0-0	100.0 100.0 0.0 0.0	0-0 1-1 0-0 0-0	0.0 100.0 0.0 0.0
9/10 - 10/12 10/18 10/25 11/1 11/8 11/15	Opponent - 10/1 - at San Diego ARIZONA - at Kansas City CINCINNATI OAKLAND		0-0 0-0 0-0 0-0 1-1	0.0 0.0 0.0 0.0 100.0	0-0 1-1 1-1 0-0 0-0	0.0 100.0 100.0 0.0 0.0	0-0 0-0 0-0 1-1 1-1 2-2	0.0 0.0 100.0 100.0 100.0	1-1 2-2 0-0 0-0 0-1	100.0 100.0 0.0 0.0 0.0	0-0 1-1 0-0 0-0 0-0	0.0 100.0 0.0 0.0 0.0
9/10 - 10/12 10/18 10/25 11/1 11/8 11/15	Opponent 10/1 at San Diego ARIZONA at Kansas City CINCINNATI OAKLAND CLEVELAND		0-0 0-0 0-0 0-0 1-1	0.0 0.0 0.0 0.0 100.0	0-0 1-1 1-1 0-0 0-0 2-2	0.0 100.0 100.0 0.0 0.0 0.0	0-0 0-0 0-0 1-1 1-1 2-2 1-1	0.0 0.0 100.0 100.0 100.0 100.0	1-1 2-2 0-0 0-0 0-1 0-0	100.0 100.0 0.0 0.0 0.0	0-0 1-1 0-0 0-0 0-0 0-0	0.0 100.0 0.0 0.0 0.0 0.0
9/10 - 10/12 10/18 10/25 11/1 11/8 11/15 11/29 12/6	Opponent - 10/1 at San Diego ARIZONA at Kansas City CINCINNATI OAKLAND CLEVELAND at Seattle		0-0 0-0 0-0 0-0 1-1 0-0	0.0 0.0 0.0 0.0 100.0 0.0 0.0 0.0	0-0 1-1 1-1 0-0 0-0 2-2 2-2 1-1 0-0	0.0 100.0 100.0 0.0 0.0 100.0 100.0 100.0 0.0	0-0 0-0 1-1 1-1 2-2 1-1 0-0	0.0 0.0 100.0 100.0 100.0 100.0 0.0	1-1 2-2 0-0 0-0 0-1 0-0 1-1	100.0 100.0 0.0 0.0 0.0 0.0 100.0 50.0	0-0 1-1 0-0 0-0 0-0 0-0 0-0	0.0 100.0 0.0 0.0 0.0 0.0
9/10 - 10/12 10/18 10/25 11/1 11/8 11/15 11/29 12/6	Opponent - 10/1 at San Diego ARIZONA at Kansas City CINCINNATI OAKLAND CLEVELAND at Seattle INDIANAPOLIS at Cincinnati		0-0 0-0 0-0 0-0 1-1 0-0 0-0	0.0 0.0 0.0 0.0 100.0 0.0 0.0	0-0 1-1 1-1 0-0 0-0 2-2 2-2 1-1	0.0 100.0 100.0 0.0 0.0 0.0 100.0 100.0	0-0 0-0 1-1 1-1 2-2 1-1 0-0	0.0 0.0 100.0 100.0 100.0 100.0 100.0 0.0	1-1 2-2 0-0 0-0 0-1 0-0 1-1 1-2	100.0 100.0 0.0 0.0 0.0 0.0 100.0 50.0	0-0 1-1 0-0 0-0 0-0 0-0 0-0 1-1	0.0 100.0 0.0 0.0 0.0 0.0 0.0 100.0
9/10 - 10/12 10/18 10/25 11/1 11/8 11/15 11/29 12/6 12/13	Opponent - 10/1 at San Diego ARIZONA at Kansas City CINCINNATI OAKLAND CLEVELAND at Seattle INDIANAPOLIS at Cincinnati DENVER		0-0 0-0 0-0 0-0 1-1 0-0 0-0 0-0	0.0 0.0 0.0 0.0 100.0 0.0 0.0 0.0	0-0 1-1 1-1 0-0 0-0 2-2 2-2 1-1 0-0	0.0 100.0 100.0 0.0 0.0 100.0 100.0 100.0 0.0	0-0 0-0 1-1 1-1 2-2 1-1 0-0 0-0	0.0 0.0 100.0 100.0 100.0 100.0 100.0 0.0	1-1 2-2 0-0 0-0 0-1 0-0 1-1 1-2 3-3	100.0 100.0 0.0 0.0 0.0 0.0 100.0 50.0	0-0 1-1 0-0 0-0 0-0 0-0 0-0 1-1	0.0 100.0 0.0 0.0 0.0 0.0 0.0 100.0
9/10 - 10/12 10/18 10/25 11/1 11/8 11/15 11/29 12/6 12/13 12/20	Opponent - 10/1 at San Diego ARIZONA at Kansas City CINCINNATI OAKLAND CLEVELAND at Seattle INDIANAPOLIS at Cincinnati DENVER		0-0 0-0 0-0 0-0 1-1 0-0 0-0 0-0	0.0 0.0 0.0 100.0 0.0 0.0 0.0 0.0 0.0	0-0 1-1 1-1 0-0 0-0 2-2 2-2 1-1 0-0 1-1	0.0 100.0 100.0 0.0 0.0 100.0 100.0 100.0 100.0 100.0	0-0 0-0 1-1 1-1 2-2 1-1 0-0 0-0 1-1	0.0 0.0 100.0 100.0 100.0 100.0 100.0 0.0	1-1 2-2 0-0 0-0 0-1 0-0 1-1 1-2 3-3 1-1	100.0 100.0 0.0 0.0 0.0 0.0 100.0 50.0 100.0	0-0 1-1 0-0 0-0 0-0 0-0 1-1 0-0 0-0	0.0 100.0 0.0 0.0 0.0 0.0 0.0 100.0 0.0
9/10 - 10/12 10/18 10/25 11/1 11/8 11/15 11/29 12/6 12/13 12/20 12/27	Opponent - 10/1 at San Diego ARIZONA at Kansas City CINCINNATI OAKLAND CLEVELAND at Seattle INDIANAPOLIS at Cincinnati DENVER at Baltimore at Cleveland		0-0 0-0 0-0 0-0 1-1 0-0 0-0 0-0 0-0	0.0 0.0 0.0 0.0 100.0 0.0 0.0 0.0 100.0	0-0 1-1 1-1 0-0 0-0 2-2 2-2 1-1 0-0 1-1	0.0 100.0 100.0 0.0 0.0 100.0 100.0 100.0 100.0 100.0 100.0	0-0 0-0 1-1 1-1 2-2 1-1 0-0 0-0 1-1	0.0 0.0 100.0 100.0 100.0 100.0 100.0 0.0	1-1 2-2 0-0 0-0 0-1 0-0 1-1 1-2 3-3 1-1 0-0	100.0 100.0 0.0 0.0 0.0 100.0 50.0 100.0 100.0 0.0	0-0 1-1 0-0 0-0 0-0 0-0 0-0 1-1 0-0 0-0	0.0 100.0 0.0 0.0 0.0 0.0 0.0 100.0 0.0
9/10 - 10/12 10/18 10/25 11/1 11/8 11/15 11/29 12/6 12/13 12/20 12/27 1/3 NFL TO	Opponent - 10/1 at San Diego ARIZONA at Kansas City CINCINNATI OAKLAND CLEVELAND at Seattle INDIANAPOLIS at Cincinnati DENVER at Baltimore at Cleveland		0-0 0-0 0-0 0-0 1-1 0-0 0-0 0-0 0-0	0.0 0.0 0.0 0.0 100.0 0.0 0.0 0.0 100.0 100.0	0-0 1-1 1-1 0-0 0-0 2-2 2-2 1-1 0-0 1-1	0.0 100.0 100.0 0.0 0.0 100.0 100.0 100.0 100.0 100.0 100.0	0-0 0-0 1-1 1-1 2-2 1-1 0-0 0-0 1-1 0-0	0.0 0.0 100.0 100.0 100.0 0.0 0.0 10	1-1 2-2 0-0 0-0 0-1 0-0 1-1 1-2 3-3 1-1 0-0	100.0 100.0 0.0 0.0 0.0 100.0 50.0 100.0 100.0 0.0	0-0 1-1 0-0 0-0 0-0 0-0 1-1 0-0 0-0	0.0 100.0 0.0 0.0 0.0 0.0 0.0 100.0 0.0
9/10 - 10/12 10/18 10/25 11/1 11/8 11/15 11/29 12/6 12/13 12/20 12/27 1/3 NFL TO	Opponent - 10/1 at San Diego ARIZONA at Kansas City CINCINNATI OAKLAND CLEVELAND at Seattle INDIANAPOLIS at Cincinnati DENVER at Baltimore at Cleveland		0-0 0-0 0-0 0-0 1-1 0-0 0-0 0-0 0-0	0.0 0.0 0.0 0.0 100.0 0.0 0.0 0.0 100.0 100.0	0-0 1-1 1-1 0-0 0-0 2-2 2-2 1-1 0-0 1-1	0.0 100.0 100.0 0.0 0.0 100.0 100.0 100.0 100.0 100.0 100.0	0-0 0-0 1-1 1-1 2-2 1-1 0-0 0-0 1-1 0-0	0.0 0.0 100.0 100.0 100.0 0.0 0.0 10	1-1 2-2 0-0 0-0 0-1 0-0 1-1 1-2 3-3 1-1 0-0	100.0 100.0 0.0 0.0 0.0 100.0 50.0 100.0 100.0 0.0	0-0 1-1 0-0 0-0 0-0 0-0 1-1 0-0 0-0	0.0 100.0 0.0 0.0 0.0 0.0 0.0 100.0 0.0
9/10 - 10/12 10/18 10/25 11/1 11/8 11/15 11/29 12/6 12/13 12/20 12/27 1/3 NFL TO	Opponent - 10/1 at San Diego ARIZONA at Kansas City CINCINNATI OAKLAND CLEVELAND at Seattle INDIANAPOLIS at Cincinnati DENVER at Baltimore at Cleveland UTALS		0-0 0-0 0-0 0-0 1-1 0-0 0-0 0-0 0-0 0-0	0.0 0.0 0.0 100.0 0.0 0.0 0.0 0.0 100.0 100.0 100.0	0-0 1-1 1-1 0-0 0-0 2-2 2-2 1-1 0-0 1-1 9-9	0.0 100.0 100.0 100.0 0.0 0.0 100.0 100.0 100.0 100.0 100.0 100.0 100.0 100.0 100.0	17 WITH A 1 0-0 0-0 1-1 1-1 1-2 2-2 1-1 0-0 0-0 1-1 1-1 8-8	0.0 0.0 100.0 100.0 100.0 100.0 100.0 0.0	1-1 2-2 0-0 0-0 0-1 0-0 1-1 1-2 3-3 1-1 0-0 0-1	100.0 100.0 0.0 0.0 0.0 0.0 100.0 50.0 100.0 100.0 0.0 0.0	0-0 1-1 0-0 0-0 0-0 0-0 1-1 0-0 0-0 0-0	0.0 100.0 0.0 0.0 0.0 0.0 100.0 0.0 0.0
9/10 - 10/12 10/18 10/25 11/1 11/8 11/15 11/29 12/6 12/13 12/20 12/27 1/3 NFL TO	Opponent - 10/1 at San Diego ARIZONA at Kansas City CINCINNATI OAKLAND CLEVELAND at Seattle INDIANAPOLIS at Cincinnati DENVER at Baltimore at Cleveland OTALS SEASON at Cincinnati at Denver		0-0 0-0 0-0 0-0 1-1 0-0 0-0 0-0 0-0 0-0	0.0 0.0 0.0 0.0 100.0 0.0 0.0 0.0 100.0 100.0 100.0	0-0 1-1 1-1 0-0 0-0 2-2 2-2 1-1 0-0 1-1 9-9	0.0 100.0 100.0 100.0 0.0 100.0 100.0 100.0 100.0 100.0 100.0 100.0 100.0 100.0 100.0	17 WITH A 1 0-0 0-0 1-1 1-1 2-2 1-1 0-0 0-0 1-1 0-0 1-1 8-8	0.0 0.0 100.0	1-1 2-2 0-0 0-1 0-1 0-0 1-1 1-2 3-3 1-1 0-0 0-1 9-12	100.0 100.0 0.0 0.0 0.0 100.0 50.0 100.0 100.0 0.0 75.0	0-0 1-1 0-0 0-0 0-0 0-0 1-1 0-0 0-0 0-0	0.0 100.0 0.0 0.0 0.0 0.0 100.0 0.0 0.0

Career Special Teams Tackles (2): 2 in '15.

Additional Statistics: Has one career game-winning field goal during the regular season (18 yards, 11/8/15 vs. 0akland), and one in the postseason (35 yards, 1/9 at Cincinnati).



ANTONIO BROWN WR

HEIGHT: 5-10 WEIGHT: 181 COLLEGE: Central Michigan BORN: July 10, 1988 BIRTHPLACE: Miami, Fla. $\begin{array}{l} \text{HOW ACQUIRED: D6b-'10 (\#195)} \\ \text{NFL EXPERIENCE: 7th year} \end{array}$

Q Q (

CARFFR HIGHLIGHTS

Has the most receptions in NFL history (526) in any player's first six years in the league.

In a player's first six years with the Steelers, Brown has the most receptions (526), receiving yards (7,093) and all-purpose yards (9,911).

Has recorded at least one reception in 84 consecutive regular-season games in which he has played, 90, including the postseason, dating back to October 3, 2010.

Set single-season franchise records in receptions (136), receiving yards (1,834), 100-yard games [9] and receiving yards per game (114.6) in 2015.

Set single-game team records in receptions (17), receiving yards (284) and scrimmage yards (306) vs. 0akland (11/8/15).

Set team records for receptions (27) and receiving yards (423) in a two-game span (Weeks 9-10, 2015).

Became the first player in NFL history with at least 125 receptions in two straight seasons (2014-15).

Became the first player in NFL history to record two games with 15 or more receptions in the same season [11/8/15 vs. Oakland, 12/20/15 vs. Denver].

Set the NFL record by registering 262 receptions in any two consecutive seasons (2014-15).

Set the NFL record for most receptions in any three consecutive seasons [375, 2013-15].

Set the team record for fewest games played (72) to reach 400 career receptions, and he set the team record for fewest games played (84) to reach 500 career receptions.

Holds the franchise record for career games with at least 10 receptions (10).

Is second in franchise history in 100-yard games (25).

Became the second player in NFL history (Calvin Johnson) to record at least 1,600 yards in back-to-back seasons (2014-15).

Became the first player in NFL history to record four games with at least 180 receiving yards in any single regular season (2015).

Set a franchise record for the most touchdown receptions in consecutive seasons with 23 [2014-15].

Became the first player in NFL history to post 1,700 yards from scrimmage in back-to-back seasons (2014-15).

Is tied for the most punt returns for touchdowns in team history (4), and is tied for the second-most return touchdowns in team history (5).

Recorded at least seven receptions in 14 straight regular-season games (streak ended 10/1/15 vs. Baltimore), recorded at least five receptions and 50 receiving yards in 35 straight regular-season games (streak ended 10/1/15 vs. Baltimore), and he recorded at least five receptions and 70 receiving yards in 21 straight regular-season games (streak ended 10/1/15 vs. Baltimore), all NFL records.

Named first-team Associated Press All-Pro, named to PFWA's All-NFL and All-AFC Teams, and he was named Dapper Dan Sportsman of the Year by the *Pittsburgh Post-Gazette* in back-to-back years, 2014 and 2015.

Named a Sporting News All-Pro in 2015.

Selected to the Pro Bowl for the third straight year and earned his fourth overall selection in 2015 [2011, 2013-15].

Named NFL.com Fantasy Player of the Year and earned Courtyard's Greatness on the Road Award for his 2015 campaign.

Named AFC Offensive Player of the Month three times (December/January 2015, November 2015 and December 2014).

Earned AFC Special Teams Player of the Week honors three times (Week 13, 2015, Week 17, 2014 and Week 12, 2011).

Named AFC Offensive Player of the Week once (Week 15, 2015).

Earned Castrol Edge Clutch Performer of the Week honors twice in 2015 (Weeks 9 and 15).

Named NFL 101 AFC Co-Offensive Player of the Year and he was named ESPN.com's AFC North Offensive Player of the Year for his 2014 season.

Set the single-season franchise record with 13 receiving touchdowns in 2014.

Set an NFL record by recording at least 80 receiving yards in 14 straight regular-season games [12/22/13-12/2/14]

Tied an NFL record by recording at least five receptions and 80 receiving yards in each of the first nine games of a season in 2014 (Michael Irvin, 1995).

Is a three-time Steelers' MVP [2011, 2013 and 2015)

In 2011, he became the first player in NFL history with at least 1,000 receiving yards (1,108) and at least 1,000 return yards (1,062) in the same season

In 2010, he became the first Steelers' rookie to return a kickoff for a touchdown since Antwaan Randle El in 2002.

(86-59/6-2): Signed a five-year contract PRO extension on July 27, 2012, to remain with the Steelers through 2017...originally drafted by the Steelers as their second of two selections in the sixth round (195th overall) of the 2010 NFL Draft.

(16-16/1-1): Started all 16 games in the regular season for the second straight year...

has started 36 straight regular-season games, the third-

longest active streak among wide receivers...recorded 136 receptions for 1,834 yards with 10 receiving touchdowns during the regular season...his 136 receptions are tied for the second-most in NFL history in any single season (Julio Jones, 2015)...set the single-season team record by recording at least 10 receptions in five games... became the fourth player in NFL history to record at least 27 receptions in a two-game span...reached 400 career receptions in 72 games, which is tied for the third-fewest games (Kellen Winslow) to reach 400 career receptions in NFL history...reached 500 receptions in 84 games, the second-fewest games to reach 500 career receptions in NFL history...his 1,834 receiving yards are the fourth-most in NFL history in any single season... is the only player in franchise history to record at least 1,600 yards in back-to-back seasons and registered the second-most receiving yards by an NFL player in any three consecutive seasons (5,031)...recorded the third-most receiving yards by an NFL player in any two consecutive seasons in NFL history (3,531)...with 10 receiving touchdowns on the year, became the second player in team history (Ward) to record at least 10 receiving touchdowns in back-to-back seasons...recorded three multi-touchdown reception games...totaled 1,862 scrimmage yards on the season, the fourth-most scrimmage yards by a wide receiver in NFL history in any single season and the third-most in a single season in team history...became one of only three players in team history (Rod Woodson and Antwaan Randle EI) to record 1,500 career punt return yards...became the first player in team history and 10th player in NFL history to tally 6,000 receiving yards and 1,500 punt return yards in his career...became the fourth Steelers player to reach 9,750 combined yards in their career...saw action in one postseason contest...inactive due to a concussion for the team's Divisional Playoff 1/17 at Denver.

9/10 at New England: Recorded a team-high nine receptions for a game-high 133 yards with one receiving touchdown...moved into a tie with Roy Jefferson (29) for the 10th most receiving touchdowns in team history...marked his second-straight season opener with at least 100 receiving yards...also became the fourth Steeler since 1960 to record at least 100 receiving yards in back-to-back season openers...with 133 yards from scrimmage, moved into ninth place on the team's all-time scrimmage yards list...with one punt return, moved into a tie with Theo Bell for the third-most punt returns in team history.

ANTONIO BROWN

9/20 vs. San Francisco: Recorded game-highs in receptions (9) and receiving yards (195) with one receiving touchdown...recorded two receptions of 50 or more yards (59 and 56) in the same game for the first time in his career...surpassed Lynn Swann for the fifth-most receiving yards in team history...for the first time in his career, recorded 100-yard games in each of the first two games of a season...is the third Steeler since 1960 to record three straight 100-yard games...surpassed 100 yards in the first half for the fourth time in his career...has recorded at least one receiving touchdown in four straight regular-season games, which ties for the longest streak of his career...moved into sole possession of 10th place on the team's all-time receiving touchdowns list with his 30th career touchdown reception...with 195 yards from scrimmage, he moved into eighth place in team history.

9/27 at St. Louis: Had game-highs in receptions [11] and receiving yards [108]...has recorded four straight 100-yard games during the regular season, the longest streak of his career...is the third player in team history to have 100 receiving yards in four straight games [Mike Wallace and Jimmy Orr]...recorded 100-yard games in each of the first three games to start the season for the first time in his career...is the first NFL player since Wallace in 2011 to record at least 100 receiving yards in each of a season's first three games... is the 12th player to record 400 receiving yards in the first three games of a season since 1960, and the first since Wes Welker in 2011...his 436 receiving yards on the season are the fourth-most by an NFL player in the first three games of a season since 1960.

10/1 vs. Baltimore: Surpassed his own franchise record for the most receptions by a Steeler in the first four games of a season with a new mark of 34.

10/25 at Kansas City: Made his 50th career start... totaled a game-high 124 receiving yards...is only the third player in team history to record at least 20 100-yard games (Ward and John Stallworth)...surpassed 6,000 scrimmage yards, becoming the eighth player in team history to reach 6,000 yards from scrimmage.

11/1 vs. Cincinnati: Caught a one-yard touchdown on the opening drive of the game...marked his second straight game against the Bengals with at least one receiving touchdown.

11/8 vs. Oakland: Named Castrol Edge Clutch Performer of the Week...set single-game career-highs in receptions (17), receiving yards (284) and scrimmage yards

[306]...at the time, his 17 receptions were tied for the fifth-most in a single game in NFL history since 1960... at the time, his 284 receiving yards were the seventhmost in a single-game in NFL history since 1960...at the time, his 306 scrimmage yards were the seventh-most in a single-game in NFL history since 1960...three of his receptions went for 40+ yards (59, 57 and 41)... his 57-yard reception helped set up a game-winning field goal by K Chris Boswell...surpassed Louis Lipps for the fourth-most receiving yards in team history... recorded 1,000 receiving yards for the third straight season and for the fourth time in his career...moved into sixth place on the team's all-time scrimmage yards list...set franchise records and career highs for receptions (10) and receiving yards (180) in the first half of a game...recorded 86 receiving yards in the first quarter, the second-most receiving yards in the first quarter in a single game for his career...recorded 22 rushing yards, including a career-long 16-yard rush... added one special teams tackle.

11/15 vs. Cleveland: Recorded a game-high 10 receptions for 139 yards with two touchdowns...marked the second time in his career that he recorded at least 10 receptions in back-to-back-games [10/26-11/2 in 2014]...was his third straight game with at least 100 receiving yards vs. Cleveland...surpassed Heath Miller for the third-most receiving yards in team history...moved into ninth place on the team's all-time touchdown receptions list...became the fifth player in team history with 6,500 scrimmage yards, and surpassed Lipps for the fifth-most scrimmage yards in team history.

12/6 vs. Indianapolis: Earned AFC Special Teams Player of the Week honors...totaled game highs in receptions [8], receiving yards [118] and receiving touchdowns [2]...added a 71-yard punt return for a touchdown... became the first player in team history to record two receiving touchdowns and a punt return for a touchdown in the same game...moved into sole possession of eighth place on the team's all-time receiving touchdowns list.

12/13 at Cincinnati: Led the team with 87 receiving yards on seven receptions.

12/20 vs. Denver: Named AFC Offensive Player of the Week... and Castrol Edge Clutch Performer of the Week... totaled game highs in receptions (16) and receiving yards (189)...added two receiving touchdowns...marked his ninth-multi touchdown catch game, which is tied for the third-most in team history...moved into a tie for

seventh place on the team's receiving touchdowns list and a tie for ninth place on the team's total touchdown list (42).

12/27 at Baltimore: Led the team in receptions (7) and receiving yards (61).

1/3 at Cleveland: Led all receivers in receptions [13] and receiving yards (187), with one receiving touchdown...marked his 25th career 100-yard receiving game to become just the third player in team history with 25 career 100-yard receiving games...moved into seventh place on the team's all-time receiving touchdowns list (38), and moved into a tie for eighth place on the team's all-time touchdowns list (43)...totaled 10 receptions for 150 yards in the first half...marked the second time of his career and second time on the season that he recorded 10 receptions in the first half, which is also a franchise record for receptions in the first half...marked the third time on the season that he recorded 100 yards in the first half and the sixth time in his career that he accomplished that feat...became the second player in NFL history (Calvin Johnson) to record at least 150 receiving yards in the first half of a game twice in a single season.

AFC Wild Card Game 1/9 at Cincinnati: Led all players with game-highs of seven catches for 119 yards (playoff high)...added a playoff career long 60-yard reception...became the 11th player in Steelers' history to record 20 receptions in a postseason career...has caught at least five passes in three straight playoff games, the fourth player to accomplish that feat in team history...tied Yancey Thigpen for the ninth-most postseason receptions in team history...recorded his second career 100-yard game in the postseason, and second straight 100-yard postseason game, the fourth Steeler to record two straight 100-yard postseason games...surpassed Plaxico Burress for the seventhmost receiving yards in team playoff history...left the game in the fourth quarter with a concussion and did not return.

2014

[16-16/1-1]: Started all 16 games at WR in the regular season for the first time in his

NFL career...totaled 129 receptions for 1,698 yards with 13 receiving touchdowns...recorded eight 100-yard games and four games with at least 10 receptions... registered four multi-touchdown reception games, a career-high...started the lone postseason contest, recording his first career 100-yard game in the postseason (117 yards).

9/7 vs. Cleveland: Totaled a game-high 116 receiving yards on five receptions with one receiving touchdown (35-yarder)...surpassed WR Plaxico Burress (264) for the eighth-most receptions in team history...his 116 receiving yards in the first half were a career-best for any single first half of his career...added a 36-yard punt return to set the Steelers up for a touchdown.

9/11 at Baltimore: Led all receivers in receptions [7] and receiving yards (90)...left the game in the first quarter due to a possible concussion but cleared all NFL concussion protocol and returned to the game.

9/21 at Carolina: Totaled 10 receptions for 90 yards with two receiving touchdowns...with 107 all-purpose yards, surpassed RB Franco Harris for the most allpurpose yards by a Steeler in their first five seasons in the NFL.

9/28 vs. Tampa Bay: Totaled a game-high 131 receiving yards on seven receptions with two receiving touchdowns...recorded two receiving touchdowns in the first half, becoming the first Steeler to have two touchdown catches in back-to-back games since Hines Ward (2005)...became the fourth Steeler in team history to post five touchdown receptions in the first four games of a season...completed a pass to RB Le'Veon Bell for a 17-yard gain, his second career completion.

10/5 at Jacksonville: Totaled a team-best 84 yards on five receptions...with his first reception for a 15-yard gain, became the 10th player in team history to record 4,000 receiving yards and the fourth Steeler to reach the mark in their first five seasons in the NFL.

10/12 at Cleveland: Totaled team-highs with seven receptions for 118 yards.

10/20 vs. Houston: Led the team in receptions (9) and receiving yards (90)...completed a three-yard touchdown pass to WR Lance Moore...surpassed RB Franco Harris for the seventh-most receptions (311) in Steelers history...reached 50 receptions for the fourth straight season to become just the third player in team history (Ward and Louis Lipps) to record at least 50 receptions in four straight seasons...surpassed Burress for the eighth-most receiving yards (4,280) in team history.

10/26 vs. Indianapolis: Totaled a game-high 10 receptions for 133 yards with two receiving touchdowns.

11/2 vs. Baltimore: Totaled game-highs in receptions [11] and receiving yards [144]...moved into sixth place on the team's all-time receptions list...recorded a long reception of 54 yards for a score...has recorded a reception of 20+ yards in 13 straight games, the longest streak of his career and longest by a Steeler since Buddy Dial (13 games, 1959-60).

11/9 at N.Y. Jets: Tied for the game-high with eight receptions...surpassed Lynn Swann for the fifth-most receptions in team history...is the first Steeler with back-to-back 1,000-yard seasons since Mike Wallace (2010-11) and just the fifth player in team history to accomplish that feat...added one special teams tackle.

11/17 at Tennessee: Totaled game-highs with nine receptions for 91 yards...recorded a 12-yard touchdown reception...joined Ward as just the second player in team history to have consecutive seasons with at least 80 receptions...became the second player (Ward) to have three 1,100-yard seasons...is the third Steeler to record 1,100 receiving yards in back-to-back seasons (Wallace and Ward).

11/30 vs. New Orleans: Recorded two fourth-quarter touchdowns...marked his sixth career multi-touchdown reception game...became the 10th Steeler to record 10 or more touchdown receptions in a single season...became the seventh player to record at least 11 touchdown receptions in a single season...surpassed 25 career receiving touchdowns to become the 11th player in team history to record 25 career touchdown receptions as a Steeler...became the fifth player in team history to reach 350 career receptions as a Steeler... surpassed Dial for the seventh-most receiving yards in team history.

12/7 at Cincinnati: Surpassed Louis Lipps for the fourth-most receptions in team history [366]...joined Yancey Thigpen as the only other player to record multiple 1,300-yard seasons with the team...surpassed Lipps for the fourth-most punt return yards in team history [1,219].

12/14 at Atlanta: Marked his fifth double-digit reception game of his career and fourth of the season, catching 10 passes for 123 yards...became the first player in team history to record 1,400 receiving yards in the first 14 games of a season...became the third player in NFL history to record 110 receptions or more in the first 14 games of a season...eclipsed 5,000 career receiving yards...surpassed Theo Bell for the fourth-most punt return yards in team history.

12/21 vs. Kansas City: Tied for the game-high with seven receptions for a team-best 72 yards with one touchdown...became the third player in NFL history to record 120 receptions or more through the first 15 games of a season...became the 16th player in NFL history to record 1,500 receiving yards through the first 15 games of a season.

12/28 vs. Cincinnati: Named AFC Special Teams Player of the Week...posted a game-high 128 receiving yards on seven receptions, including a 63-yard touchdown, a season-long reception...moved into sixth place on the team's all-time receiving yards list...returned a punt 71 yards for a touchdown, his third career punt return for a touchdown, which is tied for the second-most in team history...set a single-game career-best with 84 punt return yards...joined Lipps [11/19/84 and 10/27/85] as the second player in team history to return a punt for a touchdown and have one receiving touchdown in the same game [12/15/13 and 12/28/14]...became the first player in team history since Antwaan Randle El [12/18/05] with at least 80 punt return yards in a single game.

AFC Wild Card Game 1/3 vs. Baltimore: Made his first career postseason start...caught nine passes for 117 yards...recorded his first career 100-yard game in the postseason and became the 10th player in team history to register 100 receiving yards in a single game.

2013 (16-14): Played in all 16 games with 14

starts...recorded five receptions and 50 receiving yards in all 16 games to become the first player in NFL history to register at least five receptions and 50 receiving yards in all 16 games of a regular season...recorded nine or more receptions in a single game five times...had five 100-yard receiving games and three multi-touchdown reception games...had five punt returns of 40+ yards on the season and seven punt returns of 20+ yards.

9/16 at Cincinnati: Had a team-high six receptions... returned a punt 40 yards to the Bengals' 34-yard line, setting up an eventual field goal.

9/22 vs. Chicago: Recorded nine receptions for 196 receiving yards and set a then career-best with two receiving touchdowns... registered 105 receiving yards on four receptions with one touchdown in the first half... marked the first time a Steeler had 100 or more receiving yards in the first half of a game since Mike Wallace [9/25/11 at Indianapolis].

9/29 vs. Minnesota (London): Recorded 12 receptions for 88 yards...the 12 receptions were the most by a Steeler since Hines Ward had 13 [11/30/03 vs. Cincinnati].

10/13 at N.Y. Jets: Recorded game-highs with nine receptions for 86 yards...recorded seven receptions in the first half (72 yards)...completed a 15-yard pass to RB Felix Jones for his first career completion...became the first offensive or defensive position player to complete a pass since WR Emmanuel Sanders registered a 15-yard completion on 9/18/11 vs. Seattle...marked the first time a non-quarterback completed a pass for the Steelers since 10/9/11 vs. Tennessee (P Daniel Sepulveda's 33-yard pass).

10/20 vs. Baltimore: Recorded a game-high six receptions for 50 yards, including an 11-yard reception to the Ravens' 24-yard line with 28 seconds remaining in the game that helped set up K Shaun Suisham's gamewinning 42-yard field goal.

10/27 at Oakland: Recorded a game-high nine receptions for 82 yards...added a 44-yard punt return to the Oakland 31-yard line in the fourth quarter.

11/10 vs. Buffalo: Finished with game-highs in receptions (6) and receiving yards (104)...returned a punt 50 yards to the Buffalo 11-yard line in the fourth quarter...registered a 24-yard punt return to the Pittsburgh 42-yard line in the third quarter, and on the very next play, recorded a 40-yard reception to the Buffalo 18-yard line.

11/17 vs. Detroit: Totaled seven receptions for 147 yards with two receiving touchdowns...registered four receptions for 105 yards, including touchdown receptions of 34 and 47 yards in the first quarter...he is the third Steelers' player since 1991 to register at least 100 receiving yards in the first quarter...became the fourth Steelers' player since 1991 to record two receiving touchdowns in the first quarter in a regularseason game.

11/24 at Cleveland: Led the team with 92 receiving yards...scored on a 41-yard touchdown...joined Hines Ward (81 in 2002) as the only Pittsburgh players to reach 80 receptions in the team's first 11 games since 1960...surpassed 1,000 receiving yards for the second time in his career (1,108 in 2011)...since 1960, he became the fourth Steeler to record at least 1,000 receiving yards in the team's first 11 games of the season (Ward, 1,039 in 2002; Buddy Dial, 1,033 in 1963; Stallworth, 1,004 in 1984).

12/8 vs. Miami: Led the team with 138 yards on five receptions with one touchdown...recorded a 43-yard touchdown...became the second receiver (Ward) in franchise history to reach 90 receptions in one regular season...with 1,241 receiving yards this season, became the eighth player in team history with at least 1,200 receiving yards in a single season, and the first since Wallace (1,257 in 2010).

12/15 vs. Cincinnati: Recorded five receptions for a team-high 66 yards with one touchdown...became the fifth player in franchise history to surpass 1,300 receiving yards (1,307) in a single season...recorded a 12-yard touchdown reception to give Pittsburgh a 14-0 lead, extending his regular-season high of touchdown receptions to eight...returned a punt a careerlong 67 yards for a touchdown...tied Rod Woodson for the fourth-most punt returns for a touchdown (2) in team history.

12/22 at Green Bay: Recorded six receptions for 105 yards...became the second player in franchise history to record 100 receptions in a single season...became just the fifth player in team history with at least 1,000 punt return yards...returned a punt 41 yards.

12/29 vs. Cleveland: Totaled game-highs in receptions (9) and receiving yards (87)...recorded 21 punt return yards to give him 1,087 for his career, which are the fifth-most in team history during the regular season.

2012

(13-10): Appeared in 13 games, making 10 starts...missed three games due to an ankle

injury (Weeks 10-12)...finished second on the team in receptions (66) and receiving touchdowns (5), and third on the team in receiving yards (787)...became the first Steeler since 2005 to record a touchdown reception in each of the last four games of the regular

9/9 at Denver: Had a team-high 74 yards receiving on four receptions...added a 23-yard punt return that set up a Steelers field goal in the second quarter.

9/16 vs. N.Y. Jets: Finished with game-highs in receptions (7) and receiving yards (79).

9/23 at Oakland: Finished with seven receptions for 87 yards with one touchdown...put the Steelers up 31-21 with his receiving touchdown, a play in which he recovered his own fumble in the end zone.

10/7 vs. Philadelphia: Finished with game-highs in receptions (7) and receiving yards (86)...registered

at least seven receptions in three consecutive games for the first time in his career.

10/21 at Cincinnati: Finished second on the team with seven receptions for a game-high 96 yards.

11/4 at N.Y. Giants: Left the game in the second quarter with a left ankle injury and did not return.

12/16 at Dallas: Led the team with eight receptions... registered a seven-yard touchdown reception to give the Steelers a 24-17 lead early in the fourth quarter... recorded a 29-yard punt return, the longest since he returned a punt 60 yards for a touchdown vs. Cincinnati on 12/4/11

12/23 vs. Cincinnati: Finished with team-highs in receptions (5) and receiving yards (97)...registered a 60-yard touchdown reception...marked his longest reception of the season and the second-longest pass play of the season by the Steelers...recorded a receiving touchdown for the third straight contest, marking the first time he recorded at least one touchdown reception for three consecutive games in the regular season.

12/30 vs. Cleveland: Recorded a nine-yard touchdown in the third quarter...recorded a receiving touchdown in four straight games for the first time in his career.

[16-3/1-0]: Saw action in all 16 regularseason games, making three starts... recorded 69 receptions for 1,108 yards with two receiving touchdowns...became the first player in NFL history with at least 1,000 receiving yards (1,108) and at least 1,000 return yards (1,062) in the same season...saw action in the lone postseason contest.

9/11 at Baltimore: Saw action at WR and on special teams in the season opener...had three kickoff returns for 103 yards (31, 41 and 31 yards).

9/18 vs. Seattle: Registered his first career rush for one yard...had four punt returns for 54 yards.

9/25 at Indianapolis: Registered 75 yards receiving on four receptions...added four punt returns for 65 yards... registered punt returns of 37 and 25 yards.

10/2 at Houston: Led the team with five receptions for 67 yards...registered a 33-yard punt return.

10/9 vs. Tennessee: Recorded a 52-yard kickoff return in the first quarter.

10/23 at Arizona: Registered seven receptions for 102 yards...marked first career 100-yard receiving game.

10/30 vs. New England: Hauled in nine receptions for 67 yards with one touchdown, the first receiving touchdown of his career.

11/6 vs. Baltimore: Registered a game-high 109 yards on five receptions.

11/13 at Cincinnati: Made his first career start at WR... recorded a team-high 86 yards receiving on five receptions...registered 74 yards on a drive that resulted in a field goal that gave the Steelers a 17-10 lead.

11/27 at Kansas City: Recorded a team-high 81 yards on four receptions...all four receptions went for first downs

12/4 vs. Cincinnati: Named AFC Special Teams Player of the Week for his Week 12 performance...returned a punt 60 yards for a touchdown, the first of his career and the first for Pittsburgh in the regular season since Santonio Holmes returned a punt 65 yards for a score on Dec. 17, 2006...had a team-high 67 receiving yards on two receptions.

12/8 vs. Cleveland: Totaled 151 yards on five receptions...registered a career-long 79-yard reception for a touchdown...the 151 receiving yards were the highest by a Steeler since WR Hines Ward totaled 159 yards vs. Cleveland on 10/18/09.

12/24 vs. St. Louis: Surpassed 1,000 receiving yards for the first time in his career.

1/1 at Cleveland: Recorded a team-high six receptions for a team-best 90 yards...became the first player in NFL history with at least 1,000 yards receiving (1,108) and at least 1,000 return yards (1,062) in the same season...surpassed 1,100 receiving yards for the first time in his career, joining Wallace as the third Steeler duo since 1960 to each register at least 1,100 receiving yards in the same season.

AFC Wild Card Game 1/8 at Denver: Had five catches for 70 yards...added an 18-yard rush in the second half.

2010

(9-0/3-0): Played in nine games during the regular season...inactive Weeks 1, 6-10...

inactive due to a knee injury 11/28 at Buffalo...returned the opening kickoff 89 yards (following a handoff from RB Mewelde Moore) for a touchdown in his first NFL game, Week 2 at Tennessee...finished first on the team with 110 punt return yards and second on the team with 397 kickoff return yards...had 16 receptions in the regular season for 167 yards...added two special teams

tackles in the regular season...played in all three postseason contests, recording five receptions for 90 yards, with a long reception of 58 yards...caught two key thirddown passes from QB Ben Roethlisberger in the playoffs, the first being a 58-yard pass on the Steelers' final drive against the Ravens in the AFC Divisional Playoff and the second being a 14-yard reception in the AFC Championship against the Jets that sealed the victory...led the team with 241 kickoff return yards in the postseason.

9/19 at Tennessee: Made his NFL debut...returned the opening kickoff 89 yards (following a handoff from RB Mewelde Moore) for a touchdown...it marked the first kickoff return for the Steelers since Allen Rossum during the 2007 season...became the first Steelers' rookie to return a kickoff for a touchdown since Antwaan Randle El in the 2002 season.

10/3 vs. Baltimore: Caught his first career pass for six yards (from QB Charlie Batch) in the third quarter.

11/21 vs. Oakland: Recorded a season-high seven punt returns for 66 yards, including a long of 20 yards...had one reception for 21 yards.

1/2 at Cleveland: Had a season-high four catches for a season-best 52 yards, including a season-long reception of 26 yards.

AFC Divisional Playoff 1/15 vs. Baltimore: Made his postseason debut...caught a 58-yard pass on the Steelers' final drive to set up the game-winning touchdown... finished with a game-high 75 yards receiving...returned four kickoffs for 85 yards.

AFC Championship Game 1/23 vs. N.Y. Jets: Had three kickoff returns for 68 yards, including a 27-yarder in the fourth quarter...caught one pass for 14 yards in the fourth quarter, which sealed the victory.

Super Bowl XLV 2/6 vs. Green Bay: Recorded four kickoff returns for 88 yards.

COLLEGE

Played in 41 games for Central Michigan (2007-09), finishing his career as the school's all-time leader in receptions (305), which at the time were the second-most in MAC history...ranked second in school history in touchdown receptions (22) and third in receiving yards (3,199)...added 2,612 kickoff return yards with two kickoffs returned for touchdowns, and 822 punt return yards with three punts returned for touchdowns...was the only player in school history with two 1,000-yard receiving seasons...was also the only player with two 100-reception seasons...caught at least one pass in 41 consecutive games...accounted for touchdowns receiving, rushing, passing and on both a punt return and kickoff return during career...was named MAC Special Teams Player of the Year in back-to-back years (2008-09)...in 2009, was an All-MAC first team honoree as both a receiver and punt returner and was named the GMAC Bowl Offensive Most Valuable Player, as he established a school record 110 receptions...was named All-MAC first-team receiver, kick returner and punt returner, and he led the nation in punt return yardage (20.5 avg.) in 2008... in 2007, was named MAC Freshman of the Year, All-MAC first team as a kick return specialist and All-MAC second team as a receiver, as he set a then Bowl Subdivision

PERSONAL

Prepped at North Carolina Tech in 2006... ran for 451 yards with 13 touchdowns

and threw for 1,247 yards and 11 touchdowns in just five games...attended Norland High School (Miami, Fla.)... was a two-sport athlete...was a two-time Class 6A all-state selection in football and a two-time state qualifier in the 100 meters...named North Athlete of the Year at 2005 Miami-Dade Gridiron Classic...has two sons, Antonio Jr. and Autonomy, and two daughters, Antanyiah and Ali... son of Adrianne Moss and Eddie Brown.

freshman record with 2,267 all-purpose yards.

				RE	CEIVING					RI	JSHING		
Date	Opponent	GP	GS	Rec	Yds	Avg	Lg	TD	No	Yds	Avg	Lg	TD
9/10	at New England	1	1	9	133	14.8	37	1	0	0	0.0	0	0
9/20	SAN FRANCISCO	1	1	9	195	21.7	59	1	0	0	0.0	0	0
9/27	at St. Louis	1	1	11	108	9.8	19	0	0	0	0.0	0	0
10/1	BALTIMORE	1	1	5	42	8.4	17	0	0	0	0.0	0	0
10/12	at San Diego	1	1	3	45	15.0	39	0	0	0	0.0	0	0
10/18	ARIZONA	1	1	3	24	8.0	23	0	0	0	0.0	0	0
10/25	at Kansas City	1	1	6	124	20.7	41	0	1	6	6.0	6	0
11/1	CINCINNATI	1	1	6	47	7.8	17	1	0	0	0.0	0	0
11/8	OAKLAND	1	1	17	284	16.7	59	0	2	22	11.0	16	0
11/15	CLEVELAND	1	1	10	139	13.9	56t	2	0	0	0.0	0	0

ANTONIO BROWN

	DWN' s 2015 gan	VE-R A-	GAMES	TATISTIC	(Continue	(d)							
					CEIVING						JSHING		
Date	Opponent	GP	GS	Rec	Yds	Avg	Lg	TD	No	Yds	Avg	Lg	TI
11/29		1	1	6	51	8.5	15	0	0	0	0.0	0	(
12/6	INDIANAPOLIS	1	1	8	118	14.8	48	2	0	0	0.0	0	- (
12/13		1	1	7	87	12.4	26	0	0	0	0.0	0	
12/20		1	1	16 7	189 61	11.8 8.7	23t 27	2	0	0	0.0	0	(
12/27 1/3	at Baitimore at Cleveland	1	1	13	187	8.r 14.4	27	1	0	0	0.0	0	(
	N TOTALS	16	16	136	1,834	13.5	59	10	3	28	9.3	16	(
	SEASON				_,								
1/9	at Cincinnati	1	1	7	119	17.0	60	0	0	0	0.0	0	(
1/17	at Denver						IN	ACTIVE					
POSTSI	EASON TOTALS	1	1	7	119	17.0	60	0	0	0	0.0	0	C
				Pl	JNT RETU	RNS				к	ICKOFF RE	TURNS	
Date	Opponent	No	FC	Yds	Avg	Lg	TD		No	Yds	Avg	Lg	TE
9/10	at New England	1	2	3	3.0	3	0		0	0	0.0	Ö	C
9/20	SAN FRANCISCO	1	1	16	16.0	16	0		0	0	0.0	0	C
9/27	at St. Louis	0	3	0	0.0	0	0		0	0	0.0	0	0
10/1	BALTIMORE	3	1	51	17.0	29	0		0	0	0.0	0	C
10/12	at San Diego	5	0	27	5.4	10	0		0	0	0.0	0	C
10/18	ARIZONA	1	1	8	8.0	8	0		0	0	0.0	0	C
10/25	at Kansas City	1	2	2	2.0	2	0		0	0	0.0	0	C
11/1	CINCINNATI	0	1	0	0.0	0	0		0	0	0.0	0	C
11/8	OAKLAND	1	0	0	0.0	0	0		0	0	0.0	0	C
11/15	CLEVELAND	0	0	0	0.0	0	0		0	0	0.0	0	C
11/29		0	0	0	0.0	0	0		0	0	0.0	0	C
12/6	INDIANAPOLIS	2	0	74	37.0	71t	1		0	0	0.0	0	C
12/13		2	0	3	1.5	4	0		0	0	0.0	0	0
12/20		3	1	23	7.7	13	0		0	0	0.0	0	0
12/27		1	0	0	0.0	0	0		0	0	0.0	0	0
1/3	at Cleveland	1	1	5	5.0	5	0		0	0	0.0	0	0
SEASU	N TOTALS	22	13	212	9.6	71t	1		0	0	0.0	0	0
	SEASON												
1/9	at Cincinnati	2	2	8	4.0	6	0		0	0	0.0	0	0
1/17 POSTSI	at Denver EASON TOTALS	2	2	8	4.0	6	0	ACTIVE	0	0	0.0	0	0
							U		U	U	0.0	U	
BRO	7WN'S 2014 GAN	ЛЕ-ВҮ-	GAME S	PATIETIE	0								
				IAHSHU	3								
				RI	CEIVING						JSHING		
	Opponent	GP	GS	RI Rec	CEIVING Yds	Avg	Lg	TD	No	Yds	Avg	Lg	
9/7	CLEVELAND	1	GS 1	RI Rec 5	CEIVING Yds 116	23.2	41	1	0	Yds 0	Avg 0.0	Ō	0
9/7 9/11	CLEVELAND at Baltimore	1	GS 1 1	Ric S 7	Yds 116 90	23.2 12.9	41 27	1 0	0 2	Yds 0 10	Avg 0.0 5.0	0 9	0
9/7 9/11 9/21	CLEVELAND at Baltimore at Carolina	1 1 1	GS 1 1 1 1	Rec 5 7	Yds 116 90	23.2 12.9 9.0	41 27 30	1 0 2	0 2 0	Yds 0 10 0	Avg 0.0 5.0 0.0	0 9 0	(
9/7 9/11 9/21 9/28	CLEVELAND at Baltimore at Carolina TAMPA BAY	1 1 1 1	GS 1 1 1	Rec 5 7 10 7	Yds 116 90 90 131	23.2 12.9 9.0 18.7	41 27 30 27t	1 0 2 2	0 2 0 0	Yds 0 10 0 0	Avg 0.0 5.0 0.0 0.0	0 9 0	
9/7 9/11 9/21 9/28 10/5	CLEVELAND at Baltimore at Carolina TAMPA BAY at Jacksonville	1 1 1 1 1	GS 1 1 1 1 1 1 1 1	Rec 5 7 10 7 5	Yds 116 90 90 131 84	23.2 12.9 9.0 18.7 16.8	41 27 30 27t 30	1 0 2 2	0 2 0 0	Yds 0 10 0 0	Avg 0.0 5.0 0.0 0.0 0.0	0 9 0 0	0
9/7 9/11 9/21 9/28 10/5 10/12	at Baltimore at Carolina TAMPA BAY at Jacksonville at Cleveland	1 1 1 1 1 1	GS 1 1 1 1 1 1 1 1 1	REC 5 7 10 7 5 7	Yds 116 90 90 131 84 118	23.2 12.9 9.0 18.7 16.8 16.9	41 27 30 27t 30 23	1 0 2 2 0	0 2 0 0 0	Yds 0 10 0 0 0 -2	Avg 0.0 5.0 0.0 0.0 0.0 -2.0	0 9 0 0 0	
9/7 9/11 9/21 9/28 10/5 10/12 10/20	CLEVELAND at Baltimore at Carolina TAMPA BAY at Jacksonville at Cleveland HOUSTON	1 1 1 1 1 1 1	GS 1 1 1 1 1 1 1 1 1 1 1	Rec 5 7 10 7 5 7 9	Yds 116 90 90 131 84 118	23.2 12.9 9.0 18.7 16.8 16.9 10.0	41 27 30 27t 30 23 30	1 0 2 2 2 0 0	0 2 0 0 0 1	Yds 0 10 0 0 0 -2	Avg 0.0 5.0 0.0 0.0 0.0 -2.0	0 9 0 0 0 -2	
9/7 9/11 9/21 9/28 10/5 10/12 10/20	at Baltimore at Carolina TAMPA BAY at Jacksonville at Cleveland HOUSTON INDIANAPOLIS	1 1 1 1 1 1 1 1	GS 1 1 1 1 1 1 1 1 1 1 1 1 1 1 1 1 1 1 1	RR Rec 5 7 10 7 5 7 9 10	Yds 116 90 90 131 84 118 90 133	23.2 12.9 9.0 18.7 16.8 16.9 10.0 13.3	41 27 30 27t 30 23 30 47t	1 0 2 2 2 0 0	0 2 0 0 0 1	Yds 0 10 0 0 0 -2 0 5	Avg 0.0 5.0 0.0 0.0 0.0 -2.0 0.0 5.0	0 9 0 0 0 -2 0 5	
9/7 9/11 9/21 9/28 10/5 10/12 10/20 10/26 11/2	CLEVELAND at Baltimore at Carolina TAMPA BAY at Jacksonville at Cleveland HOUSTON INDIANAPOLIS BALTIMORE	1 1 1 1 1 1 1 1 1	GS 1 1 1 1 1 1 1 1 1 1 1 1 1 1 1 1 1 1 1	Rec 5 7 10 7 5 7 9 10 11	PECEIVING Yds 116 90 90 131 84 118 90 133 144	23.2 12.9 9.0 18.7 16.8 16.9 10.0 13.3 13.1	41 27 30 27t 30 23 30 47t 54t	1 0 2 2 2 0 0 0	0 2 0 0 0 1 0	Yds 0 10 0 0 0 -2 0 5	Avg 0.0 5.0 0.0 0.0 0.0 -2.0 0.0 5.0	0 9 0 0 0 -2 0 5	
9/7 9/11 9/21 9/28 10/5 10/12 10/20 10/26 11/2 11/9	CLEVELAND at Baltimore at Carolina TAMPA BAY at Jacksonville at Cleveland HOUSTON INDIANAPOLIS BALTIMORE at N.Y. Jets	1 1 1 1 1 1 1 1 1 1	GS 1 1 1 1 1 1 1 1 1 1 1 1 1 1 1 1 1 1 1	Rec 5 7 10 7 5 7 9 10 11 8	PECEIVING Yds 116 90 90 131 84 118 90 133 144 74	23.2 12.9 9.0 18.7 16.8 16.9 10.0 13.3 13.1 9.3	41 27 30 27t 30 23 30 47t 54t 15	1 0 2 2 2 0 0 0 0 2 1	0 2 0 0 0 1 0 1 0	Yds 0 10 0 0 0 -2 0 5 0	Avg 0.0 5.0 0.0 0.0 0.0 -2.0 0.0 5.0 0.0	0 9 0 0 0 -2 0 5	
9/7 9/11 9/21 9/28 10/5 10/12 10/20 10/26 11/2 11/9 11/17	CLEVELAND at Baltimore at Carolina TAMPA BAY at Jacksonville at Cleveland HOUSTON INDIANAPOLIS BALTIMORE at NY, Jets at Tennessee	1 1 1 1 1 1 1 1 1 1 1	GS 1 1 1 1 1 1 1 1 1 1 1 1 1 1 1 1 1 1 1	Rec 5 7 10 7 5 7 9 10 11 8 9	PECEIVING Yds 116 90 90 131 84 118 90 133 144 74 91	23.2 12.9 9.0 18.7 16.8 16.9 10.0 13.3 13.1 9.3 10.1	41 27 30 27t 30 23 30 47t 54t 15	1 0 2 2 2 0 0 0 0 2 1	0 2 0 0 0 1 0 1 0	Yds 0 10 0 0 0 0 -2 0 5 0 0	Avg 0.0 5.0 0.0 0.0 0.0 -2.0 0.0 5.0 0.0	9 0 0 0 -2 0 5 0	
9/7 9/11 9/21 9/28 10/5 10/12 10/20 11/2 11/9 11/17 11/30	CLEVELAND at Baltimore at Carolina TAMPA BAY at Jacksonville at Cleveland HOUSTON INDIANAPOLIS BALTIMORE at N.Y. Jets at Tennessee NEW ORLEANS	1 1 1 1 1 1 1 1 1 1 1 1 1	GS 1 1 1 1 1 1 1 1 1 1 1 1 1 1 1 1 1 1 1	Rec 5 7 10 7 5 7 9 10 11 8 9 8	PECEIVING Yds 116 90 90 131 84 118 90 133 144 74 91 97	23.2 12.9 9.0 18.7 16.8 16.9 10.0 13.3 13.1 9.3 10.1 12.1	41 27 30 27t 30 23 30 47t 54t 15 17 21	1 0 2 2 2 0 0 0 0 2 1	0 2 0 0 0 1 0 1 0 0	Yds 0 10 0 0 0 -2 0 5 0 0 0	Avg 0.0 5.0 0.0 0.0 0.0 0.0 -2.0 0.0 5.0 0.0 0.0 0.0 0.0 0.0 0.0	9 0 0 0 -2 0 5 0 0	
9/7 9/11 9/21 9/28 10/5 10/12 10/20 10/26 11/2 11/17 11/17	CLEVELAND at Baltimore at Carolina TAMPA BAY at Jacksonville at Cleveland HOUSTON INDIANAPOLIS BALTIMORE at N.Y. Jets at Tennessee NEW ORLEANS at Cincinnati	1 1 1 1 1 1 1 1 1 1 1 1 1 1 1 1 1 1	GS 1 1 1 1 1 1 1 1 1 1 1 1 1 1 1 1 1 1 1	RI Rec 5 7 10 7 5 7 9 10 11 8 9 8 9	Property of the state of the st	23.2 12.9 9.0 18.7 16.8 16.9 10.0 13.3 13.1 9.3 10.1 12.1 13.0	41 27 30 27t 30 23 30 47t 54t 15 17 21	1 0 2 2 0 0 0 0 2 1 0 1 2	0 2 0 0 0 1 0 1 0 0 0 0	Yds 0 10 0 0 0 -2 0 5 0 0 0 0 0	Avg 0.0 5.0 0.0 0.0 0.0 0.0 0.0 0.0 0.0 0.0	0 9 0 0 0 -2 0 5 0 0	
9/7 9/11 9/21 9/28 10/5 10/12 10/20 11/2 11/9 11/17 11/30 12/7 12/14	CLEVELAND at Baltimore at Carolina TAMPA BAY at Jacksonville at Cleveland HOUSTON INDIANAPOLIS BALTIMORE at N.Y. Jets at Tennessee NEW ORLEANS at Cincinnati at Atlanta	1 1 1 1 1 1 1 1 1 1 1 1 1 1 1 1 1 1 1	GS 1 1 1 1 1 1 1 1 1 1 1 1 1 1 1 1 1 1 1	RI Rec 5 7 10 7 5 7 9 10 11 8 9 8 9 10	Property of the state of the st	23.2 12.9 9.0 18.7 16.8 16.9 10.0 13.3 13.1 9.3 10.1 12.1 13.0 12.3	41 27 30 27t 30 23 30 47t 54t 15 17 21 32	1 0 2 2 0 0 0 0 2 1 0 1 2	0 2 0 0 0 1 0 1 0 0 0 0 0	Yds 0 10 0 0 0 -2 0 5 0 0 0 0 0 0 0 0 0 0 0 0	Avg 0.0 5.0 0.0 0.0 0.0 0.0 0.0 0.0 0.0 0.0	0 9 0 0 0 -2 0 5 0 0 0	
9/7 9/11 9/21 9/28 10/5 10/12 10/20 11/2 11/9 11/17 11/30 12/7 12/14 12/21	CLEVELAND at Baltimore at Carolina TAMPA BAY at Jacksonville at Cleveland HOUSTON INDIANAPOLIS BALTIMORE at N.Y. Jets at Tennessee NEW ORLEANS at Cincinnati at Atlanta KANSAS CITY	1 1 1 1 1 1 1 1 1 1 1 1 1 1 1 1 1 1 1	GS 1 1 1 1 1 1 1 1 1 1 1 1 1 1 1 1 1 1 1	Ric 5 7 10 7 5 7 9 10 111 8 9 8 9 10 7	Property of the state of the st	23.2 12.9 9.0 18.7 16.8 16.9 10.0 13.3 13.1 9.3 10.1 12.1 13.0 12.3 10.3	41 27 30 27t 30 23 30 47t 54t 15 17 21 32 28	1 0 2 2 0 0 0 0 2 1 0 1 2 0 1	0 2 0 0 0 1 0 1 0 0 0 0	Yds 0 10 0 0 0 -2 0 5 0 0 0 0 0 0 0 0 0 0 0 0	Avg 0.0 5.0 0.0 0.0 -2.0 0.0 5.0 0.0 0.0 0.0 0.0 0.0 0.0 0.0 0	9 0 0 0 -2 0 5 0 0 0	
9/7 9/11 9/21 9/28 10/5 10/12 10/20 11/2 11/3 11/17 11/30 12/7 12/14 12/21 12/28	CLEVELAND at Baltimore at Carolina TAMPA BAY at Jacksonville at Cleveland HOUSTON INDIANAPOLIS BALTIMORE at NY. Jets at Tennessee NEW ORLEANS at Cincinnati at Atlanta KANSAS CITY CINCINNATI	1 1 1 1 1 1 1 1 1 1 1 1 1 1 1 1 1 1 1	GS 1 1 1 1 1 1 1 1 1 1 1 1 1 1 1 1 1 1 1	Ric 5 7 10 7 5 7 9 10 11 8 9 8 9 10 7 7	Provided Research Provided Res	23.2 12.9 9.0 18.7 16.8 16.9 10.0 13.3 13.1 9.3 10.1 12.1 13.0 12.3 10.3 18.3	41 27 30 27t 30 23 30 47t 54t 15 17 21 32 28 19 63t	1 0 2 2 0 0 0 0 2 1 0 1 2 0 0	0 2 0 0 0 1 0 1 0 0 0 0 0	Yds 0 10 0 0 0 -2 0 5 0 0 0 0 0 0 0 0 0 0	Avg 0.0 5.0 0.0 0.0 0.0 -2.0 0.0 5.0 0.0 0.0 0.0 0.0 0.0 0.0 0.0 0	9 0 0 0 -2 0 5 0 0 0	TDD 00 00 00 00 00 00 00 00 00 00 00 00 0
9/7 9/11 9/21 9/28 10/5 10/12 10/20 10/26 11/2 11/17 11/30 12/7 12/14 12/21 12/28 SEASO	CLEVELAND at Baltimore at Carolina TAMPA BAY at Jacksonville at Cleveland HOUSTON INDIANAPOLIS BALTIMORE at N.Y. Jets at Tennessee NEW ORLEANS at Cincinnati at Atlanta KANSAS CITY CINCINNATI	1 1 1 1 1 1 1 1 1 1 1 1 1 1 1 1 1 1 1	GS 1 1 1 1 1 1 1 1 1 1 1 1 1 1 1 1 1 1 1	Ric 5 7 10 7 5 7 9 10 111 8 9 8 9 10 7	Property of the state of the st	23.2 12.9 9.0 18.7 16.8 16.9 10.0 13.3 13.1 9.3 10.1 12.1 13.0 12.3 10.3	41 27 30 27t 30 23 30 47t 54t 15 17 21 32 28	1 0 2 2 0 0 0 0 2 1 0 1 2 0 1	0 2 0 0 0 1 0 1 0 0 0 0	Yds 0 10 0 0 0 -2 0 5 0 0 0 0 0 0 0 0 0 0 0 0	Avg 0.0 5.0 0.0 0.0 -2.0 0.0 5.0 0.0 0.0 0.0 0.0 0.0 0.0 0.0 0	9 0 0 0 -2 0 5 0 0 0	
	CLEVELAND at Baltimore at Carolina TAMPA BAY at Jacksonville at Cleveland HOUSTON INDIANAPOLIS BALTIMORE at NY. Jets at Tennessee NEW ORLEANS at Cincinnati at Atlanta KANSAS CITY CINCINNATI	1 1 1 1 1 1 1 1 1 1 1 1 1 1 1 1 1 1 1	GS 1 1 1 1 1 1 1 1 1 1 1 1 1 1 1 1 1 1 1	Ric 5 7 10 7 5 7 9 10 11 8 9 8 9 10 7 7	Provided Research Provided Res	23.2 12.9 9.0 18.7 16.8 16.9 10.0 13.3 13.1 9.3 10.1 12.1 13.0 12.3 10.3 18.3	41 27 30 27t 30 23 30 47t 54t 15 17 21 32 28 19 63t	1 0 2 2 0 0 0 0 2 1 0 1 2 0 0	0 2 0 0 0 1 0 1 0 0 0 0 0	Yds 0 10 0 0 0 -2 0 5 0 0 0 0 0 0 0 0 0 0	Avg 0.0 5.0 0.0 0.0 0.0 -2.0 0.0 5.0 0.0 0.0 0.0 0.0 0.0 0.0 0.0 0	9 0 0 0 -2 0 5 0 0 0	

	IWN'S 2014 GAN			PI	JNT RETU	RNS					KICKOFF R	FTIIRNS	_
Date	Opponent	No	FC	Yds	Avg	Lg	TD		No	Yds	Avg	Lg	
9/7	CLEVELAND	3	2	46	15.3	36	0		0	0	0.0	0	
9/11	at Baltimore	2	0	13	6.5	13	0		0	0	0.0	0	
9/21	at Carolina	2	0	17	8.5	9	0		0	0	0.0	0	
9/28	TAMPA BAY	0	2	0	0.0	0	0		0	0	0.0	0	
10/5	at Jacksonville	4	1	20	5.0	6	0		0	0	0.0	0	
10/12	at Cleveland	2	1	9	4.5	10	0		0	0	0.0	0	
10/20	HOUSTON	2	0	21	10.5	12	0		0	0	0.0	0	
10/26	INDIANAPOLIS	3	0	16	5.3	11	0		1	0	0.0	0	
1/2	BALTIMORE	0	4	0	0.0	0	0		0	0	0.0	0	
1/9	at N.Y. Jets	2	1	7	3.5	7	0		0	0	0.0	0	
1/17	at Tennessee	1	2	14	14.0	14	0		0	0	0.0	0	
1/30	NEW ORLEANS	2	0	15	7.5	13	0		0	0	0.0	0	
.2/7	at Cincinnati	3	1	14	4.7	7	0		0	0	0.0	0	
2/14	at Atlanta	2	1	43	21.5	31	0		0	0	0.0	0	
2/21	KANSAS CITY	0	1	0	0.0	0	0		0	0	0.0	0	
.2/28	CINCINNATI	2	0	84	42.0	71t	1		0	0	0.0	0	
EASO	N TOTALS	30	16	319	10.6	71t	1		1	0	0.0	0	
ensts	EASON												
./3	BALTIMORE	0	0	0	0.0	0	0		1	16	16.0	16	-
	EASON TOTALS	0	0	0	0.0	0	0		1	16	16.0	16	i
BRO	IWN'S 2013 GAN	IE-BY-	GAME S	TATISTIC	S								
				RI	CEIVING					F	USHING		
ate	Opponent	GP	GS	Rec	Yds	Avg	Lg	TD	No	Yds	Avg	Lg	
1/8	TENNESSEE	1	1	5	71	14.2	22	0	1	4	4.0	4	
/16	at Cincinnati	1	1	6	57	9.5	18	0	0	0	0.0	0	
/22	CHICAGO	1	1	9	196	21.8	45	2	0	0	0.0	0	
/29	vs. Minnesota	1	0	12	88	7.3	15	0	1	10	10.0	10	
0/13	at N.Y. Jets	1	1	9	86	9.6	16	0	0	0	0.0	0	
0/20	BALTIMORE	1	1	6	50	8.3	13	0	1	3	3.0	3	
10/27	at Oakland	1	1	9	82	9.1	21	0	1	2	2.0	2	
11/3	at New England	1	1	5	71	14.2	27t	1	0	0	0.0	0	
1/10	BUFFALO	1	1	6	104	17.3	40	0	0	0	0.0	0	
11/17	DETROIT	1	1	7	147	21.0	47t	2	1	(-8)	(-8.0)	[-8]	
1/24	at Cleveland	1	1	6	92	15.3	41t	1	1	(-8)	(-8.0)	(-8)	
1/28	at Baltimore	1	0	5	59	11.8	19	0	0	0	0.0	0	
12/8	MIAMI	1	1	5	138	27.6	56	1	0	0	0.0	0	
12/15	CINCINNATI	1	1	5	66	13.2	20	1	1	1	1.0	1	
12/22	at Green Bay	1	1	6	105	17.5	36	0	0	0	0.0	0	
12/29	•	1	1	9	87	9.7	24	0	0	0	0.0	0	
SEASO	N TOTALS	16	14	110	1,499	13.6	56	8	7	4	0.6	10	Ī
				DI	JNT RETU	DNC					KICKOFF R	ETHONE	
Date	Opponent	No	FC	Yds	Avg	rns Lg	TD		No	Yds	Avg	Lg	
/8	TENNESSEE	1	3	1	1.0	1	0		1	0	16.0	16	
/16	at Cincinnati	2	3	37	18.5	40	0		0	0	0.0	0	
/22	CHICAGO	2	1	3 r 4	2.0	40	0		0	0	0.0	0	
/29	vs. Minnesota	1	3	3	3.0	3	0		0	0	0.0	0	
.0/13	at N.Y. Jets	2	2	11	5.5	11	0		0	0	0.0	0	
.0/20	BALTIMORE	1	1	18	18.0	18	0		0	0	0.0	0	
	at Oakland	4	2	47	11.8	44	0		0	0	0.0	0	
1/3	at New England	1	0	24	24.0	24	0		0	0	0.0	0	
	BUFFALO	2	4	74	37.0	50	0		0	0	0.0	0	
	DETROIT	2	1	17	8.5	9	0		0	0	0.0	0	
	at Cleveland	2	1	19	9.5	14	0		0	0	0.0	0	
	at Baltimore	0	1	19	0.0	0	0		0	0	0.0	0	
.2/8	MIAMI	5	0	14	2.8	7	0		0	0	0.0	0	
	CINCINNATI	2	0	78	39.0	67t	1		0	0	0.0	0	
14/15						41	0		0			0	
2/22	at Groop Pair												
	at Green Bay Cleveland	2	0	41 21	20.5 7.0	9	0		0	0	0.0	0	

ANTONIO BROWN

				RI	CEIVING					F	RUSHING		
Date	Opponent	GP	GS	Rec	Yds	Avg	Lg	TD	No	Yds	Avg	Lg	TD
9/9	at Denver	1	1	4	74	18.5	27	0	1	4	4.0	4	
9/16	N.Y. JETS	1	1	7	79	11.3	25	0	1	9	9.0	9	(
9/23	at Oakland	1	0	7	87	12.4	20	1	0	0	0.0	0	(
10/7	PHILADELPHIA	1	1	7	86	12.3	20	0	0	0	0.0	0	C
10/11	at Tennessee	1	1	4	20	5.0	7	0	0	0	0.0	0	(
10/21	at Cincinnati	1	1	7	96	13.7	23	0	2	13	6.5	13	C
10/28	WASHINGTON	1	1	4	38	9.5	14	0	0	0	0.0	0	C
11/4	at N.Y. Giants	1	0	2	19	9.5	12	0	0	0	0.0	0	C
11/12	KANSAS CITY						IN.	ACTIVE					
11/18	BALTIMORE						I N	ACTIVE					
11/25	at Cleveland						IN.	ACTIVE					
12/2	at Baltimore	1	1	5	58	11.6	34	0	1	4	4.0	4	C
12/9	SAN DIEGO	1	1	4	35	8.8	14	1	0	0	0.0	0	C
12/16	at Dallas	1	1	8	76	9.5	18	1	0	0	0.0	0	C
12/23	Cincinnati	1	1	5	97	19.4	60t	1	0	0	0.0	0	C
12/30	Cleveland	1	1	2	22	11.0	13	1	2	(-6)	(-3.0)	7	(
SEASON	I TOTALS	13	10	66	787	11.9	60t	5	7	24	3.4	13	C
				DI	JNT RETU	DNC					KICKOFF RI	THOME	
Date	Opponent	No	FC	Yds	Avg	rino Lg	TD		No	Yds		Lg	TE
9/9	at Denver	2	0	23	11.5	23	0		0	0	Avg 0.0	- C	16
9/16	N.Y. JETS	1	0	10	10.0	10	0		0	0	0.0	0	(
9/23	at Oakland	2	1	22	11.0	22	0		0	0	0.0	0	(
10/7	PHILADELPHIA	1	1	7	7.0	7	0		0	0	0.0	0	(
10/11	at Tennessee	3	0	10	3.3	4	0		0	0	0.0	0	(
10/11	at Cincinnati	3	0	10	3.3	9	0		0	0	0.0	0	(
10/21	WASHINGTON	3	0	25	8.3	18	0		0	0	0.0	0	(
11/4	at N.Y. Giants	0	0	0	0.0	0	0		0	0	0.0	0	(
11/12	KANSAS CITY	U	U	U	0.0	U		ACTIVE	U	U	0.0	U	
11/18	BALTIMORE							ACTIVE					
11/25	at Cleveland							ACTIVE					
12/2	at Baltimore	5	0	9	1.8	6	0		0	0	0.0	0	C
12/9	SAN DIEGO	1	3	0	0.0	0	0		0	0	0.0	0	Ċ
12/16	at Dallas	3	1	51	17.0	29	0		0	0	0.0	0	Ċ
12/23	Cincinnati	2	1	6	3.0	11	0		0	0	0.0	0	
12/30	Cleveland	1	1	10	10.0	10	0		0	0	0.0	0	Ċ
	I TOTALS	27	8	183	6.8	29	0		0	0	0.0	0	0
BRO	WN'S 2011 GAM	E-BY-	GAME ST	ATISTICS	3								
				RI	CEIVING					F	RUSHING		
Date	Opponent	GP	GS	Rec	Yds	Avg	Lg	TD	No	Yds	Avg	Lg	TE
9/11	at Baltimore	1	0	2	14	7.0	15	0	0	0	0.0	Ō	(
9/18	SEATTLE	1	0	4	67	16.8	19	0	1	1	1.0	1	C
9/25	at Indianapolis	1	0	4	75	18.8	21	0	0	0	0.0	0	(
10/2	at Houston	1	0	5	67	13.4	23	0	1	8	8.0	8	C
10/9	TENNESSEE	1	0	2	23	11.5	17	0	1	10	10.0	10	C
10/16	JACKSONVILLE	1	0	1	16	16.0	16	0	0	0	0.0	0	C
10/23	at Arizona	1	0	7	102	14.6	20	0	0	0	0.0	0	(
10/30	NEW ENGLAND	1	0	9	67	7.4	19	1	0	0	0.0	0	C
11/6	BALTIMORE	1	0	5	109	21.8	32	0	0	0	0.0	0	C
11/13	at Cincinnati	1	1	5	86	17.2	21	0	0	0	0.0	0	C
11/27	at Kansas City	1	0	4	81	20.3	34	0	2	5	2.5	3	C
12/4	CINCINNATI	1	0	2	67	33.5	45	0	1	9	9.0	9	(
12/8	CLEVELAND	1	1	5	151	30.2	79t	1	0	0	0.0	0	C
12/19	at San Francisco	1	1	5	59	11.8	24	0	0	0	0.0	0	C
	ST. LOUIS	1	0	3	34	11.3	19	0	1	8	8.0	8	C
12/24													
12/24 1/1	at Cleveland	1	0	6	90	15.0	40	0	0	0	0.0	0	(

Variable					RI	CEIVING					R	USHING		
POSTSER-SON TOTALS	Date	Opponent	GP	GS	Rec	Yds	Avg	Lg	TD	No	Yds	Avg	Lg	T
Post	1/8											18.0	18	
Name	POSTS	EASON TOTALS	1	0	5	70	14.0	25	0	1	18	18.0	18	
Main					Pl	JNT RETUI	RNS				ĸ	CICKOFF R	ETURNS	
	Date	Opponent	No	FC	Yds	Avg	Lg	TD		No	Yds	Avg	Lg	T
	9/11	at Baltimore	2	1	7			0		3	103			
10.00	9/18	SEATTLE	4	0	56	14.0	41	0		1	23	23.0	23	
DOTESTICATION COLUMN COL	9/25	at Indianapolis	4	1	65	16.3	37	0		0	0	0.0	0	
10.16 JACKSONVILLE	10/2	at Houston	1	2	33	33.0	33	0		2	44	22.0	25	
0.0/23 at Arizona	10/9	TENNESSEE	0	2	0	0.0	0	0		2	83	41.5	52	
10/30 NEW ENGLAND 2	10/16	JACKSONVILLE	4	2	9	2.3	14	0		1	34	34.0	34	
1.10	10/23	at Arizona	2	1	47	23.5	31	0		3	66	22.0	30	
1.1/13 at Cincinnati 3	10/30	NEW ENGLAND	2	1	12	6.0	10	0		3	81	27.0	34	
1.1.227 at Kansas City 0	11/6	BALTIMORE	2	0	21	10.5	13	0		1	25	25.0	25	
22/4	11/13	at Cincinnati	3	1	15	5.0	7	0		3	69	23.0	26	
2/8 CLEVELAND 0	11/27	at Kansas City	0	1	0	0.0	0	0		0	0	0.0	0	
2/19 at San Francisco 2 2 2 10 15.0 0 0 0 3 85 28.3 36 2/24 ST. LOUIS	12/4	CINCINNATI	3	4	65	21.7	60t	1		0	0	0.0	0	
	12/8	CLEVELAND	0	1	0	0.0	0	0		1	21	21.0	21	
	12/19	at San Francisco	2	2	(-10)	(-5.0)	0	0		3	85	28.3	36	
CASSON TOTALS 30 26 325 10.8 60t 1 27 737 27.3 52	12/24	ST. LOUIS	1	4	5	5.0	5	0		1	30	30.0	30	
### AT DEPLOYER SOLVE	1/1	at Cleveland		3	0	0.0	0	0			73	24.3	28	
	SEASO	N TOTALS	30	26	325	10.8	60t	1		27	737	27.3	52	
	PUSTS	SEASON												
RECEIVING	1/8		n	3	n	nn	n	n		n	n	nn	n	
RECEIVING														
	Date	Opponent	CD.											
	0/40		ЬP	GS	Tar	Rec	Yds	Avg	Lg	TD			Lg	
10/3 BALTIMORE 1 0 1 1 6 6.0 6 0 0 0.0 0 0 0 0 0 0	9/12		GP	GS	Tar	Rec	Yds			TD			Lg	1
10/17 CLEVELAND INACTIVE	9/12 9/19	ATLANTA						IN	ACTIVE		Yds	Avg		1
10/24 at Miami	9/19	ATLANTA at Tennessee	1	0	0	0	0	0.0	ACTIVE O	0	Yds 0	Avg 0.0	0	1
1.0/31 at New Orleans	9/19 9/26	ATLANTA at Tennessee at Tampa Bay	1	0	0	0	0	0.0 0.0	O O	0	Yds 0 0	0.0 0.0	0	1
11/8 at Cincinnati		ATLANTA at Tennessee at Tampa Bay BALTIMORE	1	0	0	0	0	0.0 0.0 0.0 6.0	O O 6	0	Yds 0 0	0.0 0.0	0	1
	9/19 9/26 10/3	at Tennessee at Tennessee at Tampa Bay BALTIMORE CLEVELAND	1	0	0	0	0	0.0 0.0 6.0	O O G ACTIVE	0	Yds 0 0	0.0 0.0	0	1
1/21 OAKLAND	9/19 9/26 10/3 10/17 10/24	ATLANTA at Tennessee at Tampa Bay BALTIMORE CLEVELAND at Miami	1	0	0	0	0	0.0 0.0 6.0 IN	OOOOOOOOOOOOOOOOOOOOOOOOOOOOOOOOOOOOOO	0	Yds 0 0	0.0 0.0	0	1
1/28 at Buffalo	9/19 9/26 10/3 10/17 10/24 10/31	ATLANTA at Tennessee at Tampa Bay BALTIMORE CLEVELAND at Miami at New Orleans	1	0	0	0	0	0.0 0.0 6.0 IN	ACTIVE 0 0 6 ACTIVE ACTIVE ACTIVE	0	Yds 0 0	0.0 0.0	0	1
1	9/19 9/26 10/3 10/17	ATLANTA at Tennessee at Tampa Bay BALTIMORE CLEVELAND at Miami at New Orleans at Cincinnati	1	0	0	0	0	0.0 0.0 6.0 IN IN	ACTIVE 0 6 ACTIVE ACTIVE ACTIVE ACTIVE	0 0 0	Yds 0 0	0.0 0.0	0 0 0	1
	9/19 9/26 10/3 10/17 10/24 10/31 11/8 11/14	ATLANTA at Tennessee at Tampa Bay BALTIMORE CLEVELAND at Miami at New Orleans at Cincinnati NEW ENGLAND OAKLAND	1 1 1	0 0 0	0 0 1	0 0 1	0 0 6	IN 0.0 0.0 6.0 IN IN IN IN 21.0	ACTIVE 0 0 6 ACTIVE ACTIVE ACTIVE ACTIVE ACTIVE ACTIVE 21	0 0 0	Yds 0 0 0	0.0 0.0 0.0	0 0 0	1
2.2/19 N.Y. JETS	9/19 9/26 10/3 10/17 10/24 10/31 11/8 11/14 11/21	ATLANTA at Tennessee at Tampa Bay BALTIMORE CLEVELAND at Miami at New Orleans at Cincinnati NEW ENGLAND OAKLAND	1 1 1	0 0 0	0 0 1	0 0 1 1	0 0 6	IN 0.0 0.0 6.0 IN IN IN IN 21.0	ACTIVE 0 0 6 ACTIVE ACTIVE ACTIVE ACTIVE ACTIVE ACTIVE 21	0 0 0	Yds 0 0 0 0	0.0 0.0 0.0 0.0	0 0 0	1
22/23 CAROLINA	9/19 9/26 10/3 10/17 10/24 10/31 11/8 11/14	ATLANTA at Tennessee at Tampa Bay BALTIMORE CLEVELAND at Miami at New Orleans at Cincinnati NEW ENGLAND OAKLAND at Buffalo at Baltimore	1 1 1 1	0 0 0	0 0 1	0 0 1 1	0 0 6	IN 0.0 0.0 0.0 6.0 IN IN IN IN IN IN 21.0 IN 8.7	ACTIVE 0 0 6 6 ACTIVE ACTIVE ACTIVE ACTIVE 21 ACTIVE	0 0 0	Yds 0 0 0 0 0	0.0 0.0 0.0 0.0	0 0 0	1
A A A A B B A A B B	9/19 9/26 10/3 10/17 10/24 10/31 11/8 11/14 11/21 11/25 12/5	ATLANTA at Tennessee at Tampa Bay BALTIMORE CLEVELAND at Miami at New Orleans at Cincinnati NEW ENGLAND OAKLAND at Buffalo at Baltimore CINCINNATI	1 1 1 1 1 1	0 0 0	0 0 1	1 3 3	0 0 6	IN 0.0 0.0 6.0 IN IN IN IN IN 21.0 IN 8.7 9.0	ACTIVE 0 0 6 ACTIVE ACTIVE ACTIVE ACTIVE ACTIVE 21 21 11 12	0 0 0	Yds 0 0 0 0 0	0.0 0.0 0.0 0.0	0 0 0	1
POSTSEASON POS	9/19 9/26 10/3 10/17 10/24 10/31 11/8 11/14 11/21 11/28 12/5 12/12	ATLANTA at Tennessee at Tampa Bay BALTIMORE CLEVELAND at Miami at New Orleans at Cincinnati NEW ENGLAND OAKLAND at Buffalo at Baltimore CINCINNATI N.Y. JETS	1 1 1 1 1 1	0 0 0 0 0 0 0 0	1 4 4 3	0 0 1 1	0 0 6 21 26 27 15	IN 0.0 0.0 6.0 IN IN IN IN 21.0 IN 8.7 9.0 7.5	ACTIVE 0 0 6 ACTIVE ACTIVE ACTIVE ACTIVE ACTIVE 11 12 16	0 0 0	Yds 0 0 0 0 0 0 0 0 0	0.0 0.0 0.0 0.0 0.0	0 0 0	1
POSTSEASON	9/19 9/26 10/3 10/17 10/24 10/31 11/8 11/14 11/21 11/28 12/5 12/12 12/19	ATLANTA at Tennessee at Tampa Bay BALTIMORE CLEVELAND at Miami at New Orleans at Cincinnati NEW ENGLAND OAKLAND at Buffalo at Baltimore CINCINNATI NY. JETS CAROLINA	1 1 1 1 1 1 1 1 1	0 0 0 0 0 0 0 0 0	1 4 4 3 2	0 0 1 1 3 3 2 2	0 0 6	IN 0.0 0.0 6.0 IN IN IN IN 21.0 IN 8.7 9.0 7.5 10.0	ACTIVE 0 0 6 ACTIVE ACTIVE ACTIVE ACTIVE 21 ACTIVE 11 12 16 13	0 0 0	Yds 0 0 0 0 0 0 0 0 0 0 0 0 0 0	0.0 0.0 0.0 0.0 0.0	0 0 0	1
	9/19 9/26 10/3 10/17 10/24 10/31 11/8 11/14 11/21 11/28 12/5 12/12 12/19 12/23	ATLANTA at Tennessee at Tampa Bay BALTIMORE CLEVELAND at Miami at New Orleans at Cincinnati NEW ENGLAND OAKLAND at Buffalo at Baltimore CINCINNATI N.Y. JETS CAROLINA at Cleveland	1 1 1 1 1 1 1 1 1 1	0 0 0	0 0 1 1 4 4 4 3 2	0 0 1 1 3 3 2 2 4	0 0 6 21 26 27 15 20 52	IN 0.0 0.0 6.0 IN IN IN IN 21.0 IN 8.7 9.0 7.5 10.0 13.0	ACTIVE 0 6 ACTIVE ACTIVE ACTIVE ACTIVE 21 ACTIVE 11 12 16 13 26	0 0 0 0 0 0 0 0 0 0 0 0 0 0 0 0 0 0 0 0	Yds 0 0 0 0 0 0 0 0 0 0 0 0 0 0 0	0.0 0.0 0.0 0.0 0.0 0.0 0.0 0.0 0.0	0 0 0	
	9/19 9/26 10/3 10/17 10/24 10/31 11/8 11/14 11/21 11/28 12/5 12/12 12/19 12/23	ATLANTA at Tennessee at Tampa Bay BALTIMORE CLEVELAND at Miami at New Orleans at Cincinnati NEW ENGLAND OAKLAND at Buffalo at Baltimore CINCINNATI N.Y. JETS CAROLINA at Cleveland	1 1 1 1 1 1 1 1 1 1	0 0 0	0 0 1 1 4 4 4 3 2	0 0 1 1 3 3 2 2 4	0 0 6 21 26 27 15 20 52	IN 0.0 0.0 6.0 IN IN IN IN 21.0 IN 8.7 9.0 7.5 10.0 13.0	ACTIVE 0 6 ACTIVE ACTIVE ACTIVE ACTIVE 21 ACTIVE 11 12 16 13 26	0 0 0 0 0 0 0 0 0 0 0 0 0 0 0 0 0 0 0 0	Yds 0 0 0 0 0 0 0 0 0 0 0 0 0 0 0	0.0 0.0 0.0 0.0 0.0 0.0 0.0 0.0 0.0	0 0 0	
\(\frac{1}{2}\) \(\frac{1}{2}\	9/19 9/26 10/3 10/17 10/24 10/31 11/8 11/14 11/21 11/28 12/5 12/12 12/19 12/23 1/2 SEASO	ATLANTA at Tennessee at Tampa Bay BALTIMORE CLEVELAND at Miami at New Orleans at Cincinnati NEW ENGLAND OAKLAND at Buffalo at Baltimore CINCINNATI N.Y. JETS CAROLINA at Cleveland	1 1 1 1 1 1 1 1 1 1	0 0 0	0 0 1 1 4 4 4 3 2	0 0 1 1 3 3 2 2 4	0 0 6 21 26 27 15 20 52	IN 0.0 0.0 6.0 IN IN IN IN 21.0 IN 8.7 9.0 7.5 10.0 13.0	ACTIVE 0 6 ACTIVE ACTIVE ACTIVE ACTIVE 21 ACTIVE 11 12 16 13 26	0 0 0 0 0 0 0 0 0 0 0 0 0 0 0 0 0 0 0 0	Yds 0 0 0 0 0 0 0 0 0 0 0 0 0 0 0	0.0 0.0 0.0 0.0 0.0 0.0 0.0 0.0 0.0	0 0 0	
2/6 vs. Green Bay	9/19 9/26 10/3 10/17 10/24 110/3 11/8 11/14 11/21 11/28 12/5 12/12 12/19 12/23 SEASO	ATLANTA at Tennessee at Tampa Bay BALTIMORE CLEVELAND at Miami at New Orleans at Cincinnati NEW ENGLAND OAKLAND at Buffalo at Baltimore CINCINNATI N.Y. JETS CAROLINA at Cleveland N TOTALS	1 1 1 1 1 1 1 1 9	0 0 0	0 0 1 1 1 4 4 4 3 2 4	0 0 1 1 3 3 2 2 4 16	0 0 6 21 26 27 15 20 52 167	IN 0.0 0.0 6.0 IN IN IN IN 21.0 IN 8.7 9.0 7.5 10.0 13.0 10.4	ACTIVE 0 0 6 ACTIVE ACTIVE ACTIVE ACTIVE 21 ACTIVE 11 12 16 13 26 26	0 0 0	Yds 0 0 0 0 0 0 0 0 0 0 0 0 0 0 0	0.0 0.0 0.0 0.0 0.0 0.0 0.0 0.0 0.0 0.0	0 0 0	
PUNT RETURNS SKICKOFF RETURNS SKICKOFF RETURNS Object Opponent No FC Yds Avg Lg TD No Yds Avg Lg	9/19 9/26 10/3 10/17 10/24 110/31 11/8 11/14 11/21 11/28 12/5 12/12 12/19 12/23 1/2 SEASO 1/15	ATLANTA at Tennessee at Tampa Bay BALTIMORE CLEVELAND at Miami at New Orleans at Cincinnati NEW ENGLAND OAKLAND at Buffalo at Baltimore CINCINNATI N.Y. JETS CAROLINA at Cleveland N TOTALS SEASON BALTIMORE	1 1 1 1 1 1 1 1 1 1	0 0 0 0	0 0 1 1 1 4 4 4 3 2 4 19	0 0 1 1 3 3 2 2 4 16	0 0 6 21 26 27 15 20 52 167	IN 0.0 0.0 6.0 IN IN IN IN 21.0 IN 8.7 9.0 7.5 10.0 13.0 10.4	ACTIVE 0 0 6 ACTIVE ACTIVE ACTIVE ACTIVE 21 ACTIVE 11 12 16 13 26 26	0 0 0	Yds 0 0 0 0 0 0 0 0 0 0 0 0 0 0 0 0 0	0.0 0.0 0.0 0.0 0.0 0.0 0.0 0.0 0.0 0.0	0 0 0	
PUNT RETURNS SKICKOFF RETURNS SKICKOFF RETURNS Object Opponent No FC Yds Avg Lg TD No Yds Avg Lg	9/19 9/26 10/3 10/17 10/24 10/31 11/8 11/14 11/21 11/25 12/12 12/23 1/2 POSTS 1/15 1/23	ATLANTA at Tennessee at Tampa Bay BALTIMORE CLEVELAND at Miami at New Orleans at Cincinnati NEW ENGLAND OAKLAND at Buffalo at Baltimore CINCINNATI N.Y. JETS CAROLINA at Cleveland N TOTALS SEASON BALTIMORE N.Y. JETS	1 1 1 1 1 1 1 1 1 1	0 0 0 0	0 0 1 1 4 4 4 3 2 4 19	0 0 1 1 3 3 2 2 4 16	0 0 6 21 26 27 15 20 52 167	IN 0.0 0.0 6.0 IN IN IN IN 21.0 IN 8.7 9.0 7.5 10.0 13.0 10.4	ACTIVE 0 0 6 ACTIVE ACTIVE ACTIVE ACTIVE 21 ACTIVE 11 12 16 13 26 26	0 0 0 0	Yds 0 0 0 0 0 0 0 0 0 0 0 0 0 0 0 0 0 0	0.0 0.0 0.0 0.0 0.0 0.0 0.0 0.0 0.0 0.0	0 0 0 0	
Oate Opponent No FC Yds Avg Lg TD No Yds Avg Lg 0/12 ATLANTA INACTIVE 0/19 at Tennessee 1 0 21 21.0 21 0 2 107 53.5 89t 0/26 at Tampa Bay 0 0 0 0 0 3 67 22.3 25	9/19 9/26 10/3 10/17 10/24 10/31 11/8 11/14 11/21 11/28 12/5 12/12 12/23 1/2 SEASO 1/15 1/23 1/23 1/23 1/24 1/25 1/26	ATLANTA at Tennessee at Tampa Bay BALTIMORE CLEVELAND at Miami at New Orleans at Cincinnati NEW ENGLAND OAKLAND at Buffalo at Baltimore CINCINNATI NY. JETS CAROLINA at Cleveland N TOTALS SEASON BALTIMORE NY. JETS vs. Green Bay	1 1 1 1 1 1 1 1 1 1 1 1	0 0 0 0	0 0 1 1 1 4 4 3 2 4 19	0 0 1 1 3 3 2 2 4 16	0 0 6 21 26 27 15 20 52 167	IN 0.0 0.0 6.0 IN IN IN 21.0 IN 8.7 9.0 7.5 10.0 13.0 10.4	ACTIVE 0 0 6 ACTIVE ACTIVE ACTIVE ACTIVE 21 ACTIVE 11 12 16 13 26 26	0 0 0 0 0 0 0 0 0	Yds 0 0 0 0 0 0 0 0 0 0 0 0 0 0 0 0 0 0	0.0 0.0 0.0 0.0 0.0 0.0 0.0 0.0 0.0 0.0	0 0 0 0 0 0 0 0	
/12 ATLANTA INACTIVE 1/19 at Tennessee 1 0 21 21 0 2 107 53.5 89t 1/26 at Tampa Bay 0 0 0 0 0 3 67 22.3 25	9/19 9/26 10/3 10/17 10/24 10/31 11/8 11/14 11/21 11/28 12/5 12/12 12/23 1/2 SEASO 1/15 1/23 1/23 1/23 1/24 1/25 1/26	ATLANTA at Tennessee at Tampa Bay BALTIMORE CLEVELAND at Miami at New Orleans at Cincinnati NEW ENGLAND OAKLAND at Buffalo at Baltimore CINCINNATI NY. JETS CAROLINA at Cleveland N TOTALS SEASON BALTIMORE NY. JETS vs. Green Bay	1 1 1 1 1 1 1 1 1 1 1 1	0 0 0 0	0 0 1 1 1 4 4 4 3 2 4 19	0 0 1 1 3 3 2 2 4 16	0 0 0 6 21 26 27 15 20 52 167 75 14 1	IN 0.0 0.0 6.0 IN IN IN 21.0 IN 8.7 9.0 7.5 10.0 13.0 10.4	ACTIVE 0 0 6 ACTIVE ACTIVE ACTIVE ACTIVE 21 ACTIVE 11 12 16 13 26 26	0 0 0 0 0 0 0 0 0	Yds 0 0 0 0 0 0 0 0 0 0 0 0 0 0 0 0 0 0	0.0 0.0 0.0 0.0 0.0 0.0 0.0 0.0 0.0 0.0	0 0 0 0 0 0 0 0 0	
1/19 at Tennessee 1 0 21 21.0 21 0 2 107 53.5 89t 1/26 at Tampa Bay 0 0 0 0 0 3 67 22.3 25	9/19 9/26 110/3 110/17 110/24 110/31 11/18 11/14 11/21 11/25 11/21 12/12 12/12 11/23 11/23 11/23 11/23 11/23 11/23 11/23 11/23 11/23 11/23	ATLANTA at Tennessee at Tampa Bay BALTIMORE CLEVELAND at Miami at New Orleans at Cincinnati NEW ENGLAND OAKLAND at Buffalo at Baltimore CINCINNATI N.Y. JETS CAROLINA at Cleveland N TOTALS SEASON BALTIMORE N.Y. JETS vs. Green Bay EASON TOTALS	1 1 1 1 1 1 1 1 1 1 1 1 1 1 1	0 0 0 0 0 0 0 0 0	0 0 1 1 1 4 4 4 3 2 4 19	0 0 1 1 3 3 2 2 4 16	0 0 0 6 21 26 27 15 20 52 167 75 14 1	IN 0.0 0.0 6.0 IN IN IN IN 21.0 IN 8.7 9.0 7.5 10.0 13.0 10.4 25.0 14.0 1.0 18.0	ACTIVE 0 0 6 ACTIVE ACTIVE ACTIVE ACTIVE 21 ACTIVE 11 12 16 13 26 26	0 0 0 0 0 0 0 0 0	Yds 0 0 0 0 0 0 0 0 0 0 0 0 Ki	0.0 0.0 0.0 0.0 0.0 0.0 0.0 0.0 0.0 0.0	0 0 0 0 0 0 0 0 0 0	
0/26 at Tampa Bay 0 0 0 0.0 0 0 3 67 22.3 25	9/19 9/26 10/3 10/17 10/24 10/31 11/8 11/8 11/2 11/2 11/2 12/12 12/12 12/12 12/12 13/12 14/2 15/2 16/2 16/2 17/2 16/2	ATLANTA at Tennessee at Tampa Bay BALTIMORE CLEVELAND at Miami at New Orleans at Cincinnati NEW ENGLAND OAKLAND at Buffalo BUCINNATI NY. JETS CAROLINA at Cleveland N TOTALS SEASON BALTIMORE NY. JETS vs. Green Bay EASON TOTALS	1 1 1 1 1 1 1 1 1 1 1 1 1 1 1	0 0 0 0 0 0 0 0 0	0 0 1 1 1 4 4 4 3 2 4 19	0 0 1 1 3 3 2 2 4 16	0 0 0 6	IN 0.0 0.0 6.0 IN IN IN IN 21.0 IN 8.7 9.0 13.0 10.4 25.0 14.0 1.0 18.0	ACTIVE 0 0 6 ACTIVE ACTIVE ACTIVE ACTIVE 21 ACTIVE 11 12 16 13 26 26 58 14 1	0 0 0 0 0 0 0 0 0	Yds 0 0 0 0 0 0 0 0 0 0 0 0 Ki	0.0 0.0 0.0 0.0 0.0 0.0 0.0 0.0 0.0 0.0	0 0 0 0 0 0 0 0 0 0	,
1 3	9/19 9/26 10/3 10/17 10/24 10/31 11/8 11/14 11/21 11/21 11/21 11/21 12/23 1/2 1/2 1/2 1/2 1/2 1/2 1/2 1/2	ATLANTA at Tennessee at Tampa Bay BALTIMORE CLEVELAND at Miami at New Orleans at Cincinnati NEW ENGLAND OAKLAND at Buffalo at Baltimore CINCINNATI NY. JETS CAROLINA at Cleveland N TOTALS SEASON BALTIMORE NY. JETS vs. Green Bay EASON TOTALS Opponent ATLANTA	1 1 1 1 1 1 1 1 1 1 1 1 1 1 1 1 3	0 0 0 0 0 0 0 0 0 0	0 0 1 1 4 4 4 3 2 4 19	0 0 1 1 3 3 2 2 4 16	0 0 6 21 26 27 15 20 52 167 75 14 1 90	IN 0.0 0.0 6.0 IN IN IN IN 21.0 IN 8.7 9.0 13.0 10.4 25.0 14.0 1.0 18.0 TD IN	ACTIVE 0 0 6 ACTIVE ACTIVE ACTIVE ACTIVE 21 ACTIVE 11 12 16 13 26 26 58 14 1	0 0 0 0 0 0 0 0 0	Yds 0 0 0 0 0 0 0 0 0 0 0 0 Vds	0.0 0.0 0.0 0.0 0.0 0.0 0.0 0.0 0.0 0.0	0 0 0 0 0 0 0 0 0 0 0 0 0	
	9/19 9/26 10/3 10/17 10/24 110/31 111/8 11/14 11/21 11/25 12/12 12/19 12/25 SEASO POSTS 1/15 1/2/6 POSTS Date 9/12	ATLANTA at Tennessee at Tampa Bay BALTIMORE CLEVELAND at Miami at New Orleans at Cincinnati NEW ENGLAND OAKLAND at Buffalo at Baltimore CINCINNATI N.Y. JETS CAROLINA at Cleveland N TOTALS SEASON BALTIMORE N.Y. JETS vs. Green Bay EASON TOTALS Opponent ATLANTA at Tennessee	1 1 1 1 1 1 1 1 1 1 1 1 1 1 1 1 1 1 1	0 0 0 0 0 0 0 0 0 0	0 0 1 1 1 4 4 4 3 2 4 19 3 2 3 8 Pt Yds	0 0 1 1 3 3 2 2 4 16 3 1 1 1 5 5 JUNT RETUI Avg	21 26 27 15 20 52 167 75 14 1 90 RNS Lg	IN 0.0 0.0 6.0 IN IN IN IN IN IN 21.0 IN 8.7 9.0 7.5 10.0 13.0 10.4 25.0 14.0 1.0 IB.0	ACTIVE 0 0 6 ACTIVE ACTIVE ACTIVE ACTIVE 21 ACTIVE 11 12 16 13 26 26 58 14 1	0 0 0 0 0 0 0 0 0 0 0	Yds 0 0 0 0 0 0 0 0 0 0 0 KI Yds	0.0 0.0 0.0 0.0 0.0 0.0 0.0 0.0 0.0 0.0	0 0 0 0 0 0 0 0 0 0 0 0 0 0 0 0 0 0 0	

BRO				Р	UNT RETU	2115			K	CKOFF RE	THENS	
Date	Opponent	No	FC	Yds	Avg	Lg	TD	No	Yds	Avg	Lg	TD
10/17	CLEVELAND				- J		INACTI	VE				
10/24	at Miami						INACTI	VE				
10/31	at New Orleans						INACTI	VE				
11/8	at Cincinnati						INACTI	VE				
11/14	NEW ENGLAND						INACTI	VE				
11/21	OAKLAND	7	0	66	9.4	20	0	0	0	0.0	0	0
11/28	at Buffalo						INACTI	VE				
12/5	at Baltimore	2	1	11	5.5	11	0	0	0	0.0	0	0
12/12	CINCINNATI	2	0	1	0.5	1	0	2	40	20.0	24	0
12/19	N.Y. JETS	1	0	4	4.0	4	0	4	57	14.3	24	0
12/23	CAROLINA	4	0	3	0.8	9	0	2	45	22.5	27	0
1/2	at Cleveland	2	0	4	2.0	7	0	2	36	18.0	27	0
SEASO	N TOTALS	19	1	110	5.8	21	0	17	397	23.4	89t	1
POSTS	EASON											
1/15	BALTIMORE	2	0	16	8.0	12	0	4	85	21.3	27	0
1/23	N.Y. JETS	0	0	0	0.0	0	0	3	68	22.7	27	0
2/6	vs. Green Bay	4	0	5	1.3	2	0	4	88	22.0	38	0
		6	0	21	3.5	12	0	11	241	21.9	38	0
PUSIS	EASON TOTALS	0	U		5.5							
		_	_		5.5							
	IWN'S CAREER	_	_		5.5							
BRO		_	_		3.3			-				
BR0	OWN'S CAREER Lar Season	TOTAL	S	R	ECEIVING					USHING		
BRO REGUI	IWN'S CAREER LAR SEASON Opponent	TOTAL GP	_	R Tar	ECEIVING Rec	Yds	Avg Lg	то	Yds	Avg	Lg	TD
BR0	OWN'S CAREER Lar Season	TOTAL	S	R	ECEIVING	Yds 10.4 16.1	Avg Lg 26 0 79t 2	, TD			Lg 0	TD 0

		-	41 2.	140 4 :								
NFL to	tals	160	87	1,558	9.7	71t	4	46	1,150	25.0	89t	1
2015	Pittsburgh	22	13	212	9.6	71t	1	0	0	0.0	0	0
2014	Pittsburgh	30	16	319	10.6	71t	1	1	0	0.0	0	0
2013	Pittsburgh	32	23	409	12.8	67t	1	1	16	16.0	16	0
2012	Pittsburgh	27	8	183	6.8	29	0	0	0	0.0	0	0
2011	Pittsburgh	30	26	325	10.8	60t	1	27	737	27.3	52	0
2010	Pittsburgh	19	1	110	5.8	21	0	17	397	23.4	89t	1

Career Special Teams Tackles (4): 2 in '10, 1 in '14 and 1 in '15.

 $\textbf{Additional Statistics:} \ Completed \ a \ three-yard \ touchdown \ pass \ to \ WR \ Lance \ Moore \ on \ 10/20/14 \ vs. \ Houston.$

REGULAR-SEASON SINGLE-GAME HIGHS:

Receptions: 17, vs. Oakland, 11/8/15; Receiving Yards: 284, vs. Oakland, 11/8/15; Receiving Avg. (Min. 4 Rec.): 30.2, vs. Cleveland, 12/8/11; Receiving Long: 79t, vs. Cleveland, 12/8/11; Receiving Touchdowns: 2, nine times, last vs. Denver, 12/20/15; Rushing Attempts: 2, five times, last vs. Oakland, 11/8/15; Rushing Yards: 22, vs. Oakland, 11/8/15; Rushing Long: 16, vs. Oakland, 11/8/15.

POSTSEASON

2012

2013

2014

2015

Date

NFL Totals

Pittsburgh

Pittsburgh

Pittsburgh

Pittsburgh

Opponent

13 10

16 14

16 16

16 16

86 59 526

No FC

66

110 1,499

129 1,698

136

Yds

787

1,834

7,093

PUNT RETURNS

Avg

11.9

13.6

13.2

13.5

13.5

Lg

60t

56

63t

59 10

79t 38

TD

5

8

13

7

7

4

3

28

No

24

4

13

28

110

Yds

3.4

0.6

3.3

9.3

3.9

Avg

KICKOFF RETURNS

13 0

10 0

9 0

16

16


Lg TD

0

0

				RUSHING									
Date	Opponent	GP	GS	Tar	Rec	Yds	Avg	Lg	TD	Yds	Avg	Lg	TD
2010	Pittsburgh	3	0	5	90	18.0	58	0	0	0	0.0	0	0
2011	Pittsburgh	1	0	5	70	14.0	25	0	1	18	18.0	18	0
2014	Pittsburgh	1	1	9	117	13.0	44	0	0	0	0.0	0	0
2015	Pittsburgh	1	1	7	119	17.0	60	0	0	0	0.0	0	0
NFL TO	TALS	6	2	26	396	15.2	60	0	1	18	18.0	18	0

IWN'S CAREE	R TOTAL	S									
EASON											
			PU	NT RETUR	RNS			K	ICKOFF RE	TURNS	
Opponent	No	FC	Yds	Avg	Lg	TD	No	Yds	Avg	Lg	TD
Pittsburgh	6	0	21	3.5	12	0	11	241	21.9	38	0
Pittsburgh	0	3	0	0.0	0	0	0	0	0.0	0	0
Pittsburgh	0	0	0	0.0	0	0	1	16	16.0	16	0
Pittsburgh	2	2	8	4.0	6	0	0	0	0.0	0	0
TALS	8	5	29	3.6	12	0	12	257	21.4	38	0
	Opponent Pittsburgh Pittsburgh Pittsburgh Pittsburgh Pittsburgh	Upponent No Pittsburgh 6 Pittsburgh 0 Pittsburgh 0 Pittsburgh 2	Opponent No FC Pittsburgh 6 0 Pittsburgh 0 3 Pittsburgh 0 0 Pittsburgh 2 2	Opponent No FC Yds Pittsburgh 6 0 21 Pittsburgh 0 3 0 Pittsburgh 0 0 0 Pittsburgh 2 2 8	EASON Opponent No FC Yds Avg Pittsburgh 6 0 21 3.5 Pittsburgh 0 3 0 0.0 Pittsburgh 0 0 0 0.0 Pittsburgh 2 2 8 4.0	EASON Opponent No FC Yds Avg Lg Pittsburgh 6 0 21 3.5 12 Pittsburgh 0 3 0 0.0 0 Pittsburgh 0 0 0.0 0 Pittsburgh 2 2 8 4.0 6	Punt Returns Punt	Punt Returns Punt	PUNT RETURNS K Opponent No FC Yds Avg Lg TD No Yds Pittsburgh 6 0 21 3.5 12 0 11 241 Pittsburgh 0 3 0 0.0 0 0 0 0 0 Pittsburgh 0 0 0 0 0 0 0 0 1 1	PUNT RETURNS KICKOFF RE	PUNT RETURNS SICKOFF RETURNS SICKOFF RETURNS



HEIGHT: 6-3 WEIGHT: 255 COLLEGE: Miami (Fla.) BORN: Dec. 10, 1992 BIRTHPLACE: Tampa, Fla. HOW ACQUIRED: D6b - '15 (#212) NFL EXPERIENCE: 2nd year

[7-0/2-0]: Promoted to the Steelers' active PRO roster from the Steelers' practice squad on September 30, 2015...signed to the Steelers' practice squad on September 7, 2015...released by the Steelers on September 6, 2015...originally drafted by the Steelers in the sixth round (212th overall) of the 2015 NFL Draft.

1/3 at Cleveland: Forced his first career fumble on special teams that was recovered by CB Brandon Boykin.

(7-0/2-0): Appeared in seven games during 2015 the regular season...saw action in both postseason games...recorded six special teams tackles (two, 1/3 at Cleveland, and one, 10/25 at Kanas City, 11/8 vs. Oakland, 11/15 vs. Cleveland and 12/6 vs. Indianapolis)...added to the Steelers' active roster from the team's practice squad on September 30, 2015... inactive 10/1 vs. Baltimore, 10/12 at San Diego, 11/29 at Seattle, 12/13 at Cincinnati, 12/20 vs. Denver and

10/18 vs. Arizona: Made his NFL debut.

12/27 at Baltimore.

11/8 vs. Oakland: Recovered his first career fumble on special teams that was forced by FB Roosevelt Nix... the Steelers scored on their ensuing drive to take a 35-21 lead.

Started 47-of-50 games at Miami (Fla.) COLLEGE from 2011-2014...recorded 170 tackles.

25.0 TFLs, 15.5 sacks, two forced fumbles, five fumble recoveries and five pass breakups...totaled singleseason career highs in tackles (46), TFLs (7.5) and sacks (3.5) in 2013...earned All-ACC honorable mention honors in 2012...finished third in the ACC Defensive Rookie of the Year Award voting as a freshman in 2011... majored in sports administration with a minor in broadcast journalism.

Attended Alonso High School (Tampa, PERSONAL Fla.) for his junior and senior seasons...was a five-star prospect according to Rivals. com and ESPN...was named MVP of 2011 Under Armour All-American game at Tropicana Field in Tampa Bay... totaled 140 tackles, 18.0 sacks and two interceptions as a senior...as a junior, finished with 80 tackles, 12.5 sacks, six pass break-ups, two forced fumbles and one fumble recovery...son of Joan and Tony Chickillo...Full name: Anthony Louis Nicholas Chickillo.

CHI	CKILLO'S 2015	GAME-B	Y-GAME S	TATISTIC	S							
Date	Opponent	GP	GS	T	AT	TOT	Sacks	Yds	Int/Yds	PD	FF	FR
9/10	at New England					PF	RACTICE SQ	UAD				
9/20	SAN FRANCISCO					PF	RACTICE SQ	UAD				
9/27	at St. Louis					PF	RACTICE SQ	UAD				
10/1	BALTIMORE						INACTIVE					
10/12	at San Diego						INACTIVE					
10/18	ARIZONA	1	0	0	0	0	0.0	0.0	0/0	0	0	0

ANTHONY CHICKILLO

CHI	CKILLO'S 2019	GAME-E	Y-GAME S	TATISTIC	S (Continu	ied)						
Date	Opponent	GP	GS	T	AT	TOT	Sacks	Yds	Int/Yds	PD	FF	FR
10/25	at Kansas City	1	0	0	0	0	0.0	0.0	0/0	0	0	0
11/1	CINCINNATI	1	0	0	0	0	0.0	0.0	0/0	0	0	0
11/8	OAKLAND	1	0	0	0	0	0.0	0.0	0/0	0	0	0
11/15	CLEVELAND	1	0	0	0	0	0.0	0.0	0/0	0	0	0
11/29	at Seattle						INACTIVE					
12/6	INDIANAPOLIS	1	0	0	0	0	0.0	0.0	0/0	0	0	0
12/13	at Cincinnati						INACTIVE					
12/20	DENVER						INACTIVE					
12/27	at Baltimore						INACTIVE					
1/3	at Cleveland	1	0	0	0	0	0.0	0.0	0/0	0	0	0
NFL TO	TALS	7	0	0	0	0	0.0	0.0	0/0	0	0	0
POSTS	EASON											
1/9	at Cincinnati	1	0	0	0	0	0.0	0.0	0/0	0	0	0
1/17	at Denver	1	0	0	0	0	0.0	0.0	0/0	0	0	0
NFL TO	TALS	2	0	0	0	0	0.0	0.0	0/0	0	0	0

Career Special Teams Tackles (6): 6 in '15.

Additional Statistics: Forced his first career fumble on special teams 1/3/16 at Cleveland...recovered his first career fumble on special teams 11/8/15 vs. Oakland.



SAMMIE COATES WR

HEIGHT: 6-1 WEIGHT: 212 COLLEGE: Auburn BORN: March 31, 1993

BIRTHPLACE: Leroy, Ala.

HOWACQUIRED: D3 - '15 (#87)

NFLEXPERIENCE: 2nd year

PRO

(6-0/1-0): Drafted by the Steelers in the third round (87th overall) of the 2015 NFL Draft.

(6-0/1-0): Saw action in six regular-season games...played in the final postseason contest at Denver in the AFC Divisional Game...inactive 9/10 at New England, 9/20 vs. San Francisco, 11/29 at Seattle, 12/6 vs. Indianapolis, 12/13 at Cincinnati, 12/20 vs. Denver, 12/27 at Baltimore and 1/3 at Cleveland during the regular season, and he was inactive in the postseason 1/9 at Cincinnati...dressed but did not play 10/25 at Kansas City and 11/1 vs. Cincinnati.

10/1 vs. Baltimore: Recorded his first career reception for 11 yards.

AFC Divisional Playoff 1/17 at Denver: Made his postseason debut, recording 61 receiving yards on two receptions with a long reception of 37 yards.

Was a three-year starter at Auburn (2012-14), where he finished his career with 82 receptions for 1,757 yards with 13 receiving touchdowns...left the school with the 10th-most receiving

yards (1,757 yards), which included seven career 100yard games...set an Auburn Iron Bowl-record with 206 yards receiving at Alabama on five catches in 2014...in 2013, ranked third in nation in yards per catch (21.5), while setting single-season career highs in receptions (42), receiving yards (902) and receiving touchdowns (7)...graduated with a degree in public administration.

Attended Leroy High School (Leroy, PERSONAL Ala.)...named to the All-Southeast Region team by PrepStar...named to the Orlando Sentinel's All-Southern Team as a first-team selection from Alabama...selected to play in the Alabama-Mississippi All-Star Game following his senior season...named to the Super 12 team and was named the 2010 Class 2A Back of the Year by the Alabama Sports Writers Association... caught 57 passes as a senior for 1,170 yards with 14 touchdowns...led his team to the 2010 Alabama Class 2A state championship, earning MVP honors after hauling in five catches for 60 yards with two touchdowns, rushing six times for 27 yards and one score, punting twice for 63 yards and returning one punt for five yards... son of Sharon Coates...Full name: Sammie Coates, Jr.

SAMMIE COATES |

				RE	CEIVING					RL	JSHING		
Date	Opponent	GP	GS	Tar	Rec	Yds	Avg	Lg	TD	Yds	Avg	Lg	TD
9/10	at New England						INA	ACTIVE					
9/20	SAN FRANCISCO						INA	ACTIVE					
9/27	at St. Louis	1	0	0	0	0.0	0	0	0	0	0.0	0	0
10/1	BALTIMORE	1	0	1	11	11.0	11	0	0	0	0.0	0	0
10/12	at San Diego	1	0	0	0	0.0	0	0	0	0	0.0	0	0
10/18	ARIZONA	1	0	0	0	0.0	0	0	0	0	0.0	0	0
10/25	at Kansas City						DID	NOT PLAY					
11/1	CINCINNATI						DID	NOT PLAY					
11/8	OAKLAND	1	0	0	0	0.0	0	0	0	0	0.0	0	0
11/15	CLEVELAND	1	0	0	0	0.0	0	0	0	0	0.0	0	0
11/29	at Seattle						INA	ACTIVE					
12/6	INDIANAPOLIS						INA	ACTIVE					
12/13	at Cincinnati						INA	ACTIVE					
12/20	DENVER						INA	ACTIVE					
12/27	at Baltimore						INA	ACTIVE					
1/3	at Cleveland						INA	ACTIVE					
NFL TO	TALS	6	0	1	11	11.0	11	0	0	0	0.0	0	0
POSTS	EASON												
1/9	at Cincinnati						INA	ACTIVE					
1/17	at Denver	1	0	2	61	30.5	37	0	0	0	0.0	0	0
NFL TO	TALS	1	0	2	61	30.5	37	0	0	0	0.0	0	0



ROSS COCKRELL CB

HEIGHT: 6-0 WEIGHT: 191 COLLEGE: Duke BORN: Aug. 6, 1991 BIRTHPLACE: Waxhaw, N.C. HOW ACQUIRED: FA - '15 NFL EXPERIENCE: 3rd year

[22-7/2-0]: Signed a one-year contract exten-PRO sion with the Steelers on January 22, 2016... signed with the Steelers on September 5, 2015... released by the Buffalo Bills on August 31, 2015... originally drafted by the Bills in the fourth round (109th overall) of the 2014 NFL Draft.

(15-7/2-0) (PIT): During the regular season, 2015 set single-season career highs in games played (15), games started (7), tackles (44), interceptions (2), interception return yards (62) and pass breakups (11)...added his first career forced fumble and fumble recovery on defense during the regular season...saw action in both postseason contests, recording one fumble recovery...recorded his first career special teams tackle (11/15 vs. Cleveland)...inactive 9/10 at New England.

9/20 vs. San Francisco: Made his Steelers debut seeing action on defense and on special teams.

10/1 vs. Baltimore: Recorded his first career interception and first career fumble recovery...picked off QB Joe Flacco in the second quarter, and recovered a Flacco fumble forced by DE Cameron Heyward in the third quarter.

10/12 at San Diego: Made his first career start...tied for the lead among defensive backs with seven tackles.

11/1 vs. Oakland: Picked off OB Derek Carr in the fourth quarter, his second career interception.

11/29 at Seattle: Forced the first fumble of his career.

AFC Wild Card Game 1/9 at Cincinnati: Recovered a fumble that was forced by LB Ryan Shazier late in the fourth quarter...marked his first career postseason fumble recovery.

(7-0) (BUF): Saw action in 16 games dur-2014 ing his rookie season, recording one tackle on defense.

ROSS COCKRELL

COLLEGE

Attended Duke from 2009-13 starting all 49 games played...totaled 233 tack-

les, 7.0 TFLs, 2.0 sacks, 12 interceptions and 42 pass breakups...was a three-time Academic All-ACC selection [2011-13] and was an Academic All-ACC honoree in 2010...named first-team All-ACC twice [2012-13]...named honorable mention All-America by Sports Illustrated in 2012...also in 2012, recorded a school-record 75-yard blocked field goal return for a touchdown...graduated in May of 2013 with a degree in political science while

also earning a certificate in markets and management studies...did graduate work in political science.

PERSONAL

Attended Charlotte Latin High School (Charlotte, N.C.)...was a two-time all-

conference and all-state selection...also lettered in basketball and track and field...was a top competitor in the 100 and 400 meters...son of Serena and Keith Cockrell...father played football at Columbia University.

COC	KRELL'S 2015 (GAME-B	Y-GAME ST	TATISTICS	S							
Date	Opponent	GP	GS	Т	AT	TOT	Sacks	Yds	Int/Yds	PD	FF	FR
9/10	at New England						INACTIVE					
9/20	SAN FRANCISCO	1	0	3	1	4	0.0	0.0	0/0	0	0	0
9/27	at St. Louis	1	0	0	3	3	0.0	0.0	0/0	0	0	0
10/1	BALTIMORE	1	0	0	0	0	0.0	0.0	1/37	1	0	1
10/12	at San Diego	1	1	7	0	7	0.0	0.0	0/0	0	0	0
10/18	ARIZONA	1	1	4	0	4	0.0	0.0	0/0	2	0	0
10/25	at Kansas City	1	0	3	0	3	0.0	0.0	0/0	0	0	0
11/1	CINCINNATI	1	1	4	0	4	0.0	0.0	0/0	1	0	0
11/8	OAKLAND	1	1	2	0	2	0.0	0.0	1/25	2	0	0
11/15	CLEVELAND	1	0	1	0	1	0.0	0.0	0/0	0	0	0
11/29	at Seattle	1	1	3	1	4	0.0	0.0	0/0	0	1	0
12/6	INDIANAPOLIS	1	1	2	0	2	0.0	0.0	0/0	2	0	0
12/13	at Cincinnati	1	0	1	1	2	0.0	0.0	0/0	0	0	0
12/20	DENVER	1	1	3	1	4	0.0	0.0	0/0	0	0	0
12/27	at Baltimore	1	0	0	2	2	0.0	0.0	0/0	2	0	0
1/3	at Cleveland	1	0	0	1	1	0.0	0.0	0/0	1	0	0
SEASO	N TOTALS	15	7	33	10	43	0.0	0.0	2/62	11	1	1
POSTS	EASON											
1/9	at Cincinnati	1	0	0	0	0	0.0	0.0	0/0	0	0	1
1/17	at Denver	1	0	1	0	1	0.0	0.0	0/0	0	0	0
POSTSI	EASON TOTALS	2	0	1	0	1	0.0	0.0	0/0	0	0	1

Date	Opponent	GP	GS	Т	AT	TOT	Sacks	Yds	Int/Yds	PD	FF	FR
9/7	at Chicago						ID NOT PLA	Υ				
9/14	MIAMI						INACTIVE					
9/21	SAN DIEGO						INACTIVE					
9/28	at Houston						INACTIVE					
10/5	at Detroit						INACTIVE					
10/12	NEW ENGLAND						INACTIVE					
10/19	MINNESOTA						INACTIVE					
10/26	at N.Y. Jets						INACTIVE					
11/9	KANSAS CITY	1	0	0	0	0	0.0	0.0	0/0	0	0	0
11/13	at Miami	1	0	0	0	0	0.0	0.0	0/0	0	0	0
11/24	N.Y. JETS	1	0	1	0	1	0.0	0.0	0/0	0	0	0
11/30	CLEVELAND	1	0	0	0	0	0.0	0.0	0/0	0	0	0
12/7	at Denver	1	0	0	0	0	0.0	0.0	0/0	0	0	0
12/14	GREEN BAY	1	0	0	0	0	0.0	0.0	0/0	0	0	0
12/21	at Oakland						INACTIVE					
12/28	at New England	1	0	0	0	0	0.0	0.0	0/0	0	0	0
SEASON	N TOTALS	7	0	1	0	1	0.0	0.0	0/0	0	0	0

ROSS COCKRELL =

COC	KRELL'S CAI	REER TOTAL	.S									
REGUI	LAR SEASON											
Year	Team	GP	GS	T	AT	TOT	Sacks	Yds	Int/Yds	PD	FF	FR
2014	Buffalo	7	0	1	0	1	0.0	0.0	0/0	0	0	0
2015	Pittsburgh	15	7	33	10	43	0.0	0.0	2/62	11	1	1
NFL TO	TALS	22	7	34	10	44	0.0	0.0	2/62	11	1	1
STEELI	ERS TOTALS	15	7	33	10	43	0.0	0.0	2/62	11	1	1

Career Special Teams Tackles (1): 1 in '15.

REGULAR-SEASON SINGLE-GAME HIGHS:

Total Tackles: 7, at San Diego, 10/12/15; Solo Tackles: 7, at San Diego, 10/12/15; Sacks: N/A; Sack Yards: N/A; Interceptions: 1, twice, last vs. Oakland, 11/8/15; Interception Yards: 37, vs. Baltimore, 10/1/15; Passes Defensed: 2, four times, last time at Baltimore, 12/27/15; Forced Fumbles: 1, at Seattle, 11/29/15; Fumble Recoveries: 1, vs. Baltimore, 10/1/15.

PUS	SEASUN	
Year	Team	

Year	Team	GP	GS	T	AT	TOT	Sacks	Yds	Int/Yds	PD	FF	FR
2015	Pittsburgh	2	0	1	0	1	0.0	0.0	0/0	0	0	1
NFL TO	TALS	2	0	1	0	1	0.0	0.0	0/0	0	0	1



JORDAN DANGERFIELD S

HEIGHT: 5-11 WEIGHT: 199 COLLEGE: Towson BORN: Dec. 25, 1990 BIRTHPLACE: Elmont, N.Y. HOW ACQUIRED: FA - '15 NFL EXPERIENCE: 1st year

(0-0/0-0): Signed a Reserve/Future contract PRO with the Steelers on January 18, 2016...

signed to the Steelers' practice squad on September 6, 2015...signed with the Steelers on August 8, 2015... released by the Steelers on July 24, 2015...signed a Reserve/Future contract with the Steelers on January 8, 2015...released from the Steelers' practice squad on December 9, 2014...signed to the Steelers' practice squad on November 5, 2014...released by the Steelers on August 26, 2014...signed a Reserve/Future contract with the Steelers on January 10, 2014...released by the Buffalo Bills on August 30, 2013...originally signed with the Bills as an undrafted rookie free agent on April 29, 2013.

2015

(0-0/0-0): Spent the entire season on the Steelers' practice squad.

(0-0/0-0): Spent time on the Steelers' practice squad in November and early December.

2013

(0-0): Not on an NFL roster.

COLLEGE

Played in 39 games with 31 starts for Towson (2010-12) and Hofstra (2009)...

was a member of Towson's 2012 CAA co-championship team...named Towson's Defensive Player of the Year and was named a team captain in 2011 and 2012... named Towson's Male Athlete of the Year in 2011... earned first-team All-CAA and All-ECAC honors in 2011 at Towson...graduated with a degree in sport management with a minor in business.

PERSONAL

Attended Royal Palm Beach High School (Royal Palm Beach, Fla.)....was

part of a district championship team three times... earned second-team All-Florida honors, named All-County and first-team All-Area accolades as a senior... totaled 40 tackles, broke up seven passes and had four interceptions during his senior season...selected to play in the 2008 Outback Steakhouse Senior Bowl... also competed in track and field...son of David and Erica Dangerfield...has one son, Josiah...Full name: Jordan Isaac-Aldon Dangerfield.



DAVID DECASTRO G

HEIGHT: 6-5 WEIGHT: 316 **COLLEGE:** Stanford BORN: Jan. 11, 1990 BIRTHPLACE: Bellevue, Wash. HOW ACQUIRED: D1 - '12 (#24) NFL EXPERIENCE: 5th year



CAREER HIGHLIGHTS

Named first-team Associated Press All-Pro, named to the PFWA's All-AFC Team and earned his first Pro Bowl selection in 2015.

Entering the 2016 season, has started 40 consecutive games, the sixth-longest active consecutive starts streak among NFL guards.

(51-50/3-3): Activated from the Steelers' PRO Reserve/Injured; Designated for Return List on November 26, 2012...placed on the Steelers' Reserve/Injured; Designated for Return List on September 7, 2012, due to a knee injury...originally drafted by the Steelers in the first round (24th overall) of

2015

the 2012 NFL Draft.

[16-16/2-2]: Started all 16 regular-season games for the second consecutive season...

was part of an offensive line that helped block for the Steelers' offense to produce at least 450 net yards in four straight regular-season games, tying an NFL record...was part of an offensive line that allowed zero sacks in two games during the regular season (9/20 vs. San Francisco and 12/6 vs. Indianapolis)...started his 50th career regular-season game 1/3 at Cleveland... started both postseason contests.

9/10 at New England: Started his third straight seasonopening game at RG...was part of an offensive line that helped block for the Steelers to have a 300-yard passer, 100-yard rusher and 100-yard receiver.

11/8 vs. Oakland: Blocked for an offense that totaled a season-high 597 yards.

(16-16/1-1): Started at RG in all 16 regular-2014 season games for the first time in his career...was part of an offensive line that helped block for the offense to set numerous single-season team records, including total points (436), total yards (6,577) and total first downs (379)...also helped block for an offense that led the NFL in time of possession (32:24), yards per first down play (6.42) and tied for the league lead in yards per play (6.2)...was part of an offensive line that allowed zero sacks in three games during the regular season (10/26 vs. Indianapolis, 12/7 at Cincinnati and 12/28 vs. Cincinnati)...made his postseason debut starting at RG in the AFC Wild Card Game vs. Baltimore.

9/21 at Carolina: Was part of an offensive line that helped block for Steelers' rushers to total 264 yards on the ground, the third-highest total in a single game since 2000, and for RB Le'Veon Bell and RB LeGarrette Blount to each record 100-yard games.

10/26 vs. Indianapolis: Was part of an offensive line that allowed QB Ben Roethlisberger to throw for singlegame team records in completions (40) passing yards (522) and passing touchdowns (6).

11/2 vs. Baltimore: Was part of an offensive line that helped block for Roethlisberger to throw six touchdowns and to total an NFL record 12 touchdown passes in back-to-back games.

11/17 at Tennessee: Was part of an offensive line that helped pave the way for Bell to record the fourthhighest single game rushing total in team history (204 yards).

(15-15): Started 15 games at RG...inactive 2013 due to a right ankle injury 11/3 at New England after he left the previous game [10/27 at Oakland] due to the injury...was part of an offensive line that did not allow a sack in two games (11/24 at Cleveland and 11/28 at Baltimore).

[4-3]: Appeared in four games at RG, start-2012 ing three of them...activated from the Steelers' Reserve/Injured; Designated for Return List on November 26, after he suffered a knee injury during the preseason...dressed but did not play 12/2 at Baltimore...made his NFL debut 12/9 vs. San Diego, and he started his first career game 12/16 at Dallas.

COLLEGE

Started all 39 games at right guard for Stanford (2008-2011)...finished his

DAVID DECASTRO

career with 316 knockdowns, 68 touchdown-resulting blocks and a blocking consistency grade of 91.63%... his grade of 96.88% in 2011 was the highest mark by any offensive lineman (since consistency grades were kept in 1985) in Pac-12 Conference history...named a first-team All-American selection by The NFL Draft Report, Walter Camp, Associated Press, The Sporting News, American Football Coaches Association and Football Writers Association, and was an All-Pac-12 first-team selection in 2011...named a second-team All-American by The NFL Draft Report in 2010 and earned All-Pac-10 Conference honors...earned All-Pac-10 Conference honorable mention honors in 2009... majored in management, science and engineering.

Attended Bellevue High School (Bel-PERSONAL levue, Wash.)...was an all-state performer on the offensive line...the Super Prep All-American added all-state honors and was the recipient of the King County Lineman of the Year Award as a senior... helped lead his team to the state title his junior season...

went on to play in the Offense-Defense All-American Game following his senior season...also competed in track, throwing shot put, an event where he captured the 2008 Washington State 3A champion with a throw of 59-3...also won the district (58-4) and the King County 3A League (58-11/2) titles, as well...participated in an annual NFL-USO trip in 2015...son of Jennifer and Colin DeCastro...both parents are from South Africa... his father's side of the family were competitive rugby players...Full name: David Michael DeCastro.

DEC	ASTRO'S CAREER TOTALS		
Year	Team	GP	GS
2012	Pittsburgh	4	3
2013	Pittsburgh	15	15
2014	Pittsburgh	16	16
2015	Pittsburgh	16	16
NFL TO	TALS	51	50

DEC	DECASTRO'S CAREER POSTSEASON TOTALS								
Year	Team	GP	GS						
2014	Pittsburgh	1	1						
2015	Pittsburgh	2	2						
NFL TO	TALS	3	3						



MATT DOOLEY LS

HEIGHT: 6-4 WEIGHT: 242 **COLLEGE:** Indiana BORN: Feb. 24, 1993 BIRTHPLACE: Phoenix, Ariz. HOW ACQUIRED: FA - '16 NFL EXPERIENCE: 1st year

(0-0/0-0): Signed with the Steelers on Feb-PRO ruary 16, 2016...was a tryout participant for the Steelers' 2015 rookie mini-camp (May 8-10).

Served as Indiana's long-snapper in all COLLEGE 48 games played (2011-14)...totaled seven tackles and recovered one fumble on special teams in his career...named Indiana's Special Teams Player of the Year as a senior in 2014...named Indiana's Special Teams Player of the Week three times in his career...majored in business management.

Attended Scottsdale Christian Acad-PERSONAL emy (Phoenix, Ariz.)...served as the

team's long snapper while also seeing action at tight end and defensive end...earned first-team all-state honors from the Arizona Republic as a senior...became the first student-athlete from Scottsdale Christian Academy to receiver an FBS football scholarship...son of John and Christina Dooley...Full name: Matthew James Dooley.



RUD DUPREE LB

HEIGHT: 6-4
WEIGHT: 269
COLLEGE: Kentucky
BORN: Feb. 12, 1993

BIRTHPLACE: Macon, Ga.

HOWACQUIRED: D1 - '15 (#22)

NFLEXPERIENCE: 2nd year

PRO
[16-5/2-2]: Earned the Joe Greene Great
Performance Award given annually to the
Steelers' top rookie in 2015...also named to Gil Brandt's
2015 NFL All-Rookie Team...originally drafted by the
Steelers in the first round (22nd overall) of the 2015
NFL Draft.

[16-5/2-2]: Played in all 16 games with five starts during the regular season...started both postseason contests...provided the defensive unit with 26 tackles and 4.0 sacks in the regular season...his 4.0 sacks in the regular season tied for fifth among NFL rookies...became the first rookie since 2013 to record at least one quarterback takedown in each of his first two NFL games.

9/10 at New England: Made his NFL debut, recording his first career sack on QB Tom Brady in the first quarter.

9/20 vs. San Francisco: Recorded his second sack of the season...became the first Steelers rookie to have sacks in back-to-back games since 2007 (LaMarr Woodley).

10/12 at San Diego: Sacked QB Philip Rivers for a fouryard loss.

11/1 vs. Cincinnati: Brought down QB Andy Dalton for a sack...tied Woodley for the third-most sacks by a Steelers rookie in a single season since sacks became an official statistic in 1982.

11/29 at Seattle: Made his first career start.

COLLEGE

Played in 47 games at Kentucky (2011-14), starting 38...finished with 247

tackles, 38.0 TFLs, 23.5 sacks and four forced fumbles... ranked second in Wildcat history at the time he left Kentucky with 23.5 career sacks...earned All-SEC honorable mention each of his final three seasons (2012-14), playing both defensive end and linebacker throughout his Kentucky career...finished in the top-10 in the SEC in quarterback sacks three straight years (2012-14)...graduated with a degree in community and leadership development.

PERSONAL

Attended Wilkinson County High School (Irwinton, Ga.)...named first-team all-

taste as a senior as chosen by the Georgia Sports Writers Association and the Atlanta Journal-Constitution... was a four-year starter at tight end and three-year starter at defensive end...totaled more than 1,000 receiving yards with 10 touchdowns as a senior, to go along with 62 tackles and 10.0 quarterback sacks... his team went 11-3 his senior year and 10-4 as a sophomore, advancing to the Class-A state semifinals each season...was also a basketball standout, helping lead Wilkinson County to the Class-A state championship his senior year...named to the All-Middle Georgia Team...member of the Future Business Leaders of America...son of Sophia Stephens and Alvin Dupree Sr....Full name: Alvin "Bud" Dupree.

DUP	REE'S 2015 GAN	IE-BY-G	AME STAT	STICS								
Date	Opponent	GP	GS	T	AT	TOT	Sacks	Yds	Int/Yds	PD	FF	FR
9/10	at New England	1	0	2	0	2	1.0	0.0	0/0	0	0	0
9/20	SAN FRANCISCO	1	0	3	1	4	1.0	3.0	0/0	0	0	0
9/27	at St. Louis	1	0	0	2	2	0.0	0.0	0/0	0	0	0
10/1	BALTIMORE	1	0	2	1	3	0.0	0.0	0/0	0	0	0
10/12	at San Diego	1	0	2	0	2	1.0	4.0	0/0	0	0	0
10/18	ARIZONA	1	0	0	1	1	0.0	0.0	0/0	0	0	0
10/25	at Kansas City	1	0	1	0	1	0.0	0.0	0/0	1	0	0
11/1	CINCINNATI	1	0	1	0	1	1.0	0.0	0/0	0	0	0
11/8	OAKLAND	1	0	0	0	0	0.0	0.0	0/0	0	0	0
11/15	CLEVELAND	1	0	2	1	3	0.0	0.0	0/0	0	0	0
11/29	at Seattle	1	1	1	0	1	0.0	0.0	0/0	0	0	0
12/6	INDIANAPOLIS	1	1	1	0	1	0.0	0.0	0/0	0	0	0

BUD DUPREE

Date	Opponent	GP	GS	T	AT	TOT	Sacks	Yds	Int/Yds	PD	FF	FR
12/13	at Cincinnati	1	1	0	1	1	0.0	0.0	0/0	0	0	0
12/20	DENVER	1	0	0	1	1	0.0	0.0	0/0	0	0	0
12/27	at Baltimore	1	1	0	1	1	0.0	0.0	0/0	0	0	0
1/3	at Cleveland	1	1	2	0	2	0.0	0.0	0/0	0	0	0
NFL TO	TALS	16	5	17	9	26	4.0	7.0	0/0	1	0	0
POSTS	EASON											
1/9	at Cincinnati	1	1	2	1	3	0.0	0.0	0/0	0	0	0
1/17	at Denver	1	1	2	1	3	0.0	0.0	0/0	0	0	0
NFL TO	TALS	2	2	4	2	6	0.0	0.0	0/0	0	0	0



MATT FEILER OT

HEIGHT: 6-6 WEIGHT: 330 **COLLEGE:** Bloomsburg BORN: July 7, 1992

BIRTHPLACE: Strasburg, Pa. HOW ACQUIRED: FA - '15 NFL EXPERIENCE: 1st year

[0-0/0-0]: Signed a Reserve/Future contract PRO with the Steelers on January 18, 2016...

signed to the Steelers' practice squad on September 7, 2015...released by the Houston Texans on September 5, 2015...signed to the Texans' offseason roster on December 29, 2014...added to the Texans' practice squad on September 1, 2014...released by the Texans on August 30, 2014...originally signed with the Texans as an undrafted rookie free agent on May 16, 2014.

2015

(0-0/0-0) (PIT): Spent the entire season on the Steelers' practice squad.

2014

(0-0) (HOU): Spent the entire season on the Texans' practice squad.

COLLEGE

Played in 46 games for Bloomsburg (2010-13)...in 2013, he finished the

year with a multitude of postseason honors, including being named AP Little All-America Third Team as well as a D2Football.com All-America selection...selected to play in the prestigious East-West Shrine Game following the season...named to the Don Hansen NCAA Division II All-Super Region One second team and was named as honorable mention on the Don Hansen NCAA Division II All-America Team in 2012...in 2011, he was part of an offensive line that helped block for Bloomsburg to set the PSAC single-season rushing record with 3,789 yards.

Attended Lampeter-Strasburg High PERSONAL School (Strasburg, Pa.)...was a second-team Section 3 All-Star as a senior...voted 2009 Most Improved Player...member of the Heroes Mentoring Program...son of Mark and Beth Feiler.



B.J. FINNEY C/G

HEIGHT: 6-4 WEIGHT: 318 COLLEGE: Kansas State BORN: Oct. 26, 1991 BIRTHPLACE: Wichita, Kan. HOWACQUIRED: RFA – '15 NFLEXPERIENCE: 1st year

(0-0/0-0): Signed a Reserve/Future contract with the Steelers on January 18, 2016... signed to the Steelers' practice squad on September 29, 2015...released by the Steelers on September 5, 2015...originally signed with the Steelers as an undrafted rookie free agent on May 2, 2015.

(0-0/0-0): Signed to the Steelers' practice squad on September 29, where he remained for the season.

Is one of just three players in Kansas State history to earn all-conference honors in all four years of his career...started a school-record 52 straight games (2011-14), including the final 51 at center...became the first offensive lineman in school history and fifth player overall to be named a team captain three times...helped the 2014 Senior Class finish with a 38-14 combined record over the last four years, including a Big 12-best 27-9 conference record...in 2013, was named a finalist for the Rimington Trophy as the nation's top center, and earned All-America honors from the USA Today (second team), Athlon Sports (third team) and Sports Illustrated (hon-

orable mention)...also in 2013, was selected as the Big 12 Co-Offensive Lineman of the Year while earning All-Big 12 accolades from both the league's coaches and the Associated Press...named a first-team All-Big 12 performer by the Associated Press and Phil Steele, while he was a second-team pick by the San Antonio Express-News and an honorable mention selection by the league's coaches in 2012...in 2011, was named first-team freshman All-Big 12 performer by Rivals.com, while earning second-team All-Big 12 honors from the Kansas City Star and honorable mention All-Big 12 accolades from the Associated Press...majored in history.

PERSONAL

Attended Andale High School (Andale, Kan.)...rated a two-star offensive line-

man by Rivals.com...named the Ark Valley Chisholm Trail Offensive MVP in 2009...earned first-team all-state designations in 2008 and 2009...led team to a state championship in 2007, a sub-state appearance in 2008 and a section runner-up finish in 2009...also lettered four years in wrestling, finishing second in state as a junior and winning states as a senior...son of Christy Finney and the late J. Finney...Full name: Benjamin J. Isaac Finney II.



L.J. FORT LB

HEIGHT: 6-0 WEIGHT: 232 COLLEGE: Northern Iowa BORN: Jan. 3, 1990 BIRTHPLACE: Granite City, III. HOW ACQUIRED: FA – '15 NFLEXPERIENCE: 2nd year

(17-1/1-0): Added to the Steelers' active roster from the practice squad on December 28, 2015...signed to the Steelers' practice squad on September 6, 2015...released by the Steelers on September 5, 2015...claimed by the Steelers off waivers (from New England) on August 19, 2015...released by the Patriots on August 18, 2005...signed by the Patriots on August 4, 2015...released by the Cincinnati Bengals on April 29, 2015...signed to the Bengals'

offseason roster on January 5, 2015...added to the Bengals' practice squad on November 26, 2014... released from the Seattle Seahawks' practice squad on November 11, 2014...added to the Seahawks' practice squad on November 6, 2014...released by the Seahawks on November 4, 2014...added to the Seahawks' active roster from the Seahawks' practice squad on October 29, 2014...added to the Seahawks' practice squad on October 21, 2014...released by the

L.J. FORT

Denver Broncos on August 30, 2014...signed by the Denver Broncos on January 1, 2014...released by the Cleveland Browns on September 1, 2013...originally signed with the Browns as an undrafted rookie free agent on May 9, 2012.

(0-0/1-0) (PIT): Did not appear in a regular-2015 season game...made his postseason debut in the AFC Divisional Game at Denver...inactive 1/3 at Cleveland during the regular season, and he was inactive in the postseason 1/9 at Cincinnati...signed to the team's active roster from the practice squad on December 28, 2015.

(1-0) (SEA/CIN): Saw action in one regularseason game for the Seahawks (11/2 vs. Oakland)...also spent time on the Seahawks' practice squad and Bengals' practice squad.

(0-0/0-0): Was not on an NFL roster. 2013

(16-1) (CLE): Saw action in all 16 games with one start...totaled eight tackles, one sack and one interception...added five special teams tackles (one, 9/9 vs. Philadelphia, 10/7 at N.Y. Giants, 10/28 vs. San Diego, 11/4 vs. Baltimore, 11/25 vs. Pittsburgh, 12/9 vs. Kansas City and 12/30 at Pittsburgh).

9/9 vs. Philadelphia: Started in his first career NFL contest...recorded his first career sack for minus-one yard...added his first career interception and returned it 10 yards...recorded a career-best two pass breakups.

10/7 at N.Y. Giants: Totaled a career-high nine tackles.

Saw action in 50 games with 34 starts COLLEGE for Northern Iowa (2008-11)...ranked

fifth in school history when he left with 356 tackles... named FCS and the Missouri Valley Conference Defensive Player of the Year and was named first-team All-Missouri Valley Conference in 2011, as he led all FCS schools with 184 tackles...in 2010, was named secondteam All-Missouri Valley Conference...graduated with a degree in exercise science.

Attended Waynesville High School PERSONAL (Waynesville, Mo.)...named the Missouri Class 5A Player of the Year in 2007...was an allstate selection at tailback...named first-team all-conference as a linebacker and running back...named All-Ozark MVP on offense and defense...helped school win first state championship with a victory in the Class 5A State Championship Game...his senior season he totaled 2,152 rushing yards with 23 rushing touchdowns...he added 85 tackles, 8.0 sacks and five interceptions on defense, including three returned for

touchdowns...son of Larry Fort Sr. and Amy Holloway.

		_										
Date	Opponent	GP	GS	Т	AT	TOT	Sacks	Yds	Int/Yds	PD	FF	FR
9/10	at New England						RACTICE SQL					
9/20	SAN FRANCISCO						RACTICE SQL					
9/27	at St. Louis						RACTICE SQL					
10/1	BALTIMORE					PR	RACTICE SQL	JAD				
10/12	at San Diego					PR	RACTICE SQL	JAD				
10/18	ARIZONA					PR	RACTICE SQL	JAD				
10/25	at Kansas City					PR	RACTICE SQL	JAD				
11/1	CINCINNATI					PR	RACTICE SQL	JAD				
11/8	OAKLAND					PR	RACTICE SQL	JAD				
11/15	CLEVELAND					PR	RACTICE SQL	JAD				
11/29	at Seattle					PR	RACTICE SQL	JAD				
12/6	INDIANAPOLIS					PR	RACTICE SQL	JAD				
12/13	at Cincinnati					PR	RACTICE SQL	JAD				
12/20	DENVER					PR	RACTICE SQL	JAD				
12/27	at Baltimore					PR	RACTICE SQL	JAD				
1/3	at Cleveland						INACTIVE					
SEASO	N TOTALS	0	0	0	0	0	0.0	0.0	0/0	0	0	0
POSTS	EASON											
1/9	at Cincinnati						INACTIVE					
1/17	at Denver	1	0	0	0	0	0.0	0.0	0/0	0	0	0
	ASON TOTALS	1	0	0	0	0	0.0	0.0	0/0	0	0	0

L.J. FORT

11/9 N.Y. 6 11/11 – 11/2 11/30 at lat 11/30 at lat 12/7 PITTS 12/14 at Cit. 12/22 DENN 12/28 at Pit. 12/22 DENN 12/28 at Pit. 12/22 DENN POSTSEASON FORT'S 2 Date Oppc 9/9 PHIL 9/9/16 at Cit. 12/20 at N.M. 10/14 CINC 10/21 at In. 10/28 SANI 11/18 at Da 11/25 PITTS 12/2 at 0a 11/29 KANS 12/16 WASI 12/24 at Da 12/27 AT M.M. 12/24 AT M.M. 12/24 AT M.M. 12/25 PITTS 12/27 AT M.M. 12/24 AT M.M. 12/26 WASI 12/27 AT M.M. 12/27	arolina LLAND GIANTS ('24 ampa Bay SBURGH leveland IVVER ittsburgh ALS ON adianapolis N TOTALS ZOIZ GAMI=E connent LADELPHIA incinnati FFALO J. Giants CINNATI	1 0	0 0 STATISTIC GS 1 0 0 0	T 2 0 0 0 5	0 0 AT 0 0 0	PI O PI NI PI PI PI	DT WITH A TI RACTICE SQU O.O RACTICE SQU DT WITH A TI RACTICE SQU RACTICE SQU RACTICE SQU RACTICE SQU O.O RACTICE SQU O.O Sacks 1.0 0.0 0.0 0.0	JAD 0 JAD 5 JAD JAD JAD JAD JAD JAD 0 Yds 1.0 0.0 0.0	0/0 0/0 Int/Yds 1/10 0/0 0/0 0/0	0 0 PD 2 0 0	0 0 FF 0 0 0	FI
11/2 OAKL 11/9 NY. 6 11/9 NY. 6 11/9 NY. 6 11/10 at Tall 12/7 PITTS 12/14 at Clc 12/22 DENN 12/28 at Pit SEASON TOTA POSTSEASON 1/4 at Ind 1/4 BUFT 1/4 BALT 11/14 at Da 11/4 BALT 11/14 at Da 11/4 at Da 11/4 POSTSEASON 11/4 AT DA 11	ILAND GIANTS (24 ampa Bay SBURGH leveland IVER ittsburgh ALS DN dianapolis N TOTALS 2012 GAME-E connent LADELPHIA incinnati FALO altimore Y. Giants CINNATI	0 SY-GAME GP 1 1 1 1	0 STATISTIC GS 1 0 0	0 0 0 5 T 2 0 0 0 5	O AT O O O 1	0 PI N() PI PI PI O TOT 2 0 1	O.0 RACTICE SQU DT WITH A TI RACTICE SQU RACTICE SQU RACTICE SQU O.0 RACTICE SQU O.0 Sacks 1.0 0.0 0.0 0.0	JAD JAD JAD JAD JAD JAD JAD JAD O Yds 1.0 0.0 0.0	0/0 0/0 Int/Yds 1/10 0/0 0/0	0 PD 2 0 0	0 FF 0 0 0	FI
11/9 N.Y. 6 11/11 – 11/2 11/30 at lat 11/30 at lat 12/7 PITTS 12/14 at Cit. 12/22 DENN 12/28 at Pit 12/22 DENN 12/28 at Pit 12/22 DENN 12/28 at Pit 12/2 Date Oppostseason PORT'S 2 Date Oppostseason PORT'S 2 Date Oppostseason PORT'S 2 Date Oppostseason 14/4 at Individual 16/20 at Cit. 16/20 at Ci	GIANTS '24 ampa Bay SBURGH leveland IVER ittsburgh ALS DN ndianapolis N TOTALS 2012 GAMI-F conent LADELPHIA incinnati FFALO altimore X. Giants CINNATI	0 SY-GAME GP 1 1 1 1	0 STATISTIC GS 1 0 0	0 0 0 5 T 2 0 0 0 5	O AT O O O 1	PI NO PI O O O O O O O O O O O O O O O O O O	RACTICE SOU OT WITH A TI RACTICE SOU RACTICE SOU RACTICE SOU O.O RACTICE SOU O.O Sacks 1.0 0.0 0.0 0.0	JAD JAD JAD JAD JAD JAD O.0 Yds 1.0 0.0 0.0	0/0 0/0 Int/Yds 1/10 0/0 0/0	0 PD 2 0 0	0 FF 0 0 0	FI
11/11 – 11/2 11/30 atTai 12/7 PITTS 12/14 at Clc 12/22 DENN 12/28 at Pit 12/28 at Dit 12/29 ANS 12/26 ANS 12/28 at Dit 12/9 ANS 12/26 ANS 12/28 at Dit 12/9 ANS 12/26 ANS 12/26 ANS 12/27 at Dit 12/9 ANS 12/26 ANS 12/27 at Dit 12/29 ANS 12/27 ANS 12/27 at Dit 12/29 ANS	224 ampa Bay SBURGH leveland IVER ittsburgh ALS ON Idianapolis N TOTALS 2012 GAMS = conent LADELPHIA incinnati FFALO altimore X. Giants CINNATI	0 GP 1 1 1 1 1	0 STATISTIC GS 1 0 0	0 CS T 2 0 0 0	0 AT 0 0 0	PI O TOT 2 O O 1	DT WITH A TI RACTICE SQU RACTICE SQU RACTICE SQU O.0 RACTICE SQU O.0 Sacks 1.0 0.0 0.0 0.0	JAD JAD JAD JAD JAD JAD JAD O.0	0/0 Int/Yds 1/10 0/0 0/0	PD 2 0 0 0 0	FF 0 0 0 0	F
11/30 at Tal 12/7 PITS 12/14 at Cli 12/22 DENNI 12/28 at PITS 12/28 at PITS 12/28 at PITS 12/28 at PITS 14 at Ind 14 at Ind 16 at Cli 17	ampa Bay SBURGH leveland IVER ittsburgh ALS DN Idianapolis N TOTALS ZOIZ GAME = 1 CONDENT LADELPHIA incinnati FALO altimore Y. Giants CINNATI	0 GP 1 1 1 1 1	0 STATISTIC GS 1 0 0	0 CS T 2 0 0 0	0 AT 0 0 0	PI PI O TOT 2 O O 1	RACTICE SQU RACTICE SQU RACTICE SQU RACTICE SQU RACTICE SQU 0.0 Sacks 1.0 0.0 0.0 0.0	JAD JAD JAD JAD O Vds 1.00 0.00 0.00 0.00	0/0 Int/Yds 1/10 0/0 0/0	PD 2 0 0 0 0	FF 0 0 0 0	F
12/7 PITTS 12/14 at Cl2/22 DENN 12/28 at PitTS 28 28 28 28 28 28 28 28 28 28 28 28 28	SBURGH leveland IVVER ittsburgh ALS ON Indianapolis N TOTALS 2012 GAMI=E Indianapolis Indianap	0 GP 1 1 1 1 1	0 STATISTIC GS 1 0 0	0 CS T 2 0 0 0	0 AT 0 0 0	PI P	RACTICE SQU RACTICE SQU RACTICE SQU RACTICE SQU 0.0 RACTICE SQU 0.0 Sacks 1.0 0.0 0.0 0.0	JAD JAD JAD JAD O.O Yds 1.0 0.0 0.0	0/0 Int/Yds 1/10 0/0 0/0	PD 2 0 0 0 0	FF 0 0 0 0	F
12/14 at Cle 12/22 DENNI 12/28 at Pit SEASON TOTA POSTSEASON FORT'S 2 Date Oppc 9/92 at Cir 9/16 at Cir 10/21 at Int 10/14 CINC 10/21 at Int 10/14 BALT 11/18 at Da 11/25 PITS 12/2 at Oa 12/9 KANS 12/96 WASI 12/20 at Da 12/20 AB 1	leveland IVER ittsburgh ALS DN odianapolis N TOTALS 2012 GAMI-F conent LADELPHIA incinnati FFALO altimore X. Giants CINNATI	0 GP 1 1 1 1 1	0 STATISTIC GS 1 0 0	0 CS T 2 0 0 0	0 AT 0 0 0	PI P	RACTICE SQU RACTICE SQU 0.0 RACTICE SQU 0.0 Sacks 1.0 0.0 0.0 0.0	JAD	0/0 Int/Yds 1/10 0/0 0/0	PD 2 0 0 0 0	FF 0 0 0 0	F
12/22 DENV 12/28 at Pit 12/29 at Date 12/29 At San 12/29 KASS 12/26 WASI 12/28 at Date 12/28 at Date 12/29 At San 12/29 KASS 12/26 WASI 12/28 at Date 12/28 at Date 12/29 At San 12/29 KASS 12/216 WASI 12/23 at Date 12/28 at Date 12/29 At San 12/29 KASS 12/216 WASI 12/23 at Date 12/28 At Date 12/29 At Date 12/29 At Date 12/29 At San 12/216 WASI 12/23 at Date 12/28 At Date 12/29 At Date 12	IVER ittsburgh ALS DN Idianapolis N TOTALS 2012 GAMISS onent LADELPHIA incinnati FFALO altimore X, Giants CINNATI	0 GP 1 1 1 1 1	0 STATISTIC GS 1 0 0	0 CS T 2 0 0 0	0 AT 0 0 0	PI 0 0 TOT 2 0 0 1	RACTICE SQU 0.0 RACTICE SQU 0.0 Sacks 1.0 0.0 0.0 0.0 0.0	JAD 0 JAD 0.0 Yds 1.0 0.0 0.0	0/0 Int/Yds 1/10 0/0 0/0	PD 2 0 0 0 0	FF 0 0 0 0	F
12/28 at PitSEASON TOTA	intsburgh ALS ON Indianapolis N TOTALS 2012 GAMSS CONTROL LADELPHIA Internati IFFALO altimore Y. Giants CINNATI	0 GP 1 1 1 1 1	0 STATISTIC GS 1 0 0	0 CS T 2 0 0 0	0 AT 0 0 0	PI 0 TOT 2 0 0 1	RACTICE SQU 0.0 RACTICE SQU 0.0 Sacks 1.0 0.0 0.0 0.0	JAD 0.0 Yds 1.0 0.0 0.0	0/0 Int/Yds 1/10 0/0 0/0	PD 2 0 0 0 0	FF 0 0 0 0	F
Name	ALS DN Idianapolis N TOTALS 20/2 GAMES IONER LADELPHIA Incinnati FFALO altimore Y. Giants CINNATI	0 GP 1 1 1 1 1	0 STATISTIC GS 1 0 0	0 CS T 2 0 0 0	0 AT 0 0 0	0 PP 0 TOT 2 0 0 1	0.0 RACTICE SQU 0.0 Sacks 1.0 0.0 0.0 0.0	7ds 1.0 0.0 0.0	0/0 Int/Yds 1/10 0/0 0/0	PD 2 0 0 0 0	FF 0 0 0 0	F
POSTSEASO 1/4 at In/ POSTSEASON FORT'S 2 Date Oppe 9/9 PHIL 9/23 at Dat 10/7 at N.N. 10/14 CINC 10/21 at In/ 11/18 at Dat 11/25 PITTS 12/2 at 0a 12/9 KANS 12/16 WANS 12/16 at Did 12/16 WANS 12/16 at Dat 12/16 WANS 12/16 at Dat 12/16 at Dat 12/16 was 12/16 was 12/16 at Dat 12/16 was	DN Indianapolis N TOTALS 2012 GAME-E Indianapolis Indian	0 GP 1 1 1 1 1	0 STATISTIC GS 1 0 0	0 CS T 2 0 0 0	0 AT 0 0 0	70T 2 0 0 1	Sacks 1.0 0.0 0.0	Yds 1.0 0.0	0/0 Int/Yds 1/10 0/0 0/0	PD 2 0 0 0 0	FF 0 0 0 0	F
FURT'S 2 Date	ndianapolis N TOTALS 2012 GAME-E conent LADELPHIA incinnati FALO altimore Y. Giants CINNATI	GP 1 1 1 1 1 1 1 1 1 1 1 1 1 1 1 1 1 1 1	GS 1 0 0 0 0	T 2 0 0 0 5	AT 0 0 0 1	TOT 2 0 0 1	0.0 Sacks 1.0 0.0 0.0	7ds 1.0 0.0 0.0 0.0	Int/Yds 1/10 0/0 0/0	PD 2 0 0 0	FF 0 0 0 0	F
POSTSEASON FURT'S 2 Date Oppo PHIL 9/23 BUFF 9/27 at BA 10/14 cinc 10/21 at In 10/21 at In 11/28 SAN 11/24 BALT 11/18 at Da 11/25 PITS 12/2 at Oa 12/16 WASI 12/24 at Da 12/24 da 12/	N TOTALS 2012 GAME-E conent LADELPHIA incinnati FFALO altimore Y. Giants CINNATI	GP 1 1 1 1 1 1 1 1 1 1 1 1 1 1 1 1 1 1 1	GS 1 0 0 0 0	T 2 0 0 0 5	AT 0 0 0 1	TOT 2 0 0 1	0.0 Sacks 1.0 0.0 0.0	7ds 1.0 0.0 0.0 0.0	Int/Yds 1/10 0/0 0/0	PD 2 0 0 0	FF 0 0 0 0	F
PORT'S 2 Date Oppo PHILL 9/96 9/16 at Cir 9/12 10/7 at N. 10/14 circ 10/28 SAN 11/4 BALT 11/18 at Da 11/25 PITS 12/2 at 0a 12/9 KASS 12/16 WASI 12/23 at De 12/23 at De 12/24 AT DE 12/25 AT DE 12/24 AT DE 12/25 AT DE 12/25 AT DE 12/25 AT DE 12/26 AT DE 12/26 AT DE 12/27	2012 GAME-B conent LADELPHIA incinnati FFALO altimore Y. Giants CINNATI	GP 1 1 1 1 1 1 1 1 1 1 1 1 1 1 1 1 1 1 1	GS 1 0 0 0 0	T 2 0 0 0 5	AT 0 0 0 1	TOT 2 0 0 1	Sacks 1.0 0.0 0.0 0.0	Yds 1.0 0.0 0.0	Int/Yds 1/10 0/0 0/0	PD 2 0 0 0	FF 0 0 0 0	F
Date Oppc 9/9 PHIL 9/16 at Cir 9/23 BUFF 9/27 at Ba 10/7 at N.1 10/14 clnc 10/21 at In 10/28 SANI 11/14 BAL 11/15 at Oa 11/25 pHTS 12/2 at Oa 12/19 KANS 12/16 WANS 12/23 at DE	conent LADELPHIA incinnati FALO altimore Y. Giants	GP 1 1 1 1 1	6S 1 0 0 0	T 2 0 0 0 5	0 0 0 1	2 0 0	1.0 0.0 0.0 0.0	1.0 0.0 0.0 0.0	1/10 0/0 0/0	2 0 0 0	0 0 0	
9/9 PHIL. 9/16 at Cir 9/23 BUFF 9/27 at Ba 10/7 at N 10/14 CINC 10/21 at Inc 10/28 SAN I 11/4 BALT 11/18 at Da 11/25 PITTS 12/2 at Oa 12/9 KANS 12/16 WASI	LADELPHIA incinnati FALO altimore .Y. Giants CINNATI	1 1 1 1 1 1	1 0 0 0	2 0 0 0 5	0 0 0 1	2 0 0	1.0 0.0 0.0 0.0	1.0 0.0 0.0 0.0	1/10 0/0 0/0	2 0 0 0	0 0 0	
9/16 at Cir 9/23 BUFF 9/27 at Ba 10/7 at N.M 10/14 CINC 10/21 at Inc 10/28 SAN I 11/4 BALT 11/18 at Da 11/25 PITTS 12/2 at Oa 12/9 KANS 12/16 WASI 12/23 at DE	incinnati FALO altimore .Y. Giants CINNATI	1 1 1 1	0 0 0	0 0 0 0	0 0 1	0 0 1	0.0 0.0 0.0	0.0 0.0 0.0	0/0 0/0	0 0 0	0 0	
9/23 BUFF 9/27 at Ba 10/7 at N.Y. 10/14 CINC 10/21 at Inc. 10/28 SAN I 11/4 BALT 11/18 at Da 11/25 PITTS 12/2 at Qa 12/9 KANS 12/16 WASI 12/23 at DE	FALO altimore .Y. Giants CINNATI	1 1 1	0 0	0 0 5	0	0	0.0	0.0	0/0	0	0	
9/27 at Ba 10/7 at N.// 10/14 CINC 10/21 at Inc 10/28 SAN I/ 11/4 BALT 11/18 at Da 11/25 PITTS 12/2 at Oa 12/9 KANS 12/16 WASI 12/23 at DE	altimore .Y. Giants CINNATI	1 1 1	0	0	1	1	0.0	0.0		0	0	
10/7 at N.M. 10/14 CINC 10/21 at Ind 10/28 SAN I 11/4 BALT 11/18 at Da 11/25 PITTS 12/2 at 0a 12/9 KANS 12/16 WASI	.Y. Giants CINNATI	1 1	0	5					0/0			
10/14 CINC 10/21 at Ind 10/28 SAN I 11/4 BALT 11/18 at Da 11/25 PITTS 12/2 at 0a 12/9 KANS 12/16 WASI 12/23 at DE	CINNATI	1			4	0						
10/21 at Inc 10/28 SAN I 11/4 BALT 11/18 at Da 11/25 PITTS 12/2 at 0a 12/9 KANS 12/16 WASI 12/23 at DE			n			9	0.0	0.0	0/0	0	0	
10/28 SAN I 11/4 BALT 11/18 at Da 11/25 PITTS 12/2 at Oa 12/9 KANS 12/16 WASI 12/23 at DE		1		0	0	0	0.0	0.0	0/0	0	0	
11/4 BALT 11/18 at Da 11/25 PITTS 12/2 at Oa 12/9 KANS 12/16 WASI 12/23 at DE	ndianapolis		0	0	0	0	0.0	0.0	0/0	0	0	
11/18 at Da 11/25 PITTS 12/2 at Oa 12/9 KANS 12/16 WASH 12/23 at DE	DIEGO	1	0	0	0	0	0.0	0.0	0/0	0	0	
11/25 PITTS 12/2 at 0a 12/9 KANS 12/16 WASI 12/23 at DE	TIMORE	1	0	0	0	0	0.0	0.0	0/0	0	0	
12/2 at 0a 12/9 KANS 12/16 WASI 12/23 at DE		1	0	0	0	0	0.0	0.0	0/0	0	0	
12/9 KANS 12/16 WASI 12/23 at DE	SBURGH	1	0	0	0	0	0.0	0.0	0/0	0	0	
12/16 WASI 12/23 at DE		1	0	0	0	0	0.0	0.0	0/0	0	0	
12/23 at DE	ISAS CITY	1	0	0	0	0	0.0	0.0	0/0	0	0	
		1	0	0	0	0	0.0 0.0	0.0	0/0 0/0	0	0	
		1	0	1	0	1	0.0	0.0	0/0	1	0	
12/30 at Pit SEASON TOTA		16	1	8	5	13	1.0	1.0	1/10	3	0	
							1.0	1.0	1/10			
FORT'S		ALS										
REGULAR SI Year Team		CD		Т	AT	TOT	Calla	V-1-	Int/Yds	PD		-
	m ⁄eland	GP 16	GS 1	8	AI 5	TOT 13	Sacks 1.0	Yds 1.0	1/10	Р Б	FF 0	
2012 Cleve 2014 Seatt		1	0	0	0	13	0.0	0.0	0/0	0	0	
2015 Pittsl		0	0	0	0	0	0.0	0.0	0/0	0	0	
NFL TOTALS	shurgh	17	1	8	5	13	1.0	1.0	1/10	3	0	

REGULAR-SEASON SINGLE-GAME HIGHS:

Total Tackles: 9, at N.Y. Giants, 10/7/12; Solo Tackles: 5, at N.Y. Giants, 10/7/12; Interceptions: 1, vs. Philadelphia, 9/9/12; Interceptions: 1, vs. Phi tion Yards: 10, vs. Philadelphia, 9/9/12; Passes Defensed: 2, vs. Philadelphia, 9/9/12; Forced Fumbles: N/A; Fumble Recoveries: N/A.

POSTS	SEASON											
Year	Team	GP	GS	T	AT	TOT	Sacks	Yds	Int/Yds	PD	FF	FR
2015	Pittsburgh	1	0	0	0	0	0.0	0.0	0/0	0	0	0
NFLTO	ITALS	1	0	0	0	0	0.0	0.0	0/0	0	0	0



RAMON FOSTER G

HEIGHT: 6-5 WEIGHT: 328 COLLEGE: Tennessee BORN: Jan. 7, 1986 BIRTHPLACE: Henning, Tenn. HOW ACQUIRED: RFA - '09 NFL EXPERIENCE: 8th year

(102-87/7-7): Signed a three-year contract PRO with the Steelers on March 9, 2016...recipient of the 2015 Pro Football Writers' "The Chief Award," which was established in honor of the Steelers' founder, Arthur J. Rooney, Sr., and is presented annually to the Steeler that best exemplifies the spirit of cooperation with the media...re-signed a three-year contract with the Steelers on March 11, 2013...signed his oneyear restricted free agent tender with the Steelers on

April 7, 2012...originally signed with the Steelers as

an undrafted rookie free agent on April 27, 2009.

(16-16/2-2): Started at LG for all 16 regular-2015 season games for the second time in his career...was part of an offensive line that helped block for the Steelers' offense to produce at least 450 net yards in four straight regular-season games, tying an NFL record...was part of an offensive line that allowed zero sacks in two games during the regular season [9/20 vs. San Francisco and 12/6 vs. Indianapolis]... played in his 100th career regular-season game 12/20 vs. Denver...also started both postseason matchups.

9/10 at New England: Was part of an offensive line that helped block for the Steelers to have a 300-yard passer, 100-yard rusher and 100-yard receiver.

11/8 vs. Oakland: Blocked for an offense that totaled a season-high 597 yards.

[14-14/1-1]: Started 14 regular-season 2014 games at LG...inactive due to an ankle injury 9/21 at Carolina and 9/28 vs. Tampa Bay...was part of an offensive line that helped block for the offense to set numerous single-season team records, including total points (436), total yards (6,577) and total first downs (379)...also helped block for an offense that led the NFL in time of possession (32:24), yards per first down play (6.42) and tied for the league lead in yards per play (6.2)...was part of an offensive line that allowed zero sacks in three games during the regular season [10/26 vs. Indianapolis, 12/7 at Cincinnati and 12/28 vs. Cincinnati)...started at LG in the lone postseason matchup.

10/26 vs. Indianapolis: Was part of an offensive line

that allowed QB Ben Roethlisberger to throw for singlegame team records in completions (40) passing yards (522) and passing touchdowns (6).

11/2 vs. Baltimore: Was part of an offensive line that helped block for Roethlisberger to throw six touchdowns and to total an NFL record 12 touchdown passes in a two-game span.

11/17 at Tennessee: Was part of an offensive line that helped pave the way for RB Le'Veon Bell to record 204 rushing yards.

(15-15): Started 15 games at LG...helped 2013 block for Roethlisberger to throw for 4,261 yards with 28 touchdowns...was part of an offensive line that did not allow a sack in two games (11/24 at Cleveland and 11/28 at Baltimore)...inactive due to an ankle injury 11/17 vs. Detroit.

(16-16): Was one of two offensive linemen that started all 16 games...marked the first time he started all 16 games in a single-season in his career...started the first 13 games of the season at RG and the last three at LG...also saw action at RT due to various injuries...was part of an offensive line that helped block for Roethlisberger to throw for 26 touchdowns and register a passer rating of 97.0.

[15-14/1-1]: Started 14-of-15 games played 2011 during the regular season (13 at RG and one at LG)...was part of an offensive line that helped block for Roethlisberger to throw for 4,077 yards and for Steelers' rushers to gain 118.9 yards per game during the regular season...also started the lone postseason contest at RG.

(12-8/3-3): Played in 12 contests, starting 2010 the final eight games at G during the regular season...was part of an offensive line that helped block for RB Rashard Mendenhall to record a single-season career-high 1,273 rushing yards with 13 rushing touchdowns...inactive 9/12 vs. Atlanta, 9/19 at Tennessee, 10/31 at New Orleans and 11/8 at Cincinnati...started all three postseason contests at RG...helped block for Steelers' rushers to average 121.0 yards per game during the postseason.

RAMON FOSTER

(14-4): Played in 14 games, making four starts in place of injured G Chris Kemoeatu...

also served as a third tight end...dressed but did not play 9/10 vs. Tennessee and 9/20 at Chicago...made his NFL debut 9/27 at Cincinnati...made his first career start 11/29 at Baltimore.

COLLEGE Played in 44 games with 28 starts at

Tennessee (2004-08)...was a four-year letterman...earned All-SEC second team honors and named to All-May Day Team by ESPN analyst Mark May in 2007...earned Freshman All-SEC honors in 2005... graduated with a bachelor's degree in sociology.

PERSONAL

Attended Ripley High School (Ripley, Tenn.)...older brother, Renardo, played

offensive tackle for the Atlanta Falcons and St. Louis Rams...son of the late Wyvonia Morgan...married to Kesha...the couple has two sons, Ramon Jr. and Myles... Full name: Ramon Sentell Foster.

FOS	TER'S CAREER TOTALS		
Year	Team	GP	GS
2009	Pittsburgh	14	4
2010	Pittsburgh	12	8
2011	Pittsburgh	15	14
2012	Pittsburgh	16	16
2013	Pittsburgh	15	15
2014	Pittsburgh	14	14
2015	Pittsburgh	16	16
NFL TO	TALS	102	87
	•		

FOS	TER'S CAREER POSTSEASO	N TOTALS	
Year	Team	GP	GS
2010	Pittsburgh	3	3
2011	Pittsburgh	1	1
2014	Pittsburgh	1	1
2015	Pittsburgh	2	2
NFL TO	TALS	7	7



MONTELL GARNER CB

HEIGHT: 5-11 WEIGHT: 188 COLLEGE: South Alabama BORN: Feb. 12, 1992 BIRTHPLACE: Dallas, Texas HOWACQUIRED: FA - '16 NFLEXPERIENCE: 1st year

(0-0/0-0): Signed a Reserve/Future contract with the Steelers on February 4, 2016... released by the St. Louis Rams on September 5, 2015... originally signed with the Rams as an undrafted rookie free agent on May 8, 2015.

COLLEGE

Started all 25 games at South Alabama (2013-14), as he recorded 115 tackles,

7.5 TFLs, one sack, five interceptions, 14 pass breakups, three forced fumbles and one fumble recovery... earned honorable mention All-Sun Belt honors in 2014, as he led the conference with nine pass breakups... led the team with three interceptions as a junior in 2013...attended Navarro Junior College in Texas (2011-12)...in 2012, helped the team finish 10-2 overall and

fourth in the final National Junior College Athletic Association poll...helped the team to a 10-2 record in 2011, as the team finished fifth in the final National Junior College Athletic Association poll.

PERSONAL

Attended Colleyville Heritage (Dallas,

Texas)...lettered two seasons...recorded the sixth-fastest time in the 40-meter dash at the Under Armour combine in Dallas...son of Milton Garner and Kamita Harris...is the youngest of six children, including the last of four boys...his father, Milton, lettered as a defensive back at Kansas from 1984-87... his mother, Kamita, participated in track at Kansas State...Full name: Montell DeAngelo Garner.



WILLIAM GAY CB

HEIGHT: 5-10
WEIGHT: 187
COLLEGE: Louisville
BORN: Jan. 1, 1985
BIRTHPLACE: Tallahassee, Fla.

HOW ACQUIRED: FA - '13
NFL EXPERIENCE: 10th year

TITLE

CAREER HIGHLIGHTS

Entering the 2016 season, he has never missed a single game during the regular season, and his consecutive games played streak of 144 games is the longest active streak in the NFL for a defensive back.

Has five career pick-sixes, which are tied for the most interceptions returned for touchdowns in Steelers' history.

With his 23-yard interception return for a touchdown 12/13/15 at Cincinnati, he set an NFL record by returning five consecutive interceptions for touchdowns.

Recipient of the Steelers' Ed Block Courage Award in 2015.

Led the NFL and set a single-season Steelers' record with three interceptions returned for touch-downs in 2014.

Named the Steelers 2014 Walter Payton Man of the Year for his efforts on and off the field.

[144-92/11-6]: Re-signed a three-year contract with the Steelers on March 8, 2016... signed a three-year contract with the Steelers on March 4, 2013...released by the Arizona Cardinals on March 1, 2013...signed a two-year contract with the Cardinals as an unrestricted free agent (from Pittsburgh) on March 25, 2012...re-signed a one-year contract with the Steelers on August 4, 2011...re-signed a one-year contract with the Steelers on April 16, 2010...originally drafted by the Steelers in the fifth round (170th overall) of the 2007 NFL Draft.

(16-16/2-2) (PIT): Started all 16 regularseason games for the first time of his career...named a defensive team captain for the first time in his career...set an NFL record by scoring a touchdown on five straight interceptions, when he returned an interception for a score 12/13 at Cincinnati...became the 10th active defender with five or more pick-sixes.

11/15 vs. Cleveland: Totaled a season-high seven tackles.

11/29 at Seattle: Credited with a sack of QB Russell Wilson, giving him 6.0 sacks for his career and 5.0 sacks as a Steeler...joined Deshea Townsend as the only Steelers' cornerbacks with at least 5.0 sacks since sacks became an official statistic in 1982.

12/6 vs. Indianapolis: Left the game in the fourth quarter to go through NFL Concussion Protocol and did not return

12/13 at Cincinnati: Picked off QB A.J. McCarron and returned it 23 yards for a touchdown...marked his fifth career pick-six.

1/3 at Cleveland: Picked off QB Austin Davis in the fourth quarter.

AFC Divisional Playoff 1/17 at Denver: Led the team with eight tackles.

(16-13/1-1) (PIT): Saw action in all 16 games with 13 starts during the regular season...

set a career-high with three interceptions during the regular season, all of which were returned for a touchdown, setting a single-season Steelers' record...the three interceptions also tied for the team lead (Brice McCain)...tied his single-season career-high with 16 pass breakups...recorded five special teams tackles during the regular season (two, 9/7 vs. Cleveland and 10/26 vs. Indianapolis, and one, 12/7 vs. Cincinnati).

9/28 vs. Tampa Bay: Tied a career-high with four pass breakups.

10/26 vs. Indianapolis: Picked off QB Andrew Luck and returned it 33 yards for a touchdown.

11/9 at N.Y. Jets: Started his 70th career game...totaled a season-hest seven tackles

11/17 at Tennessee: Intercepted QB Zach Mettenberger on the Titans' first offensive play and returned it 28

WILLIAM GAY

yards for a touchdown...marked the 100th interception return for a touchdown in team history.

12/14 at Atlanta: Led the team with a season-best eight tackles...picked off QB Matt Ryan and returned the ball 52 yards for a touchdown, his third pick-six of the season, setting a single-season team record.

2013

(16-11) (PIT): Played in all 16 games, making 11 starts...tied for second on the team with two forced fumbles...scored his first career touchdown in the regular season, a 21-yard interception return 11/24 at Cleveland.

9/22 vs. Chicago: Led the defensive backs with nine tackles...added one forced fumble.

9/29 vs. Minnesota (London): Played in his 100th career game and 100th consecutive game.

11/10 vs. Buffalo: Recorded a team-high and seasonhigh 10 tackles.

11/24 at Cleveland: Returned an interception 21 yards for a touchdown...marked the first interception returned for a touchdown of his career...sacked and forced a fumble of QB Jason Campbell that was recovered by S Will Allen and returned to the Cleveland four-yard line...marked his seventh career forced fumble during the regular season.

2012

(16-15) (ARZ): Started 15-of-16 games... recorded 60 tackles, two interceptions and

eight pass breakups...added a single-season careerhigh three forced fumbles.

9/9 vs. Seattle: Forced a fumble in his Cardinals debut.

10/14 vs. Buffalo: Recovered RB Fred Jackson's fumble on the first play of the game...marked his third career fumble recovery during the regular season.

11/4 at Green Bay: Recorded his first interception of the season, picking off QB Aaron Rodgers on the first play of the second quarter.

11/18 at Atlanta: Picked off QB Matt Ryan in the first quarter for his second interception of the season... added one forced fumble

12/2 at N.Y. Jets: Recorded his first sack of the season. taking down QB Mark Sanchez for a nine-yard loss in the third quarter.

12/30 at San Francisco: Forced his third fumble of the season on RB LaMichael James in the third quarter.

(16-15/1-1) (PIT): Started 15-of-16 games 2011 during the regular season...totaled two interceptions, 13 passes defensed, and one fumble recovery...recorded one special teams tackle 9/11 at Baltimore during the regular season...started the lone postseason contest.

11/6 vs. Baltimore: Recorded the second fumble recovery of his career when LB James Harrison sacked and stripped QB Joe Flacco.

11/13 at Cincinnati: Recorded the second interception of his career, picking off QB Andy Dalton with 2:27 left in the fourth quarter...added a team-high three pass breakups.

12/8 vs. Cleveland: Picked off QB Colt McCoy.

[16-4/3-2] (PIT): Saw action in all 16 reg-

ular-season games, starting four...finished with 46 tackles, a career-high 2.0 sacks and one forced fumble...led the team with 15 pass breakups...added a career-high 13 special teams tackles (two, 9/26 at Tampa Bay, 10/3 vs. Baltimore and 11/21 vs. Oakland, and one, 9/12 vs. Atlanta, 10/17 vs. Cleveland, 10/24 at Miami, 11/8 at Cincinnati, 11/28 at Buffalo, 12/12 vs. Cincinnati and 12/23 vs. Carolina)...saw action in all three postseason contests, starting two of them... posted his first career postseason touchdown as he scooped up a Jets' fumble and returned it 19 yards for a touchdown late in the first half in the AFC Championship Game...finished the postseason tied for the teamhigh with three pass breakups.

9/26 at Tampa Bay: Recorded a sack, taking down QB Josh Freeman for a seven-yard loss.

11/8 at Cincinnati: Totaled three QB pressures and three pass breakups...blocked a punt on the Bengals' first possession of the game, which was the first punt blocked by the Steelers since LB Andre Frazier (11/3/08 at Washington).

11/28 at Buffalo: Forced a fumble on RB Fred Jackson... led the team with four pass breakups.

12/12 vs. Cincinnati: Posted an eight-yard sack in the second quarter on QB Carson Palmer.

AFC Divisional Playoff 1/15 vs. Baltimore: Saw significant action in place of injured CB Bryant McFadden... was part of a defense that held the Ravens to 125 yards passing and forced three turnovers.

WILLIAM GAY

AFC Championship Game 1/23 vs. N.Y. Jets: Made his first career start in the postseason...posted his first career postseason touchdown as he scooped up a Jets' fumble and returned it 19 yards for a touchdown late in the first half...marked his first career postseason fumble recovery.

Super Bowl XLV 2/6 vs. Green Bay: Made his second career postseason start in the secondary.

(16-14) (PIT): Started 14-of-16 games...led 2009 the team with a career-high 16 pass breakups...also recorded a career-high 91 tackles and his

first career sack...added five special teams tackles (one, 9/10 vs. Tennessee, 10/4 vs. San Diego, 10/25 vs. Minnesota, 11/15 vs. Cincinnati and 1/3 at Miami).

9/20 at Chicago: Recorded 10 tackles, marking the first time he recorded double-digit tackles in a single game in his career.

10/4 vs. San Diego: Led the team with three pass breakups.

10/11 at Detroit: Recorded his first career sack, taking down OB Daunte Culpepper for a five-yard loss.

10/25 vs. Minnesota: Registered 11 tackles.

11/29 at Baltimore: Recorded a career-high 12 tackles...added his first career forced fumble.

12/6 vs. Oakland: Left the game with a head injury in the fourth quarter and did not return.

(16-4/3-0) (PIT): Saw action in all 16 regu-2008 lar season contests, making four starts...

totaled 38 tackles, one interception and 11 pass breakups during the regular season...added nine special teams tackles during the regular season (two, 11/3 at Washington, and one 9/7 vs. Houston, 10/5 at Jacksonville, 10/19 at Cincinnati, 11/20 vs. Cincinnati, 11/30 at New England, 12/7 vs. Dallas and 12/21 at Tennessee)...saw action in all three postseason contests, recording one tackle on special teams (2/1 vs. Arizona) and one fumble recovery on special teams (1/11 vs. San Diego).

11/16 vs. San Diego: Made his first career start at CB.

12/14 at Baltimore: Registered his first career interception at the end of the game, picking off QB Joe Flacco.

AFC Divisional Game 1/11 vs. San Diego: Recovered his first career postseason fumble on special teams on S Eric Weddle's muffed punt in the third quarter.

(16-0/1-0) (PIT): Played in all 16 regular-2007 season games and the lone postseason contest as a rookie...totaled two pass breakups and one fumble recovery during the regular season... added 11 special teams tackles during the regular season (two, 9/23 vs. San Francisco and 12/17 vs. Jacksonville, and one, 9/30 at Arizona, 10/7 vs. Seattle, 10/21 at Denver, 11/5 vs. Baltimore, 11/18 at N.Y. Jets, 12/9 at New England and 12/30 at Baltimore).

9/9 at Cleveland: Saw action at CB in his first NFL game...recorded his first career fumble recovery.

AFC Wild Card Game 1/5 vs. Jacksonville: Made his postseason debut.

COLLEGE

Appeared in 46 games with 36 starts at Louisville (2003-06)...totaled 134 tack-

les, 25 pass breakups, seven interceptions and one sack...selected first-team All-Big East in 2006...in 2003, he was named to Conference USA's All-Freshman team... majored in sports administration.

PERSONAL

Attended Rickards High School (Tallahassee, Fla.) where he played quar-

terback, wide receiver and safety...threw for 1,035 yards with seven touchdowns, recorded 1,237 receiving yards with 11 receiving touchdowns, and added 82 tackles, 14 passes defensed and nine interceptions as a senior... earned co-MVP honors and earned first-team all-Big Bend area honors as a senior...totaled more than 1,200 all-purpose yards with 12 touchdowns as a junior...also ran track...son of Corine Hall...Full name: William Gay.

Date	Opponent	GP	GS	Т	AT	TOT	Sacks	Yds	Int/Yds	PD	FF	FR
9/10	at New England	1	1	4	0	4	0.0	0.0	0/0	0	0	0
9/20	SAN FRANCISCO	1	1	3	0	3	0.0	0.0	0/0	1	0	0
9/27	at St. Louis	1	1	3	2	5	0.0	0.0	0/0	0	0	0
10/1	BALTIMORE	1	1	2	0	2	0.0	0.0	0/0	0	0	0
10/12	at San Diego	1	1	1	1	2	0.0	0.0	0/0	0	0	0
10/18	ARIZONA	1	1	3	2	5	0.0	0.0	0/0	1	0	0
10/25	at Kansas City	1	1	1	1	2	0.0	0.0	0/0	0	0	0
11/1	CINCINNATI	1	1	2	1	3	0.0	0.0	0/0	0	0	0

WILLIAM GAY

)ate	Opponent	GP	GS	T	AT	TOT	Sacks	Yds	Int/Yds	PD	FF	F
1/8	OAKLAND	1	1	2	0	2	0.0	0.0	0/0	0	0	
1/15	CLEVELAND	1	1	7	0	7	0.0	0.0	0/0	1	0	
1/29	at Seattle	1	1	1	2	3	1.0	1.0	0/0	0	0	
.2/6	INDIANAPOLIS	1	1	4	2	6	0.0	0.0	0/0	1	0	
2/13	at Cincinnati	1	1	1	1	2	0.0	0.0	1/23t	1	0	
.2/20	DENVER at Politimore	1	1	5	0	4 5	0.0	0.0	0/0 0/0	1 0	0	
.2/21	at Baltimore at Cleveland	1	1	3	0	3	0.0	0.0	1/7	1	0	
	N TOTALS	16	16	46	12	58	1.0	1.0	2/30	7	0	
пете	EASON											
./9	at Cincinnati	1	1	4	1	5	0.0	0.0	0/0	0	0	
/17	at Denver	1	1	7	1	8	0.0	0.0	0/0	1	0	
OSTSE	ASON TOTALS	2	2	11	2	13	0.0	0.0	0/0	1	0	
GAY	'S 2014 GAME-BY-	GAME S	TATISTIC	S								
ate	Opponent	GP	GS	T	AT	TOT	Sacks	Yds	Int/Yds	PD	FF	
1/7	CLEVELAND	1	0	1	0	1	0.0	0.0	0/0	3	0	
/11	at Baltimore	1	0	0	0	0	0.0	0.0	0/0	0	0	
/21	at Carolina	1	0	4	1	5	0.0	0.0	0/0	2	0	
/28	TAMPA BAY	1	1	4	0	4	0.0	0.0	0/0	4	0	
0/5	at Jacksonville	1	1	2	0	2	0.0	0.0	0/0	1	0	
0/12	at Cleveland	1	1	1	1	2	0.0	0.0	0/0	0	0	
0/20	HOUSTON	1	1	5	0	5	0.0	0.0	0/0	0	0	
0/26	INDIANAPOLIS	1	1	5	1	6	0.0	0.0	1/33t	1	0	
1/2	BALTIMORE	1	1	5	0	5	0.0	0.0	0/0	0	0	
1/9	at N.Y. Jets	1	1	5	2	7	0.0	0.0	0/0	1	0	
1/17	at Tennessee	1	1	2	1	3	0.0	0.0	1/28t	1	0	
1/30 2/7	NEW ORLEANS at Cincinnati	1	1	3	2	5 3	0.0 0.0	0.0	0/0 0/0	0 1	0	
2/14	at Atlanta	1	1	8	0	8	0.0	0.0	1/52t	2	0	
2/21	KANSAS CITY	1	1	6	0	6	0.0	0.0	0/0	0	0	
2/28	CINCINNATI	1	1	3	0	3	0.0	0.0	0/0	0	0	
_	N TOTALS	16	13	56	9	65	0.0	0.0	3/113	16	0	
OSTS	EASON											
/3	BALTIMORE	1	1	2	0	2	0.0	0.0	0/0	1	0	_
DSTSE	ASON TOTALS	1	1	2	0	2	0.0	0.0	0/0	1	0	
GAV	'S 2013 GAME-BY-	GAME S	TATISTIC	S								
ate	Opponent	GP	GS	T	AT	TOT	Sacks	Yds	Int/Yds	PD	FF	-
/8	TENNESSEE	1	0	3	0	3	0.0	0.0	0/0	2	0	
16	at Cincinnati	1	1	5	0	5	0.0	0.0	0/0	0	0	
/22	CHICAGO	1	1	9	0	9	0.0	0.0	0/0	0	1	
29	vs. Minnesota	1	0	2	0	2	0.0	0.0	0/0	0	0	
0/13	at N.Y. Jets	1	1	6	0	6	0.0	0.0	0/0	0	0	
0/20	BALTIMORE	1	1	3	0	3	0.0	0.0	0/0	2	0	
0/27	at Oakland	1	1	3	2	5	0.0	0.0	0/0	1	0	
1/3	at New England	1	1	4	1	5	0.0	0.0	0/0	0	0	
1/10	BUFFALO	1	1	10	0	10	0.0	0.0	0/0	0	0	
1/17	DETROIT	1	1	1	1	2	0.0	0.0	0/0	2	0	
1/24	at Cleveland at Baltimore	1	1	3 2	0	3 2	1.0 0.0	8.0 0.0	1/21t	1 0	1	
1/28 2/8	at Baltimore MIAMI	1	1	5	0	5	0.0	0.0	0/0 0/0	0	0	
2/8 2/15	CINCINNATI	1	0	1	0	1	0.0	0.0	0/0	1	0	
	at Green Bay	1	1	3	0	3	0.0	0.0	0/0	0	0	
2/22	a. orceri bay	4										
2/22	Cleveland	1	0	3	0	3	0.0	0.0	0/0	0	0	

WILLIAM GAY

	"\$ 2012 GAME-BY-	uniii C	IATIOTIO	•								
Date	Opponent	GP	GS	T	AT	TOT	Sacks	Yds	Int/Yds	PD	FF	F
9/9	SEATTLE	1	1	7	0	7	0.0	0.0	0/0	0	1	(
9/16	at New England	1	1	3 4	2	5 6	0.0	0.0	0/0	2	0	1
9/23 9/30	PHILADELPHIA MIAMI	1	1	2	1	3	0.0 0.0	0.0	0/0 0/0	0	0	ď
10/4	at St. Louis	1	0	0	0	0	0.0	0.0	0/0	0	0	i
	BUFFALO	1	1	2	2	4	0.0	0.0	0/0	1	0	
10/21	at Minnesota	1	1	1	2	3	0.0	0.0	0/0	0	0	- 1
10/29	SAN FRANCISCO	1	1	5	0	5	0.0	0.0	0/0	0	0	
11/4	at Green Bay	1	1	0	0	0	0.0	0.0	1/6	1	0	- (
11/18	at Atlanta	1	1	5	1	6	0.0	0.0	1/1	1	1	
11/25	ST. LOUIS	1	1	2	0	2	0.0	0.0	0/0	0	0	-
12/2	at N.Y. Jets	1	1	4	1	5	1.0	9.0	0/0	1	0	-
12/9	at Seattle	1	1	1	0	1	0.0	0.0	0/0	1	0	
12/16 12/23	DETROIT CHICAGO	1	1	4	1 0	5 2	0.0 0.0	0.0	0/0 0/0	1 0	0	(
	at San Francisco	1	1	3	3	6	0.0	0.0	0/0	0	1	
	N TOTALS	16	15	45	15	60	1.0	9.0	2/7	8	3	
CAV	//O											
	'S 2011 GAME-BY-0											
Date	Opponent	GP	GS	T	AT	TOT	Sacks	Yds	Int/Yds	PD	FF	FI
9/11	at Baltimore	1	0	1	0	1 4	0.0	0.0	0/0	0 2	0	
9/18 9/25	SEATTLE	1	1	5	1	5	0.0 0.0	0.0	0/0 0/0	0	0	
9/25 10/2	at Indianapolis at Houston	1	1	2	1	3	0.0	0.0	0/0	0	0	
10/9	TENNESSEE	1	1	2	0	2	0.0	0.0	0/0	0	0	
10/16	JACKSONVILLE	1	1	3	2	5	0.0	0.0	0/0	0	0	
10/23	at Arizona	1	1	3	0	3	0.0	0.0	0/0	1	0	
10/30	NEW ENGLAND	1	1	3	1	4	0.0	0.0	0/0	1	0	
11/6	BALTIMORE	1	1	4	1	5	0.0	0.0	0/0	1	0	:
11/13	at Cincinnati	1	1	3	0	3	0.0	0.0	1/12	3	0	- (
11/27	at Kansas City	1	1	2	0	2	0.0	0.0	0/0	0	0	-
12/4	CINCINNATI	1	1	0	0	0	0.0	0.0	0/0	0	0	- 1
12/8	CLEVELAND	1	1	6	0	6	0.0	0.0	1/0	0	0	-
	at San Francisco	1	1	2	1	3	0.0	0.0	0/0	2	0	-
12/24		1	1	2	4	6	0.0	0.0	0/0	1	0	
1/1	at Cleveland N TOTALS	1	1 15	4 45	0 11	4 56	0.0 0.0	0.0 0.0	0/0 2/12	2 13	0 0	
		10	15	45	11	30	0.0	0.0	2/12	13	U	
POSTS 1/8	at Denver	1	1	3	2	5	0.0	0.0	0/0	0	0	-
	EASON TOTALS	1	1	3	2	5	0.0	0.0	0/0	0	0	
CAV	" s 2010 game-by-	04450	TATIOTIO	^								
					4.7	TOT	61	VI.	1 40/1	DD.		-
Date 9/12	Opponent ATLANTA	GP 1	GS 0	T 2	AT 1	TOT 3	Sacks 0.0	Yds 0.0	Int/Yds 0/0	PD 1	FF 0	FI
9/12	at Tennessee	1	0	1	0	1	0.0	0.0	0/0	0	0	
9/26	at Tampa Bay	1	0	4	0	4	1.0	7.0	0/0	0	0	i
10/3	BALTIMORE	1	0	1	1	2	0.0	0.0	0/0	2	0	
10/17	CLEVELAND	1	0	2	0	2	0.0	0.0	0/0	1	0	
10/24		1	0	2	1	3	0.0	0.0	0/0	0	0	
10/31		1	0	5	1	6	0.0	0.0	0/0	0	0	
11/8	at Cincinnati	1	0	4	2	6	0.0	0.0	0/0	3	0	
11/14	NEW ENGLAND	1	0	3	0	3	0.0	0.0	0/0	0	0	
	OAKLAND	1	1	2	0	2	0.0	0.0	0/0	1	0	
	at Buffalo	1	1	3	1	4	0.0	0.0	0/0	4	1	
12/5	at Baltimore	1	1	3	0	3	0.0	0.0	0/0	0	0	
	CINCINNATI	1	1	3	1	4	1.0	8.0	0/0	1	0	
	N.Y. JETS	1	0	1	0	1	0.0	0.0	0/0	0	0	-
12/23 1/2	CAROLINA	1	0	0	0	0	0.0	0.0	0/0	0	0	
	at Cleveland	1	0	2	0	2	0.0	0.0	0/0	2	0	

											WILLIA	M GAY
GAY	"\$ 2010 GAME-BY	-GAME S	TATISTIC	S								
POSTS	SEASON											
Date	Opponent	GP	GS	T	AT	TOT	Sacks	Yds	Int/Yds	PD	FF	FR
1/15	BALTIMORE	1	0	1	0	1	0.0	0.0	0/0	1	0	0
1/23 2/6	N.Y. JETS vs. Green Bay	1	1	3	1	4	0.0	0.0	0/0 0/0	1	0	1
_	EASON TOTALS	3	2	6	1	7	0.0	0.0	0/0	3	0	1
GAY	"\$ 2009 GAME-BY	/-GAME	STATISTIC	S								
Date	Opponent	GP	GS	T	ΑT	TOT	Sacks	Yds	Int/Yds	PD	FF	FR
9/10	TENNESSEE	1	1	6	0	6	0.0	0.0	0/0	1	0	0
9/20	at Chicago	1	1	10	0	10	0.0	0.0	0/0	0	0	0
9/27	at Cincinnati	1	1	6	0	6	0.0	0.0	0/0	1	0	0
10/4	SAN DIEGO	1	1	4	0	4	0.0	0.0	0/0	3	0	0
10/11		1	1	8	0	8	1.0	5.0	0/0	1	0	0
10/18 10/25		1	1	1 11	0	1 11	0.0 0.0	0.0	0/0 0/0	0	0	0
11/9	at Denver	1	1	4	0	4	0.0	0.0	0/0	2	0	0
11/15		1	1	8	0	8	0.0	0.0	0/0	3	0	0
11/22	at Kansas City	1	1	3	0	3	0.0	0.0	0/0	0	0	0
11/29	at Baltimore	1	1	12	0	12	0.0	0.0	0/0	0	1	0
12/6	OAKLAND	1	1	5	0	5	0.0	0.0	0/0	1	0	0
12/10	at Cleveland	1	1	3	0	3	0.0	0.0	0/0	0	0	0
12/20	GREEN BAY	1	1	6	0	6	0.0	0.0	0/0	2	0	0
12/27		1	0	3	0	3	0.0	0.0	0/0	0	0	0
1/3	at Miami N TOTALS	1 16	0 14	1 91	0 0	1 91	0.0 1.0	0.0 5.0	0/0 0/0	1 16	0 1	0 0
					U	91	1.0	5.0	U/U	10	1	U
	" \$ 2008 GAME-BY											
Date	Opponent	GP	GS	T	AT	TOT	Sacks	Yds	Int/Yds	PD	FF	FR
9/7 9/14	HOUSTON at Cleveland	1	0	2	0	2 0	0.0 0.0	0.0	0/0 0/0	0	0	0
9/21	at Philadelphia	1	0	4	1	5	0.0	0.0	0/0	1	0	0
9/29	BALTIMORE	1	0	0	0	0	0.0	0.0	0/0	0	0	0
10/5	at Jacksonville	1	0	0	0	0	0.0	0.0	0/0	0	0	0
10/19	at Cincinnati	1	0	1	1	2	0.0	0.0	0/0	1	0	0
10/26	N.Y. GIANTS	1	0	2	0	2	0.0	0.0	0/0	1	0	0
11/3	at Washington	1	0	3	0	3						U
11/9	INDIANAPOLIS	1					0.0	0.0	0/0	2	0	0
11/16 11/20	SAN DIEGO		0	2	0	2	0.0	0.0 0.0	0/0	2 1	0	0
	CINCININIATI	1	1	3	0	2	0.0 0.0	0.0 0.0 0.0	0/0 0/0	2 1 0	0 0 0	0 0 0
	CINCINNATI	1	1	3 4	0 0 2	2 3 6	0.0 0.0 0.0	0.0 0.0 0.0 0.0	0/0 0/0 0/0	2 1 0 1	0 0 0 0	0 0 0
11/30	at New England	1 1	1 1 1	3 4 4	0 0 2 0	2 3 6 4	0.0 0.0 0.0 0.0	0.0 0.0 0.0 0.0 0.0	0/0 0/0 0/0 0/0	2 1 0 1 2	0 0 0 0	0 0 0 0
	at New England DALLAS	1	1	3 4	0 0 2	2 3 6	0.0 0.0 0.0	0.0 0.0 0.0 0.0	0/0 0/0 0/0	2 1 0 1	0 0 0 0	0 0 0
11/30 12/7	at New England DALLAS	1 1 1	1 1 1	3 4 4 4	0 0 2 0	2 3 6 4 4	0.0 0.0 0.0 0.0 0.0	0.0 0.0 0.0 0.0 0.0 0.0	0/0 0/0 0/0 0/0 0/0	2 1 0 1 2	0 0 0 0 0	0 0 0 0 0
11/30 12/7 12/14	at New England DALLAS at Baltimore at Tennessee	1 1 1	1 1 1 1 0	3 4 4 4 1	0 0 2 0 0	2 3 6 4 4	0.0 0.0 0.0 0.0 0.0 0.0	0.0 0.0 0.0 0.0 0.0 0.0	0/0 0/0 0/0 0/0 0/0 0/0 1/12	2 1 0 1 2 2	0 0 0 0 0	0 0 0 0 0 0
11/30 12/7 12/14 12/21 12/28	at New England DALLAS at Baltimore at Tennessee	1 1 1 1	1 1 1 1 0	3 4 4 4 1 2	0 0 2 0 0 0	2 3 6 4 4 1	0.0 0.0 0.0 0.0 0.0 0.0 0.0	0.0 0.0 0.0 0.0 0.0 0.0 0.0	0/0 0/0 0/0 0/0 0/0 0/0 1/12 0/0	2 1 0 1 2 2 0	0 0 0 0 0 0	0 0 0 0 0 0
11/30 12/7 12/14 12/21 12/28 SEASO	at New England DALLAS at Baltimore at Tennessee CLEVELAND	1 1 1 1 1	1 1 1 1 0 0	3 4 4 4 1 2	0 0 2 0 0 0	2 3 6 4 4 1 2 2	0.0 0.0 0.0 0.0 0.0 0.0 0.0	0.0 0.0 0.0 0.0 0.0 0.0 0.0 0.0	0/0 0/0 0/0 0/0 0/0 0/0 1/12 0/0 0/0	2 1 0 1 2 2 0 0	0 0 0 0 0 0 0	0 0 0 0 0 0
11/30 12/7 12/14 12/21 12/28 SEASO	at New England DALLAS at Baltimore at Tennessee CLEVELAND N TOTALS	1 1 1 1 1	1 1 1 1 0 0	3 4 4 4 1 2	0 0 2 0 0 0	2 3 6 4 4 1 2 2	0.0 0.0 0.0 0.0 0.0 0.0 0.0	0.0 0.0 0.0 0.0 0.0 0.0 0.0 0.0	0/0 0/0 0/0 0/0 0/0 0/0 1/12 0/0 0/0	2 1 0 1 2 2 0 0	0 0 0 0 0 0 0	0 0 0 0 0 0
11/30 12/7 12/14 12/21 12/28 SEASO POSTS 1/11 1/18	at New England DALLAS at Baltimore at Tennessee CLEVELAND N TOTALS	1 1 1 1 1 1 16	1 1 1 1 0 0 0 0 4	3 4 4 4 1 2 2 34	0 0 2 0 0 0 0 0 0 4	2 3 6 4 4 1 2 2 38	0.0 0.0 0.0 0.0 0.0 0.0 0.0 0.0 0.0	0.0 0.0 0.0 0.0 0.0 0.0 0.0 0.0 0.0 0.0	0/0 0/0 0/0 0/0 0/0 1/12 0/0 0/0 1/12	2 1 0 1 2 2 0 0 0 0 11	0 0 0 0 0 0 0 0	0 0 0 0 0 0 0 0
11/30 12/7 12/14 12/21 12/28 SEASO POSTS 1/11 1/18 2/1	at New England DALLAS at Baltimore at Tennessee CLEVELAND N TOTALS SEASON SAN DIEGO BALTIMORE vs. Arizona	1 1 1 1 1 1 16	1 1 1 1 0 0 0 4	3 4 4 4 1 2 2 34	0 0 2 0 0 0 0 0 0 4	2 3 6 4 4 1 2 2 38	0.0 0.0 0.0 0.0 0.0 0.0 0.0 0.0	0.0 0.0 0.0 0.0 0.0 0.0 0.0 0.0 0.0 0.0	0/0 0/0 0/0 0/0 0/0 1/12 0/0 0/0 1/12	2 1 0 1 2 2 0 0 0 11	0 0 0 0 0 0 0 0 0	0 0 0 0 0 0 0 0
11/30 12/7 12/14 12/21 12/28 SEASO POSTS 1/11 1/18 2/1	at New England DALLAS at Baltimore at Tennessee CLEVELAND N TOTALS SEASON SAN DIEGO BALTIMORE vs. Arizona EASON TOTALS	1 1 1 1 1 1 16	1 1 1 1 0 0 0 4	3 4 4 4 1 2 2 34	0 0 2 0 0 0 0 0 0 4	2 3 6 4 4 1 2 2 38	0.0 0.0 0.0 0.0 0.0 0.0 0.0 0.0 0.0	0.0 0.0 0.0 0.0 0.0 0.0 0.0 0.0 0.0 0.0	0/0 0/0 0/0 0/0 0/0 1/12 0/0 0/0 1/12	2 1 0 1 2 2 0 0 0 0 11	0 0 0 0 0 0 0 0	0 0 0 0 0 0 0 0
11/30 12/7 12/14 12/21 12/28 SEASO POSTS 1/11 1/18 2/1 POSTSI	at New England DALLAS at Baltimore at Tennessee CLEVELAND N TOTALS EASON SAN DIEGO BALTIMORE vs. Arizona EASON TOTALS EASON TOTALS 2007 GAME-BY	1 1 1 1 1 1 16	1 1 1 1 0 0 0 4	3 4 4 4 1 2 2 34	0 0 2 0 0 0 0 0 4	2 3 6 4 4 1 2 2 38	0.0 0.0 0.0 0.0 0.0 0.0 0.0 0.0	0.0 0.0 0.0 0.0 0.0 0.0 0.0 0.0 0.0 0.0	0/0 0/0 0/0 0/0 0/0 1/12 0/0 0/0 1/12	2 1 0 1 2 2 0 0 0 0 11	0 0 0 0 0 0 0 0 0	0 0 0 0 0 0 0 0 0
11/30 12/7 12/14 12/21 12/28 SEASO POSTS 1/11 1/18 2/1 POSTSI GAY	at New England DALLAS at Baltimore at Tennessee CLEVELAND N TOTALS SEASON SAN DIEGO BALTIMORE VS. Arizona EASON TOTALS ""\$ 2007 GAME-BY Opponent	1 1 1 1 1 1 16	1 1 1 1 0 0 0 4 0 0 0 0	3 4 4 4 1 2 2 34 0 0 1 1	0 0 2 0 0 0 0 0 4	2 3 6 4 4 1 2 2 38	0.0 0.0 0.0 0.0 0.0 0.0 0.0 0.0	0.0 0.0 0.0 0.0 0.0 0.0 0.0 0.0 0.0 0.0	0/0 0/0 0/0 0/0 0/0 0/0 1/12 0/0 1/12 0/0 0/0 0/0 0/0 0/0 Int/Yds	2 1 0 1 2 2 0 0 0 0 11	0 0 0 0 0 0 0 0 0 0	0 0 0 0 0 0 0 0 0
11/30 12/7 12/14 12/21 12/28 SEASO POSTS 1/11 1/18 2/1 POSTSI GAY Date 9/9	at New England DALLAS at Baltimore at Tennessee CLEVELAND N TOTALS SEASON SAN DIEGO BALTIMORE vs. Arizona EASON TOTALS "15 2007 GAME-B" Opponent at Cleveland	1 1 1 1 1 1 16	1 1 1 1 0 0 0 4 0 0 0 0 0 0 0 0 0 0 0 0	3 4 4 4 1 2 2 34 0 0 1 1	0 0 2 0 0 0 0 0 0 0 0 0 0 0	2 3 6 4 4 1 2 2 38	0.0 0.0 0.0 0.0 0.0 0.0 0.0 0.0	0.0 0.0 0.0 0.0 0.0 0.0 0.0 0.0 0.0 0.0	0/0 0/0 0/0 0/0 0/0 0/0 1/12 0/0 0/0 1/12 0/0 0/0 0/0 0/0 0/0 0/0 Int/Yds 0/0	2 1 0 1 2 2 0 0 0 11 0 0 0 0	0 0 0 0 0 0 0 0 0 0 0 0 0	0 0 0 0 0 0 0 0 0 0 0 0 0 0 0 0 0 0 0
11/30 12/7 12/14 12/21 12/28 SEASO POSTS 1/11 1/18 2/1 POSTSI GAY Date 9/9 9/16	at New England DALLAS at Baltimore at Tennessee CLEVELAND N TOTALS EASON SAN DIEGO BALTIMORE vs. Arizona EASON TOTALS "S 2007 GAME-B" Opponent at Cleveland BUFFALO	1 1 1 1 1 1 16 1 1 1 3	1 1 1 0 0 0 4 0 0 0 0 0 0 0 0 0 0 0 0 0	3 4 4 4 1 2 2 34 0 0 1 1	0 0 2 0 0 0 0 0 0 0 0 0 0 0 0 0 0 0 0 0	2 3 6 4 4 1 2 2 38 0 0 1 1	0.0 0.0 0.0 0.0 0.0 0.0 0.0 0.0	0.0 0.0 0.0 0.0 0.0 0.0 0.0 0.0 0.0 0.0	0/0 0/0 0/0 0/0 0/0 0/0 1/12 0/0 0/0 1/12 0/0 0/0 1/12 0/0 0/0 0/0 Int/Yds 0/0 0/0	2 1 0 1 2 2 0 0 0 0 0 0 0 0 0 0 0	0 0 0 0 0 0 0 0 0 0 0 0 0	0 0 0 0 0 0 0 0 0 0 0 0 0 0 0 0 0 0 0
11/30 12/7 12/14 12/21 12/28 SEASO POSTS 1/11 1/18 2/1 POSTSI GAY Date 9/9	at New England DALLAS at Baltimore at Tennessee CLEVELAND N TOTALS SEASON SAN DIEGO BALTIMORE vs. Arizona EASON TOTALS "15 2007 GAME-B" Opponent at Cleveland	1 1 1 1 1 1 16	1 1 1 1 0 0 0 4 0 0 0 0 0 0 0 0 0 0 0 0	3 4 4 4 1 2 2 34 0 0 1 1	0 0 2 0 0 0 0 0 0 0 0 0 0 0	2 3 6 4 4 1 2 2 38	0.0 0.0 0.0 0.0 0.0 0.0 0.0 0.0	0.0 0.0 0.0 0.0 0.0 0.0 0.0 0.0 0.0 0.0	0/0 0/0 0/0 0/0 0/0 0/0 1/12 0/0 0/0 1/12 0/0 0/0 0/0 0/0 0/0 0/0 Int/Yds 0/0	2 1 0 1 2 2 0 0 0 11 0 0 0 0	0 0 0 0 0 0 0 0 0 0 0 0 0	0 0 0 0 0 0 0 0 0 0 0 0 0 0 0 0 0 0 0
11/30 12/7 12/14 12/21 12/28 SEASO POSTS 1/11 1/18 2/1 POSTSI GAY Date 9/9 9/16 9/23	at New England DALLAS at Baltimore at Tennessee CLEVELAND N TOTALS SEASON SAN DIEGO BALTIMORE vs. Arizona EASON TOTALS "1"5 2007 GAME-B) Opponent at Cleveland BUFFALO SAN FRANCISCO	1 1 1 1 1 1 1 16 1 1 3 7-GAMES	1 1 1 1 0 0 0 4 0 0 0 0 0 0 STATISTIC	3 4 4 4 1 2 2 34 0 0 1 1 1 8	0 0 2 0 0 0 0 0 4	2 3 6 4 4 1 2 2 38 0 0 1 1	0.0 0.0 0.0 0.0 0.0 0.0 0.0 0.0	0.0 0.0 0.0 0.0 0.0 0.0 0.0 0.0 0.0 0.0	0/0 0/0 0/0 0/0 0/0 0/0 1/12 0/0 0/0 1/12 0/0 0/0 1/12 0/0 0/0 0/0 0/0 0/0 0/0 0/0 0/0	2 1 0 1 2 2 0 0 0 11 0 0 0 0 0 0 0 0 0 0	0 0 0 0 0 0 0 0 0 0 0 0 0 0	0 0 0 0 0 0 0 0 0 0 0 0 0 0 0 0 0 0 0

WILLIAM GAY =

Date	Opponent	GP	GS	T	AT	TOT	Sacks	Yds	Int/Yds	PD	FF	FR
10/28	at Cincinnati	1	0	0	0	0	0.0	0.0	0/0	0	0	0
11/5	BALTIMORE	1	0	0	0	0	0.0	0.0	0/0	1	0	0
11/11	CLEVELAND	1	0	0	0	0	0.0	0.0	0/0	0	0	0
11/18	at N.Y. Jets	1	0	0	0	0	0.0	0.0	0/0	0	0	0
11/26	MIAMI	1	0	0	0	0	0.0	0.0	0/0	0	0	0
12/2	CINCINNATI	1	0	0	0	0	0.0	0.0	0/0	0	0	0
12/9	at New England	1	0	1	0	1	0.0	0.0	0/0	0	0	0
12/16	JACKSONVILLE	1	0	0	0	0	0.0	0.0	0/0	0	0	0
12/20	at St. Louis	1	0	0	0	0	0.0	0.0	0/0	0	0	0
12/30	at Baltimore	1	0	0	2	2	0.0	0.0	0/0	0	0	0
SEASO	N TOTALS	16	0	3	2	5	0.0	0.0	0/0	2	0	1
POSTS	EASON											
1/5	JACKSONVILLE	1	0	0	0	0	0.0	0.0	0/0	0	0	0
POSTSE	ASON TOTALS	1	0	0	0	0	0.0	0.0	0/0	0	0	0

GAY	" S career to	TALS										
REGU	LAR SEASON											
Year	Team	GP	GS	T	AT	TOT	Sacks	Yds	Int/Yds	PD	FF	FR
2007	Pittsburgh	16	0	3	2	5	0.0	0.0	0/0	2	0	1
2008	Pittsburgh	16	4	34	4	38	0.0	0.0	1/12	11	0	0
2009	Pittsburgh	16	14	91	0	91	1.0	5.0	0/0	16	1	0
2010	Pittsburgh	16	4	38	8	46	2.0	15.0	0/0	15	1	0
2011	Pittsburgh	16	15	45	11	56	0.0	0.0	2/12	13	0	1
2012	Arizona	16	15	45	15	60	1.0	9.0	2/7	8	3	1
2013	Pittsburgh	16	11	63	4	67	1.0	8.0	1/21t	9	2	0
2014	Pittsburgh	16	13	56	9	65	0.0	0.0	3/113	16	0	0
2015	Pittsburgh	16	16	46	12	58	1.0	1.0	2/30	7	0	0
NFL TO	ITALS	144	92	421	65	486	6.0	38.0	11/195	97	7	3
STEEL	ERS TOTALS	128	77	376	50	426	5.0	29.0	9/188	89	4	2

Career Special Teams Tackles (44): 11 in '07, 9 in '08, 5 in '09, 13 in '10, 1 in '11 and 5 in '14.

Additional Statistics: Has five career pick-sixes: a 23-yarder 12/13/15 at Cincinnati, a 52-yarder 12/14/14 at Atlanta, a 28-yarder 11/17/14 at Tennessee, a 33-yarder 10/26/14 vs. Indianapolis, and a 21-yarder 11/24/13 at Cleveland...blocked a punt 11/8/10 at Cincinnati.

REGULAR-SEASON SINGLE-GAME HIGHS:

Total Tackles: 12, at Baltimore, 11/29/09; Solo Tackles: 12, at Baltimore, 11/29/09; Sacks: 1.0, six times, last at Seattle, 11/29/15; Sack Yards: 9.0, at NY. Jets, 12/2/12; Interceptions: 1, 11 times, last at Cincinnati, 12/13/15; Interception Yards: 52t, at Atlanta, 12/14/14; Passes Defensed: 4, twice, last time vs. Tampa Bay, 9/28/14; Forced Fumbles: 1, seven times, last at Cleveland, 11/24/13; Fumble Recoveries: 1, three times, last vs. Buffalo, 10/14/12.

POSTSEASON

Year	Team	GP	GS	T	ΑT	TOT	Sacks	Yds	Int/Yds	PD	FF	FR
2007	Pittsburgh	1	0	0	0	0	0.0	0.0	0/0	0	0	0
2008	Pittsburgh	3	0	1	0	1	0.0	0.0	0/0	0	0	0
2010	Pittsburgh	3	2	6	1	7	0.0	0.0	0/0	3	0	1
2011	Pittsburgh	1	1	3	2	5	0.0	0.0	0/0	0	0	0
2014	Pittsburgh	1	1	2	0	2	0.0	0.0	0/0	1	0	0
2015	Pittsburgh	2	2	11	2	13	0.0	0.0	0/0	1	0	0
NFL TO	ITALS	11	6	23	5	28	0.0	0.0	0/0	5	0	1

Postseason Special Teams Tackles (1): 1 in '08.

Additional Statistics: Recovered a fumble and returned it for a touchdown in the AFC Championship Game on 1/23/11 vs. the N.Y. Jets... recovered a fumble on special teams in the AFC Divisional Playoff 1/11/09 vs. San Diego.



MARCUS GILBERT OT

HEIGHT: 6-6 WEIGHT: 330 COLLEGE: Florida BORN: Feb. 15, 1988 BIRTHPLACE: Fort Lauderdale, Fla. HOWACQUIRED: D2 – '11 (#63)
NFLEXPERIENCE: 6th year

pro (63-62/4-4): Signed a new six-year contract with the Steelers on August 19, 2014...placed on the Steelers' Reserve/Injured List on November 26, 2012, due to an ankle injury...recipient of the Joe Greene Great Performance Award in 2011, given annually to the Steelers' top rookie...originally drafted by the Steelers in the second round (63rd overall) of the 2011 NFL Draft.

(16-16/2-2): Started at RT for all 16 regularseason games for the second time in his career...was part of an offensive line that helped block for the Steelers' offense to produce at least 450 net yards in four straight regular-season games, tying an NFL record...was part of an offensive line that allowed zero sacks in two games during the regular season (9/20 vs. San Francisco and 12/6 vs. Indianapolis)... also started both postseason contests at RT.

9/10 at New England: Started his fourth straight season-opening game at RT...was part of an offensive line that helped block for the Steelers to have a 300-yard passer, 100-yard rusher and 100-yard receiver.

11/8 vs. Oakland: Blocked for an offense that totaled a season-high 597 yards.

(12-12/1-1): Started at RT for 12 regularseason games...inactive due to a concussion

season games...inactive due to a concussion 10/26 vs. Indianapolis after leaving the 10/20 contest vs. Houston with a concussion...inactive due to an ankle injury 11/30 vs. New Orleans, 12/7 at Cincinnati and 12/14 at Atlanta...was part of an offensive line that helped block for the offense to set numerous single-season team records, including total points (436), total yards (6,577) and total first downs (379) during the regular season...started the lone postseason contest at RT but left the game late in the fourth quarter due to an ankle injury and did not return.

9/21 at Carolina: Was part of an offensive line that helped block for Steelers' rushers to gain 264 yards on the ground.

11/2 vs. Baltimore: Was part of an offensive line that helped block for QB Ben Roethlisberger to throw six

touchdowns and to total an NFL record 12 touchdown passes in back-to-back games.

11/17 at Tennessee: Was part of an offensive line that helped pave the way for RB Le'Veon Bell to record the fourth-highest single game rushing total in team history (204 yards).

[16-16]: Started at RT in all 16 games, the only Steelers' offensive lineman to start all 16 games during the regular season...helped block for Roethlisberger to throw for 4,261 yards with 28 touchdowns...was part of an offensive line that did not allow a sack in two games [11/24 at Cleveland and 11/28 at Baltimore].

(5-5): Started the first five games of the season at RT...injured his right ankle in the second quarter and did not return to the game 10/11 at Tennessee, and he was inactive for the next six games due to an injured right ankle...placed on the Steelers' Reserve/Injured List due to a right ankle injury on November 26.

[14-13/1-1]: Played in 14 games, making 13 starts as a rookie at RT...inactive due to a shoulder injury 10/16 vs. Jacksonville after injuring his shoulder in the second quarter 10/9 vs. Tennessee... dressed but did not see action 9/11 at Baltimore... became the Steelers' first rookie to start at tackle [9/18 vs. Seattle] since Willie Colon in 2006...helped block for a Steelers' offense to gain 372.3 total net yards per game and for QB Ben Roethlisberger to throw for 4,077 yards during the regular season...made his postseason debut, starting at RT in the AFC Wild Card Game 1/8 at Denver.

COLLEGE

Saw action in 53 games with 27 starts at Florida (2006-2010)...recorded 142

knockdowns and 22 touchdown-resulting blocks during that span...named second-team All-SEC by The NFL Draft Report and earned third-team All-SEC honors from Phil Steele in 2010...was a member of two National Championship teams (2006 and 2008)...majored in family, youth and community science.

MARCUS GILBERT

PERSONAL

Attended St. Thomas Aquinas High School (Ft. Lauderdale, Fla.)...played guard and tackle on the offensive line during his prep career, as well as doubling on the defensive line... added Class 5A All-District XVI honors and was selected to participate in the 2006 Cali-Florida Bowl...also a member of the varsity basketball team and competed in the shot put and discus throws for the track and field squad...son of Katrina and Jeffrey Gilbert...father recently retired from the Secret Service...when the Florida Gators visited the White House to celebrate their second national championship in four years in April of 2009, Gilbert received special recognition by President Barack Obama during the ceremony because

shield the past three Presidents from harm...Full name: Marcus Christopher Gilbert.

GILI	B ert's career totals		
Year	Team	GP	GS
2011	Pittsburgh	14	13
2012	Pittsburgh	5	5
2013	Pittsburgh	16	16
2014	Pittsburgh	12	12
2015	Pittsburgh	16	16
NFL TO	TALS	63	62

GILBERT'S CAREER POSTSEASON TOTALS										
Year	Team	GP	GS							
2011	Pittsburgh	1	1							
2014	Pittsburgh	1	1							
2015	Pittsburgh	2	2							
NFL TO	TALS	4	4							



his father, Jeff, was a Secret Service agent who helped

ROBERT GOLDEN S

HEIGHT: 5-11 WEIGHT: 202 **COLLEGE:** Arizona

BORN: September 13, 1990

BIRTHPLACE: Fresno, Calif. HOWACQUIRED: RFA - '12 NFL EXPERIENCE: 5th year

[63-3/3-0]: Signed a three-year contract with PRO the Steelers on March 7, 2016...signed his one-year restricted free agent tender with the Steelers on April 29, 2015...originally signed with the Steelers as an undrafted rookie free agent on April 28, 2012.

[16-3/2-0]: Named a special teams captain 2015 for the second consecutive season... appeared in all 16 regular-season games with a careerhigh three starts...totaled single-season career-highs in tackles (36) and pass breakups (4)...recorded four special teams tackles during the regular season (one, 10/1 vs. Baltimore, 11/29 at Seattle, 12/27 at Baltimore and 1/3 at Cleveland)...saw action in both playoff games.

10/18 vs. Arizona: Made his first career start at safety in place of Will Allen...totaled a career-high eight tackles.

12/13 at Cincinnati: Picked off OB A.J. McCarron in the fourth guarter...marked the first interception of his career.

[16-0/1-0]: Named a special teams captain... 2014 saw action on special teams in all 16 games during the regular season, recording 10 special teams tackles during the regular season (three, 11/9 at N.Y.

Jets, two, 10/26 vs. Indianapolis, and one, 9/21 at Carolina, 9/28 vs. Tampa Bay, 10/20 vs. Houston, 11/2 vs. Baltimore and 12/28 vs. Cincinnati)...made his postseason debut in the AFC Wild Card Game vs. Baltimore.

9/7 vs. Cleveland: Attempted and completed his first career pass, a 25-yarder to CB Antwon Blake on a fake punt in the fourth quarter.

9/21 at Carolina: Recovered a fumble that was forced by S Shamarko Thomas in the end zone on special teams for a touchdown.

[16-0]: Played in all 16 games...registered 14 special teams tackles (totaled a careerhigh three special teams tackles 11/10 vs. Buffalo and 12/8 vs. Miami, two, 9/8 vs. Tennessee and 10/13 at N.Y. Jets, and one, 9/22 vs. Chicago, 10/27 at Oakland, 11/28 at Baltimore and 12/29 vs. Cleveland)...forced his first career fumble on special teams on 10/27 at Oakland.

(15-0): Appeared in 15 games as a rookie... recorded three special teams tackles (one, 10/11 at Tennessee, 11/2 vs. Kansas City and 12/30 vs. Cleveland).

ROBERT GOLDEN

12/16 at Dallas: Saw action in the secondary for the first time in his career...recorded the first two tackles and first pass defensed of his career.

COLLEGE
Saw action in 51 games with 38 starts at Arizona (2008-11)...finished with 173 tackles, 9.0 TFLs, seven interceptions, 31 pass breakups, five forced fumbles and two fumble recoveries...

majored in sociology.

PERSONAL
Attended Edison High School (Fresno, Calif.)...was a second-team all-state selection by CalHiSports and a first-team All-Valley selection...selected as a first-team All-State Division II by MaxPreps...was a U.S. Army All-American game participant...helped Edison to a 10-1-1 record and the state semifinals as a senior...totaled 61 tackles and four interceptions as a senior...son of Danny and Rolinda Golden...Full Name: Robert Daishaun Golden.

		IL DI U	AME STAT	ISTICS								
Date	Opponent	GP	GS	T	AT	TOT	Sacks	Yds	Int/Yds	PD	FF	FF
9/10	at New England	1	0	1	1	2	0.0	0.0	0/0	0	0	(
9/20	SAN FRANCISCO	1	0	0	0	0	0.0	0.0	0/0	0	0	(
9/27	at St. Louis	1	0	0	0	0	0.0	0.0	0/0	0	0	(
10/1	BALTIMORE	1	0	1	0	1	0.0	0.0	0/0	0	0	C
10/12	at San Diego	1	0	3	1	4	0.0	0.0	0/0	1	0	C
10/18		1	1	7	1	8	0.0	0.0	0/0	1	0	(
	at Kansas City	1	1	4	0	4	0.0	0.0	0/0	0	0	C
11/1	CINCINNATI	1	1	4	1	5	0.0	0.0	0/0	0	0	C
11/8	OAKLAND	1	0	2	0	2	0.0	0.0	0/0	0	0	C
11/15	CLEVELAND	1	0	0	0	0	0.0	0.0	0/0	0	0	0
11/29	at Seattle	1	0	0	0	0	0.0	0.0	0/0	0	0	0
12/6	INDIANAPOLIS	1	0	0	0	0	0.0	0.0	0/0	0	0	C
12/13	at Cincinnati	1	0	1	1	2	0.0	0.0	1/27	1	0	C
12/20	DENVER	1	0	1	0	1	0.0	0.0	0/0	1	0	C
12/27	at Baltimore	1	0	3	4	7	0.0	0.0	0/0	0	0	C
1/3	at Cleveland	1	0	0	0	0	0.0	0.0	0/0	0	0	C
SEASO	N TOTALS	16	3	27	9	36	0.0	0.0	1/27	4	0	(
POSTS	EASON											
1/9	at Cincinnati	1	0	0	0	0	0.0	0.0	0/0	1	0	
1/17	at Denver	1	0	1	0	1	0.0	0.0	0/0	0	0	0
	EASON TOTALS	2	0	1	0	1	0.0	0.0	0/0	1	0	0
	DENIE COLLON											
ijIJ	UEN 3 ZUI4 GAN	IE-BY-G	AME STAT	ISTICS								
	DEN'S 2014 GAN Opponent	GP	AMESTAT GS	ISTICS T	AT	тот	Sacks	Yds	Int/Yds	PD	FF	FR
Date					AT 0	TOT 0	Sacks 0.0	Yds 0.0	Int/Yds 0/0	PD 0	FF 0	FR
Date 9/7 9/11	Opponent	GP	GS	T								
Date 9/7	Opponent CLEVELAND	GP 1	GS 0	T 0	0	0	0.0	0.0	0/0	0	0	0
Date 9/7 9/11	Opponent CLEVELAND at Baltimore	GP 1 1	GS 0 0	T 0 0	0	0	0.0	0.0	0/0 0/0	0	0	0
Date 9/7 9/11 9/21 9/28	Opponent CLEVELAND at Baltimore at Carolina	GP 1 1	GS 0 0 0	T 0 0	0 0	0 0	0.0 0.0 0.0	0.0 0.0 0.0	0/0 0/0 0/0	0 0 0	0 0 0	C
Date 9/7 9/11 9/21 9/28 10/5	Opponent CLEVELAND at Baltimore at Carolina TAMPA BAY	GP 1 1 1	GS 0 0 0 0 0	T 0 0 0	0 0 0	0 0 0 0	0.0 0.0 0.0 0.0	0.0 0.0 0.0 0.0	0/0 0/0 0/0 0/0 0/0	0 0 0 0	0 0 0 0	0
Date 9/7 9/11 9/21 9/28 10/5 10/12	Opponent CLEVELAND at Baltimore at Carolina TAMPA BAY at Jacksonville at Cleveland	GP 1 1 1 1	GS 0 0 0 0 0 0 0 0 0 0 0 0 0 0 0 0 0 0 0	T 0 0 0 0	0 0 0 0	0 0 0 0	0.0 0.0 0.0 0.0 0.0	0.0 0.0 0.0 0.0 0.0	0/0 0/0 0/0 0/0 0/0	0 0 0 0	0 0 0 0	
Date 9/7 9/11 9/21 9/28 10/5 10/12	Opponent CLEVELAND at Baltimore at Carolina TAMPA BAY at Jacksonville at Cleveland	GP 1 1 1 1 1	GS 0 0 0 0 0 0 0 0 0 0 0 0 0 0 0 0 0 0 0	T 0 0 0 0 0 0 0 0	0 0 0 0 0 0	0 0 0 0 0	0.0 0.0 0.0 0.0 0.0 0.0	0.0 0.0 0.0 0.0 0.0 0.0	0/0 0/0 0/0 0/0 0/0 0/0 0/0	0 0 0 0 0	0 0 0 0 0	0 0 0
Date 9/7 9/11 9/21 9/28 10/5 10/12	Opponent CLEVELAND at Baltimore at Carolina TAMPA BAY at Jacksonville at Cleveland HOUSTON	GP 1 1 1 1 1 1	GS 0 0 0 0 0 0 0 0 0 0 0 0 0 0 0 0 0 0 0	T 0 0 0 0 0 0 0 0 0 0 0	0 0 0 0 0 0 0	0 0 0 0 0	0.0 0.0 0.0 0.0 0.0 0.0 0.0	0.0 0.0 0.0 0.0 0.0 0.0 0.0	0/0 0/0 0/0 0/0 0/0 0/0 0/0	0 0 0 0 0	0 0 0 0 0	
Date 9/7 9/11 9/21 9/28 10/5 10/12 10/20 10/26 11/2	Opponent CLEVELAND at Baltimore at Carolina TAMPA BAY at Jacksonville at Cleveland HOUSTON INDIANAPOLIS	GP 1 1 1 1 1 1 1 1	GS 0 0 0 0 0 0 0 0 0 0 0 0 0 0 0 0 0 0 0	T 0 0 0 0 0 0 0 0 0 0 0 0 0 0 0	0 0 0 0 0 0	0 0 0 0 0 0	0.0 0.0 0.0 0.0 0.0 0.0 0.0	0.0 0.0 0.0 0.0 0.0 0.0 0.0 0.0	0/0 0/0 0/0 0/0 0/0 0/0 0/0 0/0	0 0 0 0 0 0	0 0 0 0 0 0	
Date 9/7 9/11 9/21 9/28 10/5 10/12 10/20 10/26 11/2 11/9	Opponent CLEVELAND at Baltimore at Carolina TAMPA BAY at Jacksonville at Cleveland HOUSTON INDIANAPOLIS BALTIMORE at N.Y. Jets	GP 1 1 1 1 1 1 1 1 1 1 1 1 1 1 1 1 1 1 1	GS 0 0 0 0 0 0 0	T 0 0 0 0 0 0 0 0 0 0 0 0 0 0 0 0 0 0 0	0 0 0 0 0 0 0 0 0 0 0 0 0 0	0 0 0 0 0 0 0	0.0 0.0 0.0 0.0 0.0 0.0 0.0 0.0 0.0	0.0 0.0 0.0 0.0 0.0 0.0 0.0 0.0	0/0 0/0 0/0 0/0 0/0 0/0 0/0 0/0 0/0	0 0 0 0 0 0 0	0 0 0 0 0 0	0
Date 9/7 9/11 9/21 9/28 10/5 10/12 10/20 10/26 11/2 11/9 11/17	Opponent CLEVELAND at Baltimore at Carolina TAMPA BAY at Jacksonville at Cleveland HOUSTON INDIANAPOLIS BALTIMORE at N.Y. Jets at Tennessee	GP 1 1 1 1 1 1 1 1 1 1 1 1 1 1 1 1 1 1 1	GS 0 0 0 0 0 0 0 0 0 0 0 0 0 0 0 0 0 0 0	T 0 0 0 0 0 0 0 0 0 0 0 0 0 0 0 0 0 0 0	0 0 0 0 0 0 0	0 0 0 0 0 0 0	0.0 0.0 0.0 0.0 0.0 0.0 0.0 0.0 0.0	0.0 0.0 0.0 0.0 0.0 0.0 0.0 0.0 0.0	0/0 0/0 0/0 0/0 0/0 0/0 0/0 0/0 0/0 0/0	0 0 0 0 0 0 0	0 0 0 0 0 0 0	
Date 9/7 9/11 9/21 9/28 10/5 10/12 10/20 10/26 11/2 11/9 11/17 11/30	Opponent CLEVELAND at Baltimore at Carolina TAMPA BAY at Jacksonville at Cleveland HOUSTON INDIANAPOLIS BALTIMORE at N.Y. Jets at Tennessee	GP 1 1 1 1 1 1 1 1 1 1 1 1 1 1 1 1 1 1 1	6S 0 0 0 0 0 0 0 0	T 0 0 0 0 0 0 0 0 0 0 0 0 0 0 0 0 0 0 0	0 0 0 0 0 0 0 0 0 0 0 0 0 0 0 0 0 0 0 0	0 0 0 0 0 0 0 0	0.0 0.0 0.0 0.0 0.0 0.0 0.0 0.0 0.0 0.0	0.0 0.0 0.0 0.0 0.0 0.0 0.0 0.0 0.0 0.0	0/0 0/0 0/0 0/0 0/0 0/0 0/0 0/0 0/0 0/0	0 0 0 0 0 0 0	0 0 0 0 0 0 0	
Date 9/7 9/11 9/21 9/28 10/5 10/12 10/20 11/2 11/9 11/17 11/30 12/7	Opponent CLEVELAND at Baltimore at Carolina TAMPA BAY at Jacksonville at Cleveland HOUSTON INDIANAPOLIS BALTIMORE at NY. Jets at Tennessee NEW ORLEANS at Cincinnati	GP 1 1 1 1 1 1 1 1 1 1 1 1 1 1 1 1 1 1 1	GS 0 0 0 0 0 0 0 0 0 0 0 0 0 0 0 0 0 0 0	T 0 0 0 0 0 0 0 0 0 0 0 0 0 0 0 0 0 0 0	0 0 0 0 0 0 0 0 0 0 0 0 0 0 0 0 0 0 0 0	0 0 0 0 0 0 0 0 0	0.0 0.0 0.0 0.0 0.0 0.0 0.0 0.0	0.0 0.0 0.0 0.0 0.0 0.0 0.0 0.0	0/0 0/0 0/0 0/0 0/0 0/0 0/0 0/0 0/0 0/0	0 0 0 0 0 0 0	0 0 0 0 0 0 0 0	
Date 9/7 9/11 9/21 9/28 10/5 10/20 10/26 11/2 11/9 11/17 11/30 12/7	Opponent CLEVELAND at Baltimore at Carolina TAMPA BAY at Jacksonville at Cleveland HOUSTON INDIANAPOLIS BALTIMORE at N.Y. Jets at Tennessee NEW ORLEANS at Cincinnati at Atlanta	GP 1 1 1 1 1 1 1 1 1 1 1 1 1 1 1 1 1 1 1	GS 0 0 0 0 0 0 0 0 0 0 0 0 0 0 0 0 0 0 0	T 0 0 0 0 0 0 0 0 0 0 0 0 0 0 0 0 0 0 0	0 0 0 0 0 0 0 0 0 0 0 0 0 0 0 0 0 0 0 0	0 0 0 0 0 0 0 0 0 0	0.0 0.0 0.0 0.0 0.0 0.0 0.0 0.0	0.0 0.0 0.0 0.0 0.0 0.0 0.0 0.0 0.0 0.0	0/0 0/0 0/0 0/0 0/0 0/0 0/0 0/0 0/0 0/0	0 0 0 0 0 0 0 0 0 0 0 0 0 0 0 0 0 0 0 0	0 0 0 0 0 0 0 0 0 0 0 0 0 0 0 0 0 0 0 0	
Date 9/7 9/11 9/21 9/28 10/5 10/20 10/26 11/2 11/9 11/17 11/30 12/7 12/14 12/21	Opponent CLEVELAND at Baltimore at Carolina TAMPA BAY at Jacksonville at Cleveland HOUSTON INDIANAPOLIS BALTIMORE at N.Y. Jets at Tennessee NEW ORLEANS at Cincinnati at Atlanta	GP 1 1 1 1 1 1 1 1 1 1 1 1 1 1 1 1 1 1 1	GS 0 0 0 0 0 0 0 0 0 0 0 0 0 0 0 0 0 0 0	T 0 0 0 0 0 0 0 0 0 0 0 0 0 0 0 0 0 0 0	0 0 0 0 0 0 0 0 0 0 0 0 0 0 0 0 0 0 0 0	0 0 0 0 0 0 0 0 0	0.0 0.0 0.0 0.0 0.0 0.0 0.0 0.0	0.0 0.0 0.0 0.0 0.0 0.0 0.0 0.0	0/0 0/0 0/0 0/0 0/0 0/0 0/0 0/0 0/0 0/0	0 0 0 0 0 0 0 0 0 0 0 0 0 0 0 0 0 0 0 0	0 0 0 0 0 0 0 0	

ROBERT GOLDEN =

Date	Opponent	GP	GS	T	AT	TOT	Sacks	Yds	Int/Yds	PD	FF	FR
9/8	TENNESSEE	1	0	0	0	0	0.0	0.0	0/0	0	0	0
9/16	at Cincinnati	1	0	1	0	1	0.0	0.0	0/0	0	0	0
9/22	CHICAGO	1	0	1	0	1	0.0	0.0	0/0	0	0	0
9/29	vs. Minnesota	1	0	0	0	0	0.0	0.0	0/0	0	0	0
10/13	at N.Y. Jets	1	0	0	0	0	0.0	0.0	0/0	0	0	0
10/20	BALTIMORE	1	0	0	0	0	0.0	0.0	0/0	0	0	0
10/27	at Oakland	1	0	0	0	0	0.0	0.0	0/0	0	0	0
11/3	at New England	1	0	0	0	0	0.0	0.0	0/0	0	0	0
11/10	BUFFALO	1	0	0	0	0	0.0	0.0	0/0	0	0	0
11/17	DETROIT	1	0	0	0	0	0.0	0.0	0/0	0	0	0
11/24	at Cleveland	1	0	0	0	0	0.0	0.0	0/0	0	0	0
11/28	at Baltimore	1	0	0	0	0	0.0	0.0	0/0	0	0	0
12/8	MIAMI	1	0	0	0	0	0.0	0.0	0/0	0	0	0
12/15	CINCINNATI	1	0	0	0	0	0.0	0.0	0/0	0	0	0
12/22	at Green Bay	1	0	0	0	0	0.0	0.0	0/0	0	0	0
12/29	Cleveland	1	0	0	0	0	0.0	0.0	0/0	0	0	0
SEASOI	N TOTALS	16	0	2	0	2	0.0	0.0	0/0	0	0	0

GOL	DEN'S 2012 GAI	ME-BY-G	AME STATI	STICS								
Date	Opponent	GP	GS	T	AT	TOT	Sacks	Yds	Int/Yds	PD	FF	FR
9/9	at Denver	1	0	0	0	0	0.0	0.0	0/0	0	0	0
9/16	N.Y. JETS	1	0	0	0	0	0.0	0.0	0/0	0	0	0
9/23	at Oakland	1	0	0	0	0	0.0	0.0	0/0	0	0	0
10/7	PHILADELPHIA						INACTIVE					
10/11	at Tennessee	1	0	0	0	0	0.0	0.0	0/0	0	0	0
10/21	at Cincinnati	1	0	0	0	0	0.0	0.0	0/0	0	0	0
10/28	WASHINGTON	1	0	0	0	0	0.0	0.0	0/0	0	0	0
11/4	at N.Y. Giants	1	0	0	0	0	0.0	0.0	0/0	0	0	0
11/12	KANSAS CITY	1	0	0	0	0	0.0	0.0	0/0	0	0	0
11/18	BALTIMORE	1	0	0	0	0	0.0	0.0	0/0	0	0	0
11/25	at Cleveland	1	0	0	0	0	0.0	0.0	0/0	0	0	0
12/2	at Baltimore	1	0	0	0	0	0.0	0.0	0/0	0	0	0
12/9	SAN DIEGO	1	0	0	0	0	0.0	0.0	0/0	0	0	0
12/16	at Dallas	1	0	2	0	2	0.0	0.0	0/0	1	0	0
12/23	Cincinnati	1	0	0	0	0	0.0	0.0	0/0	0	0	0
12/30	Cleveland	1	0	1	1	2	0.0	0.0	0/0	0	0	0
SEASON	N TOTALS	15	0	3	1	4	0.0	0.0	0/0	1	0	0

GOL	.DEN'S CAREE	RTOTALS										
REGU	LAR SEASON											
Year	Team	GP	GS	T	AT	TOT	Sacks	Yds	Int/Yds	PD	FF	FR
2012	Pittsburgh	15	0	3	1	4	0.0	0.0	0/0	1	0	0
2013	Pittsburgh	16	0	2	0	2	0.0	0.0	0/0	0	0	0
2014	Pittsburgh	16	0	0	0	0	0.0	0.0	0/0	0	0	0
2015	Pittsburgh	16	3	27	9	36	0.0	0.0	1/27	4	0	0
NFL TO	TALS	63	3	32	10	42	0.0	0.0	1/27	5	0	0

Special Teams Tackles (31): 3 in '12, 14 in '13, 10 in '14 and 4 in '15.

Additional Statistics: Recovered a fumble in the end zone for a touchdown on special teams on 9/21/14 at Carolina...attempted and completed his first career pass, a 25-yarder to CB Antwon Blake on a fake punt 9/7/14 vs. Cleveland...recorded his first career forced fumble on special teams on 10/27/13 at 0akland.

Year	Team	GP	GS	Т	AT	TOT	Sacks	Yds	Int/Yds	PD	FF	FR
2014	Pittsburgh	1	0	0	0	0	0.0	0.0	0/0	0	0	0
2015	Pittsburgh	2	0	1	0	1	0.0	0.0	0/0	1	0	0
NFL TO	ITALS	3	0	1	0	1	0.0	0.0	0/0	1	0	0



SENQUEZ GOLSON CB

HEIGHT: 5-9 WEIGHT: 176 COLLEGE: Mississippi BORN: July 7, 1993 BIRTHPLACE: Pascagoula, Miss. HOWACQUIRED: D2 – '15 (#56) NFLEXPERIENCE: 2nd year

(0-0/0-0): Placed on the Steelers' Reserve/ Injured List due to a shoulder injury on August 31, 2015...originally drafted by the Steelers in the second round (56th overall) of the 2015 NFL Draft.

(0-0/0-0): Missed the entire 2015 season on the team's Reserve/Injured List due to a shoulder injury.

COLLEGE

Started 33-of-49 games at Mississippi [2011-14]...recorded 136 tackles and

16 interceptions...his 16 interceptions were tops among NCAA active leaders and were tied for third-most in school history at the time he left the school...in 2014, led the SEC and ranked second nationally with 10 interceptions, tying Bobby Wilson's school record set in 1949...was a unanimous first-team All-American,

the school's first consensus and unanimous first-team All-American since Michael Oher in 2008, and named All-SEC first team in 2014...majored in criminal justice.

PERSONAL

Attended Pascagoula High School (Pascagoula, Miss.)...participated in

the Offense Defense All-American Game...named to The Clarion-Ledger's Top-25 recruits list and the Dandy Dozen squad...a second-team Class 6A All-State pick by the Mississippi Association of Coaches as a senior...a PrepStar All-Region selection...recorded three interceptions and scored five touchdowns as a senior...also named to The Clarion-Ledger's Baseball Dandy Dozen... selected in the eighth round of the 2011 MLB Draft by the Boston Red Sox with the 262nd overall pick as a center fielder...son of Anthony and Tarsha Golson...Full name: Senguez Daquinn Golson.



BRUCE GRADKOWSKI OB

HEIGHT: 6-1 WEIGHT: 217 COLLEGE: Toledo BORN: Jan. 27, 1983 BIRTHPLACE: Pittsburgh, Pa.
HOWACQUIRED: UFA – '13
(from Cincinnati)
NFLEXPERIENCE: 11th year

(37-20/1-0): Signed a one-year contract with PRO the Steelers on May 2, 2016...placed on the Steelers' Reserve/Injured List due to a finger injury on August 25, 2015...signed a three-year contract with the Steelers as an unrestricted free agent (from Cincinnati) on March 13, 2013...signed a two-year contract with the Bengals as an unrestricted free agent (from Oakland) on July 3, 2011...placed on the Raiders' Reserve/Injured List on December 2, 2010 due to a shoulder injury...re-signed a one-year contract with the Raiders on March 15, 2010 ... acquired by the Raiders off waivers (from Cleveland) on February 11, 2009... released by the Browns on February 9, 2009...signed with the Browns on December 2, 2008...released by the St. Louis Rams on August 30, 2008...acquired by

the Rams off waivers (from Tampa Bay) on June 5, 2008...released by the Buccaneers on May 30, 2008... originally drafted by the Buccaneers in the sixth round [194th overall] of the 2006 NFL Draft.

[0-0/0-0] (PIT): Missed the entire 2015 season on the Steelers' Reserve/Injured List due to a finger injury.

(1-0/1-0) [PIT]: Served as the backup quarterback in all 16 games regular-season games and the lone postseason contest...saw action in one game during the regular season...made his postseason debut filling in for injured 0B Ben Roethlisberger (1/3/15 vs. Baltimore).

BRUCE GRADKOWSKI

9/21 at Carolina: Saw action in his first career game as a Steeler in relief of Roethlisberger.

AFC Wild Card Game 1/3 vs. Baltimore: Made his postseason debut when Roethlisberger missed a few snaps due to a neck injury.

(0-0) (PIT): Served as the backup quarterback for all 16 games...dressed but did not see action.

(2-0/0-0) (CIN): Served as the backup 2012 quarterback for the entire regular season and the lone postseason contest...saw action in two games during the regular season...completed 5-of-11 passes for 65 yards, with a long of 44 yards.

2011

injury.

(2-0/0-0) (CIN): Served as the backup quarterback for the entire season and the lone postseason contest...saw action in two games during the regular season...completed 8-of-18 passes for 109 yards with one touchdown and one interception.

9/11 at Cleveland: Played the entire second half in place of injured QB Andy Dalton...led two fourth quarter touchdown drives, and threw the game-winning 41-yard touchdown pass to WR A.J. Green...finished the game 5-of-12 for 92 yards with one touchdown.

(6-4) (OAK): Saw action in six games with four starts...missed a total of nine games due to a shoulder injury...placed on the Raiders' Reserve/Injured List on December 2, due to a shoulder

9/19 vs. St. Louis: Entered the game in the second half and led the team to a 16-14 come-from-behind victory...completed 11-of-21 passes for 162 yards with one touchdown and one interception.

10/3 vs. Houston: Had season highs in attempts (39), completions (24), passing yards (278) and passing touchdowns (2).

10/10 vs. San Diego: Left the game with an injured shoulder and did not return.

11/28 at Miami: Threw for 252 yards with one touchdown...re-injured his shoulder and left the game, and he did not return.

(7-4) (OAK): Saw action in seven games, making four starts...led the team in touchdown passes (6), posted a single-season career-best passer rating (80.6), and he led the team to two comeback wins (11/22 vs. Cincinnati and 12/6 at Pittsburgh)...named AFC Offensive Player of the Week for his Week 13 performance at Pittsburgh...finished the season 82-of-150 for 1,007 yards with six touchdowns and three interceptions.

11/22 vs. Cincinnati: Completed 17-of-34 passes for 183 yards with two touchdowns and one interception... led the team on an 80-yard drive to tie the game with 33 seconds remaining.

12/6 at Pittsburgh: Named AFC Offensive Player of the Week...finished 20-of-33 for a career-high 308 yards with three touchdowns for a passer rating of 121.8.

2008

(2-1) (CLE): Played in two games, making one start, after signing with the Browns on December 2.

(13-11) (TB): Started 11-of-13 games played

2007

(4-0) (TB): Saw action in four games.

2006

as a rookie...finished the season 177-of-328 for 1,661 yards with nine touchdowns and nine interceptions...his passing yards, touchdown passes, attempts and completions were all Buccaneers' singleseason rookie records at the time...became only the third quarterback in NFL history to throw only one interception in his first 150 attempts...set the NFL record for most attempts (202) before throwing his second interception.

9/10 vs. Baltimore: Made his NFL debut.

10/8 at New Orleans: Started his first NFL contest... finished 20-of-31 for a season-high 225 yards with two touchdowns and zero interceptions.

10/15 vs. Cincinnati: Completed a season-high 25 passes for 184 yards with two touchdowns and one interception.

COLLEGE

Played in 49 games, making 36 starts at Toledo (2001-05)...completed 766-

of-1,123 passes for 9,225 yards with 85 touchdowns to only 27 interceptions...set 19 school records, including most completions, passing yards and passing touchdowns...rushed for 1,018 yards with 14 rushing touchdowns...became the first quarterback in NCAA Division I-A history to complete more than 70% of his passes in back-to-back seasons...left school as the NCAA's all-time leader in completion percentage (68.4)...had a 26-10 record as a starter...named GMAC Bowl MVP in 2005...majored in business marketing.

BRUCE GRADKOWSKI

PERSONAL

Attended Seton-La Salle High School [Pittsburgh, Pa.]...earned all-state

honors as a junior and senior...at the time, his career passing yards were the most in WPIAL history...as a senior, threw for a then-WPIAL and PIAA record 2,978 yards with 30 touchdowns...the 30 touchdowns passed the previous mark set by Pro Football Hall of Famer,

Dan Marino...also played basketball, where he led the team in scoring...his younger brother, Gino, currently plays for the Carolina Panthers and was a member of the Baltimore Ravens' Super Bowl XLVII team...is married to Miranda and they have one daughter, Liliana, and one son, Roman...son of Bruce and Debbie Gradkowski...Full name: Bruce Raymond Gradkowski.

./1/:	IDKOWSKI'S	2014	GAME-E	BY-GAM	E STATIST	TICS								
Date	Opponent	GP	GS	Att	Cmp	Pct	Yds	Yds/Att	TD	Int	Lg	Sk	Lst	Rtg
9/7	CLEVELAND						DID	NOT PLAY						
9/11	at Baltimore						DID	NOT PLAY						
9/21	at Carolina	1	0	0	0	0.0	0	0/0	0	0	0	0	0	0.0
9/28	TAMPA BAY						DID	NOT PLAY						
10/5	at Jacksonville						DID	NOT PLAY						
	at Cleveland							NOT PLAY						
10/20								NOT PLAY						
10/26								NOT PLAY						
11/2	BALTIMORE							NOT PLAY						
11/9	at N.Y. Jets							NOT PLAY						
11/17								NOT PLAY						
11/30								NOT PLAY						
12/7	at Cincinnati							NOT PLAY						
12/14								NOT PLAY						
	KANSAS CITY							NOT PLAY						
	CINCINNATI							NOT PLAY						
SEASO	N TOTALS	1	0	0	0	0.0	0	0/0	0	0	0	0	0	0.0
	SEASON													
1/3	BALTIMORE	1	0	3	2	66.7	22	7.3	0	0	18	0	0	88.2
POSTS	EASON TOTALS	1	0	3	2	66.7	22	7.3	0	0	18	0	0	88.2
GRA	IDKOWSKI'S	2013	GAME-E	BY-GAM	E STATIS	rics								
Date	Opponent	GP	GS	Att	Cmp	Pct	Yds	Yds/Att	TD	Int	Lg	Sk	Lst	Rtg
2013 9	Season						DID	NOT PLAY						
SEASO	N TOTALS	0	0	0	0	0.0	0	0/0	0	0	0	0	0	0.0
GRA	IDKOWSKI'S	2012	GAME-E	BY-GAM	E STATIST	rics								
Date	Opponent				Cmp									
		GP	GS	Att	CIIIP	Pct	Yds	Yds/Att	TD	Int	Lg	Sk	Lst	Rtg
9/10	at Baltimore	GP 1	0	Att O	0	Pct 0.0	Yds 0	Yds/Att 0.0	TD 0	Int O	Lg 0	Sk 0	Lst 0	Rtg 0.0
9/10 9/16							0							
	at Baltimore						0 DID	0.0						
9/16	at Baltimore CLEVELAND						O DID DID	0.0 NOT PLAY						
9/16 9/23	at Baltimore CLEVELAND at Washington						O DID DID	0.0 NOT PLAY NOT PLAY						
9/16 9/23 9/30 10/7	at Baltimore CLEVELAND at Washington at Jacksonville						O DID DID DID	0.0 NOT PLAY NOT PLAY						
9/16 9/23 9/30 10/7	at Baltimore CLEVELAND at Washington at Jacksonville MIAMI at Cleveland						O DID DID DID DID	0.0 NOT PLAY NOT PLAY NOT PLAY						
9/16 9/23 9/30 10/7 10/14	at Baltimore CLEVELAND at Washington at Jacksonville MIAMI at Cleveland						O DID DID DID DID DID	0.0 NOT PLAY NOT PLAY NOT PLAY NOT PLAY						
9/16 9/23 9/30 10/7 10/14 10/21	at Baltimore CLEVELAND at Washington at Jacksonville MIAMI at Cleveland PITTSBURGH DENVER						O DID DID DID DID DID DID	O.O NOT PLAY NOT PLAY NOT PLAY NOT PLAY NOT PLAY						
9/16 9/23 9/30 10/7 10/14 10/21 11/4	at Baltimore CLEVELAND at Washington at Jacksonville MIAMI at Cleveland PITTSBURGH DENVER N.Y. GIANTS						0 DID DID DID DID DID DID	0.0 NOT PLAY						
9/16 9/23 9/30 10/7 10/14 10/21 11/4 11/11	at Baltimore CLEVELAND at Washington at Jacksonville MIAMI at Cleveland PITTSBURGH DENVER N.Y. GIANTS at Kansas City						0 DID DID DID DID DID DID	0.0 NOT PLAY						
9/16 9/23 9/30 10/7 10/14 10/21 11/4 11/11 11/18	at Baltimore CLEVELAND at Washington at Jacksonville MIAMI at Cleveland PITTSBURGH DENVER N.Y. GIANTS at Kansas City							0.0 NOT PLAY						
9/16 9/23 9/30 10/7 10/14 10/21 11/4 11/11 11/18 11/25	at Baltimore CLEVELAND at Washington at Jacksonville MIAMI at Cleveland PITTSBURGH DENVER N.Y. GIANTS at Kansas City OAKLAND						O DID DID DID DID DID DID DID DID DID DI	0.0 NOT PLAY						
9/16 9/23 9/30 10/7 10/14 10/21 11/4 11/11 11/18 11/25 12/2 12/9	at Baltimore CLEVELAND at Washington at Jacksonville MIAMI at Cleveland PITTSBURGH DENVER NY. GIANTS at Kansas City OAKLAND at San Diego DALLAS at Philadelphia						O DID DID DID DID DID DID DID DID DID DI	0.0 NOT PLAY						
9/16 9/23 9/30 10/7 10/14 10/21 11/4 11/11 11/18 11/25 12/2 12/9	at Baltimore CLEVELAND at Washington at Jacksonville MIAMI at Cleveland PITTSBURGH DENVER NY. GIANTS at Kansas City OAKLAND at San Diego DALLAS at Philadelphia						0 DID DID DID DID DID DID DID DID DID DI	O.O NOT PLAY						
9/16 9/23 9/30 10/7 10/14 10/21 11/4 11/11 11/18 11/25 12/2 12/9 12/13 12/23	at Baltimore CLEVELAND at Washington at Jacksonville MIAMI at Cleveland PITTSBURGH DENVER N.Y. GIANTS at Kansas City OAKLAND at San Diego DALLAS at Philadelphia at Pittsburgh BALTIMORE	1	0	11	5	0.0 45.5	O DID DID DID DID DID DID DID DID DID DI	O.O NOT PLAY	0	0	0	0	0	64.6
9/16 9/23 9/30 10/7 10/14 10/21 11/4 11/11 11/18 11/25 12/2 12/9 12/13 12/23	at Baltimore CLEVELAND at Washington at Jacksonville MIAMI at Cleveland PITTSBURGH DENVER NY, GIANTS at Kansas City OAKLAND at San Diego DALLAS at Philadelphia at Pittsburgh	1	0	0	0	0.0	O DID DID DID DID DID DID DID DID DID DI	O.O NOT PLAY	0	0	0	0	0	64.6
9/16 9/23 9/30 10/7 10/14 10/21 11/4 11/18 11/25 12/2 12/9 12/13 12/23 SEASO	at Baltimore CLEVELAND at Washington at Jacksonville MIAMI at Cleveland PITTSBURGH DENVER N.Y. GIANTS at Kansas City OAKLAND at San Diego DALLAS at Philadelphia at Pittsburgh BALTIMORE	1	0	11	5	0.0 45.5	O DID DID DID DID DID DID DID DID DID DI	O.O NOT PLAY	0	0	0	0	0	0.0
9/16 9/23 9/30 10/7 10/14 10/21 11/4 11/18 11/25 12/2 12/9 12/13 12/23 SEASO	at Baltimore CLEVELAND at Washington at Jacksonville MIAMI at Cleveland PITTSBURGH DENVER NY, GIANTS at Kansas City OAKLAND at San Diego DALLAS at Philadelphia at Pittsburgh BALTIMORE N TOTALS	1	0	11	5	0.0 45.5	0 DID DID DID DID DID DID DID DID DID DI	O.O NOT PLAY	0	0	0	0	0	0.0

BRUCE GRADKOWSKI

Date 9/11 9/18	Opponent	GP												
9/18			GS	Att	Cmp	Pct	Yds	Yds/Att	TD	Int	Lg	Sk	Lst	Rtg
	at Cleveland	1	0	12	5	41.7	92	7.7	1	0	41t	1	7	96.5
0/25	at Denver							NOT PLAY						
9/25 10/2	BUFFALO							NOT PLAY						
10/2	at Jacksonville							NOT PLAY						
10/16	INDIANAPOLIS							NOT PLAY						
10/30	at Seattle							NOT PLAY						
11/6	at Tennessee						DID	NOT PLAY						
11/13	PITTSBURGH						DID	NOT PLAY						
11/20	at Baltimore							NOT PLAY						
11/27	CLEVELAND							NOT PLAY						
12/4	at Pittsburgh	1	0	6	3	50.0	17	2.8	0	1	8	0	0	16.7
12/11	HOUSTON							NOT PLAY						
12/18	at St. Louis ARIZONA							NOT PLAY						
1/1	BALTIMORE							NOT PLAY						
	N TOTALS	2	0	18	8	44.4	109	6.1	1	1	41t	1	7	59.7
		_					200	0.2		_		_		00
	EASON													
1/7	at Houston	_	_	•		0.0		NOT PLAY	•	_	•	_	_	0.0
PUSISE	EASON TOTALS	0	0	0	0	0.0	0	0.0	0	0	0	0	0	0.0
GRA	DKOWSKI'S	2010	GAME-	BY-GAM	E STATIS	TICS								
Date	Opponent	GP	GS	Att	Cmp	Pct	Yds	Yds/Att	TD	Int	Lg	Sk	Lst	Rtg
9/12 9/19	at Tennessee ST. LOUIS	1	0	21	11	52.4	162	NOT PLAY 7.7	1	1	33	0	0	73.9
9/19	at Arizona	1	1	34	17	50.0	255	7.5	1	1	70	3	24	72.5
10/3	HOUSTON	1	1	39	24	61.5	255	7.5	2	2	43	4	33	78.8
10/10	SAN DIEGO	1	1	7	1	14.3	14	2.0	0	0	14	0	0	39.6
10/17	at San Francisco		=	-	_			ACTIVE	-	_	= :	_	_	
10/24	at Denver							ACTIVE						
10/31	SEATTLE						IN	ACTIVE						
11/7	KANSAS CITY						IN	ACTIVE						
11/21	at Pittsburgh	1	0	24	13	54.2	98	4.1	0	1	16	2	15	46.9
11/28	MIAMI	1	1	32	17	53.1	252	7.9	1	2	52	1	5	63.5
12/5	at San Diego							INJURED						
12/12	at Jacksonville							INJURED						
12/19 12/26	DENVER INDIANAPOLIS							INJURED INJURED						
1/2	at Kansas City							INJURED						
	N TOTALS	6	4	157	83	52.9	1,059	6.8	5	7	70	10	77	66.3
GR 4	DKOWSKI'S	2000	CAME.	.RV_CAN	AF STATIS	PTICS								
Date	Opponent	GP	GS	Att	Cmp	Pct	Yds	Yds/Att	TD	Int	Lg	Sk	Lst	Rtg
9/14	SAN DIEGO	1	0	2	2	100.0	17	8.5	0	0	12	0	0	102.1
9/20	at Kansas City	1	U		۷	100.0		NOT PLAY	U	U	12	U	U	102.1
9/27	DENVER							NOT PLAY						
10/4	at Houston							NOT PLAY						
10/11	at N.Y. Giants							NOT PLAY						
10/18	PHILADELPHIA						DID	NOT PLAY						
10/25	N.Y. JETS	1	0	19	10	52.6	97	5.1	0	0	28	2	8	67.2
11/1	at San Diego							NOT PLAY						
11/15	KANSAS CITY	1	0	9	5	55.6	49	5.4	0	2	22	1	10	31.5
11/22	CINCINNATI	1	1	34	17	50.0	183	5.4	2	1	29t	0	0	73.5
11/26	at Dallas	1	1	35	18	51.4	200	5.7	1	0	28	3	19	78.3
12/6	at Pittsburgh	1	1	33	20	60.6	308	9.3	3	0	75t	3	21	121.8
12/13	WASHINGTON	1	1	18	10	55.6	153	8.5	0	0	48	2	13	83.8
12/20	at Denver							ACTIVE						
12/27	at Cleveland BALTIMORE							ACTIVE ACTIVE						
1/3														

BRUCE GRADKOWSKI

GR/	DKOWSKI'S	2008	GAME	RY-GAN	NE STATE	STICS								
Date	Opponent	GP	GS	Att	Cmp	Pct	Yds	Yds/Att	TD	Int	Lg	Sk	Lst	Rtg
9/7-12		0.			Citip			N NFL ROS			-6	J.K		6
12/7	at Tennessee						DID	NOT PLAY						
12/15	at Philadelphia						DID	NOT PLAY						
12/21	CINCINNATI	1	0	5	2	40.0	8	1.6	0	1	4	1	12	8.3
12/28	at Pittsburgh	1	1	16	5	31.3	18	1.1	0	2	12	3	6	1.0
SEASO	N TOTALS	2	1	21	7	33.3	26	1.2	0	3	12	4	18	2.8
CD/	DKOWSKI'S	2007	CAME	DV CAN	IE CTATI	2017								
Date	Opponent	GP	GS	Att	Cmp	Pct	Yds	Yds/Att	TD	Int	Lg	Sk	Lst	Rtg
9/9	at Seattle							ACTIVE						
9/16 9/23	NEW ORLEANS ST. LOUIS							NOT PLAY						
9/30	at Carolina							NOT PLAY						
10/7	INDIANAPOLIS	1	0	4	3	75.0	22	5.5	0	1	11	0	0	47.9
10/14		-			J	. 0.0		NOT PLAY		-		J	J	
10/21	at Detroit						DID	NOT PLAY						
10/28	JACKSONVILLE						DID	NOT PLAY						
11/4	ARIZONA						DID	NOT PLAY						
11/18	at Atlanta	1	0	1	1	100.0	2	2.0	0	0	2	0	0	79.2
11/25	WASHINGTON	1	0	19	9	47.4	106	5.6	0	0	20	2	14	64.8
12/2	at New Orleans							NOT PLAY						
12/9	at Houston		_	_		0.0		NOT PLAY	0	_	_	_	_	0.0
12/16 12/23	ATLANTA at San Francisco	1	0	0	0	0.0	0	0.0 ACTIVE	0	0	0	0	0	0.0
12/23	CAROLINA	J						NOT PLAY						
	N TOTALS	4	0	24	13	54.2	130	5.4	0	1	20	2	14	52.4
						0	200	• • • • • • • • • • • • • • • • • • • •		_		_		02
	EASON													
1/6	N.Y. GIANTS			_	_			ACTIVE						
									n					0.0
PUSIS	EASON TOTALS	0	0	0	0	0.0	0	0.0	0	0	0	0	0	0.0
	DKOWSKI'S						0	0.0	0	0	U	U	0	0.0
					IE STATI		O Yds	0.0 Yds/Att	O TD	O Int	Lg	Sk	U Lst	
GRA	DKOWSKI'S	2006	GAME	-BY-GAN		STICS								0.0 Rtg 39.6
GRA Date 9/10 9/17	<i>DKOWSKI'S</i> Opponent	2006 GP	GAME- GS	-BY-GAN	IE STATIS	Pct 20.0	Yds 4	Yds/Att	TD	Int	Lg	Sk	Lst 1	Rtg 39.6
GRA Date 9/10 9/17 9/24	OKOWSKI'S Opponent BALTIMORE	2006 GP	GAME- GS 0	-BY-GAM Att 5	Cmp 1	Pct 20.0	Yds 4 DID 1 16	Yds/Att 0.8	TD 0	Int 0	Lg 4	Sk 1	Lst 1	Rtg 39.6 118.8
GRA Date 9/10 9/17 9/24 10/8	Opponent BALTIMORE at Atlanta CAROLINA at New Orleans	2006 GP 1 1	GAME - GS 0 0	BY-GAN Att 5 1 31	Cmp 1 20	Pct 20.0 100.0 64.5	Yds 4 DID 1 16 225	Yds/Att 0.8 NOT PLAY 16.0 7.3	TD 0	Int 0 0 0 0	Lg 4 16 52	Sk 1 0 2	Lst 1 0 6	Rtg 39.6 118.8 107.6
Date 9/10 9/17 9/24 10/8 10/15	OPPONENT BALTIMORE at Atlanta CAROLINA at New Orleans CINCINNATI	2006 GP 1 1 1	GAME GS 0 0 1	-BY-GAN Att 5 1 31 44	Cmp 1 1 20 25	Pct 20.0 100.0 64.5 56.8	Yds 4 DID 1 16 225 184	Yds/Att 0.8 NOT PLAY 16.0 7.3 4.2	TD 0 0 2 2 2	Int 0 0 0 0	Lg 4 16 52 18	Sk 1 0 2 2 2	Lst 1 0 6	Rtg 39.6 118.8 107.6 72.5
Date 9/10 9/17 9/24 10/8 10/15 10/22	Opponent BALTIMORE at Atlanta CAROLINA at New Orleans CINCINNATI PHILADELPHIA	2006 GP 1 1 1 1	GAME GS 0 0 1 1	Att 5 1 31 44 26	Cmp 1 1 20 25 13	Pct 20.0 100.0 64.5 56.8 50.0	Yds 4 DID 1 16 225 184 104	Yds/Att 0.8 NOT PLAY 16.0 7.3 4.2 4.0	TD 0 0 2 2 2 0	Int 0 0 0 1 1 0	Lg 4 16 52 18 26	Sk 1 0 2 2 2 2	Lst 1 0 6 10 19	Rtg 39.6 118.8 107.6 72.5 60.4
Date 9/10 9/17 9/24 10/8 10/15 10/22 10/29	Opponent BALTIMORE at Atlanta CAROLINA at New Orleans CINCINNATI PHILADELPHIA at N.Y. Giants	2006 GP 1 1 1 1 1	GAME GS 0 1 1 1	Att 5 1 31 44 26 48	Cmp 1 1 20 25 13 20	Pct 20.0 100.0 64.5 56.8 50.0 41.7	Yds 4 DID 1 16 225 184 104 139	Yds/Att 0.8 NOT PLAY 16.0 7.3 4.2 4.0 2.9	TD 0 0 2 2 2 0 0	Int 0 0 0 1 0 0 0 0	Lg 4 16 52 18 26 14	Sk 1 0 2 2 2 2 2	Lst 1 0 6 10 19 5	Rtg 39.6 118.8 107.6 72.5 60.4 49.3
Date 9/10 9/17 9/24 10/8 10/15 10/22 10/29 11/5	Opponent BALTIMORE at Atlanta CAROLINA at New Orleans CINCINNATI PHILADELPHIA at N.Y. Giants NEW ORLEANS	2006 GP 1 1 1 1 1	GAME O 1 1 1 1	Att 5 1 31 44 26 48 31	Cmp 1 1 20 25 13 20 18	Pct 20.0 100.0 64.5 56.8 50.0 41.7 58.1	Yds 4 DID 1 16 225 184 104 139 185	Yds/Att 0.8 NOT PLAY 16.0 7.3 4.2 4.0 2.9 5.9	TD 0 0 2 2 0 0 0 2	Int 0 0 0 1 0 0 0 0 0 0 0	Lg 4 16 52 18 26 14 44t	Sk 1 0 2 2 2 2 4	Lst 1 0 6 10 19 5 27	Rtg 39.6 118.8 107.6 72.5 60.4 49.3 96.8
Date 9/10 9/17 9/24 10/8 10/15 10/22 10/29 11/5 11/13	Opponent BALTIMORE at Atlanta CAROLINA at New Orleans CINCINNATI PHILADELPHIA at N.Y. Giants NEW ORLEANS at Carolina	2006 GP 1 1 1 1 1 1	GAME- GS 0 0 1 1 1 1 1	BY-GAN Att 5 1 31 44 26 48 31 32	Cmp 1 20 25 13 20 18 17	Pct 20.0 100.0 64.5 56.8 50.0 41.7 58.1 53.1	Yds 4 DID 1 16 225 184 104 139 185 173	Yds/Att 0.8 NOT PLAY 16.0 7.3 4.2 4.0 2.9 5.9 5.4	TD 0 0 2 2 0 0 2 1 1	Int 0 0 0 1 0 0 0 0 2	Lg 4 16 52 18 26 14 44t 27	Sk 1 0 2 2 2 2 4 3	Lst 1 0 6 10 19 5 27 20	Rtg 39.6 118.8 107.6 72.5 60.4 49.3 96.8 53.3
Date 9/10 9/17 9/24 10/8 10/15 10/22 10/29 11/5	Opponent BALTIMORE at Atlanta CAROLINA at New Orleans CINCINNATI PHILADELPHIA at N.Y. Giants NEW ORLEANS	2006 GP 1 1 1 1 1	GAME O 1 1 1 1	Att 5 1 31 44 26 48 31	Cmp 1 1 20 25 13 20 18	Pct 20.0 100.0 64.5 56.8 50.0 41.7 58.1	Yds 4 DID 1 16 225 184 104 139 185	Yds/Att 0.8 NOT PLAY 16.0 7.3 4.2 4.0 2.9 5.9	TD 0 0 2 2 0 0 0 2	Int 0 0 0 1 0 0 0 0 0 0 0	Lg 4 16 52 18 26 14 44t	Sk 1 0 2 2 2 2 4	Lst 1 0 6 10 19 5 27	Rtg 39.6 118.8 107.6 72.5 60.4 49.3 96.8
GRA Date 9/10 9/17 9/24 10/8 10/15 10/22 10/29 11/5 11/13 11/19	Opponent BALTIMORE at Atlanta CAROLINA at New Orleans CINCINNATI PHILADELPHIA at NY, Giants NEW ORLEANS at Carolina WASHINGTON	2006 GP 1 1 1 1 1 1 1	GAME GS 0 1 1 1 1 1	Att 5 1 31 44 26 48 31 32 21	Cmp 1 20 25 13 20 18 17 14	Pct 20.0 100.0 64.5 56.8 50.0 41.7 58.1 53.1 66.7	Yds 4 DID 1 16 225 184 104 139 185 173 178	Yds/Att 0.8 NOT PLAY 16.0 7.3 4.2 4.0 2.9 5.9 5.4 8.5	TD 0 0 2 2 0 0 2 1 2	Int 0 0 0 1 0 0 0 0 0 2 1	Lg 4 16 52 18 26 14 44t 27 34t	Sk 1 0 2 2 2 2 4 3 0	Lst 1 0 6 10 19 5 27 20 0	Rtg 39.6 118.8 107.6 72.5 60.4 49.3 96.8 53.3 104.9
GRA Date 9/10 9/17 9/24 10/8 10/15 10/22 11/5 11/13 11/19 11/23	Opponent BALTIMORE at Atlanta CAROLINA at New Orleans CINCINNATI PHILADELPHIA at MX. Giants NEW ORLEANS NEW ORLEANS At Carolina WASHINGTON at Dallas	2006 GP 1 1 1 1 1 1 1 1	GAME 0 0 1 1 1 1 1 1	Att 5 1 31 44 26 48 31 32 21 20	Cmp 1 1 20 25 13 20 18 17 14 10	Pct 20.0 100.0 64.5 56.8 50.0 41.7 58.1 53.1 66.7 50.0	Yds 4 DID 16 225 184 104 139 185 173 178	Yds/Attt 0.8 NOT PLAY 16.0 7.3 4.2 4.0 2.9 5.9 5.4 8.5 6.0	TD 0 0 2 2 0 0 2 1 2 0 0	Int 0 0 0 1 0 0 0 0 2 1 2	Lg 4 16 52 18 26 14 44t 27 34t 53	Sk 1 0 2 2 2 2 4 3 0 1	Lst 1 0 6 10 19 5 27 20 0 10	Rtg 39.6 118.8 107.6 72.5 60.4 49.3 96.8 53.3 104.9 29.2
Date 9/10 9/17 9/24 10/8 10/15 10/22 10/29 11/5 11/13 11/19 11/23 12/3	Opponent BALTIMORE at Atlanta CAROLINA at New Orleans CINCINNATI PHILADELPHIA at N.X. Giants NEW ORLEANS at Carolina WASHINGTON at Dallas at Pittsburgh	2006 GP 1 1 1 1 1 1 1 1 1	GS 0 0 1 1 1 1 1 1 1 1 1 1 1 1 1 1 1 1 1	Att 5 1 31 44 26 48 31 32 21 20 34	Cmp 1 1 20 25 13 20 18 17 14 10 20	Pct 20.0 100.0 64.5 56.8 50.0 41.7 58.1 53.1 66.7 50.0 58.8	Yds 4 DID 16 225 184 104 139 185 173 178 120 175	Yds/Att 0.8 NOT PLAY 16.0 7.3 4.2 4.0 2.9 5.9 5.4 8.5 6.0 5.2	TD 0 0 2 2 0 0 2 1 1 2 0 0 0	Int 0 0 0 1 0 0 0 0 2 1 2 3	Lg 4 16 52 18 26 14 44t 27 34t 53	Sk 1 0 2 2 2 2 4 3 0 1 5	Lst 1 0 6 10 19 5 27 20 0 10 31	Rtg 39.6 118.8 107.6 72.5 60.4 49.3 96.8 53.3 104.9 29.2 35.8
Date 9/10 9/17 9/24 10/8 10/15 10/22 10/29 11/5 11/13 11/19 11/23 12/3 12/10	Opponent BALTIMORE at Atlanta CAROLINA at New Orleans CINCINNATI PHILADELPHIA at N.Y. Giants NEW ORLEANS at Carolina WASHINGTON at Dallas at Pittsburgh ATLANTA	2006 GP 1 1 1 1 1 1 1 1 1 1 1 1 1 1	GS 0 0 1 1 1 1 1 1 1 1 1 1 1 1 1 1 1 1 1	Att 5 1 31 44 26 48 31 32 21 20 34 24	Cmp 1 20 25 13 20 18 17 14 10 20 13	Pet 20.0 100.0 64.5 56.8 50.0 41.7 58.1 53.1 66.7 50.0 58.8 54.2	Yds 4 DID 16 225 184 104 139 185 173 178 120 175 121	Yds/Att 0.8 NOT PLAY 16.0 7.3 4.2 4.0 2.9 5.9 5.4 8.5 6.0 5.2 5.0	TD 0 0 2 2 0 0 2 1 2 0 0 0	Int 0 0 0 1 0 0 0 2 1 2 3 0	Lg 4 16 52 18 26 14 44t 27 34t 53 24 25	Sk 1 0 2 2 2 2 4 3 0 1 5 1	Lst 1 0 6 10 19 5 27 20 0 10 31 12	Rtg 39.6 118.8 107.6 72.5 60.4 49.3 96.8 53.3 104.9 29.2 35.8 68.2
Date 9/10 9/17 9/24 10/8 10/15 10/22 10/29 11/5 11/13 11/19 11/23 12/3 12/10 12/17 12/24 12/31	Opponent BALTIMORE at Atlanta CAROLINA at New Orleans CINCINNATI PHILADELPHIA at M.Y. Giants NEW ORLEANS at Carolina WASHINGTOW at Dallas at Pittsburgh ATLANTA at Chicago at Cleveland SEATTLE	2006 GP 1 1 1 1 1 1 1 1 1 1 1 1 1 1 1 1	GAME- GS 0 0 1 1 1 1 1 1 1 1 1 1 1 1 1 1 1 1 1	BY-GAN Att 5 1 31 44 26 48 31 32 21 20 34 24 11	Cmp 1 20 25 13 20 18 17 14 10 20 13 5	Pct 20.0 100.0 64.5 56.8 50.0 41.7 58.1 53.1 56.7 50.0 58.8 54.2 45.5	Yds 4 DID 16 225 184 104 139 185 173 178 120 175 121 37 DID DID	Yds/Att 0.8 NOT PLAY 16.0 7.3 4.2 4.0 2.9 5.4 8.5 6.0 5.2 5.0 3.4 NOT PLAY	TD 0 0 2 2 0 0 2 1 2 0 0 0	Int 0 0 0 1 0 0 2 1 2 3 0 0	Lg 4 16 52 18 26 14 44t 27 34t 53 24 25 17	Sk 1 0 2 2 2 2 4 3 0 1 5 1 2	Lst 1 0 6 10 19 5 27 20 0 10 31 12 5	Rtg 39.6 118.8 107.6 72.5 60.4 49.3 96.8 53.3 104.9 29.2 35.8 68.2 54.0
Date 9/10 9/17 9/24 10/8 10/15 10/22 10/29 11/5 11/13 11/19 11/23 12/3 12/10 12/17 12/24 12/31	Opponent BALTIMORE at Atlanta CAROLINA at New Orleans CINCINNATI PHILADELPHIA at N. Giants NEW ORLEANS at Carolina WASHINGTON at Dallas at Pittsburgh ATLANTA at Chicago at Cleveland	2006 GP 1 1 1 1 1 1 1 1 1 1 1 1 1 1	GS 0 0 1 1 1 1 1 1 1 1 1 1 1 1 1 1 1 1 1	Att 5 1 31 44 26 48 31 32 21 20 34 24	Cmp 1 20 25 13 20 18 17 14 10 20 13	Pet 20.0 100.0 64.5 56.8 50.0 41.7 58.1 53.1 66.7 50.0 58.8 54.2	Yds 4 DID 16 225 184 104 139 185 173 178 120 175 121 37 DID	Yds/Att 0.8 NOT PLAY 16.0 7.3 4.2 4.0 2.9 5.4 8.5 6.0 5.2 5.0 3.4 NOT PLAY	TD 0 0 2 2 0 0 2 1 2 0 0 0	Int 0 0 0 1 0 0 0 2 1 2 3 0	Lg 4 16 52 18 26 14 44t 27 34t 53 24 25	Sk 1 0 2 2 2 2 4 3 0 1 5 1	Lst 1 0 6 10 19 5 27 20 0 10 31 12	Rtg 39.6 118.8 107.6 72.5 60.4 49.3 96.8 53.3 104.9 29.2 35.8 68.2
Date 9/10 9/17 9/24 10/8 10/15 10/22 10/29 11/5 11/13 12/3 12/10 12/17 12/31 2/31 2/31 2/31 2/31 2/31 2/31 2/3	Opponent BALTIMORE at Atlanta CAROLINA at New Orleans CINCINNATI PHILADELPHIA at NEW ORLEANS at Carolina WASHINGTON at Dailas at Pittsburgh ATLANTA at Chicago at Cleveland SEATILE N TOTALS	GP 1 1 1 1 1 1 1 1 1 1 1 1 1 1 1 1 1 1 1	GS 0 0 1 1 1 1 1 1 1 1 1 1 1 1 1 1 1 1 1	BY-GAN Att 5 1 31 44 26 48 31 32 21 20 34 24 11	Cmp 1 20 25 13 20 18 17 14 10 20 13 5	Pct 20.0 100.0 64.5 56.8 50.0 41.7 58.1 53.1 56.7 50.0 58.8 54.2 45.5	Yds 4 DID 16 225 184 104 139 185 173 178 120 175 121 37 DID DID	Yds/Att 0.8 NOT PLAY 16.0 7.3 4.2 4.0 2.9 5.4 8.5 6.0 5.2 5.0 3.4 NOT PLAY	TD 0 0 2 2 0 0 2 1 2 0 0 0	Int 0 0 0 1 0 0 2 1 2 3 0 0	Lg 4 16 52 18 26 14 44t 27 34t 53 24 25 17	Sk 1 0 2 2 2 2 4 3 0 1 5 1 2	Lst 1 0 6 10 19 5 27 20 0 10 31 12 5	Rtg 39.6 118.8 107.6 72.5 60.4 49.3 96.8 53.3 104.9 29.2 35.8 68.2 54.0
GRA Date 9/10 9/17 9/24 10/8 10/15 10/22 10/29 11/5 11/13 12/13 12/13 12/17 12/24 12/31 SEASO	OPPONENT SATURE OF THE PROPERTY OF THE PROPERT	GP 1 1 1 1 1 1 1 1 1 1 1 1 1 1 1 1 1 1 1	GS 0 0 1 1 1 1 1 1 1 1 1 1 1 1 1 1 1 1 1	BY-GAN Att 5 1 31 44 26 48 31 32 21 20 34 24 11	Cmp 1 20 25 13 20 18 17 14 10 20 13 5	Pct 20.0 100.0 64.5 56.8 50.0 41.7 58.1 53.1 56.7 50.0 58.8 54.2 45.5	Yds 4 DID 16 225 184 104 139 185 173 178 120 175 121 37 DID DID	Yds/Att 0.8 NOT PLAY 16.0 7.3 4.2 4.0 2.9 5.4 8.5 6.0 5.2 5.0 3.4 NOT PLAY	TD 0 0 2 2 0 0 2 1 2 0 0 0	Int 0 0 0 1 0 0 2 1 2 3 0 0	Lg 4 16 52 18 26 14 44t 27 34t 53 24 25 17	Sk 1 0 2 2 2 2 4 3 0 1 5 1 2	Lst 1 0 6 10 19 5 27 20 0 10 31 12 5	Rtg 39.6 118.8 107.6 72.5 60.4 49.3 96.8 53.3 104.9 29.2 35.8 68.2 54.0
GRA Date 9/10 9/17 9/24 10/8 10/15 11/13 12/10 12/17 12/24 12/31 SEASO GRA REGUI	Opponent BALTIMORE at Atlandta CAROLINA at New Orleans CINCINNATI PHILADELPHIA at N.Y. Giants NEW ORLEANS at Carolina WASHINGTON at Dallas at Pittsburgh ATLANTA at Chicago at Cleveland SEATILE N TOTALS IDKOWSKI'S LAR SEASON	2006 GP 1 1 1 1 1 1 1 1 1 1 1 1 1 1 1 1 1 1	GS 0 0 1 1 1 1 1 1 1 1 1 1 1 1 1 1 1 1 1	BY-GAM Att 5 1 31 44 26 48 31 32 21 20 34 24 11 328	Cmp 1 20 25 13 20 18 17 14 10 20 13 5	Pet 20.0 100.0 64.5 56.8 50.0 41.7 58.1 53.1 66.7 50.0 58.8 54.2 45.5	Yds 4 DID 16 225 184 104 139 185 173 178 120 175 121 37 DID DID 1,661	Yds/Att 0.8 NOT PLAY 16.0 7.3 4.2 4.0 2.9 5.4 8.5 6.0 5.2 5.0 3.4 NOT PLAY NOT PLAY 5.1	TD 0 0 2 2 2 0 0 2 1 2 0 0 0 0 0 9	Int 0 0 0 0 1 0 0 0 2 1 2 3 0 0	Lg 4 16 52 18 26 14 44t 27 34t 25 17	Sk 1 0 2 2 2 2 4 3 0 1 5 1 2 2	Lst 1 0 6 6 10 19 5 27 20 0 10 31 12 5	Rtg 39.6 118.8 107.6 72.5 60.4 49.3 104.9 29.2 35.8 68.2 54.0
GRA Date 9/10 9/17 9/24 10/8 10/15 10/22 11/5 11/13 12/3 12/10 12/17 12/24 12/31 SEASO GRA REGUI Date	Opponent BALTIMORE at Atlanta CAROLINA at New Orleans CINCINNATI PHILADELPHIA at NEW ORLEANS at Carolina WASHINGTON at Dailas at Pittsburgh ATLANTA at Chicago at Cieveland SEATTLE N TOTALS LAR SEASON Opponent	GP 1 1 1 1 1 1 1 1 1 1 1 1 1 1 1 1 1 1 1	GS 0 0 1 1 1 1 1 1 1 1 1 1 1 1 1 1 1 1 1	BY-GAN Att 5 1 31 44 26 48 31 32 21 20 34 24 11	Cmp 1 20 25 13 20 18 17 14 10 20 13 5 177	Pct 20.0 100.0 64.5 56.8 50.0 41.7 58.1 53.1 56.7 50.0 58.8 54.2 45.5	Yds 4 010 16 225 184 104 139 185 173 178 120 175 121 37 010 010 1,661	Yds/Att 0.8 NOT PLAY 16.0 7.3 4.2 4.0 2.9 5.4 8.5 6.0 5.2 5.0 3.4 NOT PLAY	TD 0 0 2 2 0 0 2 1 2 0 0 0	Int 0 0 0 1 0 0 2 1 2 3 0 0	Lg 4 16 52 18 26 14 44t 27 34t 53 24 25 17	Sk 1 0 2 2 2 2 4 3 0 1 5 1 2	Lst 1 0 6 10 19 5 27 20 0 10 31 12 5	Rtg 39.6 118.8 107.6 72.5 60.4 49.3 104.9 29.2 35.8 68.2 54.0
GRA Date 9/10 9/17 9/24 10/8 10/15 11/13 11/19 11/23 12/10 12/17 12/24 12/31 SEASO GRA REGUI	Opponent BALTIMORE at Atlanta CAROLINA at New Orleans CINCINNATI PILABELPHIA at N.X. Giants NEW ORLEANS at Carolina WASHINGTON at Dallas at Pittsburgh ATLANTA at Chicago at Cleveland SEATTLE N TOTALS IDKOWSKI'S LAR SEASON Opponent Tampa Bay	2006 GP 1 1 1 1 1 1 1 1 1 1 1 1 1 CARE	GS 0 0 1 1 1 1 1 1 1 1 1 1 1 1 1 1 1 1 1	Att 5 1 31 44 26 48 31 32 21 20 34 24 11 328 Att	Cmp 1 20 25 13 20 18 17 14 10 20 13 5	Pet 20.0 100.0 64.5 56.8 50.0 41.7 58.1 66.7 50.0 58.8 54.2	Yds 4 DID 16 225 184 104 139 185 173 178 120 175 121 37 DID DID 1,661	Yds/Att 0.8 NOT PLAY 16.0 7.3 4.2 4.0 2.9 5.4 8.5 6.0 5.2 5.0 3.4 NOT PLAY NOT PLAY 5.1	TD 0 0 2 2 2 0 0 0 2 1 2 0 0 0 0 0 9	Int 0 0 0 1 0 0 0 1 0 0	Lg 4 16 52 18 26 14 44t 27 34t 25 17	Sk 1 0 2 2 2 2 2 4 3 0 0 1 5 1 2 2 5 Sk	Lst 1 0 6 6 10 19 5 27 20 0 10 31 12 5	Rtg 39.6 118.8 107.6 72.5 60.4 49.3 104.9 29.2 35.8 68.2 54.0
GRA Date 9/10 9/17 10/8 10/15 10/22 10/29 11/5 11/5 11/13 12/3 12/10 12/17 12/14 12/31 SEASO GRA REGUIL Date 2006	Opponent BALTIMORE at Atlanta CAROLINA at New Orleans CINCINNATI PHILADELPHIA at NEW ORLEANS at Carolina WASHINGTON at Dailas at Pittsburgh ATLANTA at Chicago at Cieveland SEATTLE N TOTALS LAR SEASON Opponent	2006 GP 1 1 1 1 1 1 1 1 1 1 1 1 1	GAME GS 0 1 1 1 1 1 1 1 1 1 1 1 1	BY-GAN Att 5 1 31 44 26 48 31 32 21 20 34 24 11 328 Att 328	1 20 25 13 20 28 17 14 10 10 13 5 177 Cmp 177	Pet 20.0 100.0 64.5 56.8 50.0 41.7 58.1 53.1 66.7 50.0 58.8 54.2 45.5	Yds 4 DID 16 225 184 104 139 185 173 178 120 175 121 37 DID 100 1,661	Yds/Att 0.8 NOT PLAY 16.0 7.3 4.2 4.0 2.9 5.9 5.4 8.5 6.0 5.2 5.0 3.4 NOT PLAY NOT PLAY S.1 Yds/Att 5.1	TD 0 0 2 2 0 0 0 2 1 2 0 0 0 0 0 9 9	Int 0 0 0 1 0 0 0 2 1 2 3 0 0	Lg 4 16 52 18 26 14 44t 53 24 25 17	Sk 1 0 2 2 2 2 4 3 0 1 5 1 2 2 5 5 5 k 2 5 5	Lst 1 0 6 6 10 19 5 27 20 0 10 31 12 5	Rtg 39.6 118.8 107.6 72.5 60.4 49.3 96.8 53.3 104.9 235.8 68.2 54.0
GRA Date 9/10 9/12 9/17 9/24 10/8 10/15 11/13 11/19 11/23 12/10 12/17 12/24 GRA REGUI Date	Opponent BALTIMORE at Atlanta CAROLINA at New Orleans CINCINNATI PHILADELPHIA at N.Y. Giants NEW ORLEANS at Carolina WASHINGTON at Dallas at Pittsburgh ATLANTA at Chicago at Cleveland SEATTLE N TOTALS LAR SEASON Opponent Tampa Bay Tampa Bay	2006 GP 1 1 1 1 1 1 1 1 1 1 1 1 1	GAME GS 0 0 1 1 1 1 1 1 1 1 1 1 1 1 1 1 1 1 1 1	### Att 5 1 31 44 426 48 31 32 21 20 34 24 11 328 Att 328 24	Cmp 1 20 25 13 20 25 14 10 20 27 14 10 20 27 17 17 177 177 17 17 17 17 17 17 17 17	Pet 20.0 100.0 64.5 56.8 50.0 41.7 58.1 53.1 66.7 50.8 54.2 45.5	Yds 4 DID 16 225 184 104 139 185 173 178 120 175 121 37 DID 1,661	Yds/Att 0.8 NOT PLAY 16.0 7.3 4.2 4.0 2.9 5.9 5.4 8.5 6.0 5.2 5.0 3.4 NOT PLAY 5.1 Yds/Att 5.1 5.4	TD 0 0 2 2 2 0 0 2 1 2 0 0 0 0 0 9 9 TD 9 0	Int 0 0 0 1 0 0 0 0 1 0 0	Lg 4 16 52 18 26 14 44t 27 34t 27 31 53	Sk 1 0 2 2 2 2 4 3 0 0 1 5 1 2 2 Sk 25 2	Lst 1 0 6 10 19 5 27 20 0 10 31 12 5 146	Rtg 39.6 118.8 107.6 72.5 60.4 43.9 63.3 104.9 29.2 54.0 65.9 Rtg 65.9 52.4
GRA Date 9/10 9/17 10/8 10/15 10/22 11/5 11/13 11/19 11/23 12/10 12/17 12/24 12/31 SEASO GRA REGUI 2006 2007 2008	Opponent BALTIMORE at Atlanta CAROLINA at New Orleans CINCINNATI PHILADELPHIA at N.Y. Giants NEW ORLEANS at Carolina WASHINGTON at Dallas at Pittsburgh ATLANTA at Chicago at Cleveland SEATTLE NTOTALS DKOWSKI'S LAR SEASON Opponent Tampa Bay Tampa Bay Cleveland	2006 GP 1 1 1 1 1 1 1 1 1 1 1 1 1	GAME GS 0 1 1 1 1 1 1 1 1 1 1 1 1	### Att 5 1 31 444 266 488 31 32 211 20 328 Att 24 11 328 Att 424 21 **Table 1.5 **Table 2.5 **Tab	Cmp 1 20 25 13 20 18 17 14 10 20 13 5 177 Cmp 177 13 7	Pet 20.0 100.0 64.5 56.8 50.0 41.7 58.1 53.1 66.7 50.0 54.2 45.5	Yds 4 DID 16 225 184 104 139 185 173 178 120 175 121 37 DID 1,661	Yds/Att 0.8 NOT PLAY 16.0 7.3 4.2 4.0 2.9 5.4 8.5 6.0 3.4 NOT PLAY NOT PLAY 5.1 Yds/Att 5.1 5.4 1.2	TD 0 0 2 2 0 0 0 0 0 9 9 0 0 0 0 0	Int 0 0 0 0 1 0 0 2 1 2 3 0 0 Int 9 1 3	Lg 4 16 52 18 26 14 44t 27 34t 53 24 25 17	Sk 1 0 2 2 2 2 4 3 0 0 1 5 1 2 2 5 Sk 2 5 2 4	Lst 1 0 6 10 19 5 5 27 20 0 0 31 12 5 5 146 144 18	Rtg 39.6 118.8 107.6 72.5 60.4 49.3 104.9 29.2 54.0 65.9 Rtg 65.9 2.8

BRUCE GRADKOWSKI

REGII	LAR SEASON													
Date	Opponent	GP	GS	Att	Cmp	Pct	Yds	Yds/Att	TD	Int	Lg	Sk	Lst	Rtg
2012	Cincinnati	2	0	11	5	45.5	65	5.9	0	0	44	0	0	64.6
2013	Pittsburgh	0	0	0	0	0.0	0	0.0	0	0	0	0	0	0.0
2014	Pittsburgh	1	0	0	0	0.0	0	0/0	0	0	0	0	0	0.0
2015	Pittsburgh						RESERVE/	INJURED L	IST					
NFL TO	ITALS	37	20	709	375	52.9	4,057	5.7	21	24	75t	53	333	65.8
STEEL	ERS TOTALS	1	0	0	0	0.0	0	0/0	0	0	0	0	0	0.0

REGULAR-SEASON SINGLE-GAME HIGHS:

Attempts: 48, at N.Y. Giants, 10/29/06; Completions: 25, vs. Cincinnati, 10/15/06; Completion Percentage (Min. 15 Comp.): 64.5, at New Orleans, 10/8/06; Passing Yards: 308, at Pittsburgh, 12/6/09; Yards/Attempt (Min. 10 Att.): 9.3, at Pittsburgh, 12/6/09; Touchdowns: 3, at Pittsburgh, 12/6/09; Interceptions: 3, at Pittsburgh, 12/6/09; Completion (Min. 10 Att.): 121.8, at Pittsburgh, 12/6/09; Rushing Attempts: 6, 4 times, last vs. Cincinnati, 11/22/09; Rushing Yards: 30, at Dallas, 11/26/09; Rushing Long: 21, at Dallas, 11/26/09; Rushing Touchdowns: n/a.

POSTSEASON

Opponent	GP	GS	Att	Cmp	Pct	Yds	Yds/Att	TD	Int	Le	Sk	Lst	Rtg
Tampa Bay				•		IN.	ACTIVE						
Cincinnati	0	0	0	0	0.0	0	0.0	0	0	0	0	0	0.0
Cincinnati	0	0	0	0	0.0	0	0.0	0	0	0	0	0	0.0
Pittsburgh	1	0	3	2	66.7	22	7.3	0	0	18	0	0	88.2
Pittsburgh						RESERVE	INJURED I	LIST					
TALS	1	0	3	2	66.7	22	7.3	0	0	18	0	0	88.2
RS TOTALS	1	0	3	2	66.7	22	7.3	0	0	18	0	0	88.2
	Tampa Bay Cincinnati Cincinnati Pittsburgh Pittsburgh TALS	Tampa Bay Cincinnati 0 Cincinnati 0 Pittsburgh 1 Pittsburgh TALS 1	Tampa Bay 0 0 Cincinnati 0 0 Cincinnati 0 0 Pittsburgh 1 0 Pittsburgh 1 0	Tampa Bay Cincinnati 0 0 0 Cincinnati 0 0 0 Pittsburgh 1 0 3 Pittsburgh TALS 1 0 3	Tampa Bay Cincinnati 0 0 0 0 0 Cincinnati 0 0 0 0 0 Pittsburgh 1 0 3 2 Pittsburgh TALS 1 0 3 2	Tampa Bay Cincinnati 0 0 0 0 0 0.0 Cincinnati 0 0 0 0 0 0.0 Pittsburgh 1 0 3 2 66.7 Pittsburgh TALS 1 0 3 2 66.7	Tampa Bay IN Cincinnati 0 0 0 0 0 0.0 0 Cincinnati 0 0 0 0 0 0.0 0 Cincinnati 0 0 3 2 66.7 22 Pittsburgh	Tampa Bay INACTIVE Cincinnati	Tampa Bay	Tampa Bay	Tampa Bay INACTIVE Cincinnati	Tampa Bay INACTIVE Cincinnati 0 0 0 0 0 0.0 0 0.0 0 0.0 0 0 0 0 Cincinnati 0 0 0 0 0 0.0 0 0.0 0 0 0 0 Cincinnati 0 0 3 2 66.7 22 7.3 0 0 18 0 Pittsburgh	Tampa Bay

NOTE: Gradkowski was inactive for one postseason game with Tampa Bay in 2007. He dressed but did not see action for one postseason game with Cincinnati in both 2011 and 2012.

	- Oant	LITTIOOI	IING TOTAL		
AR SEASON					
Team	Att	Yds	Avg	Lg	TD
Tampa Bay	41	161	3.9	14	0
Tampa Bay	7	20	2.9	13	0
Cleveland	1	2	2.0	2	0
0akland	18	108	6.0	21	0
0akland	12	41	3.4	12	0
Cincinnati	3	1	0.3	1	0
Cincinnati	4	(-2)	(-0.5)	0	0
Pittsburgh	0	0	0.0	0	0
Pittsburgh	2	-2	-1.0	0	0
Pittsburgh	RE	SERVE/	INJURED	LIST	
ALS	88	329	3.7	21	0
RS TOTALS	2	-2	-1.0	0	0
	AR SEASON Team Tampa Bay Tampa Bay Cleveland Oakland Cincinnati Cincinnati Pittsburgh Pittsburgh Pittsburgh Pittsburgh ALS	AR SEASON Team Att Tampa Bay 41 Tampa Bay 7 Cleveland 1 Oakland 18 Oakland 12 Cincinnati 3 Cincinnati 4 Pittsburgh 0 Pittsburgh 2 Pittsburgh RE ALS 88	Team	Team	Team Att Yds Avg Lg Tampa Bay 41 161 3.9 14 Tampa Bay 7 20 2.9 13 Cleveland 1 2 2.0 2 Oakland 18 108 6.0 21 Oakland 12 41 3.4 12 Cincinnati 3 1 0.3 1 Cincinnati 4 (-2) (-0.5) 0 Pittsburgh 0 0 0 0 Pittsburgh 2 -2 -1.0 0 Pittsburgh RESERVE/INJURED LIST LIST

POSTS	EASON						
Year	Team	Att	Yds	Avg	Lg	TI	ו
2007	Tampa Bay		IN	IACTIV	/E		
2011	Cincinnati	0	()	0.0	0	0
2012	Cincinnati	0	()	0.0	0	0
2014	Pittsburgh	0	()	0.0	0	0
2015	Pittsburgh	RE	SERVE	/INJU	RED LI	ST	
NFL TO	TALS	0	C)	0.0	0	0
STEELE	RS TOTALS	0	C)	0.0	0	0



DORAN GRANT CB

HEIGHT: 5-10 WEIGHT: 200 **COLLEGE:** Ohio State BORN: Nov. 30, 1992 BIRTHPLACE: Akron, Ohio HOW ACQUIRED: D4 - '15 (#121) NFL EXPERIENCE: 2nd year

[3-0/0-0]: Promoted to the Steelers' active PRO roster from the practice squad on November 4, 2015...signed to the Steelers' practice squad on September 7, 2015...released by the Steelers on September 6, 2015...originally drafted by the Steelers in the fourth round (121st overall) of the 2015 NFL Draft.

pass breakups...in 2014, was named first-team All-Big Ten as he helped lead his team to a National Championship...earned honorable mention All-Big Ten accolades in 2013...majored in sociology.

(3-0/0-0): Played in three regular-season 2015 games...made his NFL debut 12/13 at Cincinnati...inactive 11/8 vs. Oakland and 11/29 at Seattle...inactive due to a groin injury 1/3 at Cleveland...inactive in the postseason 1/9 at Cincinnati and 1/17 at Denver...dressed but did not play 11/15 vs. Cleveland and 12/6 vs. Indianapolis...signed to the Steelers' active roster from the team's practice squad on November 4, 2015.

PERSONAL

Attended St. Vincent-St. Mary High School (Akron, Ohio)...was named all-

state twice during a career that included 203 tackles and six interceptions on defense, and 88 receptions for 1,115 yards with 25 touchdowns on offense... selected to play in the Under Armour All-American Game, Ohio North-South Classic and Big 33 Game... named USA Today's All-USA...a Dapper Dan selection... was the 2010 Ohio state champion in the 110-meter hurdles (outdoor) and 60-meter hurdles indoors...was also a basketball letterman...son of Tonya Grant and Ted Jones...his father was a receiver at Michigan State, where he recorded 118 receptions for 1,678 yards, and averaged 5.62 receptions per game...Full name: Doran Fitzgerald Grant.

Played in 54 career games with 30 starts COLLEGE at Ohio State (2011-14)...recorded 146 tackles, 4.0 TFLs, one sack, nine interceptions and 20

Date	Opponent	GP	GS	T	AT	TOT	Sacks	Yds	Int/Yds	PD	FF	FF
9/10	at New England					PR.	ACTICE SQL	JAD				
9/20	SAN FRANCISCO					PR.	ACTICE SQL	JAD				
9/27	at St. Louis					PR.	ACTICE SQL	JAD				
10/1	BALTIMORE					PR.	ACTICE SQL	JAD				
10/12	at San Diego					PR.	ACTICE SQL	JAD				
10/18	ARIZONA					PR.	ACTICE SQL	JAD				
10/25	at Kansas City					PR.	ACTICE SQL	JAD				
11/1	CINCINNATI					PR.	ACTICE SQL	JAD				
11/8	OAKLAND						INACTIVE					
11/15	CLEVELAND					D	ID NOT PLA	Y				
11/29	at Seattle						INACTIVE					
12/6	INDIANAPOLIS					D	ID NOT PLA	Y				
12/13	at Cincinnati	1	0	0	0	0	0.0	0.0	0/0	0	0	(
12/20	DENVER	1	0	0	0	0	0.0	0.0	0/0	0	0	C
12/27	at Baltimore	1	0	0	0	0	0.0	0.0	0/0	0	0	C
1/3	at Cleveland						INACTIVE					
NFL TO	TALS	3	0	0	0	0	0.0	0.0	0/0	0	0	C
POSTS	EASON											
1/9	at Cincinnati						INACTIVE					
1/17	at Denver						INACTIVE					
NFL TO	TALS	0	0	0	0	0	0.0	0.0	0/0	0	0	(



LADARIUS GREEN TE

HEIGHT: 6-6 WEIGHT: 240 COLLEGE: Louisiana-Lafavette BORN: May 29, 1990

BIRTHPLACE: Pensacola, Fla. HOW ACQUIRED: UFA - '16 (from San Diego) NFL EXPERIENCE: 5th year

(47-26/2-2): Signed a four-year contract with PRO the Steelers as an unrestricted free agent (from San Diego) on March 10, 2016...originally drafted by the Chargers in the fourth round (110th overall) of the 2012 NFL Draft.

2015

(13-11) (SD): Played in 13 regular-season games with a career-high 11 starts...set

single-season career highs in receptions (37), receiving yards (429) and receiving touchdowns (4)...added two special teams tackles (one, 9/13 vs. Detroit and 10/12 vs. Pittsburgh)...inactive due to a concussion 9/27 at Minnesota and 11/9 vs. Chicago due to an ankle injury...placed on the Chargers' Reserve/Injured List on December 28, and missed the remainder of the season due to an ankle injury.

9/13 vs. Detroit: Set a single-game career-high with five receptions, one of which was a 13-yard touchdown... added a season-high 74 receiving yards.

10/4 vs. Cleveland: Caught a 19-yard touchdown.

10/18 at Green Bay: Registered a 19-yard touchdown reception.

10/25 at Oakland: Recorded a season-long reception of 31 yards that went for a touchdown...marked his seventh career touchdown reception.

(14-4) (SD): Played in 14 games with four 2014 starts...totaled 19 receptions for 226 yards... dressed but did not play 9/28 vs. Jacksonville due to a hamstring injury...recorded four special teams tackles during the regular season (three, 11/23 vs. St. Louis, and one 10/23 at Denver)...inactive due to a

9/21 at Buffalo: Recorded four receptions for a seasonhigh 64 yards.

concussion/ankle injury 12/14 vs. Denver.

[16-10/2-2] (SD): Saw action in a career-best 16 games with 10 starts during the regular season...averaged 22.1 yards per reception on 17 receptions (376 yards) with three receiving touchdowns...recorded a career-long reception of 60 yards that went for a touchdown...added a single-season career-high with 10 special teams tackles (three, 10/14

vs. Indianapolis, two, 12/8 vs. N.Y. Giants, and one, 9/29 vs. Dallas, 11/3 at Washington, 11/24 at Kansas City, 12/22 vs. Oakland and 12/29 vs. Kansas City)... started both postseason contests, registering five receptions for 41 yards with one receiving touchdown.

11/17 at Miami: Totaled a single-game career-high with 81 receiving yards.

11/24 at Kansas City: Recorded the first receiving touchdown of his career, a 60-yarder...marked his longest career reception.

12/1 vs. Cincinnati: Registered a 30-yard touchdown reception.

12/29 vs. Kansas City: Caught a 22-yard touchdown.

AFC Wild Card Game 1/5 at Cincinnati: Recorded single-game postseason highs in receptions (3) and receiving yards (34)...added his first career postseason touchdown reception, a four-yarder.

2012

(4-1) (SD): Saw action in four games with one start as a rookie...totaled four receptions for 56 yards...inactive for 12 games.

9/16 vs. Tennessee: Recorded his first career reception, a 31-yarder.

COLLEGE

Played at Louisiana-Lafayette (2008-11), seeing action in 43 games with 29 starts...

was a three-time All-Sun Belt selection (first team in 2010-11 and second team in 2009)...in 2011, was named to the Mackey Award Watch List (nation's top tight end), and chosen for the Biletnikoff Award Watch List (nation's premier receiver), becoming the first player to make both lists in the same season in college football history...as a freshman in 2008, was named freshman All-American third-team by The NFL Draft Report...recorded 149 receptions for 2,201 yards with 22 receiving touchdowns in his collegiate career, all of which are school records by a tight end...at the time he left, his 149 receptions ranked fifth, his 2,201 receiving yards ranked fourth and his 22 receiving touchdowns ranked second in school annals... his 13 receptions vs. Louisiana-Monroe in 2011 are the most ever in a game by a tight end in Sun Belt Conference

LADARIUS GREEN

60t 3

history...his 91-yard reception vs. Troy in 2009 was the third-longest reception in school history...earned his bachelor's degree in finance.

PERSONAL

Attended Booker T. Washington Senior High School (Pensacola, Fla.)...was a

three-year starter as a wide receiver...named to the Class 5A All-District I team as a senior...added secondteam all-area honors as a junior...selected to play in the 2007 Pensacola All-Star Classic...also competed in track and field...was born in Berlin, Germany, while his parents served in the Army...son of Shannon Robinson.

Date	Opponent	GP	GS	Rec	Yds	Avg	Lg	TD
9/13	DETROIT	1	1	5	74	14.8	22	1
9/20	at Cincinnati	1	1	5	47	9.4	12	0
9/27	at Minnesota			INA	CTIVE			
10/4	CLEVELAND	1	0	4	53	13.3	19t	1
10/12	PITTSBURGH	1	1	5	50	10.0	24	0
10/18	at Green Bay	1	1	3	35	11.7	19t	1
10/25	OAKLAND	1	1	4	45	11.3	31t	1
11/1	at Baltimore	1	1	1	10	10.0	10	0
11/9	CHICAGO			INA	CTIVE			
11/22	KANSAS CITY	1	1	1	9	9.0	9	0
11/29	at Jacksonville	1	0	1	19	19.0	19	0
12/6	DENVER	1	1	2	21	10.5	16	0
12/13	at Kansas City	1	1	2	26	13.0	22	0
12/20	MIAMI	1	1	2	13	6.5	7	0
12/24	at Oakland	1	1	2	27	13.5	14	0
1/3	at Denver	RE	SER	VE/I	NJURE	D LIST	Г	
SEASON	N TOTALS	13	11	37	429	11.6	31t	4

GREEN'S 2014 GAME-BY-GAME STATISTICS

Date	Opponent	GP	GS	Rec	Yds	Avg	Lg	TD
9/8	at Arizona	1	0	2	24	12.0	20	0
9/14	SEATTLE	1	1	0	0	0.0	0	0
9/21	at Buffalo	1	0	4	64	16.0	26	0
9/28	JACKSONVILLE		D	ID N	OT PL	AY		
10/5	N.Y. JETS	1	1	1	8	8.0	8	0
10/12	at Oakland	1	0	4	60	15.0	27	0
10/19	KANSAS CITY	1	0	0	0	0.0	0	0
10/23	at Denver	1	0	1	9	9.0	9	0
11/2	at Miami	1	1	0	0	0.0	0	0
11/16	OAKLAND	1	1	1	11	11.0	11	0
11/23	ST. LOUIS	1	0	2	34	17.0	28	0
11/30	at Baltimore	1	0	2	1	0.5	3	0
12/7	NEW ENGLAND	1	0	2	15	7.5	11	0
12/14	DENVER			INA	CTIVE			
12/20	at San Francisco	1	0	0	0	0.0	0	0
12/28	at Kanas City	1	0	0	0	0.0	0	0
SEASON	N TOTALS	14	4	19	226	11.9	28	0

GREEN'S 2013 GAME-BY-GAME STATISTICS

Date	Opponent	GP	GS	Rec	Yds	Avg	Lg	TD
9/9	HOUSTON	1	0	0	0	0.0	0	0
9/15	at Philadelphia	1	0	0	0	0.0	0	0
9/22	at Tennessee	1	1	2	48	24.0	34	0
9/29	DALLAS	1	0	0	0	0.0	0	0

GRE	EN'S 2013 GAM	E-BY-	GAM	E STA	TISTIC	(Contir	ued)	
Date	Opponent	GP	GS	Rec	Yds	Avg	Lg	TD
10/6	at Oakland	1	1	0	0	0.0	0	0
10/14	INDIANAPOLIS	1	0	1	25	25.0	25	0
10/20	at Jacksonville	1	0	2	40	20.0	27	0
11/3	at Washington	1	1	1	10	10.0	10	0
11/10	DENVER	1	1	1	25	25.0	25	0
11/17	at Miami	1	1	4	81	20.3	35	0
11/24	at Kansas City	1	0	3	80	26.7	60t	1
12/1	CINCINNATI	1	1	2	45	22.5	30t	1
12/8	N.Y. GIANTS	1	1	0	0	0.0	0	0
12/12	at Denver	1	- 1	n	Π	nη	Π	n

12/29 KANSAS CITY SEASON TOTALS **POSTSEASON**

12/22 OAKLAND

1/5 at Cincinnati 1 1 3 34 11.3 22 1 2 7 3.5 5 0 1/12 at Denver 1 1 POSTSEASON TOTALS 41 8.2 22 1

376 22.1

1 1 0 0 0.0 0 0

1 1 1 22 22.0 22t 1

16 10

GRE	EN'S 2012 GAMI	E-BY-	GAM	E STAT	TISTICS			
Date	Opponent	GP	GS	Rec	Yds	Avg	Lg	TD
9/10	at Oakland			INA	CTIVE			
9/16	TENNESSEE	1	0	1	31	31.1	31	0
9/23	ATLANTA			INA	CTIVE			
9/30	at Kansas City			INA	CTIVE			
10/7	at New Orleans			INA	CTIVE			
10/15	DENVER			INA	CTIVE			
10/28	at Cleveland			INA	CTIVE			
11/1	KANSAS CITY			INA	CTIVE			
11/11	at Tampa Bay			INA	CTIVE			
11/18	at Denver	1	0	3	25	8.3	12	0
11/25	BALTIMORE	1	1	0	0	0.0	0	0
12/2	CINCINNATI	1	0	0	0	0.0	0	0
12/9	at Pittsburgh			INA	CTIVE			
12/16	CAROLINA			INA	CTIVE			
12/23	at N.Y. Jets			INA	CTIVE			

GREEN'S CAREER TOTALS

R	Ē	G	U	LA	R	S	Ē.	A	S	0	N	
								_				_

12/30 OAKLAND

SEASON TOTALS

Year	Team	GP	GS	Rec	Yds	Avg	Lg	TD
2012	San Diego	4	1	4	56	14.0	31	0
2013	San Diego	16	10	17	376	22.1	60t	3
2014	San Diego	14	4	19	226	11.9	28	0
2015	San Diego	13	11	37	429	11.6	31t	4
NFL TO	TALS	47	26	771	1,087	14.1	60t	7

INACTIVE

14.0

0

Career Special Teams Tackles (16): 10 in '13, 4 in '14, and 2 in '15. Additional Statistics: Recovered one fumble on special teams 12/22/13 vs. 0akland.

REGULAR-SEASON SINGLE-GAME HIGHS:

Receptions: 5, three times, last vs. Pittsburgh, 10/12/15; Yards: 81, at Miami, 11/17/13; Avg. (Min. 4 Rec.): 20.3, at Miami, 11/17/13; Long: 60t, at Kansas City, 11/24/13; Touchdowns: 1, 7 times, last vs. Oakland, 10/25/15.

POSTSEASON

Year	Team	GP	GS	Rec	Yds	Avg	Lg	TD
2013	San Diego	2	2	5	41	8.2	22	1
NFL TO	ITALS	2	2	5	41	8.2	22	1



XAVIER GRIMBLE TE

HEIGHT: 6-4
WEIGHT: 261
COLLEGE: USC
BORN: Sept. 22, 1992

BIRTHPLACE: Las Vegas, Nev. HOW ACQUIRED: FA – '15 NFLEXPERIENCE: 1st year

(0-0/0-0): Signed a Reserve/Future contract with the Steelers on January 18, 2016...signed to the Steelers' practice squad on September 7, 2015... released by the San Francisco 49ers on September 5, 2015....added to the 49ers' offseason roster on December 30, 2014...added to the 49ers' practice squad on December 16, 2014...released from the New England Patriots' practice squad on November 28, 2014...added to the Patriots' practice squad on November 26, 2014... released from the 49ers' practice squad on November 18, 2014...added to the 49ers' practice squad on September 15, 2014...released by the N.Y. Giants on August 26, 2014... originally signed with the Giants as an undrafted rookie free agent on May 15, 2014.

2015

(0-0) (PIT): Spent the entire season on the Steelers' practice squad.

2014

(0-0) (SF/NE): Spent time on the 49ers' and Patriots' practice squads.

COLLEGE

Played in 35 games at USC (2010-13)... totaled 69 receptions for 731 yards with

11 receiving touchdowns...in 2012, set single-season career highs in receptions (29) receiving yards (316) and receiving touchdowns (5)...majored in economics.

PERSONAL

Attended Bishop Gorman High School (Las Vegas, Nev.)...his 2009 honors

included: Parade All-American, Under Armour All-American, Super Prep All-American, Prep Star All-American, Scout.com All-American first team, All-State 4A and All-Southwest District Offensive MVP...as a senior tight end, recorded 39 receptions for 709 yards with nine touchdowns, as he helped lead his team to a 15-0 record and a state championship...helped lead his team to a state championship as a sophomore in 2007...also played basketball.



JACOB HAGEN S

HEIGHT: 6-3 WEIGHT: 205 COLLEGE: Liberty BORN: March 16, 1992 BIRTHPLACE: Orange Park, Fla. HOWACQUIRED: FA – '16 NFLEXPERIENCE: 1st Year

(0-0/0-0): Signed a Reserve/Future Contract with the Steelers on January 20, 2016... released from the St. Louis Rams' practice squad on September 15, 2015...added to the Rams' practice squad on September 6, 2015...released by the Rams on September 5, 2015...originally signed with the Rams as an undrafted rookie free agent on May 8, 2015.

2015

(0-0) (STL): Spent one week on the Rams' practice squad.

COLLEGE

Saw action in 41 career games at Liberty (2010-14)...recorded 245 tackles,

the most by a Flames' defender since the 2008 season... recorded 15 career interceptions, which ranks fifth in program history and second in Big South history...earned numerous honors as a senior, including AP FCS All-America first team, FCS ADA All-America first team FCS ADA Top Collegiate Defensive Back and Big South first-team all-conference...majored in sport management.

PERSONAL Attended Orange Park High School (Orange Park, Fla.)...named all-con-

ference, all-county and all-district his junior and senior seasons...named the team's best defensive back and earned All-First Coast honors as a senior...son of Dan and Ilona Hagen.



RYAN HARRIS OT

HEIGHT: 6-5
WEIGHT: 302
COLLEGE: Notre Dame
BORN: March 11, 1985

BIRTHPLACE: Minneapolis, Minn.
HOWACQUIRED: UFA – '16
(from Denver)
NFLEXPERIENCE: 9th year

PRO (110-70/5-3): Signed a two-year contract with the Steelers as an unrestricted free

agent (from Denver) on March 15, 2016...signed a oneyear contract with the Broncos as an unrestricted free agent (from Kansas City) on May 29, 2015...signed with the Chiefs on July 24, 2014...re-signed a one-year contract with the Houston Texans on April 9, 2013... signed with the Texans on September 2, 2012...released by the Denver Broncos on August 31, 2012...signed with the Broncos on January 2, 2012...released by the Philadelphia Eagles on September 3, 2011...signed a one-year contract with the Eagles as an unrestricted free agent (from Denver) on August 2, 2011...originally drafted by the Broncos in the third round (70th overall) of the 2007 NFL Draft.

(16-16/3-3) (DEN): Started all 16 games during the regular season for the second time in his career...helped block for Denver's offense to produce 4,216 gross passing yards and 1,718 rushing yards during the regular season...during the regular season, committed just one penalty and allowed only 2.0 sacks...was part of an offensive line that allowed zero sacks in back-to-back games (10/18 at Cleveland and 11/1 vs. Green Bay)...started all three postseason contests, his first career postseason starts...was part of an offensive line that helped lead the team to victory in Super Bowl 50.

(16-15) (KC): Started 15-of-16 games played...was part of an offensive line that helped block for RB Jamaal Charles to rush for 1,033 yards and for QB Alex Smith to pass for 3,265 yards and register a passer rating of 93.4.

(16-3) (HOU): Played in 16 games with three starts...helped block for a Texans' offense that totaled 4,183 gross passing yards and 1,743 rushing yards.

(16-2/2-0) (HOU): Saw action in 16 games with two starts during the regular season... was part of an offensive line that helped block for QB Matt Schaub to throw for 4,008 yards and for RB Arian Foster to rush for 1,424 yards with 15 rushing touch-

downs during the regular season...saw action in both postseason contests...was part of an offensive that helped block for the Texans' offense to average 302.5 gross passing yards per game and for Foster to average 115.0 rushing yards per game during the postseason.

[0-0/0-0]: Spent time in training camp with the Eagles before being released on September 3...was not on an NFL roster for the remainder of the season.

[11-10] (DEN): Started 10-of-11 games played...was called for only two penalties during the season...inactive due to an ankle injury 9/12 vs. Jacksonville, 9/19 vs. Seattle and 9/26 vs. Indianapolis...dressed but did not play 10/17 vs. N.Y. Jets and 10/24 vs. Oakland.

(8-8) (DEN): Started all eight games played... inactive due to a toe injury 11/9 vs. Pittsburgh, 11/15 at Washington, 11/22 vs. San Diego and 11/26 vs. N.Y. Giants...placed on the Broncos' Reserve/Injured List due to a toe injury on December 9.

[16-16] (DEN): Started all 16 games for the first time in his career...allowed only 2.5 sacks on the season and was called for just two penalties...was part of an offensive line that allowed only 12.0 sacks, which were the fewest sacks allowed in the NFL...helped block for QB Jay Cutler to throw for a single-season career-high 4,526 yards.

(11-0) (DEN): Played in the final 11 games as a rookie...inactive for the first five games.

COLLEGE

Started all 45 games played (eight at RT and 37 at LT) at Notre Dame (2003-06)...named to the 2006 Outland Trophy watch list... as a sophomore in 2004, was named Notre Dame's offensive linemen of the year...in 2003, became only the third true freshman in school history to start on the offensive line, as he earned first-team Freshman All-American honors by Rivals.com and second-team Freshman All-American honors by The Sporting News... majored in political science and economics.

RYAN HARRIS

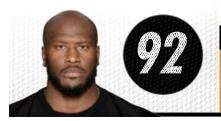
PERSONAL

Attended Cretin-Derham Hall High School (St. Paul, Minn.)...was a three-

year starter on both the offensive and defensive lines... named a USA Today All-American following his senior season...earned all-state and all-metro honors in football as a junior and a senior...did not allow a single sack in his final two years...played in the 2003 U.S. Army All-American Bowl...also lettered in wrestling, where he was a two-year letterman and an all-conference honoree...Full name: Ryan Emerson Wilcox Harris.

HAR	RIS' CAREER	TOTALS	
Year	Team	GP	GS
2007	Denver	11	0
2008	Denver	16	16
2009	Denver	8	8
2010	Denver	11	10
2012	Houston	16	2
2013	Houston	16	3
2014	Kansas City	16	15
2015	Denver	16	16
NFL TO	TALS	110	70

HAR	HARRIS' CAREER POSTSEASON TOTALS								
Year	Team	GP	GS						
2012	Houston	2	0						
2015	Denver	3	3						
NFL TO	ITALS	5	3						



JAMES HARRISON LB

HEIGHT: 6-0 WEIGHT: 242 COLLEGE: Kent State BORN: May 4, 1978 BIRTHPLACE: Akron, Ohio HOW ACQUIRED: FA - '14
NFL EXPERIENCE: 14th year



CAREER HIGHLIGHTS

Has the most multi-sack games in Steelers' history [18] and second-most sacks [74.5] since sacks became an official statistic in 1982.

Returned an interception 100 yards for a touchdown in Super Bowl XLIII, the longest interception return in Super Bowl history.

Selected as the NFL's Defensive Player of the Year and Linebacker of the Year by NFL Alumni in 2008.

Earned five straight Pro Bowl selections (2007-11).

Named first-team Associated Press All-Pro twice (2008 and 2010) and second-team Associated Press All-Pro twice (2007 and 2009).

Named AFC Defensive Player of the Month twice (October 2009 and November 2007).

Named AFC Defensive Player of the Week three times (Week 2, 2010, Week 5, 2009 and Week 11, 2008).

Received GMC Sierra Defensive Player of the Week honors three times (Weeks 11 and 13, 2008 and Week 9, 2007).

Named Steelers' MVP back-to-back years (2007-08).

Named to *Pro Football Weekly's* and to the PFWA's All-NFL Team, *The Sporting News'* All-Pro Defense and *Pro Football Weekly's* Midseason All-Pro Team in 2010.

Selected to *Pro Football Weekly's* Midseason All-Pro Team in 2009.

Tabbed *Pro Football Weekly's* and the PFWA's Defensive Player of the Year, named to *Pro Football Weekly's* and to the PFWA's All-NFL Team and All-AFC Team, named a *Sporting News* All-Pro and named a *Sports Illustrated* All-Pro in 2008.

Named to *Pro Football Weekly's* and to the PFWA's All-AFC Team in 2007.

JAMES HARRISON

[172-110/16-9]: Signed a two-year contract PRO with the Steelers on March 22, 2015...signed with the Steelers on September 23, 2014 ... retired as a Steeler on September 5, 2014...released by the Cincinnati Bengals on March 14, 2013...signed a two-year contract with the Bengals on April 23, 2013...released by the Steelers on March 9, 2013...re-signed a six-year contract with the Steelers on April 9, 2009...re-signed a four-year contract with the Steelers on April 13, 2006...signed with the Steelers as an unrestricted free agent (from Baltimore) on July 28, 2004...signed to the Ravens' offseason roster on February 10, 2004... spent time with the Rhein Fire of NFL Europe during the 2003-2004 seasons...released from the Steelers' practice squad on October 7, 2003...signed to the Steelers' practice squad on September 17, 2003...released by the Steelers on September 13, 2003...promoted to the Steelers' active roster from the team's practice squad on December 17, 2002...signed to the Steelers' practice squad on September 3, 2002...released by the Steelers on September 1, 2002...originally signed with the Steelers as an undrafted rookie free agent on April 22, 2002.

2015

(15-1/2-0): Played in 15 games with one start during the regular season...totaled 5.0

sacks and two forced fumbles...became the second Steeler since 1987 (Greg Lloyd) to record 30 forced fumbles...inactive 11/15 vs. Cleveland due to a knee injury...saw action in both postseason contests, as he led the team with 2.0 postseason sacks.

10/1 vs. Baltimore: Joined Jason Gildon (77.0) as the just the second player in team history to record 70.0 sacks since sacks became an official statistic in 1982.

10/18 vs. Arizona: Started his first game of the season in place of injured LB Jarvis Jones...sacked QB Carson Palmer for a seven-yard loss...also forced a fumble.

12/6 vs. Indianapolis: Totaled 3.0 sacks with one forced fumble, the 30th forced fumble of his career on defense...marked his sixth career game during the regular season that he recorded at least 3.0 sacks in a single game and the first time since he recorded 3.0 against Cincinnati on December 4, 2011...marked his 18th career multi-sack game.

1/3 at Cleveland: Picked off QB Austin Davis in the third quarter, his first interception of the season and first since November 17, 2013...tied a career-high with two pass breakups.

AFC Wild Card Game 1/9 at Cincinnati: Sacked QB AJ McCarron in the first quarter.

AFC Divisional Playoff 1/17 at Denver: Sacked QB Peyton Manning for a seven-yard loss, increasing his postseason sack total as a Steeler to 8.5, the second-most by a Steeler since sacks became an official statistic in 1982...with 2.0 sacks in the postseason, now has three postseasons with multiple sacks (2007 and 2010).

2014

(11-4/1-1) (PIT): Saw action in 11 games with four starts in the regular season... started the lone postseason contest...inactive due to a knee injury Weeks 14-15.

10/26 vs. Indianapolis: Sacked QB Andrew Luck twice for a loss of 15 yards.

11/2 vs. Baltimore: Marked only the second time in his career (2009) that he recorded multiple sacks in back-to-back games.

12/21 vs. Kansas City: Returned to the starting lineup after missing two games due to a knee injury...recorded 1.5 sacks.

2013

(15-10/1-0) (CIN): Saw action in 15 games with 10 starts for Cincinnati...also saw action

in the team's lone playoff contest...totaled 30 tackles, 2.0 sacks, one interception and one fumble recovery in the regular season.

10/13 at Buffalo: Recorded his first sack of the season.

10/27 vs. N.Y. Jets: Totaled a season-high six tackles and added his second sack of the year.

11/10 at Baltimore: Recovered his first fumble of the season and the eighth of his career.

11/17 vs. Cleveland: Recorded his sixth career interception.

2012

(13-13) (PIT): Started the final 13 games after being inactive due to a knee injury for the first three games...totaled 71 tackles, 6.0 sacks and two forced fumbles...his six sacks tied for the team lead.

10/7 vs. Philadelphia: Made his season debut, starting at ROLB...finished with a game-high four quarterback pressures.

10/11 at Tennessee: Sacked OB Matt Hasselbeck for an eight-yard loss to hold the Titans to a field goal on their first drive of the game...tied DE Keith Willis for the third-most sacks (59.0) by a Steeler since sacks became an official statistic in 1982.

JAMES HARRISON

11/18 vs. Baltimore: Sacked OB Joe Flacco for a threeyard loss on third-and-two with less than two minutes remaining in the fourth quarter...tied Joey Porter for the second-most sacks by a Steeler since sacks became an official statistic in 1982

11/25 at Cleveland: Sacked QB Brandon Weeden for an eight-yard loss on the Browns' first play of their second drive of the game...now passed Porter for the second-most sacks by a Steeler since sacks became an official statistic in 1982...registered a season-high 11 tackles...marked the first time he recorded 10 or more tackles since 10/17/10 vs. Cleveland (14 tackles).

12/2 at Baltimore: Registered a sack and a forced fumble of QB Joe Flacco at the Baltimore 27-yard line early in the fourth quarter...the Steelers converted the turnover into a touchdown on their ensuing drive.

12/16 at Dallas: Forced a fumble of RB DeMarco Murray that was recovered by DE Brett Keisel when the Cowboys were at the Steelers' seven-yard line...added three QB pressures.

12/23 vs. Cincinnati: Recorded a sack for a zeroyard loss.

12/30 vs. Cleveland: Tied a season-high with 11 tackles...recorded a two-yard sack on QB Thad Lewis on a third-and-six...the Browns missed a FG on the next play.

(11-11/1-1) (PIT): Started 11 regular-season 2011 games...missed four regular-season games

(Weeks 5-8) due to an eye injury and one game due to a suspension (Week 15 at San Francisco)...finished the regular season 9.0 sacks...added 17 QB pressures, one pass breakup and two forced fumbles...started the lone postseason contest.

9/18 vs. Seattle: Registered his first sack of the season, a four-yarder...became the sixth player in Steelers' history to record 50.0 sacks.

9/25 at Indianapolis: Forced a fumble on a sack in the fourth quarter that S Troy Polamalu returned for a touchdown.

11/6 vs. Baltimore: Started at ROLB after missing the previous four games due to an eye injury...had nine tackles and six QB pressures...recorded 3.0 sacks for minus-11 yards...passed Greg Lloyd (53.5) for the fourth-most sacks by a Steelers' player since sacks became an official statistic in 1982...forced a fumble on a sack of QB Joe Flacco in the fourth guarter.

12/4 vs. Cincinnati: Finished with 3.0 sacks...posted a six-yard sack late in the first half, and he had an eight-yard sack and a 10-yard sack in the third quarter...became the third Steeler to register at least three sacks multiple times in one season.

12/24 vs. St. Louis: Recorded five tackles and three QB pressures...added one sack for minus-six yards.

AFC Wild Card Game 1/8 at Denver: Started at ROLB... had five tackles and one QB pressure.

(16-16/3-3) (PIT): Started all 16 regular-2010 season games...finished the season with

100 tackles, which tied a career high...finished with 10.5 sacks, marking the third consecutive season he had double-digit sacks...became the first player in team history to record at least 10.0 sacks in three straight seasons...led the team with 32 QB pressures and six forced fumbles...added two interceptions, three pass breakups and one fumble recovery...started all three postseason contests...finished the postseason with 15 tackles and 4.0 sacks, including 3.0 in the AFC Divisional Playoff vs. Baltimore.

9/12 vs. Atlanta: Had one sack for a five-yard loss.

9/19 at Tennessee: Named AFC Defensive Player of the Week...finished with nine tackles, 2.0 sacks, two forced fumbles and one fumble recovery...had an 11-yard sack in the third quarter...had a five-yard sack later in the third quarter, where he forced his first fumble of the season.

10/3 vs. Baltimore: Had one forced fumble.

10/17 vs. Cleveland: Had a career-best 14 tackles... forced a fumble in the second quarter...had 2.0 sacks and one pass breakup.

10/24 at Miami: Recorded his first interception of the season near the end of the fourth quarter.

10/31 at New Orleans: Posted a 10-yard sack late in the first half...had three QB pressures.

11/8 at Cincinnati: Had one sack for an eight-yard loss.

11/21 vs. Oakland: Posted his second interception of the season...forced a fumble on a seven-yard sack in the second quarter...posted a 12-yard sack on the Raiders' first drive of the second half.

11/28 at Buffalo: Recorded a seven-yard sack in the third quarter...forced his sixth fumble of the season.

12/23 vs. Carolina: Posted a six-yard sack in the third quarter.

AFC Divisional Playoff 1/15 vs. Baltimore: Had seven tackles, two QB pressures and two pass breakups... registered 3.0 sacks, which ties the team-record for most sacks in a single postseason game...marked his first career postseason game with 3.0 sacks...had a five-yard sack in the in the third quarter...added a seven yard sack later in the third quarter...posted a nine-yard sack in the fourth quarter.

AFC Championship Game 1/23 vs. N.Y. Jets: Had seven tackles...was part of a defense that held the Jets to 70 yards rushing.

Super Bowl XLV 2/6 vs. Green Bay: Had one sack for a six-yard loss.

2009

(16-16) (PIT): Started all 16 games...totaled 10.0 sacks and five forced fumbles.

9/10 vs. Tennessee: Forced a fumble on TE Bo Scaife on the opening possession of the third quarter.

9/20 at Chicago: Forced a fumble on RB Matt Forte in the fourth quarter.

10/4 vs. San Diego: Registered five tackles, 2.0 sacks, three QB pressures and one forced fumble.

10/11 at Detroit: Forced one forced fumble and had three QB pressures.

10/25 vs. Minnesota: Registered seven tackles with 2.0 sacks

11/15 vs. Cincinnati: Recorded one sack and two QB pressures.

11/22 at Kansas City: Logged six tackles, two QB pressures and one sack.

12/27 vs. Baltimore: Forced one fumble.

2008

(15-15/3-3) (PIT): Started 15 regularseason games...inactive 12/28 vs. Cleve-

land due to a hip injury...totaled a career-high 100 tackles...established a franchise record with a career-high 16.0 sacks...set a career high with seven forced fumbles...added 12 special teams tackles (three, 9/14 at Cleveland, two, 10/27 vs. N.Y. Giants and 11/3 at Washington, and one, 9/7 vs. Houston, 9/29 vs. Baltimore, 11/9 vs. Indianapolis, 11/30 at New England and 12/7 at Dallas)...started all three postseason games...finished the postseason with 13 tackles, one

sack and one pass breakup...his 100-yard interception return for a touchdown on the final play of the first half of Super Bowl XLIII is the longest interception return in Super Bowl history, and is the longest play in Steelers' postseason history.

9/7 vs. Houston: Led the team with 10 tackles and 3.0 sacks...forced a fumble in the fourth quarter which was recovered by LB LaMarr Woodley and led to a FG that put the Steelers up 38-10.

9/29 vs. Baltimore: Led the team with eight tackles, 2.5 sacks and two quarterback pressures...forced a fumble on QB Joe Flacco in the third quarter which was recovered by Woodley for a touchdown.

10/5 at Jacksonville: Finished with four tackles, including a key six-yard sack and forced fumble on QB David Garrard on the Jaguars' final possession.

10/19 at Cincinnati: Recorded 2.0 sacks on QB Ryan Fitzpatrick...led the team with five QB pressures.

10/26 vs. New York Giants: Led the team with a seasonhigh seven QB pressures...handled the team's longsnapping duties after LS Greg Warren left the game with a knee injury.

11/3 at Washington: Finished with nine tackles and 1.5 sacks.

11/9 vs. Indianapolis: Registered a season-high 11 tackles...had one sack and five QB pressures.

11/16 vs. San Diego: His second quarter sack on QB Philip Rivers forced a fumble in the end zone that resulted in a safety...recorded an interception at the end of the first half and returned it 33 yards...added three QB pressures.

11/30 at New England: Finished with eight tackles... recorded 2.0 sacks and two forced fumbles.

12/7 vs. Dallas: Registered seven tackles, one sack, two QB pressures and one forced fumble, his seventh forced fumble of the season.

12/21 at Tennessee: Totaled 100 tackles in a season for the first time in his career...had one QB pressure... his sack of QB Kerry Collins in the third quarter gave him 16 for the season, breaking the team's single-season record previously shared with LB Mike Merriweather.

AFC Divisional Playoff 1/11 vs. San Diego: Finished with three tackles and had one QB pressure...recorded a sack in the fourth quarter.

JAMES HARRISON

AFC Championship Game 1/18 vs. Baltimore: Finished with six tackles and three QB pressures.

Super Bowl XLIII 2/1 vs. Arizona: Finished with four tackles, one pass defense and two QB pressures... recorded a 100-yard interception return for a touchdown on the final play of the first half, the longest interception return in Super Bowl history at the time... marked his first career postseason interception and defensive touchdown.

(16-16/1-1) (PIT): Started all 16 games and 2007 the lone postseason game in his first season

as a starter...finished with 80 tackles and led the team with 8.5 sacks, to go along with six forced fumbles... also added two fumble recoveries and one interception...on special teams, he recorded 12 tackles (two, 9/16 vs. Buffalo, 9/23 vs. San Francisco, 11/11 vs. Cleveland and 11/18 at N.Y. Jets, and one, 9/30 at Arizona, 10/7 vs. Seattle, 11/5 vs. Baltimore and 12/16 vs. Jacksonville)...also forced one fumble on special teams...in the postseason, he recorded two special teams tackles 1/5 vs. Jacksonville.

9/9 at Cleveland: Tallied a half sack for a loss of five yards.

9/30 at Arizona: Recorded a half sack for a loss of four yards.

10/21 at Denver: Racked up a total of eight tackles... also registered his third sack of the season for a loss of three yards.

10/28 at Cincinnati: Forced and recovered a fumble on RB Kenny Watson.

11/5 vs. Baltimore: Earned AFC Defensive Player of the Week honors...paced the team in tackles with nine, totaled 3.5 sacks, forced three fumbles (one on special teams) and had one fumble recovery...recorded one interception.

11/11 vs. Cleveland: Forced two fumbles.

11/18 at New York Jets: Sacked QB Kellen Clemens for a loss of nine yards.

11/26 vs. Miami: Sacked Dolphins' QB John Beck in the fourth quarter for a loss of five yards.

AFC Wild Card Game 1/5 vs. Jacksonville: Registered his first playoff start...tallied eight tackles...registered his first career postseason sack for a loss of five yards, and finished with a total of 1.5 sacks.

(11-1) (PIT): Saw action in 11 games, miss-2006

ing five games due to an ankle injury (Weeks 6-10)...made his lone start of the season in the season finale 12/31 at Cincinnati, in place of the injured Clark Haggans...totaled 15 special teams tackles (four, 9/18 at Jacksonville, three, 12/7 vs. Cleveland, two, 9/24 vs. Cincinnati, 11/26 at Baltimore and 12/3 vs. Tampa

12/17 at Carolina: Blocked a punt in the second quarter, the first punt block for the team since 2002.

Bay, and one, 9/7 vs. Miami and 12/17 at Carolina).

12/31 at Cincinnati: Started at ROLB...recorded three solo tackles...added one QB pressure.

(16-3/2-0) (PIT): Played in all 16 games 2005 and two of the four postseason games...

made three starts during the regular season when LB Clark Haggans was sidelined with an injury...missed the AFC Divisional Playoff and the AFC Championship Game due to an ankle injury...posted 3.0 sacks on the year and also recorded his first career interception... added 18 special teams tackles in the regular season (four, 12/24 at Cleveland, three, 9/18 at Houston and 11/20 at Baltimore, two, 11/28 at Indianapolis and 12/11 vs. Chicago, and one, 9/11 vs. Tennessee, 9/25 vs. New England, 11/6 at Green Bay and 12/4 vs. Cincinnati), and four in the postseason (three, 2/5 vs. Seattle, and one, 1/8 at Cincinnati).

9/18 at Houston: Recorded his first sack of the season.

9/25 vs. New England: Registered a sack for a loss of eight yards.

10/10 at San Diego: Started at LOLB in place of the injured Haggans...intercepted his first career pass off of QB Drew Brees and returned it 25 yards...registered six defensive tackles.

10/16 vs. Jacksonville: Finished with seven tackles... had one sack for seven yards and two QB pressures.

AFC Wild Card Game 1/8 at Cincinnati: Injured his right ankle in the first quarter and did not return.

(16-4/2-0) (PIT): Saw action in all 16 games, 2004 starting four...scored his first career defen-

sive touchdown on a fumble return at Buffalo (Week 17]...finished the regular season with a career high 25 special teams tackles (six, 11/28 vs. Washington, three, 9/12 vs. Oakland, 9/19 at Baltimore and 11/21 at Cincinnati, two, 10/3 vs. Cincinnati and 10/10 vs. Cleveland, and one, 10/17 at Dallas, 10/31 vs. New England, 11/7 vs. Philadelphia, 12/5 at Jacksonville, 12/12 vs.

JAMES HARRISON

N.Y. Jets and 1/2 vs. Buffalo], and five special teams tackles in the postseason (three, 1/15 vs. N.Y. Jets,

and two, 1/23 vs. New England)...

11/14 at Cleveland: Was thrust into his first career start when LB Joey Porter was ejected prior to the game because of a pregame brawl...registered his first quarterback sack...finished with six total tackles.

12/12 vs. New York Jets: Produced another solid performance filling in for injured LB Clark Haggans...finished with six total tackles.

12/26 vs. Baltimore: Had another strong game in place of the injured Haggans...finished with five total tackles... also was credited with four QB pressures.

1/2 at Buffalo: Scored his first career touchdown on a sack and forced fumble by CB Ricardo Colclough that he retrieved in midair and raced 18 yards for a score.

[0-0] (PIT): Made the final roster but was released on September 13...was signed to the Steelers' practice squad on September 17 but was

the Steelers' practice squad on September 17 but was eventually released on October 7, and was not with a team for the remainder of the season.

[1-0/0-0] (PIT): Was released on September 1 and then re-signed to the practice squad on September 3...was promoted to the active roster on December 17...dressed in the final regular season game [12/29 vs. Baltimore] and played on special teams... was inactive for both postseason games.

COLLEGE

Named Kent State's Outstanding Defensive Player in 2000 and 2001...was a

first-team All-MAC selection at outside linebacker in 2001, while finishing third in the league's Defensive Player of the Year balloting, as he registered 98 tackles, three interceptions, five passes defensed, forced three fumbles and recovered one fumble...led the MAC with 15.0 sacks and ranked second in the conference with 20.0 TFLs in 2001...led team with 106 tackles and 13.0 TFLs in 2000...majored in general studies.

PERSONAL

Attended Coventry High School (Akron, Ohio)...is the son of Mildred and the

late James Harrison, Sr...has two sons, James and Henry...Full name: James Henry Harrison, Jr.

HAR	RISON'S 2015	GAME-I	BY-GAME S	TATISTIC	cs							
Date	Opponent	GP	GS	Т	AT	TOT	Sacks	Yds	Int/Yds	PD	FF	FR
9/10	at New England	1	0	2	2	4	0.0	0.0	0/0	0	0	0
9/20	SAN FRANCISCO	1	0	1	1	2	0.0	0.0	0/0	0	0	0
9/27	at St. Louis	1	0	0	1	1	0.0	0.0	0/0	0	0	0
10/1	BALTIMORE	1	0	5	3	8	1.0	10.0	0/0	0	0	0
10/12	at San Diego	1	0	3	0	3	0.0	0.0	0/0	0	0	0
10/18	ARIZONA	1	1	3	1	4	1.0	7.0	0/0	0	1	0
10/25	at Kansas City	1	0	0	0	0	0.0	0.0	0/0	0	0	0
11/1	CINCINNATI	1	0	1	0	1	0.0	0.0	0/0	1	0	0
11/8	OAKLAND	1	0	1	1	2	0.0	0.0	0/0	0	0	0
11/15	CLEVELAND						INACTIVE					
11/29	at Seattle	1	0	0	0	0	0.0	0.0	0/0	0	0	0
12/6	INDIANAPOLIS	1	0	6	1	7	3.0	21.0	0/0	1	1	0
12/13	at Cincinnati	1	0	1	0	1	0.0	0.0	0/0	0	0	0
12/20	DENVER	1	0	0	0	0	0.0	0.0	0/0	0	0	0
12/27	at Baltimore	1	0	3	2	5	0.0	0.0	0/0	0	0	0
1/3	at Cleveland	1	0	1	1	2	0.0	0.0	1/6	2	0	0
SEASOI	N TOTALS	15	1	27	13	40	5.0	38.0	1/6	4	2	0
POSTS	EASON											
1/9	at Cincinnati	1	0	3	1	4	1.0	2.0	0/0	0	0	0
1/17	at Denver	1	0	6	1	7	1.0	7.0	0/0	0	0	0
POSTSE	ASON TOTALS	2	0	9	2	11	2.0	9.0	0/0	0	0	0

HAR	KISUN'S <mark>2014</mark>	GAME-E	Y-GAME S	TATISTIC	S							
Date	Opponent	GP	GS	Ţ	AT	TOT	Sacks	Yds	Int/Yds	PD	FF	FR
9/7	CLEVELAND					N	OT WITH TE	AM				
9/11	at Baltimore					N	OT WITH TE	AM				
9/21	at Carolina					N	OT WITH TE	AM				
9/28	TAMPA BAY	1	0	0	1	1	0.0	0.0	0/0	0	0	0
10/5	at Jacksonville	1	0	1	0	1	0.0	0.0	0/0	0	0	0
10/12	at Cleveland	1	0	3	1	4	0.0	0.0	0/0	0	0	0

JAMES HARRISON =

Date	Opponent	GP	GS	T	AT	тот	Sacks	Yds	Int/Yds	PD	FF	FI
10/20	HOUSTON	1	0	3	0	3	0.0	0.0	0/0	0	0	
10/26	INDIANAPOLIS	1	0	1	0	1	2.0	15.0	0/0	0	0	
11/2	BALTIMORE	1	0	4	3	7	2.0	15.0	0/0	0	0	
11/9	at N.Y. Jets	1	0	4	2	6	0.0	0.0	0/0	0	0	
11/17	at Tennessee	1	1	1	3	4	0.0	0.0	0/0	0	0	
11/30	NEW ORLEANS	1	1	5	2	7	0.0	0.0	0/0	0	0	
12/7	at Cincinnati						INACTIVE					
12/14	at Atlanta				•	_	INACTIVE		0.10			
12/21	KANSAS CITY	1	1	4	3	7	1.5	5.0	0/0	0	0	
12/28 SEASOI	CINCINNATI N TOTALS	1 11	1 4	2 28	2 17	4 45	0.0 5.5	0.0 35.0	0/0 0/0	0 0	0	
			-	20		73	3.3	33.0	0/0	U		
1/3	EASON BALTIMORE	1	1	0	2	2	0.0	0.0	0/0	0	0	
	ASON TOTALS	1	1	0	2	2	0.0	0.0	0/0	0	0	
ЦΛЬ	RISON'S 2013	CAME	DV CAME	PTATIOTIC	10							
Date		GAMIE-	GS	T	AT	TOT	Sacks	Yds	Int/Yds	PD	FF	F
Jate 9/8	Opponent at Chicago	GP 1	1	1	AI	101	O.O	Yds 0.0	Int/Yds 0/0	ט ק 0	0	
9/8 9/16	PITTSBURGH	1	0	0	0	0	0.0	0.0	0/0	0	0	
/22	GREEN BAY	1	0	0	0	0	0.0	0.0	0/0	0	0	
/29	at Cleveland	1	1	1	3	4	0.0	0.0	0/0	0	0	
0/6	NEW ENGLAND	1	1	0	1	1	0.0	0.0	0/0	0	0	
0/13	at Buffalo	1	1	2	1	3	1.0	1.0	0/0	0	0	
0/20	at Detroit	1	Ō	1	0	1	0.0	0.0	0/0	0	0	
0/27	N.Y. JETS	1	1	2	4	6	1.0	1.0	0/0	0	0	
0/31	at Miami	1	1	2	0	2	0.0	0.0	0/0	0	0	
1/10	at Baltimore	1	0	0	4	4	0.0	0.0	0/0	0	0	
1/17	CLEVELAND	1	1	3	1	4	0.0	0.0	1/9	1	0	
2/1	at San Diego	1	1	1	0	1	0.0	0.0	0/0	0	0	
2/8	INDIANAPOLIS	1	1	0	0	0	0.0	0.0	0/0	0	0	
2/15	at Pittsburgh	1	1	3	0	3	0.0	0.0	0/0	0	0	
2/22	MINNESOTA						INACTIVE					
2/29	BALTIMORE	1	0	0	0	0	0.0	0.0	0/0	0	0	
EASO	N TOTALS	15	10	16	14	30	2.0	2.0	1/9	1	0	
	EASON											
./5	SAN DIEGO	1	0	3	0	3	0.0	0.0	0/0	0	0	
POSTSE	ASON TOTALS	1	0	3	0	3	0.0	0.0	0/0	0	0	
HAR	RISON'S 2012	GAME-I	BY-GAME	STATISTIC	S							
Date	Opponent	GP	GS	T	AT	TOT	Sacks	Yds	Int/Yds	PD	FF	F
9/9	at Denver						INACTIVE					
9/16 9/23	N.Y. JETS						INACTIVE					
	at Oakland			2	2	-		0.0	0./0		0	
LO/7 LO/11	PHILADELPHIA at Tennessee	1	1	3	2	5 5	0.0 1.0	0.0	0/0 0/0	0	0	
.0/11	at lennessee at Cincinnati	1	1	0	0	0	0.0	0.0	0/0	0	0	
.0/21	WASHINGTON	1	1	4	0	4	0.0	0.0	0/0	0	0	
1/4	at N.Y. Giants	1	1	6	0	6	0.0	0.0	0/0	0	0	
1/12	KANSAS CITY	1	1	1	6	7	0.0	0.0	0/0	0	0	
1/18	BALTIMORE	1	1	4	1	5	1.0	3.0	0/0	0	0	
1/25	at Cleveland	1	1	10	1	11	1.0	8.0	0/0	0	0	
2/2	at Baltimore	1	1	6	0	6	1.0	5.0	0/0	0	1	
2/9	SAN DIEGO	1	1	3	3	6	0.0	0.0	0/0	0	0	
	at Dallas	1	1	3	0	3	0.0	0.0	0/0	0	1	
2/16		-										
	Cincinnati	1	1	2	N	2	1.0	n n	n/n	n	n	
.2/16 .2/23 .2/30	Cincinnati Cleveland	1	1	2 7	0 4	2 11	1.0 1.0	0.0 2.0	0/0 0/0	0	0	

JAMES HARRISON

HAR	RRISON'S 2011	GAME-B	Y-GAME S	TATISTIC	S							
Date	Opponent	GP	GS	T	ΑT	TOT	Sacks	Yds	Int/Yds	PD	FF	FR
9/11	at Baltimore	1	1	7	1	8	0.0	0.0	0/0	0	0	0
9/18	SEATTLE	1	1	3	2	5	1.0	4.0	0/0	1	0	0
9/25	at Indianapolis	1	1	5	0	5	1.0	9.0	0/0	0	1	0
10/2	at Houston	1	1	3	1	4	0.0	0.0	0/0	0	0	0
10/9	TENNESSEE						INACTIVE					
10/16	JACKSONVILLE						INACTIVE					
10/23	at Arizona						INACTIVE					
10/30	NEW ENGLAND						INACTIVE		0.10	•		
11/6	BALTIMORE	1	1	8	1	9	3.0	11.0	0/0	0	1	0
11/13	at Cincinnati	1	1	2	3	5	0.0	0.0	0/0	0	0	0
12/4	at Kansas City CINCINNATI	1	1	6	1	6 7	0.0 3.0	0.0 24.0	0/0 0/0	0	0	0
12/4	CLEVELAND	1	1	5	0	5	0.0	0.0	0/0	0	0	0
12/19	at San Francisco		1	J	U	J	SUSPENDED		0/0	U	U	U
12/24	ST. LOUIS	1	1	4	1	5	1.0	6.0	0/0	0	0	0
1/1	at Cleveland	1	1	2	1	3	0.0	0.0	0/0	0	0	0
	N TOTALS	11	11	49	13	62	9.0	54.0	0/0	1	2	0
	SEASON											
1/8	at Denver	1	1	4	1	5	0.0	0.0	0/0	0	0	0
	EASON TOTALS	1	1	4	1	5	0.0	0.0	0/0	0	0	0
777.	DT004/0											
	RRISON'S 2010											
Date	Opponent	GP	GS	T	AT	TOT	Sacks	Yds	Int/Yds	PD	FF	FR
9/12	ATLANTA	1	1	4	3	7	1.0	5.0	0/0	0	0	0
9/19	at Tennessee	1	1	7	2	9	2.0	18.0	0/0	0	2	1
9/26	at Tampa Bay	1	1	3	1	4	0.0	0.0	0/0	0	0	0
10/3	BALTIMORE	1	1	2	1	3	0.0	0.0	0/0	0	1	0
10/17	CLEVELAND	1	1	9	5	14	2.0	2.0	0/0	1	1	0
10/24		1	1	3	1	4 7	0.0	0.0	1/2	0	0	0
10/31 11/8	at New Orleans at Cincinnati	1	1	6 4	1	4	1.0 1.0	10.0 8.0	0/0 0/0	1	0	0
11/14		1	1	3	1	4	0.0	0.0	0/0	0	0	0
11/21	OAKLAND	1	1	3	0	3	2.0	19.0	1/0	0	1	0
11/28	at Buffalo	1	1	5	2	7	1.0	7.0	0/0	0	1	0
12/5	at Baltimore	1	1	7	2	9	0.0	0.0	0/0	0	0	0
12/12	CINCINNATI	1	1	7	2	9	0.0	0.0	0/0	0	0	0
12/19	N.Y. JETS	1	1	6	3	9	0.0	0.0	0/0	0	0	0
12/23	CAROLINA	1	1	1	2	3	0.5	3.0	0/0	1	0	0
1/2	at Cleveland	1	1	3	1	4	0.0	0.0	0/0	0	0	0
SEASO	N TOTALS	16	16	73	27	100	10.5	72.0	2/2	3	6	1
POSTS	EASON											
1/15	BALTIMORE	1	1	4	3	7	3.0	21.0	0/0	2	0	0
1/23	N.Y. JETS	1	1	5	2	7	0.0	0.0	0/0	0	0	0
2/6			4	1			1.0		0./0	0	0	0
	vs. Green Bay	1	1		0	1	1.0	6.0	0/0	0		
	vs. Green Bay EASON TOTALS	3	3	10	5	1 15	4.0	6.0 27.0	0/0	2	0	0
POSTSI	EASON TOTALS	3	3	10	5							
POSTSI	EASON TOTALS RRISON'S 2009	3 9 GAME-	3 BY-GAME	10 Statisti	5 CS	15	4.0	27.0	0/0	2	0	0
HAR Date	RRISON'S 2009 Opponent	3 9 GAME - GP	3 By-game Gs	10 Statisti T	5 CS AT	15 TOT	4.0 Sacks	27.0 Yds	0/0 Int/Yds	2 PD	0 FF	O FR
HAR Date 9/10	RRISON'S 2008 Opponent TENNESSEE	3 9 GAME- GP 1	3 BY-GAME GS 1	10 Statisti T 4	5 CS AT 0	15 TOT 4	4.0 Sacks 0.0	27.0 Yds 0.0	0/0 Int/Yds 0/0	2 PD 1	0 FF 1	O FR 0
#AR Date 9/10 9/20	RRISON'S 2000 Opponent TENNESSEE at Chicago	GP 1	BY-GAME GS 1 1	T 4 2	5 CS AT 0 1	15 TOT 4 3	4.0 Sacks 0.0 0.0	Yds 0.0 0.0	0/0 Int/Yds 0/0 0/0	PD 1 0	0 FF 1	FR 0 0
HAR Date 9/10	RRISON'S 2008 Opponent TENNESSEE	3 9 GAME- GP 1	3 BY-GAME GS 1	10 Statisti T 4	5 CS AT 0	15 TOT 4	4.0 Sacks 0.0 0.0 1.0	Yds 0.0 0.0 0.0	0/0 Int/Yds 0/0	2 PD 1	0 FF 1	O FR 0
HAR Date 9/10 9/20 9/27	RRISON'S 2000 Opponent TENNESSEE at Chicago at Cincinnati	3 9 GAME- GP 1 1	BY-GAME GS 1 1	STATISTI T 4 2 3	5 CS AT 0 1	15 TOT 4 3 4	4.0 Sacks 0.0 0.0	Yds 0.0 0.0	0/0 Int/Yds 0/0 0/0 0/0 0/0	PD 1 0 1	FF 1 1 0	FR 0 0 0
POSTSI HAR Date 9/10 9/20 9/27 10/4	RRISON'S 2000 Opponent TENNESSEE at Chicago at Cincinnati SAN DIEGO	3 9 GAME- GP 1 1 1	BY-GAME GS 1 1 1	T 4 2 3 5	5 AT 0 1 0 0	15 TOT 4 3 4 5	4.0 Sacks 0.0 0.0 1.0 2.0	Yds 0.0 0.0 0.0 10.0	0/0 Int/Yds 0/0 0/0 0/0 0/0 0/0	PD 1 0 1 0 0	FF 1 1 0 1 1	FR 0 0 0 0 0
POSTSI HAR Date 9/10 9/20 9/27 10/4 10/11	RRISON'S 2009 Opponent TENNESSEE at Chicago at Cincinnati SAN DIEGO at Detroit	3 GP 1 1 1 1 1 1 1 1	BY-GAME GS 1 1 1 1	T 4 2 3 5 4	5 AT 0 1 0 1	15 TOT 4 3 4 5 5	4.0 Sacks 0.0 0.0 1.0 2.0 3.0	Yds 0.0 0.0 0.0 10.0 24.0	0/0 Int/Yds 0/0 0/0 0/0 0/0 0/0 0/0 0/0	PD 1 0 1 0 0 0	FF 1 1 0 1 1 1	FR 0 0 0 0 0 0
POSTSI HAR Date 9/10 9/20 9/27 10/4 10/11 10/18	Opponent TENNESSEE at Chicago at Cincinnati SAN DIEGO at Detroit CLEVELAND	3 GP 1 1 1 1	3 BY-GAME GS 1 1 1 1	10 STATISTI T 4 2 3 5 4 2	5 AT 0 1 1 0 1 1 2	15 TOT 4 3 4 5 5	Sacks 0.0 0.0 1.0 2.0 3.0 0.0	Yds 0.0 0.0 0.0 10.0 24.0 0.0	0/0 Int/Yds 0/0 0/0 0/0 0/0 0/0 0/0 0/0 0/0 0/0	PD 1 0 1 0 0 0 0 0	FF 1 1 0 1 1 0	FR 0 0 0 0 0 1
POSTSI HAR Date 9/10 9/20 9/27 10/4 10/11 10/18 10/25	CRISON'S 2009 Opponent TENNESSEE at Chicago at Cincinnati SAN DIEGO at Detroit CLEVELAND MINNESOTA	3 GP 1 1 1 1 1	3 BY-GAME GS 1 1 1 1 1	10 STATISTI T 4 2 3 5 4 2 6 6 1	S AT 0 1 1 0 1 2 1 1 2	TOT 4 3 4 5 5 4 7 7 3	\$acks 0.0 0.0 1.0 2.0 3.0 0.0 2.0	Yds 0.0 0.0 0.0 10.0 24.0 0.0 14.0	0/0 Int/Yds 0/0 0/0 0/0 0/0 0/0 0/0 0/0 0/0 0/0 0/	PD 1 0 1 0 0 0 0 0 0 0 0 0 0 0 0 0 0 0 0	FF 1 1 0 1 1 0 0 0 0 0 0	FR 0 0 0 0 0 1 0 0 0 0 0 0 0 0 0 0 0 0 0
POSTSI HAR Date 9/10 9/20 9/27 10/4 10/11 10/18 10/25 11/9	CRISON'S 2000 Opponent TENNESSEE at Chicago at Cincinnati SAN DIEGO at Detroit CLEVELAND MINNESOTA at Denver	3 9 GAME- GP 1 1 1 1 1	3 BY-GAME GS 1 1 1 1 1 1 1 1	10 STATISTI T 4 2 3 5 4 2 6 6	S AT 0 1 1 0 1 2 1 1 1	15 TOT 4 3 4 5 5 4 7 7	\$acks 0.0 0.0 1.0 2.0 3.0 0.0 2.0 0.0	Yds 0.0 0.0 10.0 24.0 0.0 14.0 0.0	0/0 Int/Yds 0/0 0/0 0/0 0/0 0/0 0/0 0/0 0/0 0/0 0/	PD 1 0 1 0 0 0 0 0 0 0 0	FF 1 1 0 1 1 0 0 0 0	FR 0 0 0 0 0 1 0 0 0 0

JAMES HARRISON =

111111	RISON'S 2009	GAME-	BY-GAME	STATISTI	CS (Contin	ued)						
Date	Opponent	GP	GS	T	AT	TOT	Sacks	Yds	Int/Yds	PD	FF	FR
11/29	at Baltimore	1	1	1	2	3	0.0	0.0	0/0	0	0	C
12/6	OAKLAND	1	1	4	4	8	0.0	0.0	0/0	0	0	C
12/10	at Cleveland	1	1	4	1	5	0.0	0.0	0/0	0	0	0
12/20	GREEN BAY	1	1	1	0	1	0.0	0.0	0/0	0	0	0
12/27 1/3	BALTIMORE at Miami	1	1	3 4	1	4	0.0 0.0	0.0	0/0 0/0	0	1	0
	N TOTALS	16	16	53	20	73	10.0	62.0	0/0	2 2	5	2
JEAJUN	NIOIALS	10	10	33	20	.,	10.0	02.0	0/0	_		
HAR	RISON'S 2008	GAME-	BY-GAME	STATISTI	CS							
Date	Opponent	GP	GS	T	AT	TOT	Sacks	Yds	Int/Yds	PD	FF	FR
9/7	HOUSTON	1	1	7	3	10	3.0	20.0	0/0	0	1	0
9/14	at Cleveland	1	1	4	0	4	0.0	0.0	0/0	0	0	0
9/21	at Philadelphia	1	1	4	1	5	0.0	0.0	0/0	0	0	0
9/29	BALTIMORE	1	1	8	0	8	2.5	30.0	0/0	0	1	0
10/5	at Jacksonville	1	1	4	0	4	1.0	6.0	0/0	0	1	0
10/19	at Cincinnati	1	1	6	2	8	2.0	21.0	0/0	1	0	0
10/26	N.Y. GIANTS	1	1	0	2	2	0.0	0.0	0/0	0	0	0
11/3	at Washington	1	1	5	4	9	1.5	13.5	0/0	0	0	0
11/9	INDIANAPOLIS	1	1	8	3	11	1.0	1.0	0/0	0	0	0
11/16	SAN DIEGO	1	1	2	3	5	1.0	3.0	1/33	1	1	0
11/20	CINCINNATI	1	1	4	1	5	0.0	0.0	0/0	0	0	0
11/30	at New England	1	1	6	2	8	2.0	8.0	0/0	0	2	0
12/7	DALLAS	1	1	6	1	7	1.0	2.0	0/0	0	1	0
12/14 12/21	at Baltimore at Tennessee	1	1	1	6 4	7	0.0 1.0	0.0 10.0	0/0 0/0	0	0	0
12/21	CLEVELAND	1	1	3	4	^	INACTIVE	10.0	0/0	U	U	U
	N TOTALS	15	15	68	32	100	16.0	114.5	1/33	2	7	0
				00	0 L	100	10.0	114.0	1/33	=	•	·
POSTS 1/11	SAN DIEGO	1	1	2	1	3	1.0	7.0	0/0	0	0	0
1/18	BALTIMORE	1	1	5	1	6	0.0	0.0	0/0	0	0	0
2/1	vs. Arizona	1	1	3	1	4	0.0	0.0	1/100t	1	0	0
	EASON TOTALS	3	3	10	3	13	1.0	7.0	1/100t	1	0	0
шар	DTCONC		DV 04445		••							
	RISON'S 2007											
Date	Opponent	GP	GS 1	T 7	AT	TOT	Sacks	Yds	Int/Yds	PD	FF	FR 0
9/09	at Cleveland	1				7	0.5	г о	0./0	0		
0 /4 C		- 1			0	7	0.5	5.0	0/0	0	0	
9/16	BUFFALO	1	1	1	0	1	1.0	7.0	0/0	0	0	0
9/23	SAN FRANCISCO	1	1 1	1 4	0	1 4	1.0 0.0	7.0 0.0	0/0 0/0	0	0 0 0	0
9/23 9/30	SAN FRANCISCO at Arizona	1	1 1 1	1 4 2	0 0 1	1 4 3	1.0 0.0 0.5	7.0 0.0 4.0	0/0 0/0 0/0	0 0 0	0 0 0	0 0 1
9/23 9/30 10/07	SAN FRANCISCO at Arizona SEATTLE	1 1 1	1 1 1	1 4 2 5	0 0 1	1 4 3 6	1.0 0.0 0.5 0.0	7.0 0.0 4.0 0.0	0/0 0/0 0/0 0/0	0 0 0 0	0 0 0 0	0 0 1 0
9/23 9/30 10/07 10/21	SAN FRANCISCO at Arizona SEATTLE at Denver	1 1 1	1 1 1 1	1 4 2 5 7	0 0 1 1	1 4 3 6 8	1.0 0.0 0.5 0.0 1.0	7.0 0.0 4.0 0.0 3.0	0/0 0/0 0/0 0/0 0/0	0 0 0 0	0 0 0 0 0	0 0 1 0
9/23 9/30 10/07 10/21 10/28	SAN FRANCISCO at Arizona SEATTLE at Denver at Cincinnati	1 1 1 1	1 1 1 1 1	1 4 2 5 7 5	0 0 1 1 1 2	1 4 3 6 8 7	1.0 0.0 0.5 0.0 1.0	7.0 0.0 4.0 0.0 3.0 0.0	0/0 0/0 0/0 0/0 0/0 0/0 0/0	0 0 0 0 0	0 0 0 0 0 0	0 0 1 0 0
9/23 9/30 10/07 10/21	SAN FRANCISCO at Arizona SEATTLE at Denver	1 1 1	1 1 1 1	1 4 2 5 7	0 0 1 1	1 4 3 6 8	1.0 0.0 0.5 0.0 1.0	7.0 0.0 4.0 0.0 3.0	0/0 0/0 0/0 0/0 0/0	0 0 0 0	0 0 0 0 0 0 0	0 0 1 0
9/23 9/30 10/07 10/21 10/28 11/5 11/11	SAN FRANCISCO at Arizona SEATTLE at Denver at Cincinnati BALTIMORE CLEVELAND	1 1 1 1 1	1 1 1 1 1 1	1 4 2 5 7 5 8	0 0 1 1 1 2	1 4 3 6 8 7	1.0 0.0 0.5 0.0 1.0 0.0 3.5	7.0 0.0 4.0 0.0 3.0 0.0 25.5	0/0 0/0 0/0 0/0 0/0 0/0 0/0 1/20	0 0 0 0 0 0	0 0 0 0 0 0	0 0 1 0 0 1
9/23 9/30 10/07 10/21 10/28 11/5	SAN FRANCISCO at Arizona SEATTLE at Denver at Cincinnati BALTIMORE	1 1 1 1 1 1	1 1 1 1 1 1 1	1 4 2 5 7 5 8 3	0 0 1 1 1 2 1	1 4 3 6 8 7 9	1.0 0.0 0.5 0.0 1.0 0.0 3.5 0.0	7.0 0.0 4.0 0.0 3.0 0.0 25.5 0.0	0/0 0/0 0/0 0/0 0/0 0/0 0/0 1/20 0/0	0 0 0 0 0 0 0	0 0 0 0 0 0 0 1 2	0 0 1 0 0 1 1 0 0
9/23 9/30 10/07 10/21 10/28 11/5 11/11 11/18	SAN FRANCISCO at Arizona SEATTLE at Denver at Cincinnati BALTIMORE CLEVELAND at N.Y. Jets	1 1 1 1 1 1 1	1 1 1 1 1 1 1 1	1 4 2 5 7 5 8 3 4	0 0 1 1 1 2 1 1 0	1 4 3 6 8 7 9 4 4	1.0 0.0 0.5 0.0 1.0 0.0 3.5 0.0	7.0 0.0 4.0 0.0 3.0 0.0 25.5 0.0 9.0	0/0 0/0 0/0 0/0 0/0 0/0 0/0 1/20	0 0 0 0 0 0 0	0 0 0 0 0 0 1 2 2	0 0 1 0 0 1 1
9/23 9/30 10/07 10/21 10/28 11/5 11/11 11/18 11/26	SAN FRANCISCO at Arizona SEATTLE at Denver at Cincinnati BALTIMORE CLEVELAND at N.Y. Jets MIAMI	1 1 1 1 1 1 1 1	1 1 1 1 1 1 1 1 1	1 4 2 5 7 5 8 3 4	0 0 1 1 1 2 1 1 0	1 4 3 6 8 7 9 4 4 2	1.0 0.0 0.5 0.0 1.0 0.0 3.5 0.0 1.0	7.0 0.0 4.0 0.0 3.0 0.0 25.5 0.0 9.0 5.0	0/0 0/0 0/0 0/0 0/0 0/0 0/0 1/20 0/0 0/0	0 0 0 0 0 0 0 1	0 0 0 0 0 0 0 1 2 2 0	0 0 1 0 0 1 1 1 0 0
9/23 9/30 10/07 10/21 10/28 11/5 11/11 11/18 11/26 12/2	SAN FRANCISCO at Arizona SEATTLE at Denver at Cincinnati BALTIMORE CLEVELAND at N.Y. Jets MIAMI CINCINNATI	1 1 1 1 1 1 1 1 1	1 1 1 1 1 1 1 1 1 1	1 4 2 5 7 5 8 3 4 2 3	0 0 1 1 1 2 1 1 0	1 4 3 6 8 7 9 4 4 2 4	1.0 0.0 0.5 0.0 1.0 0.0 3.5 0.0 1.0	7.0 0.0 4.0 0.0 3.0 0.0 25.5 0.0 9.0 5.0	0/0 0/0 0/0 0/0 0/0 0/0 0/0 1/20 0/0 0/0 0/0	0 0 0 0 0 0 0 1 0 0	0 0 0 0 0 0 0 1 2 2 0	0 0 1 0 0 1 1 1 0 0
9/23 9/30 10/07 10/21 10/28 11/5 11/11 11/18 11/26 12/2 12/9	SAN FRANCISCO at Arizona SEATTLE at Denver at Cincinnati BALTIMORE CLEVELAND at N.Y. Jets MIAMI CINCINNATI at New England	1 1 1 1 1 1 1 1 1 1 1	1 1 1 1 1 1 1 1 1 1 1 1 1	1 4 2 5 7 5 8 3 4 2 3 3	0 0 1 1 1 2 1 1 0 0	1 4 3 6 8 7 9 4 4 2 4	1.0 0.0 0.5 0.0 1.0 0.0 3.5 0.0 1.0 1.0 0.0	7.0 0.0 4.0 0.0 3.0 0.0 25.5 0.0 9.0 5.0 0.0	0/0 0/0 0/0 0/0 0/0 0/0 1/20 0/0 0/0 0/0 0/0	0 0 0 0 0 0 0 1 0 0	0 0 0 0 0 0 1 2 2 0 1	0 0 0 1 0 0 1 1 1 0 0 0 0 0 0 0 0 0 0 0
9/23 9/30 10/07 10/21 10/28 11/5 11/11 11/18 11/26 12/2 12/9 12/16 12/20	SAN FRANCISCO at Arizona SEATILE at Denver at Cincinnati BALTIMORE CLEVELAND at N.Y. Jets MIAMI CINCINNATI at New England JACKSONVILLE	1 1 1 1 1 1 1 1 1 1 1 1 1	1 1 1 1 1 1 1 1 1 1 1 1 1 1	1 4 2 5 7 5 8 3 4 2 3 3 5	0 0 1 1 1 2 1 1 0 0	1 4 3 6 8 7 9 4 4 2 4 4 7	1.0 0.0 0.5 0.0 1.0 0.0 3.5 0.0 1.0 1.0 0.0 0.0	7.0 0.0 4.0 0.0 3.0 0.0 25.5 0.0 9.0 5.0 0.0	0/0 0/0 0/0 0/0 0/0 0/0 0/0 0/0 1/20 0/0 0/0 0/0 0/0 0/0 0/0 0/0 0/0	0 0 0 0 0 0 0 1 0 0 0	0 0 0 0 0 0 1 2 2 0 1 0	0 0 0 0 0 1 1 1 0 0 0 0 0 0 0 0 0 0 0 0
9/23 9/30 10/07 10/21 10/28 11/5 11/11 11/18 11/26 12/2 12/9 12/16 12/20 12/30	SAN FRANCISCO at Arizona SEATTLE at Denver at Cincinnati BALTIMORE CLEVELAND at N.Y. Jets MIAMI CINCINNATI at New England JACKSONVILLE at St. Louis	1 1 1 1 1 1 1 1 1 1 1 1 1 1 1 1 1	1 1 1 1 1 1 1 1 1 1 1 1 1 1 1 1	1 4 2 5 7 5 8 3 4 2 3 3 5 2	0 0 1 1 1 2 1 0 0 1 1 1 2	1 4 3 6 8 7 9 4 4 2 4 4 7	1.0 0.0 0.5 0.0 1.0 0.0 3.5 0.0 1.0 0.0 0.0 0.0	7.0 0.0 4.0 0.0 3.0 0.0 25.5 0.0 9.0 5.0 0.0 0.0	0/0 0/0 0/0 0/0 0/0 0/0 0/0 0/0 1/20 0/0 0/0 0/0 0/0 0/0 0/0 0/0 0/0 0/0	0 0 0 0 0 0 1 0 0 0 0	0 0 0 0 0 0 1 2 2 0 1 0 0	0 0 0 0 0 1 1 1 0 0 0 0 0 0 0 0 0 0 0 0
9/23 9/30 10/07 10/21 10/28 11/5 11/11 11/18 11/26 12/2 12/9 12/16 12/20 12/30 SEASON	SAN FRANCISCO at Arizona SEATTLE at Denver at Cincinnati BALTIMORE CLEVELAND at N.Y. Jets MIAMI CINCINNATI at New England JACKSONVILLE at St. Louis at Baltimore N TOTALS	1 1 1 1 1 1 1 1 1 1 1 1 1 1 1 1 1 1 1	1 1 1 1 1 1 1 1 1 1 1 1 1 1 1 1 1 1 1	1 4 2 5 7 5 8 3 4 2 3 3 5 2 6	0 0 1 1 1 2 1 0 0 1 1 2 1	1 4 3 6 8 7 9 4 4 2 4 4 7 3 7	1.0 0.0 0.5 0.0 1.0 0.0 3.5 0.0 1.0 1.0 0.0 0.0 0.0	7.0 0.0 4.0 0.0 3.0 0.0 25.5 0.0 9.0 5.0 0.0 0.0	0/0 0/0 0/0 0/0 0/0 0/0 0/0 1/20 0/0 0/0 0/0 0/0 0/0 0/0 0/0 0/0 0/0	0 0 0 0 0 0 1 0 0 0 0	0 0 0 0 0 0 1 2 2 0 1 0 0	0 0 1 0 0 1 1 0 0 0
9/23 9/30 10/07 10/21 10/28 11/5 11/11 11/18 11/26 12/2 12/9 12/16 12/20 12/30	SAN FRANCISCO at Arizona SEATTLE at Denver at Cincinnati BALTIMORE CLEVELAND at N.Y. Jets MIAMI CINCINNATI at New England JACKSONVILLE at St. Louis at Baltimore N TOTALS	1 1 1 1 1 1 1 1 1 1 1 1 1 1 1 1 1 1 1	1 1 1 1 1 1 1 1 1 1 1 1 1 1 1 1 1 1 1	1 4 2 5 7 5 8 3 4 2 3 3 5 2 6	0 0 1 1 1 2 1 0 0 1 1 2 1	1 4 3 6 8 7 9 4 4 2 4 4 7 3 7	1.0 0.0 0.5 0.0 1.0 0.0 3.5 0.0 1.0 1.0 0.0 0.0 0.0	7.0 0.0 4.0 0.0 3.0 0.0 25.5 0.0 9.0 5.0 0.0 0.0	0/0 0/0 0/0 0/0 0/0 0/0 0/0 1/20 0/0 0/0 0/0 0/0 0/0 0/0 0/0 0/0 0/0	0 0 0 0 0 0 1 0 0 0 0	0 0 0 0 0 0 1 2 2 0 1 0 0	0 0 1 0 0 1 1 1 0 0 0 0 0 0 0 0 0 0 0 0

JAMES HARRISON

Date Opponent GP GS T AT TOT Sacks Yds Int/Yds PD FF	HAR	RISON'S 200	6 GAME	-BY-GAME	STATISTI	CS							
9/18 at Jacksonville 1 0 0 0 0 0 0 0 0 0 0 0 0 0 0 0 0 0 0							TOT	Sacks	Yds	Int/Yds	PD	FF	FR
9/24 [CINCINNATI	9/7	MIAMI	1	0	0	0	0	0.0	0.0	0/0	0	0	0
10/8 at San Diego 1 0 0 0 0 0 0 0 0 0 0 0 0 0 0 0 0 0 0	9/18	at Jacksonville	1	0	0	0	0	0.0	0.0	0/0	0	0	0
10/15 KANSAS CITY									0.0	0/0			0
10/22 at Atlanta			1	0	0	0	0		0.0	0/0	0	0	0
10/29 at Calaband													
11/15 DENVER INACTIVE													
11/12 ATC NEW ORLEANS													
11/19 at Cleveland 1 0 0 0 0 0 0.0 0.0 0.0 0/0 0 0 0 1 1/26 at Baltimore 1 0 0 0 0 0 0.0 0.0 0.0 0/0 0 0 0 1 1/26 at Baltimore 1 0 0 0 0 0 0.0 0.0 0.0 0/0 0 0 0 1 1/27 [LEVELAND 1 0 0 1 1 1 2 0.0 0 0.0 0/0 0/0 0 0 0 1 1/27 [LEVELAND 1 0 0 0 0 0 0.0 0.0 0.0 0/0 0/0 0 0 1 1/27 at Clarolina 1 0 0 0 1 1 1 0 0 0 0 0 0 0 0 0 0 0 0													
11/26 at Baltimore 1 0 0 0 0 0 0.0 0.0 0.0 0.0 0.0 0 0 0 1 1 2/3 IAMPA BAY 1 0 1 1 1 2 0.0 0.0 0.0 0/0 0 0 0 1 1 1 2 2 0.0 0.0 0/0 0 0 0 1 1 1 1 0.0 0.0 0 0 0 0 0 0 0 0			,		0	0	0		0.0	0.40	0	0	_
12/3 TAMPA BAY													0
12/7 CLEVELAND 1 0 0 0 0 0 0 0.0 0.0 0.0 0.0 0.0 0 0 0			_	-	_	-	-				_	-	0
12/17 at Carolina													0
12/24 BALTIMORE													0
12/31 at Cincinnati													0
													0
HARRISON'S 2005 GAME-BY-GAMESTATISTIOS													0
Date Opponent GP GS T AT TOT Sacks Yds Int/Yds PD FF FF 9/11 TENNESSEE													
9/11 TENNESSEE 1 0 2 0 2 0.0 0.0 0/0 0/0 0 0 9/18 at Houston 1 0 1 0 1 0 1 1.0 4.0 0/0 0 0 0 9/18 at Houston 1 0 1 0 1 0 1 1.0 4.0 0/0 0 0 0 10/2 at San Diego 1 1 4 2 2 6 0.0 0.0 1/25 1 0 10/16 JACKSONVILLE 1 1 6 1 7 1.0 7.0 0/0 0 0 0 10/2 at San Diego 1 1 4 2 2 6 0.0 0.0 1/25 1 0 10/16 JACKSONVILLE 1 1 6 1 7 1.0 7.0 0/0 0 0 0 10/23 at Clincinnati 1 1 3 2 2 5 0.0 0.0 0/0 0/0 1 0 10/31 BALTIMORE 1 0 2 0 2 0 0 0.0 0/0 0/0 0 0 11/6 at Green Bay 1 0 1 0 1 0 0 0 0 0 0/0 0/0 0 0 11/6 at Green Bay 1 0 1 1 0 1 0.0 0.0 0/0 0/0 0 0 11/20 at Baltimore 1 0 0 2 2 2 0.0 0.0 0/0 0/0 0 0 11/28 at Indianapolis 1 0 0 1 1 2 0.0 0.0 0/0 0/0 0 0 12/24 CINCINNATI 1 0 0 0 0 0 0 0.0 0/0 0/0 0 0 12/11 CHICAGO 1 0 0 0 0 0 0.0 0/0 0/0 0 0 12/12 at Cleveland 1 0 0 1 1 0 0 0 0 0 0.0 0/0 0/0 0 0 12/13 at Minnesota 1 0 0 0 1 1 0 0.0 0/0 0/0 0 0 12/14 at Cleveland 1 0 0 0 1 1 0 0.0 0/0 0/0 0 0 SEASON TOTALS 16 3 21 9 30 3.0 19.0 1/25 2 0 POSTSEASON HARTISON'S 2004 GAME-BY-GAME-STATISTICS HARTISON'S 2004 GAME-BY-GAME-STATISTICS HARTISON'S 2004 GAME-BY-GAME-STATISTICS HARTISON 1 0 0 0 0 0 0 0 0 0 0 0 0 0 0 0 0 0 0													
9/18 at Houston 1 0 1 0 1 0 1 1.0 4.0 0/0 0 0 9/25 NEW ENGLAND 1 0 1 0 1 1.0 8.0 0/0 0 0 9/25 NEW ENGLAND 1 0 1 0 1 1.0 8.0 0/0 0 0 10/2 at San Diego 1 1 4 4 2 6 6 0.0 0.0 1./25 1 0 10/16 JACKSONVILLE 1 1 6 1 7 1.0 7.0 0/0 0 0 10/23 at Cincinnati 1 1 3 2 5 0.0 0.0 0/0 0/0 1 10/23 at Cincinnati 1 1 3 2 0 5 0.0 0.0 0/0 0/0 1 10/31 BALTIMORE 1 0 2 0 2 0.0 0.0 0/0 0/0 0 11/6 at Green Bay 1 0 1 0 1 0 1 0.0 0.0 0/0 0/0 0 11/13 CLEVELAND 1 0 1 1 2 0.0 0.0 0/0 0/0 0 11/120 at Baltimore 1 0 0 1 1 2 0.0 0.0 0/0 0/0 0 11/20 at Baltimore 1 0 0 2 2 2 0.0 0.0 0/0 0/0 0 11/20 at Baltimore 1 0 0 0 2 2 2 0.0 0.0 0/0 0/0 0 11/24 CINCINNATI 1 0 0 0 0 0 0.0 0.0 0/0 0/0 0 12/41 CHICAGO 1 0 0 0 0 0.0 0.0 0/0 0/0 0 12/42 at Cleveland 1 0 0 0 1 1 0.0 0.0 0/0 0/0 0 12/24 at Cleveland 1 0 0 0 1 1 0.0 0.0 0/0 0/0 0 12/24 at Cleveland 1 0 0 0 1 0 0.0 0.0 0/0 0/0 0 12/24 at Cleveland 1 0 0 0 0 0 0.0 0.0 0/0 0/0 0 12/25 at Cleveland 1 0 0 0 0 0 0.0 0.0 0/0 0/0 0 12/15 beta Cleveland 1 0 0 0 0 0 0.0 0.0 0/0 0/0 0 12/15 at Indianapolis 1 0 0 0 0 0 0.0 0.0 0/0 0/0 0 1/15 at Indianapolis 1 0 0 0 0 0 0.0 0.0 0/0 0/0 0 1/15 at Indianapolis 1 0 0 0 0 0 0.0 0.0 0/0 0/0 0 1/15 at Indianapolis 1 0 0 0 0 0 0 0.0 0.0 0/0 0/0 0 1/15 at Indianapolis 1 0 0 0 0 0 0.0 0.0 0/0 0/0 0 1/15 at Indianapolis 1 0 0 0 0 0 0 0.0 0.0 0/0 0/0 0 1/15 at Indianapolis 1 0 0 0 0 0 0 0.0 0.0 0/0 0/0 0 1/15 at Indianapolis 1 0 0 0 0 0 0 0.0 0.0 0/0 0 0 1/15 at Indianapolis 1 0 0 0 0 0 0 0.0 0.0 0/0 0 0 1/15 at Indianapolis 1 0 0 0 0 0 0 0.0 0.0 0/0 0 0 1/15 at Indianapolis 1 0 0 0 0 0 0 0.0 0.0 0/0 0 0 0 1/15 at Indianapolis 1 0 0 0 0 0 0 0.0 0.0 0/0 0 0 0 1/15 at Indianapolis 1 0 0 0 0 0 0 0.0 0.0 0/0 0 0 0 1/15 at Indianapolis 1 0 0 0 0 0 0 0.0 0.0 0/0 0 0 0 1/15 at Indianapolis 1 0 0 0 0 0 0 0.0 0.0 0/0 0 0 0 0 1/15 at Indianapolis 1 0 0 0 0 0 0 0.0 0.0 0/0 0 0 0 0 0 0 0 0													FR
9/25 NEW ENGLAND 1 0 1 0 1 0 1 1.0 8.0 0/0 0 0 10/2 at San Diego 1 1 4 2 6 6 0.0 0.0 1/25 1 0 10/23 at San Diego 1 1 1 4 2 6 6 0.0 0.0 1/25 1 0 10/23 at Cincinnati 1 1 3 2 5 0.0 0.0 0/0 1 0 10/23 at Cincinnati 1 1 3 2 2 5 0.0 0.0 0/0 1 0 10/23 at Cincinnati 1 1 3 2 2 5 0.0 0.0 0/0 0/0 0 11/26 at Green Bay 1 0 1 0 1 0.0 0.0 0/0 0/0 0 11/26 at Green Bay 1 0 1 1 0 1 0.0 0.0 0/0 0/0 0 11/27 at Baltimore 1 0 0 1 1 2 0.0 0.0 0/0 0/0 0 11/28 at Indianapolis 1 0 0 0 1 1 2 0.0 0.0 0/0 0/0 0 11/28 at Indianapolis 1 0 0 0 0 0 0.0 0.0 0/0 0/0 0 12/21 EXINOTI 1 0 0 0 0 0 0.0 0.0 0/0 0/0 0 12/21 at Baltimore 1 0 0 0 1 1 1 0.0 0.0 0/0 0/0 0 12/21 at Halinansota 1 0 0 0 1 1 1 0.0 0.0 0/0 0/0 0 12/24 at Cleveland 1 0 0 0 0 0 0.0 0.0 0/0 0/0 0 12/24 at Cleveland 1 0 0 0 0 0 0.0 0.0 0/0 0/0 0 12/24 at Cleveland 1 0 0 0 0 0 0.0 0.0 0/0 0/0 0 12/24 at Cleveland 1 0 0 0 0 0 0.0 0.0 0/0 0/0 0 12/24 at Cleveland 1 0 0 0 0 0 0.0 0.0 0/0 0/0 0 12/25 at Indianapolis 1 0 0 0 0 0 0.0 0.0 0/0 0/0 0 12/26 at Cleveland 1 0 0 0 0 0 0 0.0 0.0 0/0 0/0 0 14/15 at Indianapolis 1 0 0 0 0 0 0 0.0 0.0 0/0 0/0 0 14/15 at Indianapolis 1 1 0 0 0 0 0 0 0.0 0.0 0/0 0/0 0 14/15 at Indianapolis 1 1 0 0 0 0 0 0 0.0 0.0 0/0 0/0 0 14/15 at Indianapolis 1 1 0 0 0 0 0 0 0.0 0.0 0/0 0/0 0 14/15 at Indianapolis 1 1 0 0 0 0 0 0 0.0 0.0 0/0 0/0 0 14/15 at Indianapolis 1 1 0 0 0 0 0 0 0.0 0.0 0/0 0/0 0 14/15 at Indianapolis 1 1 0 0 0 0 0 0 0.0 0.0 0/0 0/0 0 14/15 at Indianapolis 1 1 0 0 0 0 0 0 0.0 0.0 0/0 0/0 0 14/15 at Indianapolis 1 1 0 0 0 0 0 0 0.0 0.0 0/0 0/0 0 14/15 at Indianapolis 1 1 0 0 0 0 0 0 0.0 0.0 0/0 0/0 0 14/15 at Indianapolis 1 1 0 0 0 0 0 0 0.0 0.0 0/0 0/0 0 14/15 at Indianapolis 1 0 0 0 0 0 0 0.0 0.0 0/0 0/0 0 14/15 at Indianapolis 1 0 0 0 0 0 0 0.0 0.0 0/0 0/0 0 14/15 at Indianapolis 1 0 0 0 0 0 0 0.0 0.0 0/0 0/0 0 14/15 at Indianapolis 1 0 0 0 0 0 0 0.0 0.0 0/0 0/0 0 14/15 at Indianapolis 1 0 0 0 0 0 0 0.0 0.0 0/0 0/0 0 14/15 at Indianapolis 1 0 0 0 0 0 0 0.0 0.0 0/0 0/0 0 14/15 at Indianapolis 1 0 0 0 0 0 0 0 0.0 0/0 0/0 0/0 0 14/15 at Indianap													0
10/2 at San Diego 1 1 4 2 6 0.0 0.0 1./25 1 0 10/16 JACKSONVILLE 1 1 6 1 7 1.0 7.0 0/0 0 0 10/31 BALTIMORE 1 0 2 0 2 0.0 0.0 0.0 0/0 1 0 11/6 at Green Bay 1 0 1 0 1 0 1 0.0 0.0 0/0 0 0 11/6 at Green Bay 1 0 1 0 1 0 0.0 0.0 0/0 0 0 11/76 at Green Bay 1 0 1 1 2 0.0 0.0 0/0 0 0 11/8 CLEVELAND 1 0 1 1 2 0.0 0.0 0/0 0 0 11/13 CLEVELAND 1 0 0 1 1 2 0.0 0.0 0/0 0 0 11/20 at Baltimore 1 0 0 0 2 2 0.0 0.0 0.0 0/0 0 0 11/21 at Indianapolis 1 0 0 0 0 0 0.0 0.0 0/0 0 0 12/4 CINCINNATI 1 0 0 0 0 0 0 0.0 0.0 0/0 0 0 12/18 at Minnesota 1 0 0 0 1 1 1 0.0 0.0 0/0 0 0 12/18 at Minnesota 1 0 0 1 1 1 0.0 0.0 0/0 0 0 12/18 at Minnesota 1 0 0 1 1 1 0.0 0.0 0/0 0 0 12/18 at Minnesota 1 0 0 1 1 1 0.0 0.0 0/0 0 0 12/18 at Minnesota 1 0 0 1 1 1 0.0 0.0 0/0 0 0 12/18 at Minnesota 1 0 0 1 1 1 0.0 0.0 0/0 0/0 0 12/18 at Minnesota 1 0 0 0 1 1 1 0.0 0.0 0/0 0 0 12/18 at Minnesota 1 0 0 0 0 0 0.0 0.0 0/0 0/0 0 12/18 at Minnesota 1 0 0 0 0 0 0.0 0.0 0/0 0/0 0 12/18 at Minnesota 1 0 0 0 0 0 0.0 0.0 0/0 0/0 0 12/18 at Minnesota 1 0 0 0 0 0 0.0 0.0 0/0 0/0 0 12/18 at Minnesota 1 0 0 0 0 0 0 0.0 0.0 0/0 0/0 0 12/19 at Indianapolis 1 0 0 0 0 0 0.0 0.0 0/0 0/0 0 12/15 at Indianapolis 1 0 0 0 0 0 0.0 0.0 0/0 0/0 0 10/15 at Indianapolis 1 0 0 0 0 0 0 0.0 0.0 0/0 0 0 10/15 at Indianapolis 1 0 0 0 0 0 0 0.0 0.0 0/0 0 0 10/15 at Indianapolis 1 0 0 0 0 0 0 0.0 0.0 0/0 0 0 10/15 at Indianapolis 1 0 0 0 0 0 0 0.0 0.0 0/0 0 0 10/15 at Indianapolis 1 0 0 0 0 0 0 0.0 0.0 0/0 0 0 10/10 at Baltimore 1 0 0 0 0 0 0 0.0 0.0 0/0 0 0 10/10 at Baltimore 1 0 0 0 0 0 0.0 0.0 0/0 0 0 10/10 at Baltimore 1 0 0 0 0 0 0 0.0 0.0 0/0 0 0 10/17 at Ballas 1 0 0 0 0 0 0 0.0 0.0 0/0 0/0 0 0 10/17 at Dallas 1 0 0 0 0 0 0 0.0 0.0 0/0 0/0 0 0 11/14 at Cleveland 1 1 5 1 6 1.0 3.0 0/0 0/0 0 0 11/24 at Cleveland 1 1 5 1 6 1.0 3.0 0/0 0/0 0 0 11/24 WASHINGTON 1 0 0 0 0 0 0.0 0.0 0.0 0/0 0/0 0 0													0
10/16 JACKSONVILLE													0
10/23 at Cincinnati													0
10/31 BALTIMORE 1 0 2 0 2 0.0 0.0 0/0 0/0 0 0 11/6 at Green Bay 1 0 1 0 1 0.0 0.0 0/0 0 0 11/13 CLEVELAND 1 0 1 1 1 2 0.0 0.0 0/0 0 0 11/124 at Baltimore 1 0 0 2 2 2 0.0 0.0 0/0 0/0 0 0 11/28 at Indianapolis 1 0 0 0 0 0 0.0 0.0 0/0 0 0 12/24 CINCINNATI 1 0 0 0 0 0 0.0 0.0 0/0 0 0 12/14 at Minnesota 1 0 0 0 1 1 1 0.0 0.0 0/0 0 0 12/14 at Minnesota 1 0 0 0 1 1 0.0 0 0 0.0 0/0 0 0 12/14 at Cincinnati 1 0 0 0 0 0 0.0 0.0 0/0 0 0 12/14 at Cincinnati 1 0 0 0 0 0 0.0 0.0 0/0 0 0 12/15 at Indianapolis 1 0 0 0 0 0 0.0 0.0 0/0 0 0 12/16 at Minnesota 1 0 0 0 1 1 1 0.0 0.0 0/0 0 0 12/16 at Minnesota 1 0 0 0 1 1 1 0.0 0.0 0/0 0 0 12/17 at Minnesota 1 0 0 0 0 0 0.0 0.0 0/0 0 0 12/16 at Minnesota 1 0 0 0 0 0 0.0 0.0 0/0 0/0 0 12/16 at Minnesota 1 0 0 0 0 0 0.0 0.0 0/0 0/0 0 12/16 at Minnesota 1 0 0 0 0 0 0 0.0 0.0 0/0 0/0 0 12/16 at Cincinnati 1 0 0 0 0 0 0 0.0 0.0 0/0 0/0 0 1/1/26 at Cincinnati 1 0 0 0 0 0 0 0.0 0.0 0/0 0/0 0 1/15 at Indianapolis 1/22 at Denver 1/16 at Lindianapolis 1/17 at Indianapolis 1/18 at Cincinnati 1 0 0 0 0 0 0 0.0 0.0 0/0 0/0 0 1/15 at Indianapolis 1/22 at Denver 1/24 at Cincinnati 1 0 0 0 0 0 0.0 0.0 0/0 0/0 0 1/25 at Baltimore 1 0 0 0 0 0 0.0 0.0 0/0 0/0 0 1/26 at Miami 1 0 0 0 0 0 0.0 0.0 0/0 0/0 0 1/26 at Miami 1 0 0 0 0 0 0.0 0.0 0/0 0/0 0 1/26 at Miami 1 0 0 0 0 0 0.0 0.0 0/0 0/0 0 1/26 at Miami 1 0 0 0 0 0 0.0 0.0 0/0 0/0 0 1/26 at Miami 1 0 0 0 0 0 0 0.0 0.0 0/0 0/0 0 1/27 at Dallas 1 0 0 0 0 0 0.0 0.0 0/0 0/0 0 1/27 at Dallas 1 0 0 0 0 0 0 0.0 0.0 0/0 0/0 0 1/27 at Dallas 1 0 0 0 0 0 0 0.0 0.0 0/0 0/0 0 1/27 at Dallas 1 0 0 0 0 0 0 0.0 0.0 0/0 0/0 0 1/27 at Dallas 1 0 0 0 0 0 0 0.0 0.0 0/0 0/0 0 1/27 at Dallas 1 0 0 0 0 0 0 0.0 0.0 0/0 0/0 0 1/28 WASHINGTON 1 0 0 0 0 0 0.0 0.0 0/0 0/0 0													0
11/6 at Green Bay 1 0 1 0 1 0.0 0.0 0/0 0 0 0 11/13 CLEVELAND 1 0 1 1 2 0.0 0.0 0/0 0 0 0 11/12 at Baltimore 1 0 0 1 1 2 0.0 0.0 0/0 0 0 11/20 at Baltimore 1 0 0 0 2 2 0 0.0 0.0 0/0 0 0 11/24 CINCINNATI 1 0 0 0 0 0 0.0 0.0 0/0 0 0 12/14 CHICAGO 1 0 0 0 0 0 0.0 0.0 0/0 0 0 12/15 at Indianapolis 1 0 0 0 0 0 0.0 0.0 0/0 0 0 12/16 at Minnesota 1 0 0 0 1 1 1 0.0 0.0 0/0 0 0 12/18 at Minnesota 1 0 0 1 1 1 0.0 0.0 0/0 0 0 12/18 at Minnesota 1 0 0 1 1 1 0.0 0.0 0/0 0 0 12/18 at Minnesota 1 0 0 0 1 1 1 0.0 0.0 0/0 0 0 11/10 DETROIT 1 0 0 0 0 0 0.0 0.0 0/0 0/0 0 SEASON TOTALS 16 3 21 9 30 3.0 19.0 1/25 2 0 POSTSEASON 1/8 at Cincinnati 1 0 0 0 0 0 0.0 0.0 0/0 0/0 0 0 1/15 at Indianapolis													0
11/13 CLEVELAND 1 0 1 1 2 0.0 0.0 0/0 0/0 0 0 11/20 at Baltimore 1 0 0 0 2 2 2 0.0 0.0 0.0 0/0 0 0 11/28 at Indianapolis 1 0 0 0 0 0 0.0 0.0 0/0 0 0 12/42 CINCINNATI 1 0 0 0 0 0 0.0 0.0 0/0 0 0 12/11 CHICAGO 1 0 0 0 0 0 0.0 0.0 0/0 0/0 0 0 12/13 at Minnesota 1 0 0 1 1 1 0.0 0.0 0/0 0/0 0 12/14 at Minnesota 1 0 0 1 1 1 0.0 0.0 0/0 0/0 0 12/24 at Cleveland 1 0 0 0 0 0 0.0 0.0 0/0 0/0 0 12/24 at Cleveland 1 0 0 0 0 0 0.0 0.0 0/0 0/0 0 12/16 BETROIT 1 0 0 0 0 0 0.0 0.0 0/0 0/0 0 12/16 BETROIT 1 0 0 0 0 0 0.0 0.0 0/0 0/0 0 12/25 at Indianapolis			_	-	_	-					_	-	0
11/20 at Baltimore 1 0 0 0 2 2 2 0.0 0.0 0.0 0/0 0 0 11/28 at Indianapolis 1 0 0 0 0 0 0.0 0.0 0.0 0/0 0 0 12/4 CINCINNATI 1 0 0 0 0 0 0.0 0.0 0.0 0/0 0 0 12/14 CINCINNATI 1 0 0 0 0 0 0.0 0.0 0.0 0/0 0 0 12/15 at Minnesota 1 0 0 0 1 1 0 0.0 0.0 0/0 0 0 12/18 at Minnesota 1 0 0 1 1 0 0.0 0.0 0/0 0 0 12/24 at Cleveland 1 0 0 0 0 0 0.0 0.0 0/0 0 0 12/24 at Cleveland 1 0 0 0 0 0 0.0 0.0 0/0 0 0 12/16 DETROIT 1 0 0 0 0 0 0.0 0.0 0/0 0 0 SEASON TOTALS 16 3 21 9 30 3.0 19.0 1/25 2 0 POSTSEASON 1/8 at Cincinnati 1 0 0 0 0 0 0.0 0.0 0/0 0 0 1/8 at Cincinnati 1 0 0 0 0 0 0.0 0.0 0/0 0 0 POSTSEASON TOTALS 2 0 0 0 0 0 0.0 0.0 0/0 0 0 POSTSEASON TOTALS 2 0 0 0 0 0 0.0 0.0 0/0 0 0 POSTSEASON TOTALS 2 0 0 0 0 0 0.0 0.0 0/0 0 0 POSTSEASON TOTALS 2 0 0 0 0 0 0 0.0 0.0 0/0 0 0 POSTSEASON TOTALS 1 0 0 0 0 0 0 0.0 0.0 0/0 0 0 POSTSEASON TOTALS 2 0 0 0 0 0 0 0 0.0 0.0 0/0 0 0 POSTSEASON TOTALS 2 0 0 0 0 0 0 0 0.0 0.0 0/0 0 0 POSTSEASON TOTALS 2 0 0 0 0 0 0 0 0.0 0.0 0/0 0 0 POSTSEASON TOTALS 2 0 0 0 0 0 0 0 0.0 0.0 0/0 0 0 POSTSEASON TOTALS 2 0 0 0 0 0 0 0 0													0
11/28 at Indianapolis 1 0 0 0 0 0 0.0 0.0 0.0 0/0 0 0 0 12/44 CINCINNATI 1 0 0 0 0 0 0 0.0 0.0 0.0 0/0 0 0 12/11 CHICAGO 1 0 0 0 0 0 0.0 0.0 0.0 0/0 0 0 12/13 at Minnesota 1 0 0 1 1 1 0.0 0.0 0/0 0 0 12/24 at Cleveland 1 0 0 0 0 0 0.0 0.0 0/0 0 0 12/24 at Cleveland 1 0 0 0 0 0 0.0 0.0 0/0 0 0 1/1/06 DETROIT 1 0 0 0 0 0 0.0 0.0 0/0 0 0 SEASON TOTALS 16 3 21 9 30 3.0 19.0 1/25 2 0 POSTSEASON 1/8 at Cincinnati 1 0 0 0 0 0 0.0 0.0 0/0 0 0 1/1/5 at Indianapolis 1/8 at Cincinnati 1 0 0 0 0 0 0.0 0.0 0/0 0 0 1/1/5 x Indianapolis 1/8 at Cincinnati 1 0 0 0 0 0 0 0.0 0.0 0/0 0 0 1/1/5 y vs. Seattle 1 0 0 0 0 0 0 0.0 0.0 0/0 0 0 POSTSEASON TOTALS 2 0 0 0 0 0 0.0 0.0 0/0 0 0 POSTSEASON TOTALS 2 0 0 0 0 0 0.0 0.0 0/0 0 0 POSTSEASON TOTALS 1 0 0 0 0 0 0 0.0 0.0 0/0 0 0 POSTSEASON TOTALS 2 0 0 0 0 0 0 0.0 0.0 0/0 0 0 POSTSEASON TOTALS 1 0 0 0 0 0 0 0.0 0.0 0/0 0 0 POSTSEASON TOTALS 2 0 0 0 0 0 0 0 0.0 0.0 0/0 0 0													0
12/4 CINCINNATI 1 0 0 0 0 0 0.0 0.0 0.0 0/0 0 0 0 12/11 CHICAGO 1 0 0 0 0 0 0.0 0.0 0.0 0/0 0 0 12/18 at Minnesota 1 0 0 1 1 1 0.0 0.0 0/0 0 0 12/24 at Cleveland 1 0 0 0 0 0 0.0 0.0 0/0 0 0 1/1/06 DETROIT 1 0 0 0 0 0 0.0 0.0 0/0 0 0 1/1/106 DETROIT 1 0 0 0 0 0 0.0 0.0 0/0 0 0 SEASON TOTALS 16 3 21 9 30 3.0 19.0 1/25 2 0 POSTSEASON 1/8 at Cincinnati 1 0 0 0 0 0 0.0 0.0 0/0 0 0 0 1/1/5 at Indianapolis													0
12/11 CHICAGO 1 0 0 0 0 0.0 0.0 0.0 0/0 0 0 0 12/18 at Minnesota 1 0 0 0 1 1 1 0.0 0.0 0/0 0 0 12/24 at Cleveland 1 0 0 0 0 0 0.0 0.0 0.0 0/0 0 0 12/24 at Cleveland 1 0 0 0 0 0 0.0 0.0 0/0 0 0 12/24 at Cleveland 1 0 0 0 0 0 0.0 0.0 0/0 0 0 SEASON TOTALS 16 3 21 9 30 3.0 19.0 1/25 2 0 POSTSEASON 1/8 at Cincinnati 1 0 0 0 0 0 0.0 0.0 0/0 0/0 0 0 1/15 at Indianapolis													0
12/18 at Minnesota 1 0 0 1 1 1 0.0 0.0 0/0 0 0 1 12/24 at Cleveland 1 0 0 0 0 0 0.0 0.0 0.0 0/0 0 0 11/106 DETROIT 1 0 0 0 0 0 0.0 0.0 0.0 0/0 0 0 SEASON TOTALS 16 3 21 9 30 3.0 19.0 1/25 2 0 POSTSEASON 1/8 at Cincinnati 1 0 0 0 0 0 0.0 0.0 0/0 0 0 1/5 tal Indianapolis 1/8 at Cincinnati 1 0 0 0 0 0 0 0.0 0.0 0/0 0 0 1/5 tal Indianapolis 1/8 at Cincinnati 1 0 0 0 0 0 0 0.0 0.0 0/0 0 0 1/5 vs. Seattle 1 0 0 0 0 0 0 0.0 0.0 0/0 0 0 0 POSTSEASON TOTALS 2 0 0 0 0 0 0.0 0.0 0/0 0 0 0 ###########################													0
12/24 at Cleveland 1 0 0 0 0 0 0.0 0.0 0.0 0/0 0 0 0 1/1/106 DETROIT 1 0 0 0 0 0 0.0 0.0 0.0 0/0 0 0 SEASON TOTALS 16 3 21 9 30 3.0 19.0 1/25 2 0 POSTSEASON 1/8 at Cincinnati 1 0 0 0 0 0 0.0 0.0 0.0 0/0 0 0 0 1/8 at Indianapolis													0
1/1/06 DETROIT 1													0
SEASON TOTALS 16													0
POSTSEASON 1/8													0
1/8 at Cincinnati 1 0 0 0 0.0 0.0 0/0 0 0 1/15 at Indianapolis INACTIVE 1/22 at Denver INACTIVE 2/5 vs. Seattle 1 0 0 0 0.0 0.0 0/0 0 0 POSTSEASON TOTALS 2 0 0 0 0 0.0 0.0 0/0 0 0 THARRISON'S 2004 GAME-BY-GAME STATISTICS Date Opponent GP GS T AT TOT Sacks Opponent GP GS T AT TOT Sacks Opponent GP GS TOTAL						_		0.0	20.0	2,20	_		
INACTIVE			1	n	n	n	n	0.0	nn	n/n	n	Π	0
1/22 at Denver INACTIVE 2/5 vs. Seattle 1 0 0 0 0.0 0.0 0/0 0<			-	Ü		Ü	Ü		0.0	0/0	· ·		Ŭ
2/5 vs. Seattle 1 0 0 0 0 0.0 0.0 0/0 0 0 POSTSEASON TOTALS 2 0 0 0 0 0.0 0.0 0/0 0 0 HARRISON'S 2004 BAME-BY-GAME STATISTICS Date Opponent GP 6S T AT TOT Sacks Yds Int/Yds PD FF 9/12 OAKLAND 1 0 0 0 0.0 0.0 0/0 0 0 9/19 at Baltimore 1 0 0 0 0 0.0 0.0 0/0 0 0 9/26 at Miami 1 0 0 0 0 0.0 0.0 0/0 0 0 10/3 CINCINNATI 1 0 0 0 0 0.0 0.0 0/0 0 0 10/10 CLEVELAND 1 0 0 0 0 0.0 0.0 0/0 0 0 10/17 at Dallias 1 0 0 <t< td=""><td></td><td></td><td></td><td></td><td></td><td></td><td></td><td></td><td></td><td></td><td></td><td></td><td></td></t<>													
POSTSEASON TOTALS 2 0 0 0 0 0 0 0 0 0			1	0	0	0	0		0.0	0/0	0	0	0
Date Opponent GP GS T AT TOT Sacks Yds Int/Yds PD FF 9/12 OAKLAND 1 0 0 0 0 0.0 0.0 0/0 0 0 9/19 at Baltimore 1 0 0 0 0 0.0 0.0 0/0 0 0 9/26 at Miami 1 0 0 0 0 0.0 0.0 0/0 0 0 10/3 CINCINNATI 1 0 0 0 0 0.0 0.0 0/0 0 0 10/10 CLEVELAND 1 0 0 0 0 0.0 0.0 0/0 0 0 10/17 at Dallas 1 0 0 0 0 0 0 0 0 0 0 0 0 0 0 0 0 0 0 0													0
Date Opponent GP GS T AT TOT Sacks Yds Int/Yds PD FF 9/12 OAKLAND 1 0 0 0 0 0.0 0.0 0/0 0 0 9/19 at Baltimore 1 0 0 0 0 0.0 0.0 0/0 0 0 9/26 at Miami 1 0 0 0 0 0.0 0.0 0/0 0 0 10/3 CINCINNATI 1 0 0 0 0 0.0 0.0 0/0 0 0 10/10 CLEVELAND 1 0 0 0 0 0.0 0.0 0/0 0 0 10/17 at Dallas 1 0 0 0 0 0 0 0 0 0 0 0 0 0 0 0 0 0 0 0	ИΛЕ	DTCNN'C 200	4 CAME	DV_CAME	CTATICTI	ee							
9/12 OAKLAND 1 0 0 0 0 0.0 0.0 0/0 0 0 0 9/9 at Baltimore 1 0 0 0 0 0.0 0.0 0/0 0							TOT	Sacks	Vdo	Int/Vde	pn	FE	FR
9/19 at Baltimore 1 0 0 0 0 0.0 0.0 0/0 0 0 9/26 at Miami 1 0 0 0 0 0.0 0.0 0/0 0													0
9/26 at Miami 1 0 0 0 0 0.0 0.0 0/0 0 0 10/3 CINCINNATI 1 0 0 0 0 0.0 0.0 0/0 0 0 10/10 CLEVELAND 1 0 0 0 0 0.0 0.0 0/0 0 0 10/31 NEW ENGLAND 1 0 0 0 0 0.0 0.0 0/0 0 0 11/7 PHILADELPHIA 1 0 0 0 0 0.0 0.0 0/0 0 0 11/14 at Cleveland 1 1 5 1 6 1.0 3.0 0/0 1 0 11/21 at Cincinnati 1 0 0 0 0 0.0 0.0 0/0 0 0 11/28 WASHINGTON 1 0 0 0 0 0.0													0
10/3 CINCINNATI 1 0 0 0 0 0.0 0.0 0/0 0 0 10/10 CLEVELAND 1 0 0 0 0 0.0 0.0 0/0 0 0 10/17 a Tollas 1 0 0 0 0.0 0.0 0.0 0/0 0 0 10/31 NEW ENGLAND 1 0 0 0 0.0 0.0 0.0 0/0 0 0 11/7 PHILADELPHIA 1 0 0 0 0 0.0 0.0 0/0 0 0 11/14 at Cleveland 1 1 5 1 6 1.0 3.0 0/0 1 0 11/21 at Cincinnati 1 0 0 0 0 0.0 0.0 0/0 0 0 11/28 WASHINGTON 1 0 0 0 0 0.0													0
10/10 CLEVELAND 1 0 0 0 0 0.0 0.0 0/0 0 0 10/17 at Dallas 1 0 0 0 0 0.0 0.0 0/0 0 0 10/31 NEW ENGLAND 1 0 0 0 0.0 0.0 0.0 0/0 0 0 11/7 PHILADELPHIA 1 0 0 0 0 0.0 0.0 0/0 0 0 11/14 at Cleveland 1 1 5 1 6 1.0 3.0 0/0 1 0 11/21 at Cincinnati 1 0 0 0 0 0.0 0.0 0/0 0 0 11/28 WASHINGTON 1 0 0 0 0 0.0 0.0 0/0 0 0													0
10/17 at Dallas 1 0 0 0 0 0.0 0/0 0 0 10/31 NEW ENGLAND 1 0 0 0 0 0.0 0.0 0/0 0 0 11/7 PHILADELPHIA 1 0 0 0 0.0 0.0 0/0 0 0 11/14 at Civeland 1 1 5 1 6 1.0 3.0 0/0 1 0 11/21 at Cincinnati 1 0 0 0 0.0 0.0 0/0 0 0 11/28 WASHINGTON 1 0 0 0 0 0.0 0.0 0/0 0 0													0
10/31 NEW ENGLAND 1 0 0 0 0 0.0 0.0 0/0 0 0 11/7 PHILADELPHIA 1 0 0 0 0 0.0 0.0 0/0 0 0 11/14 at Cleveland 1 1 5 1 6 1.0 3.0 0/0 1 0 11/21 at Cincinnati 1 0 0 0 0.0 0.0 0/0 0 0 11/28 WASHINGTON 1 0 0 0 0 0.0 0.0 0/0 0 0													0
11/7 PHILADELPHIA 1 0 0 0 0 0.0 0.0 0/0 0 0 11/14 at Cleveland 1 1 5 1 6 1.0 3.0 0/0 1 0 11/21 at Cincinnati 1 0 0 0 0 0.0 0.0 0/0 0 0 11/28 WASHINGTON 1 0 0 0 0 0.0 0.0 0/0 0 0													0
11/14 at Cleveland 1 1 5 1 6 1.0 3.0 0/0 1 0 11/21 at Cincinnati 1 0 0 0 0 0.0 0.0 0/0 0 0 11/28 WASHINGTON 1 0 0 0 0 0.0 0.0 0/0 0 0													0
11/21 at Cincinnati 1 0 0 0 0 0.0 0.0 0/0 0 0 11/28 WASHINGTON 1 0 0 0 0 0.0 0.0 0/0 0 0			-										0
11/28 WASHINGTON 1 0 0 0 0 0.0 0.0 0/0 0													0
													0
													0
	12, 3		-	0		J	J	5.0	5.0	0,0	J	J	3

JAMES HARRISON =

Date	Opponent	GP	GS	T	AT	TOT	Sacks	Yds	Int/Yds	PD	FF	FR
12/12	N.Y. JETS	1	0	4	2	6	0.0	0.0	0/0	0	0	0
2/18	at N.Y. Giants	1	1	2	3	5	0.0	0.0	0/0	1	0	0
2/26	BALTIMORE	1	1	4	1	5	0.0	0.0	0/0	2	0	0
L/2 at	Buffalo	1	1	3	0	3	0.0	0.0	0/0	0	0	1
SEASO	N TOTALS	16	4	18	7	25	1.0	3.0	0/0	4	0	1
POST	SEASON											
1/15	N.Y. JETS	1	0	0	0	0	0.0	0.0	0/0	0	0	0
1/23	NEW ENGLAND	1	0	0	0	0	0.0	0.0	0/0	0	0	0
OSTS	EASON TOTALS	2	0	0	0	0	0.0	0.0	0/0	0	0	0
rear	Team	GP	GS	Т	AT	TOT	Sacks	Yds	1 4 0/ 1		FF	
RECII	LAR SEASON											
Year	leam			- 1								
2002				-					Int/Yds	PD		FR
	Pittsburgh	1	0	0	0	0	0.0	0.0	0/0	0	0	0
2003	Pittsburgh Pittsburgh	1 0	0	0	0	0	0.0 0.0	0.0	0/0 0/0	0	0	0
2003 2004	Pittsburgh Pittsburgh Pittsburgh	1 0 16	0 0 4	0 0 18	0 0 7	0 0 25	0.0 0.0 1.0	0.0 0.0 3.0	0/0 0/0 0/0	0 0 4	0 0	0 0 1
2003 2004 2005	Pittsburgh Pittsburgh Pittsburgh Pittsburgh	1 0 16 16	0 0 4 3	0 0 18 21	0 0 7 9	0 0 25 30	0.0 0.0 1.0 3.0	0.0 0.0 3.0 19.0	0/0 0/0 0/0 0/0 1/25	0 0 4 2	0 0 0 0	0 0 1 0
2003 2004 2005 2006	Pittsburgh Pittsburgh Pittsburgh Pittsburgh Pittsburgh	1 0 16 16	0 0 4	0 0 18	0 0 7	0 0 25	0.0 0.0 1.0	0.0 0.0 3.0	0/0 0/0 0/0	0 0 4	0 0	0 0 1 0
2003 2004 2005 2006 2007	Pittsburgh Pittsburgh Pittsburgh Pittsburgh Pittsburgh Pittsburgh	1 0 16 16 11	0 0 4 3 1	0 0 18 21 4 67	0 0 7 9 4 13	0 0 25 30 8	0.0 0.0 1.0 3.0 0.0 8.5	0.0 0.0 3.0 19.0 0.0 58.5	0/0 0/0 0/0 1/25 0/0	0 0 4 2	0 0 0 0	0 0 1 0 0 3
2003 2004 2005 2006 2007 2008	Pittsburgh Pittsburgh Pittsburgh Pittsburgh Pittsburgh	1 0 16 16	0 0 4 3	0 0 18 21 4	0 0 7 9 4	0 0 25 30 8	0.0 0.0 1.0 3.0 0.0	0.0 0.0 3.0 19.0	0/0 0/0 0/0 1/25 0/0 1/20	0 0 4 2 0 2	0 0 0 0 0	0 0 1 0
2003 2004 2005 2006 2007 2008 2009	Pittsburgh Pittsburgh Pittsburgh Pittsburgh Pittsburgh Pittsburgh Pittsburgh	1 0 16 16 11 16	0 0 4 3 1 16 15	0 0 18 21 4 67 68	0 0 7 9 4 13 32	0 0 25 30 8 80	0.0 0.0 1.0 3.0 0.0 8.5	0.0 0.0 3.0 19.0 0.0 58.5 114.5	0/0 0/0 0/0 1/25 0/0 1/20 1/33	0 0 4 2 0 2	0 0 0 0 0 0 6	0 0 1 0 0 3
2003 2004 2005 2006 2007 2008 2009 2010	Pittsburgh Pittsburgh Pittsburgh Pittsburgh Pittsburgh Pittsburgh Pittsburgh Pittsburgh Pittsburgh	1 0 16 16 11 16 15	0 0 4 3 1 16 15	0 0 18 21 4 67 68 53	0 0 7 9 4 13 32	0 0 25 30 8 80 100 73	0.0 0.0 1.0 3.0 0.0 8.5 16.0	0.0 0.0 3.0 19.0 0.0 58.5 114.5 62.0	0/0 0/0 0/0 1/25 0/0 1/20 1/33 0/0	0 0 4 2 0 2 2 2	0 0 0 0 0 0 6 7	0 0 1 0 0 3 0 2
2003 2004 2005 2006 2007 2008 2009 2010 2011	Pittsburgh	1 0 16 16 11 16 15 16	0 0 4 3 1 16 15 16	0 0 18 21 4 67 68 53 73	0 0 7 9 4 13 32 20 27	0 0 25 30 8 80 100 73	0.0 0.0 1.0 3.0 0.0 8.5 16.0 10.0	0.0 0.0 3.0 19.0 0.0 58.5 114.5 62.0 72.0	0/0 0/0 0/0 1/25 0/0 1/20 1/33 0/0 2/2	0 0 4 2 0 2 2 2 2	0 0 0 0 0 0 6 7 5	0 0 1 0 0 3 0 2
2003 2004 2005 2006 2007 2008 2009 2010 2011 2012	Pittsburgh	1 0 16 16 11 16 15 16 16	0 0 4 3 1 16 15 16 16	0 0 18 21 4 67 68 53 73 49	0 0 7 9 4 13 32 20 27	0 0 25 30 8 80 100 73 100 62	0.0 0.0 1.0 3.0 0.0 8.5 16.0 10.0	0.0 0.0 3.0 19.0 0.0 58.5 114.5 62.0 72.0	0/0 0/0 0/0 1/25 0/0 1/20 1/33 0/0 2/2 0/0	0 0 4 2 0 2 2 2 2 3 1	0 0 0 0 0 6 7 5 6	0 0 1 0 0 3 0 2 1
2003 2004 2005 2006 2007 2008 2009 2010 2011 2012 2013	Pittsburgh	1 0 16 16 11 16 15 16 16 11 13	0 0 4 3 1 16 15 16 16 11	0 0 18 21 4 67 68 53 73 49 52	0 0 7 9 4 13 32 20 27 13 19	0 0 25 30 8 80 100 73 100 62 71	0.0 0.0 1.0 3.0 0.0 8.5 16.0 10.0 10.5 9.0 6.0	0.0 0.0 3.0 19.0 0.0 58.5 114.5 62.0 72.0 54.0 26.0	0/0 0/0 0/0 1/25 0/0 1/20 1/33 0/0 2/2 0/0 0/0	0 0 4 2 0 2 2 2 2 3 1	0 0 0 0 0 0 6 7 5 6 2	0 0 1 0 0 3 0 2 1 0
2002 2003 2004 2005 2006 2007 2008 2009 2010 2011 2012 2013 2014 2015	Pittsburgh Cincinnati	1 0 16 16 11 16 15 16 16 11 13	0 0 4 3 1 16 15 16 16 11 13	0 0 18 21 4 67 68 53 73 49 52	0 0 7 9 4 13 32 20 27 13 19	0 0 25 30 8 80 100 73 100 62 71 30	0.0 0.0 1.0 3.0 0.0 8.5 16.0 10.0 10.5 9.0 6.0 2.0	0.0 0.0 3.0 19.0 0.0 58.5 114.5 62.0 72.0 54.0 26.0 2.0	0/0 0/0 0/0 1/25 0/0 1/20 1/33 0/0 2/2 0/0 0/0 1/9	0 0 4 2 0 2 2 2 2 3 1	0 0 0 0 0 0 6 7 5 6 2 2	0 0 1 0 0 3 0 2 1 0

Special Teams Tackles (82): 25 in '04, 18 in '05, 15 in '06, 12 in '07 and 12 in '08.

460

174

100

Additional Statistics: Forced a fumble 11/5/07 vs. Baltimore...blocked a punt 12/17/06 at Carolina and 12/24/05 at Cleveland...scored a touchdown on an 18-yard fumble recovery 1/2/05 at Buffalo.

634

74.5

477.5

6/86

30

20

REGULAR-SEASON SINGLE-GAME HIGHS:

157

Total Tackles: 14, vs. Cleveland, 10/17/10; Solo Tackles: 9, vs. Cleveland, 10/17/10; Sacks: 3.5, vs. Baltimore, 11/5/07; Sack Yards: 30.0, vs. Baltimore, 9/29/08; Interceptions: 1, seven times, last at Cleveland, 1/3/16; Interception Yards: 33, vs. San Diego, 11/16/08; Passes Defensed: 2, twice, last time at Cleveland, 1/3/16; Forced Fumbles: 3, vs. Baltimore, 11/5/07; Fumble Recoveries: 1, eight times, last at Baltimore, 11/10/13.

POSTSEASON

STEELERS TOTALS

	LASON											
Year	Team	GP	GS	Т	AT	TOT	Sacks	Yds	Int/Yds	PD	FF	FR
2002	Pittsburgh						INACTIVE					
2004	Pittsburgh	2	0	0	0	0	0.0	0.0	0/0	0	0	0
2005	Pittsburgh	2	0	0	0	0	0.0	0.0	0/0	0	0	0
2007	Pittsburgh	1	1	4	4	8	1.5	11.0	0/0	3	0	0
2008	Pittsburgh	3	3	10	3	13	1.0	7.0	1/100t	1	0	0
2010	Pittsburgh	3	3	10	5	15	4.0	27.0	0/0	2	0	0
2011	Pittsburgh	1	1	4	1	5	0.0	0.0	0/0	0	0	0
2013	Cincinnati	1	0	3	0	3	0.0	0.0	0/0	0	0	0
2014	Pittsburgh	1	1	0	2	2	0.0	0.0	0/0	0	0	0
2015	Pittsburgh	2	0	9	2	11	2.0	9.0	0/0	0	0	0
NFL TO	ITALS	16	9	40	17	57	8.5	54.0	1/100t	6	0	0
STEEL	ERS TOTALS	15	8	37	17	54	8.5	54.0	1/100t	6	0	0

Career Postseason Special Teams Tackles (11): 5 in '04, 4 in '05 and 2 in '07.



CAMERON HEYWARD DE

HEIGHT: 6-5 WEIGHT: 295 COLLEGE: Ohio State BORN: May 6, 1989 BIRTHPLACE: Pittsburgh, Pa. HOWACQUIRED: D1 - '11 (#31) NFLEXPERIENCE: 6th year

CAREER HIGHLIGHTS

Since entering the NFL, he has appeared in 80 consecutive games, which is tied for the fifth-longest active consecutive games played streak by an NFL defensive end entering the 2016 season.

Led the team with 7.0 sacks in 2015.

Named the Steelers' Walter Payton Man of the Year in 2015.

In 2014, he became the team's first defensive lineman to lead or tie for the team lead in sacks since Aaron Smith (2004), totaling a career-best 7.5 sacks.

Recipient of the 2014 Pro Football Writers' "The Chief Award," which was established in honor of the Steelers' founder, Arthur J. Rooney, Sr., and is presented annually to the Steeler that best exemplifies the spirit of cooperation with the media.

PRO [80-45/4-3]: Signed a new six-year contract with the Steelers on July 16, 2015...originally drafted by the Steelers in the first round (31st overall) of the 2011 NFL Draft.

(16-16/2-2): Named a defensive team captain for the first time in his career...started all 16 regular-season games for the second consecutive season...also started both postseason contests... led the team with 7.0 sacks during the regular season... has recorded at least 5.0 sacks in three straight seasons, becoming the second defensive end (Keith Willis) to record 5.0 sacks in three or more consecutive seasons since sacks became an official statistic in 1982...became the seventh Steelers' defensive lineman to record at least 20.0 sacks with the team since sacks became an official statistic in 1982.

9/20 vs. San Francisco: Tallied his first sack of the season.

10/1 vs. Baltimore: Recorded a sack and forced fumble on QB Joe Flacco, with the ball recovered by CB Ross Cockrell...marked his second career forced fumble.

10/25 at Kansas City: Sacked QB Alex Smith for a five-yard loss.

11/1 vs. Cincinnati: Blocked a field goal in the fourth quarter, the second blocked field goal of his career... marked the first blocked field goal by the Steelers since his block vs. Cincinnati on 12/4/11.

11/15 vs. Cleveland: Sacked QB Johnny Manziel for a three-yard loss...has recorded at least a half-sack in six straight games vs. Cleveland.

11/29 at Seattle: Recorded the 20th sack of his career... blocked an extra point in the third quarter, marking the first blocked PAT by the Steelers since 12/8/13 (Troy Polamalu).

12/13 at Cincinnati: Sacked QB A.J. McCarron in the fourth quarter.

12/20 vs. Denver: Brought down QB Brock Osweiler for an eight-yard loss...moved into sixth-place on the team's sack list by a defensive lineman since sacks became an official statistic in 1982.

AFC Wild Card Game 1/9 at Cincinnati: Recorded a strip sack on QB AJ McCarron in the second quarter, the first sack and forced fumble of his career in the postseason.

(16-16/1-1): Started all 16 games at DE in the regular season for the first time in his career...set a career-high with 7.5 sacks on the season... started the lone postseason contest.

9/7 vs. Cleveland: Started at DE for the first time in a season opener...recorded a sack on QB Brian Hoyer for a six-yard loss on the Browns' final drive of the game... led the defensive line with five tackles...tied for the team-lead with three QB pressures.

9/11 at Baltimore: Played in his 50th career contest.

9/21 at Carolina: Led the team with a season-high four $\ensuremath{\mathsf{QB}}$ pressures.

CAMERON HEYWARD

9/28 vs. Tampa Bay: Sacked QB Mike Glennon for a loss of 15 yards.

10/12 at Cleveland: Recorded a sack on Cleveland's first possession.

11/9 at N.Y. Jets: Recorded a sack in the second quarter.

12/7 at Cincinnati: Registered one sack on QB Andy Dalton.

12/21 vs. Kansas City: Recorded 1.5 sacks, the first multi-sack game of his career and the first Steelers' DE to record a multi-sack game since Brett Keisel (12/23/12 vs. Cincinnati).

12/28 vs. Cincinnati: Sacked Dalton for a loss of seven yards...recorded sacks in back-to-back games for the second time in his career...totaled a seasonbest seven tackles.

2013

(16-13): Played in all 16 games, making 13 starts...recorded 5.0 sacks on the season.

9/22 vs. Chicago: Started his first career NFL contest.

10/13 at N.Y. Jets: Led the team with a career-high six QB pressures.

11/3 at New England: Sacked QB Tom Brady for a loss of eight yards.

11/10 vs. Buffalo: Recorded a sack for a loss of 11 yards...marked the first time in his career that he registered a sack in back-to back games.

11/17 vs. Detroit: Led the defensive line with seven tackles...recorded a career-high two pass breakups.

11/24 at Cleveland: Sacked QB Jason Campbell in the second quarter for a seven-yard loss...recovered a fumble that was forced by S Troy Polamalu...marked his first career fumble recovery.

12/8 vs. Miami: Recorded a career-high 12 tackles... also sacked QB Ryan Tannehill for a loss of eight yards.

12/29 vs. Cleveland: Led the team with three QB pressures...added one sack.

2012

(16-0): Saw action at DE and on special teams in all 16 contests, finishing with 1.5 sacks.

9/16 vs. N.Y. Jets: Registered one sack on QB Mark Sanchez

11/18 vs. Baltimore: Saw increased action at DE in place of injured DE Ziggy Hood...led the defensive line with five tackles.

12/30 vs. Cleveland: Recorded a half-sack on OB Thad Lewis.

(16-0/1-0): Saw action in all 16 regular-2011 season games and the lone postseason contest in his rookie season...totaled one sack, two pass breakups and one forced fumble in the regular season

9/11 at Baltimore: Made his NFL debut.

9/25 at Indianapolis: Recorded his first career pass breakup.

10/9 vs. Tennessee: Registered his first career sack and forced fumble on QB Matt Hasselbeck in the fourth quarter.

12/4 vs. Cincinnati: Blocked his first career kick, a potential 33-yard field goal by K Mike Nugent...marked the first blocked field goal for Pittsburgh in 43 games (9/10/09 vs. Tennessee).

AFC Wild Card Game 1/8 at Denver: Saw increased action at DE in place of injured DE Brett Keisel...had three tackles and one QB pressure.

COLLEGE

Started 46-of-52 games at Ohio State (2007-10)...recorded 163 tackles, 37.5

TFLs, 15.0 sacks and six quarterback pressures...recovered two fumbles, including one in the end zone for a touchdown...had one interception, and he returned it 80 yards, which ranked at the time as the seventh-longest return by a Buckeye in school history and the longest interception return by a defensive lineman...also caused two fumbles...earned first-team All-Big Ten Conference honors and the Bill Willis Award, given by the OSU coaches to the team's Outstanding Defensive Player in 2010... in 2009, earned All-Big Ten Conference second team honors and was the recipient of the Jack Stephenson Award, given by the coaching staff to the team's Outstanding Defensive Lineman...earned Freshman All-American honors from Rivals.com, Scout.com and The Sporting News in 2007...majored in human development.

CAMERON HEYWARD

PERSONAL

Attended Peachtree Ridge High School (Suwanee, Ga.)...a scholar-athlete,

was named the 2006 Georgia Class 5A Defensive Player of the Year, helping Peachtree Ridge capture the state championship that season as a senior... totaled 88 tackles and 11.0 sacks during his senior campaign...son of former NFL and University of Pitts-

burgh running back Craig "Ironhead" Heyward and Charlotte Heyward-Blackwell...Cameron's stepfather, Cory Blackwell, played football at Wisconsin...married to Allie...the couple has one son, Callen Grey...started his foundation, "The Heyward House" in May of 2015... Full name: Cameron Phillips Heyward.

Date	Opponent	GP	GS	T	AT	TOT	Sacks	Yds	Int/Yds	PD	FF	F
9/10	at New England	1	1	1	3	4	0.0	0.0	0/0	0	0	
9/20	SAN FRANCISCO	1	1	5	0	5	1.0	7.0	0/0	0	0	
9/27	at St. Louis	1	1	0	1	1	0.0	0.0	0/0	0	0	
10/1	BALTIMORE	1	1	7	0	7	1.0	0.0	0/0	0	1	
10/12	at San Diego	1	1	1	0	1	0.0	0.0	0/0	0	0	
10/18	ARIZONA	1	1	2	0	2	0.0	0.0	0/0	0	0	
10/25	at Kansas City	1	1	3	1	4	1.0	5.0	0/0	0	0	
11/1	CINCINNATI	1	1	1	2	3	0.0	0.0	0/0	1	0	
11/8	OAKLAND	1	1	6	2	8	0.0	0.0	0/0	0	0	
1/15	CLEVELAND	1	1	2	1	3	1.0	3.0	0/0	0	0	
1/29	at Seattle	1	1	1	2	3	1.0	8.0	0/0	0	0	
12/6	INDIANAPOLIS	1	1	1	1	2	0.0	0.0	0/0	0	0	
2/13	at Cincinnati	1	1	2	0	2	1.0	4.0	0/0	1	0	
2/20	DENVER	1	1	1	1	2	1.0	8.0	0/0	0	0	
2/27	at Baltimore	1	1	5	1	6	0.0	0.0	0/0	0	0	
./3	at Cleveland	1	1	1	0	1	0.0	0.0	0/0	0	0	
EASOI	N TOTALS	16	16	39	15	54	7.0	35.0	0/0	2	1	
nsts	EASON											
/9	at Cincinnati	1	1	1	0	1	1.0	11.0	0/0	0	1	
/17	at Denver	1	1	0	0	0	0.0	0.0	0/0	0	0	
	ASON TOTALS	2	2	1	0	1	1.0	11.0	0/0	0	1	
OSTSE	ASON TOTALS	2		1								
OSTSE		2		1								
OSTSE HEY	ASON TOTALS	2		1								
HEY ate	ASON TOTALS WARD'S 2014 G	2 AME-B	Y-GAME S	1 TATISTICS	3	1	1.0	11.0	0/0	0	1	
HEY ate	ASON TOTALS WARD'S 2014 G Opponent	2 AME-B GP	Y-GAMES GS	TATISTICS T	AT	1 TOT	1.0 Sacks	11.0 Yds	0/0 Int/Yds	O PD	1 FF	
0STSE HEY Date 0/7 0/11	WARD'S 2014 G Opponent CLEVELAND	2 GP 1	Y-GAME S GS 1	TATISTICS T 3	AT 2	1 TOT 5	1.0 Sacks 1.0	11.0 Yds 6.0	0/0 Int/Yds 0/0	O PD O	1 FF 0	
HEY Date 1/7 1/11 1/21	WARD'S 2014 G Opponent CLEVELAND at Baltimore	AME-B GP 1	GS 1	TATISTICS T 3 4	AT 2 1	1 TOT 5 5	1.0 Sacks 1.0 0.0	Yds 6.0 0.0	0/0 Int/Yds 0/0 0/0	PD 0 0	FF 0 0	
##EY Date 0/7 0/11 0/21	WARD'S 2014 G Opponent CLEVELAND at Baltimore at Carolina	GP 1 1 1	GS 1 1 1 1	TATISTICS T 3 4 2	AT 2 1 1	TOT 5 5 3	1.0 Sacks 1.0 0.0	Yds 6.0 0.0 0.0	0/0 Int/Yds 0/0 0/0 0/0 0/0	PD 0 0 0 0	FF 0 0 0	
HEY Date 3/7 3/11 3/21 3/28 .0/5	WARD'S 2014 G Opponent CLEVELAND at Baltimore at Carolina TAMPA BAY at Jacksonville	2 GP 1 1 1	Y-GAME S GS 1 1 1	TATISTICS T 3 4 2 2	AT 2 1 1 1 1	TOT 5 5 3 3 3	1.0 Sacks 1.0 0.0 0.0 1.0	Yds 6.0 0.0 0.0 15.0	0/0 Int/Yds 0/0 0/0 0/0 0/0	PD 0 0 0 0 0	FF 0 0 0 0	
HEY Date 3/7 0/11 0/21 0/28 0/5 0/12	WARD'S 2014 G Opponent CLEVELAND at Baltimore at Carolina TAMPA BAY at Jacksonville	2 GP 1 1 1 1 1 1 1	GS 1 1 1 1 1 1 1 1 1	TATISTICS T 3 4 2 2 2	AT 2 1 1 1 0	TOT 5 5 3 3 2	1.0 Sacks 1.0 0.0 0.0 1.0 0.0	Yds 6.0 0.0 0.0 15.0	0/0 Int/Yds 0/0 0/0 0/0 0/0 0/0 0/0 0/0	0 PD 0 0 0 0	## FF 0 0 0 0 0 0 0 0 0 0 0 0 0 0 0 0 0	
HEY Date 9/7 9/11 9/21 9/28 .0/5 .0/12	WARD'S 2014 COPPONENT CLEVELAND at Baltimore at Carolina TAMPA BAY at Jacksonville at Cleveland	2 GP 1 1 1 1 1 1 1 1 1	GS 1 1 1 1 1 1 1 1 1 1 1 1 1 1 1 1 1 1 1	TATISTICS T 3 4 2 2 2 2 2	AT 2 1 1 1 0 2	TOT 5 5 3 3 2 4	1.0 Sacks 1.0 0.0 0.0 1.0 0.0	Yds 6.0 0.0 0.0 15.0 0.0 7.0	0/0 Int/Yds 0/0 0/0 0/0 0/0 0/0 0/0 0/0 0/0 0/0	PD 0 0 0 0 0 0 0 0 0 0 0	## FF 0 0 0 0 0 0 0 0 0 0 0 0 0 0 0 0 0	
POSTSE HEY Date 0/7 0/11 0/21 0/28 0/5 0/12 0/20 0/20	WARD'S 2014 G Opponent CLEVELAND at Baltimore at Carolina TAMPA BAY at Jacksonville at Cleveland HOUSTON	2 GP 1 1 1 1 1 1	Y-GAME S GS 1 1 1 1 1	TATISTICS T 3 4 2 2 2 2 2 3	AT 2 1 1 1 0 2 0	TOT 5 5 3 3 2 4 3	1.0 Sacks 1.0 0.0 0.0 1.0 0.0 1.0 0.0	Yds 6.0 0.0 0.0 15.0 0.0 7.0	0/0 Int/Yds 0/0 0/0 0/0 0/0 0/0 0/0 0/0 0/0 0/0 0/	PD 0 0 0 0 0 0 0 0 0 0 0 0 0 0 0 0 0 0 0	FF 0 0 0 0 0 0 0 0 0 0 0 0 0 0 0 0 0 0	
OSTSE	WARD'S 2014 6 Opponent CLEVELAND at Baltimore at Carolina TAMPA BAY at Jacksonville at Cleveland HOUSTON INDIANAPOLIS	2 GP 1 1 1 1 1 1	7-GAME S GS 1 1 1 1 1 1	1 TATISTICS T 3 4 2 2 2 2 2 2 3 0	AT 2 1 1 1 0 2 0 0 0	TOT 5 5 3 3 2 4 3 0	1.0 Sacks 1.0 0.0 0.0 1.0 0.0 1.0 0.0	Yds 6.0 0.0 0.0 15.0 0.0 7.0 0.0	0/0 Int/Yds 0/0 0/0 0/0 0/0 0/0 0/0 0/0 0/0 0/0 0/	PD 0 0 0 0 0 0 0 0 0 1	FF 0 0 0 0 0 0 0 0 0 0 0 0 0 0 0 0 0 0	
POSTSE HEV Date 3/7 0/11 0/21 0/28 0/5 0/12 0/20 0/26 1/2	WARD'S 2014 B UPARD'S	2 GP 1 1 1 1 1 1 1 1 1 1 1 1 1 1 1 1 1 1 1	GS 1 1 1 1 1 1 1 1 1 1 1 1 1 1 1 1 1 1 1	1 TATISTICS T 3 4 2 2 2 2 2 2 2 2 2 2 2 2	AT 2 1 1 1 0 2 0 0 0 0	TOT 5 5 3 3 2 4 3 0 2	1.0 Sacks 1.0 0.0 0.0 1.0 0.0 1.0 0.0 0.0	Yds 6.0 0.0 15.0 0.0 7.0 0.0 0.0	0/0 Int/Yds 0/0 0/0 0/0 0/0 0/0 0/0 0/0 0/0 0/0 0/	PD 0 0 0 0 0 0 0 1 0 0 0 0 0 0 0 0 0 0 0	FF 0 0 0 0 0 0 0 0 0 0 0 0 0 0 0 0 0 0	
POSTSE HEY Date 0/7 0/11 0/21 0/28 .0/5 .0/12 .0/20 .0/26	Opponent CLEVELAND at Baltimore at Carolina TAMPA BAY at Jacksonville at Cleveland HOUSTON INDIANAPOLIS BALTIMORE at N.Y. Jets	2 GAME-B GP 1 1 1 1 1 1 1 1 1	GS 1 1 1 1 1 1 1 1 1 1 1 1 1 1 1 1 1 1 1	TATISTICS T 3 4 2 2 2 2 2 3 0 2 4	AT 2 1 1 1 0 2 0 0 0 0 2	TOT 5 5 3 3 2 4 4 3 0 2 6	1.0 Sacks 1.0 0.0 0.0 1.0 0.0 1.0 0.0 1.0 0.0 1.0 0.0 1.0 0.0 1.0	Yds 6.0 0.0 15.0 0.0 7.0 0.0 0.0 0.0	0/0 Int/Yds 0/0 0/0 0/0 0/0 0/0 0/0 0/0 0/0 0/0 0/	PD 0 0 0 0 0 0 0 1 0 0 0 0 0 0 0 0 0 0 0	FF 0 0 0 0 0 0 0 0 0 0 0 0 0 0 0 0 0 0	
HEY Date 3/7 0/11 0/21 0/28 0/5 0/12 0/20 0/26 1/2 1/9 1/17	WARD'S 2014 G Opponent CLEVELAND at Baltimore at Carolina TAMPA BAY at Jacksonville at Cleveland HOUSTON INDIANAPOLIS BALTIMORE at N.Y. Jets at Tennessee	2 GAME-B GP 1 1 1 1 1 1 1 1 1 1	GS 1 1 1 1 1 1 1 1 1 1 1 1 1 1 1 1 1 1 1	TATISTICS T 3 4 2 2 2 2 2 3 0 2 4 1	AT 2 1 1 1 0 2 0 0 0 0 2 0 0	TOT 5 5 3 3 2 4 4 3 0 2 6 1	1.0 Sacks 1.0 0.0 1.0 0.0 1.0 0.0 1.0 0.0 1.0 0.0 0	Yds 6.0 0.0 15.0 0.0 7.0 0.0 0.0 0.0 0.0 0.0	0/0 Int/Yds 0/0 0/0 0/0 0/0 0/0 0/0 0/0 0	PD 0 0 0 0 0 0 0 0 0 0 0 0 0 0 0 0 0 0 0	FF 0 0 0 0 0 0 0 0 0 0 0 0 0 0 0 0 0 0	
HEV Date 1/7 1/11 1/28 0/5 0/12 0/20 0/20 1/2 1/9 1/17 1/30 2/7	WARD'S 2014 6 Opponent CLEVELAND at Baltimore at Carolina TAMPA BAY at Jacksonville at Cleveland HOUSTON INDIANAPOLIS BALTIMORE at N.Y. Jets at Tennessee NEW ORLEANS at Cincinnati	2 SAME-BY GP 1 1 1 1 1 1 1 1 1 1 1 1 1	7-GAME S GS 1 1 1 1 1 1 1 1 1 1 1	1 TATISTICS T 3 4 2 2 2 2 2 2 4 1 3	AT 2 1 1 1 0 2 0 0 0 0 2 0 1 1	TOT 5 5 3 3 2 4 3 0 0 2 6 6 1 4	\$acks 1.0 0.0 0.0 1.0 0.0 1.0 0.0 0.0 0.0 0.0	Yds 6.0 0.0 0.0 15.0 0.0 0.0 0.0 0.0 0.0 0.0 0.0 0.0 0.0	0/0 Int/Yds 0/0 0/0 0/0 0/0 0/0 0/0 0/0 0/0 0/0 0/	PD 0 0 0 0 0 0 0 0 0 0 0 0 0 0 0 0 0 0 0	FF 0 0 0 0 0 0 0 0 0 0 0 0 0 0 0 0 0 0	
HEV Date 1/7 1/11 1/28 0/5 0/12 0/20 0/20 1/2 1/9 1/17 1/30 2/7 2/14	WARD'S 2014 6 Opponent CLEVELAND at Baltimore at Carolina TAMPA BAY at Jacksonville at Cleveland HOUSTON INDIANAPOLIS BALTIMORE at N.Y. Jets at Tennessee NEW ORLEANS at Cincinnati	2 GP 1 1 1 1 1 1 1 1 1 1 1 1 1	7-GAME S' 6S 1 1 1 1 1 1 1 1 1 1 1 1 1 1 1 1 1 1	1 TATISTICS T 3 4 2 2 2 2 2 3 0 2 4 1 3 1	AT 2 1 1 1 0 2 0 0 0 0 2 0 1 3	TOT 5 5 3 3 2 4 3 0 2 6 1 4 4 4	1.0 Sacks 1.0 0.0 0.0 1.0 0.0 1.0 0.0 1.0 0.0 0.0	Yds 6.0 0.0 15.0 0.0 7.0 0.0 0.0 0.0 0.0 0.0 0.0	0/0 Int/Yds 0/0 0/0 0/0 0/0 0/0 0/0 0/0 0/0 0/0 0/	PD 0 0 0 0 0 0 0 1 0 0 0 1 0 0 0 1 0 0 0 1 0 0 0 0 1 0	FF 0 0 0 0 0 0 0 0 0 0 0 0 0 0 0 0 0 0	
HEV late //7 //11 //28 0/5 0/12 0/20 0/20 1/2 1/9 1/17 1/30 2/7 2/14 2/21	CLEVELAND at Clarelina TAMPA BAY at Jacksonville at Cleveland HOUSTON INDIANAPOLIS BALTIMORE at Tennessee NEW ORLEANS at Clincinnati at Atlanta	2 AME-B GP 1 1 1 1 1 1 1 1 1 1 1 1 1 1 1 1 1 1	7-GAME S' 6S 1 1 1 1 1 1 1 1 1 1 1 1 1 1 1 1 1 1	1 TATISTICS T 3 4 2 2 2 2 3 0 2 4 1 3 1 1	AT 2 1 1 1 0 2 0 0 0 0 2 0 1 3 1 1	TOT 5 5 3 3 2 4 4 3 0 2 6 1 4 4 4 2 2	1.0 Sacks 1.0 0.0 0.0 1.0 0.0 1.0 0.0 1.0 0.0 0.0	Yds 6.0 0.0 15.0 0.0 7.0 0.0 0.0 0.0 0.0 0.0 0.0 0.0 0	0/0 Int/Yds 0/0 0/0 0/0 0/0 0/0 0/0 0/0 0/0 0/0 0/	PD 0 0 0 0 0 0 0 0 0 0 0 0 0 0 0 0 0 0 0	FF 0 0 0 0 0 0 0 0 0 0 0 0 0 0 0 0 0 0	
## A STATE ##	CLEVELAND at Baltimore at Carolina TAMPA BAY at Jacksonville at Cleveland HOUSTON INDIANAPOLIS BALTIMORE at N.Y. Jets at Tennessee NEW ORLEANS at Atlanta KANSAS CITY	2 GP 1 1 1 1 1 1 1 1 1 1 1 1 1 1 1 1 1 1 1	Y-GAME S' GS 1 1 1 1 1 1 1 1 1 1 1 1 1 1 1 1 1 1	1 IATISTICS T 3 4 2 2 2 2 2 3 0 2 4 1 3 1 1 2	AT 2 1 1 1 2 0 0 0 0 2 0 1 3 1 2 2	TOT 5 5 3 3 2 4 4 3 0 0 2 6 6 1 4 4 4 2 4 4	1.0 Sacks 1.0 0.0 0.0 1.0 0.0 1.0 0.0 0.0 0.0 0.0	Yds 6.0 0.0 0.0 15.0 0.0 0.0 0.0 0.0 0.0 0.0 0.0 0.0 0.0	0/0 Int/Yds 0/0 0/0 0/0 0/0 0/0 0/0 0/0 0	PD 0 0 0 0 0 0 0 0 0 0 0 0 1 0 0 0 1 0 0 0 1 0 0 0 1 0 0 0 1 0 0 0 0 1 0	FF 0 0 0 0 0 0 0 0 0 0 0 0 0 0 0 0 0 0	
HEY	Opponent CLEVELAND at Baltimore at Carolina TAMPA BAY at Jacksonville at Cleveland HOUSTON INDIANAPOLIS BALTIMORE at NY. Jets at Tennessee NEW ORLEANS at Cincinnati KANSAS CITY CINCINNATI	2 GP 1 1 1 1 1 1 1 1 1 1 1 1 1 1 1 1 1 1	Y-GAME S GS 1 1 1 1 1 1 1 1 1 1 1 1 1 1 1 1 1 1	1 IATISTICS T 3 4 2 2 2 2 3 0 2 4 1 3 1 1 2 6	AT 2 1 1 1 0 2 0 0 0 2 0 1 3 3 1 2 1 2 1	TOT 5 5 3 3 2 4 3 0 0 2 6 6 1 4 4 4 4 2 4 7	1.0 Sacks 1.0 0.0 0.0 1.0 0.0 1.0 0.0 0.0 0.0 0.0	Yds 6.0 0.0 0.0 15.0 0.0 0.0 0.0 0.0 0.0 0.0 0.0 0.0 0.0	0/0 Int/Yds 0/0 0/0 0/0 0/0 0/0 0/0 0/0 0/0 0/0 0/	PD 0 0 0 0 0 0 0 1 0 0 0 1 0 0 1 0 0 1 1 0 0 1 1	FF 0 0 0 0 0 0 0 0 0 0 0 0 0 0 0 0 0 0	
#EY Date ## 17	WARD'S 2014 B UPPONENT CLEVELAND AT BAITIMORE AT CLEVELAND AT BAITIMORE AT CLEVELAND AT JACKSONVILLE AT JACKSONVILLE AT JACKSONVILLE AT JACKSONVILLE AT JACKSONVILLE AT JACKSONVILLE AT JACKSON AT JAC	2 GP 1 1 1 1 1 1 1 1 1 1 1 1 1 1 1 1 1 1	Y-GAME S GS 1 1 1 1 1 1 1 1 1 1 1 1 1 1 1 1 1 1	1 IATISTICS T 3 4 2 2 2 2 3 0 2 4 1 3 1 1 2 6	AT 2 1 1 1 0 2 0 0 0 2 0 1 3 3 1 2 1 2 1	TOT 5 5 3 3 2 4 3 0 0 2 6 6 1 4 4 4 4 2 4 7	1.0 Sacks 1.0 0.0 0.0 1.0 0.0 1.0 0.0 0.0 0.0 0.0	Yds 6.0 0.0 0.0 15.0 0.0 0.0 0.0 0.0 0.0 0.0 0.0 0.0 0.0	0/0 Int/Yds 0/0 0/0 0/0 0/0 0/0 0/0 0/0 0/0 0/0 0/	PD 0 0 0 0 0 0 0 1 0 0 0 1 0 0 1 0 0 1 1 0 0 1 1	FF 0 0 0 0 0 0 0 0 0 0 0 0 0 0 0 0 0 0	

CAMERON HEYWARD =

HEY	WARD'S 2013 G	AME-B	Y-GAME ST	TATISTICS								
Date	Opponent	GP	GS	T	AT	TOT	Sacks	Yds	Int/Yds	PD	FF	FR
9/8	TENNESSEE	1	0	1	1	2	0.0	0.0	0/0	0	0	0
/16	at Cincinnati	1	0	2	0	2	0.0	0.0	0/0	1	0	C
/22	CHICAGO	1	1	0	0	0	0.0	0.0	0/0	0	0	0
/29	vs. Minnesota at N.Y. Jets	1	0	1 2	1	2	0.0 0.0	0.0	0/0 0/0	1 0	0	0
0/13 0/20	BALTIMORE	1	1	1	0	1	0.0	0.0	0/0	0	0	0
0/27	at Oakland	1	1	7	2	9	0.0	0.0	0/0	1	0	0
1/3	at New England	1	1	2	0	2	1.0	8.0	0/0	0	0	C
1/10		1	1	5	0	5	1.0	11.0	0/0	0	0	0
1/17	DETROIT	1	1	6	1	7	0.0	0.0	0/0	2	0	0
1/24	at Cleveland	1	1	1	1	2	1.0	7.0	0/0	0	0	1
1/28	at Baltimore	1	1	3	1	4	0.0	0.0	0/0	0	0	0
12/8	MIAMI	1	1	8	4	12	1.0	8.0	0/0	1	0	0
2/15	CINCINNATI	1	1	1	3	4 6	0.0 0.0	0.0	0/0 0/0	0 1	0	0
12/22	at Green Bay Cleveland	1	1	2	1	3	1.0	7.0	0/0	0	0	0
	N TOTALS	16	13	45	18	63	5.0	41.0	0/0	7	0	1
111-11	WADDIO											
	WARD'S 2012 G											
Date	Opponent	GP	GS	T	AT	TOT	Sacks	Yds	Int/Yds	PD	FF	FR
9/9	at Denver	1	0	1	1	2	0.0	0.0	0/0	0	0	0
9/16 9/23	N.Y. JETS at Oakland	1	0	1	0	1	1.0 0.0	3.0 0.0	0/0 0/0	0	0	0
10/7	PHILADELPHIA	1	0	0	0	0	0.0	0.0	0/0	0	0	0
10/11	at Tennessee	1	0	0	0	0	0.0	0.0	0/0	0	0	0
10/21		1	0	1	1	2	0.0	0.0	0/0	0	0	0
10/28	WASHINGTON	1	0	2	0	2	0.0	0.0	0/0	0	0	0
11/4	at N.Y. Giants	1	0	0	0	0	0.0	0.0	0/0	0	0	0
11/12	KANSAS CITY	1	0	0	0	0	0.0	0.0	0/0	0	0	0
1/18	BALTIMORE	1	0	5	0	5	0.0	0.0	0/0	0	0	0
11/25	at Cleveland	1	0	0	1	1	0.0	0.0	0/0	0	0	0
12/2	at Baltimore	1	0	1	0	1	0.0	0.0	0/0	0	0	0
12/9	SAN DIEGO at Dallas	1	0	2	0	2	0.0	0.0	0/0	0	0	0
12/16 12/23	Cincinnati	1	0	1	0	1 2	0.0 0.0	0.0	0/0 0/0	0	0	0
12/30		1	0	2	1	3	0.5	2.0	0/0	0	0	0
	N TOTALS	16	0	17	5	22	1.5	5.0	0/0	0	0	0
777-7	WADDIO											
	WARD'S 2011 G											
Date	Opponent	GP	GS	T	AT	TOT	Sacks	Yds	Int/Yds	PD	FF	FR
9/11 9/18	at Baltimore SEATTLE	1	0	0	1	1	0.0 0.0	0.0	0/0 0/0	0	0	0
9/10	at Indianapolis	1	0	0	0	0	0.0	0.0	0/0	0	0	0
10/2	at Houston	1	0	1	0	1	0.0	0.0	0/0	0	0	0
10/9	TENNESSEE	1	0	1	0	1	1.0	8.0	0/0	0	1	0
10/16	JACKSONVILLE	1	0	1	0	1	0.0	0.0	0/0	0	0	0
10/23	at Arizona	1	0	0	0	0	0.0	0.0	0/0	0	0	0
10/30	NEW ENGLAND	1	0	0	0	0	0.0	0.0	0/0	0	0	C
11/6	BALTIMORE	1	0	0	0	0	0.0	0.0	0/0	0	0	0
1/13	at Cincinnati	1	0	0	0	0	0.0	0.0	0/0	0	0	0
11/27	at Kansas City	1	0	1	1	2	0.0	0.0	0/0	0	0	0
12/4	CINCINNATI	1	0	0	0	0	0.0	0.0	0/0	0	0	0
12/8	CLEVELAND	1	0	0	0	0	0.0	0.0	0/0	0 1	0	0
	at San Francisco ST. LOUIS	1	0	2	1	3	0.0	0.0	0/0 0/0	0	0	0
1/1	at Cleveland	1	0	0	0	0	0.0	0.0	0/0	0	0	0
	N TOTALS	16	0	6	3	9	1.0	8.0	0/0	1	1	0
	EASON											
1/8	at Denver	1	0	3	0	3	0.0	0.0	0/0	0	0	0
	EASON TOTALS	1	0	3	0	3	0.0	0.0	0/0	0	0	0

CAMERON HEYWARD

HEYWARD'S CAREER TOTALS													
REGU	LAR SEASON												
Year	Team	GP	GS	T	AT	TOT	Sacks	Yds	Int/Yds	PD	FF	FR	
2011	Pittsburgh	16	0	6	3	9	1.0	8.0	0/0	1	1	0	
2012	Pittsburgh	16	0	17	5	22	1.5	5.0	0/0	0	0	0	
2013	Pittsburgh	16	13	45	18	63	5.0	41.0	0/0	7	0	1	
2014	Pittsburgh	16	16	38	17	55	7.5	47.0	0/0	4	0	0	
2015	Pittsburgh	16	16	39	15	54	7.0	35.0	0/0	2	1	0	
NFL TO	ITALS	80	45	145	58	203	22.0	136.0	0/0	14	2	1	

Additional Statistics: Has two blocked field goals: one, 11/1/15 vs. Cincinnati and 12/4/11 vs. Cincinnati...blocked an extra point 11/29/15 at Seattle.

REGULAR-SEASON SINGLE-GAME HIGHS:

Total Tackles: 12, vs. Miami, 12/8/13; Solo Tackles: 8, vs. Miami, 12/8/13; Sacks: 1.5, vs. Kansas City, 12/21/14; Sack Yards: 15.0, vs. Tampa Bay, 9/28/14; Passes Defensed: 2, Detroit, 11/17/13; Forced Fumbles: 1, vs. Tennessee, 10/9/11; Fumble Recoveries: 1, at Cleveland, 11/24/13.

POSTSEASON

Year	Team	GP	GS	T	AT	TOT	Sacks	Yds	Int/Yds	PD	FF	FR
2011	Pittsburgh	1	0	3	0	3	0.0	0.0	0/0	0	0	0
2014	Pittsburgh	1	1	2	0	2	0.0	0.0	0/0	0	0	0
2015	Pittsburgh	2	2	1	0	1	1.0	11.0	0/0	0	1	0
NFL TO	TALS	4	3	6	0	6	1.0	11.0	0/0	0	1	0



DAKKIUS HEYWAKD-BEY WF

HEIGHT: 6-2 WEIGHT: 210 COLLEGE: Maryland BORN: Feb. 26, 1987 BIRTHPLACE: Silver Spring, Md. HOWACQUIRED: UFA – '14 (from Indianapolis) NFLEXPERIENCE: 8th year

PRO (104-69/4-1): Signed a three-year contract with the Steelers on March 7, 2016...re-signed

a one-year contract with the Steelers on March 26, 2015...signed a one-year contract with the Steelers as an unrestricted free agent (from Indianapolis) on April 2, 2014...signed a one-year contract with the Colts on April 1, 2013...released by the Oakland Raiders on March 12, 2013...originally drafted by the Raiders in first round (seventh overall) of the 2009 NFL Draft.

2015

(16-4/2-1) (PIT): Played in 16 regularseason games with four starts...recorded

four special teams tackles during the regular season (one, 10/25 at Kansas City, 11/8 vs. 0akland, 12/6 vs. Indianapolis and 12/20 vs. Denver)...also saw action in both postseason matchups, and he made the first postseason start of his career at 1/9 at Cincinnati.

9/10 at New England: Totaled four receptions for 58 yards, hauled in a 43-yard reception in the second quarter.

9/20 vs. San Francisco: Recorded 77 receiving yards (career-high as a Steeler) on four receptions...recorded a 35-yard touchdown reception, the 13th of his career and first since 10/20/13...added a 41-yard reception.

10/1 vs. Baltimore: Scored on a nine-yard touchdown in the third quarter.

12/6 vs. Indianapolis: Played in his 100th career game.

1/3 at Cleveland: Hauled-in a season-long 66-yard reception.

AFC Divisional Playoff 1/17 at Denver: Recorded single-game postseason highs in receptions (2), receiving yards (64) and receiving long (58).

(16-1/1-0) (PIT): Saw action in all 16 games during the regular season...totaled five special teams tackles during the regular season (two, 12/21 vs. Kansas City, and one, 10/26 vs. Indianapolis, 11/9 at N.Y. Jets and 12/7 at Cincinnati)...also saw action in the lone postseason contest, recording one special teams stop (1/3 vs. Baltimore).

DARRIUS HEWYARD-BEY

9/7 vs. Cleveland: Made his Steelers debut.

9/21 at Carolina: Saw action in his 75th career game.

10/5 at Jacksonville: Caught his first career pass as a Steeler.

10/20 vs. Houston: Recorded a season-long 17-yard reception.

11/9 at N.Y. Jets: Started his first game as a Steeler.

12/7 at Cincinnati: Forced a fumble on a Cincinnati fake punt in the first quarter, his first forced fumble of his career on special teams.

AFC Wild Card Game 1/3 vs. Baltimore: Recorded his first career postseason reception.

(16-11/1-0) (IND): Appeared in all 16 games 2013 for the first time in his career with 11 starts... contributed two special teams tackles (one, 12/22 at

Kansas City and 12/29 vs. Jacksonville)...made his postseason debut 1/4 vs. Kansas City, recording one special teams tackle...inactive for the team's postseason game 1/11 at New England.

9/22 at San Francisco: Caught a season-high five passes for 59 yards.

10/20 vs. Denver: Finished with four receptions for 44 yards with one touchdown...tied a career-long with a 30-yard rush.

11/24 at Arizona: Scored on a two-point conversion in the fourth quarter.

(15-14) (OAK): Appeared in 15 games, matching a single-season career-high with 14 starts...recorded a single-season career-best five receiving touchdowns.

9/23 vs. Pittsburgh: Hauled-in a three-yard touchdown pass.

10/21 vs. Jacksonville: Caught four passes for a season-high 85 yards, including a 59-yard reception.

10/28 at Kansas City: Recorded a 32-yard touchdown reception.

11/11 at Baltimore: Tied a season-high with five receptions for 82 yards, including a 55-yard touchdown in

12/6 vs. Denver: Matched a season-high with five receptions for 82 yards, including a 56-yard touchdown reception.

12/30 at San Diego: Caught his career-best fifth touchdown pass of the season on a nine-yard reception.

(15-14) (OAK): Appeared in 15 games, tying his career high with 14 starts...established single-season career-highs in receptions (64) and receiving yards (975)...also hauled-in four touchdowns...finished the season with three 100-yard receiving games.

10/2 vs. New England: Registered 115 yards on four receptions, including a season-long 58-yard reception.

10/9 at Houston: Caught seven passes for 99 yards and added a 34-yard touchdown reception in the second quarter.

10/23 vs. Kansas City: Caught five passes for 89 yards...registered at least five receptions for the third straight game...marked his fourth consecutive contest with at least 80 receiving yards.

12/4 at Miami: Recorded a three-yard touchdown reception.

12/18 vs. Detroit: Registered a career-high 155 receiving yards on eight catches, including a 43-yard touchdown reception.

12/24 at Kansas City: Finished the game with four catches for 70 yards...his 53-yard reception in overtime helped set-up the game-winning field goal.

1/1 vs. San Diego: Set a single-game career-high with nine receptions for 130 yards with one touchdown... marked his fourth career 100-yard receiving game.

(15-14) (OAK): Played in 15 games, setting 2010 a career-high with 14 starts.

9/19 vs. St. Louis: Caught a season-high six passes for 80 yards.

10/31 vs. Seattle: Finished with a season-high 105 yards on five catches, including a 69-yard touchdown reception...marked his first career 100-yard receiving game...also registered a career-long 30-yard rush.

(11-11) (OAK): Started all 11 games in which 2009 he played as a rookie...inactive for the last five games of the season due to a foot injury.

9/14 vs. San Diego: Started at WR in his NFL debut... along with WR Louis Murphy, became the first rookie receiver duo to start in an NFL game since 2000 and the third duo since 1997.

9/20 at Kansas City: Registered his first career catch for 18 yards.

DARRIUS HEWYARD-BEY

10/25 vs. N.Y. Jets: Recorded a season-long 24-yard reception.

11/26 at Dallas: On Thanksgiving Day, matched a season-high with two catches for 21 yards, and he registered his first career touchdown reception, a four-yarder.

Appeared in 38 games at Maryland (2005-08), starting 35...finished his career ranked second in school history with 2,089 receiving yards and third in school history with 138 receptions... his 13 career touchdown receptions ranked third on the school's all-time list and his four 100-yard receiving performances tied for sixth in school annals...finished his career ranked 17th in school history with 2,403 all-purpose yards despite never returning a punt or a kickoff...caught at least one pass in 34 of his 38 collegiate contests...earned honorable mention all-ACC honmention All-America choice at wide receiver by *Pro Football Weekly* in 2007...earned second-team all-ACC honors, and he also earned first-team Freshman All-America honors from *The Sporting News* and *Rivals.com*, in addition to being named to the all-Freshman ACC team by *The Sporting News*...majored in American studies.

PERSONAL

Graduate of McDonogh High School (Owings Mills, Md.)...was a three-year

letter winner and two-year starter at wide receiver and outside linebacker...finished with 47 receptions for 821 yards with 10 touchdowns as a senior, earning consensus first-team all-state honors...caught 40 passes for 802 yards with 12 touchdowns as a junior, earning all-area and all-conference honors...named All-American by PrepStar and SuperPrep...also ran track, placing fifth at nationals as a junior and was MIAA champ in the 100 and 200 meters...son of Vivian Heyward-Bey...Full name: Darrius Ramar Heyward-Bey.

rs fro	m the AP/ACS	MA i	n 2008	Bwas	an hon	orable	неуч	vard-Be	yFull name: D	arrius Ka	amar He	yward-	Reí
HEY	WARD-BEY'S	2015	GAME-E	Y-GAME S	STATISTIC	es							
				RE	CEIVING					RI	JSHING		
Date	Opponent	GP	GS	Rec	Yds	Avg	Lg	TD	No	Yds	Avg	Lg	T
9/10	at New England	1	0	4	58	14.5	43	0	0	0	0.0	0	
9/20	SAN FRANCISCO	1	0	4	77	19.3	41	1	0	0	0.0	0	
9/27	at St. Louis	1	0	3	19	6.3	7	0	0	0	0.0	0	
10/1	BALTIMORE	1	1	4	31	7.8	12	1	0	0	0.0	0	
10/12	at San Diego	1	0	2	24	12.0	15	0	0	0	0.0	0	- (
10/18	ARIZONA	1	0	0	0	0.0	0	0	0	0	0.0	0	- 1
10/25	at Kansas City	1	0	0	0	0.0	0	0	0	0	0.0	0	
11/1	CINCINNATI	1	0	0	0	0.0	0	0	0	0	0.0	0	- 1
11/8	OAKLAND	1	1	0	0	0.0	0	0	0	0	0.0	0	- 1
11/15	CLEVELAND	1	0	0	0	0.0	0	0	0	0	0.0	0	
11/29	at Seattle	1	0	0	0	0.0	0	0	0	0	0.0	0	- (
12/6	INDIANAPOLIS	1	0	1	21	21.0	21	0	0	0	0.0	0	- 1
12/13	at Cincinnati	1	0	0	0	0.0	0	0	0	0	0.0	0	(
12/20	DENVER	1	0	0	0	0.0	0	0	0	0	0.0	0	- 1
12/27	at Baltimore	1	1	1	10	10.0	10	0	0	0	0.0	0	(
1/3	at Cleveland	1	1	2	74	37.0	66	0	0	0	0.0	0	(
SEASO	N TOTALS	16	4	21	314	15.0	66	2	0	0	0.0	0	(
POSTS	EASON												
1/9	at Cincinnati	1	1	0	0	0.0	0	0	0	0	0.0	0	- (
1/17	at Denver	1	0	2	64	32.0	58	0	0	0	0.0	0	- (
POSTSI	EASON TOTALS	2	1	2	64	32.0	58	0	0	0	0.0	0	(
HEY	WARD-BEY'S	2014	GAME-E	Y-GAME S	STATISTIC	cs							
					CEIVING					RI	JSHING		_
Date	Opponent	GP	GS	Rec	Yds	Avg	Lg	TD	No	Yds	Avg	Lg	TI
9/7	CLEVELAND	1	0	0	0	0.0	Ö	0	0	0	0.0	0	- 1
9/11	at Baltimore	1	0	0	0	0.0	0	0	0	0	0.0	0	(
9/21	at Carolina	1	0	0	0	0.0	0	0	0	0	0.0	0	- (

				RE	CEIVING				RUSHING					
Date	Opponent	GP	GS	Rec	Yds	Avg	Lg	TD	No	Yds	Avg	Lg	TD	
9/7	CLEVELAND	1	0	0	0	0.0	0	0	0	0	0.0	0	0	
9/11	at Baltimore	1	0	0	0	0.0	0	0	0	0	0.0	0	0	
9/21	at Carolina	1	0	0	0	0.0	0	0	0	0	0.0	0	0	
9/28	TAMPA BAY	1	0	0	0	0.0	0	0	0	0	0.0	0	0	
10/5	at Jacksonville	1	0	1	0	0.0	0	0	0	0	0.0	0	0	
10/12	at Cleveland	1	0	0	0	0.0	0	0	0	0	0.0	0	0	
10/20	HOUSTON	1	0	1	17	17.0	17	0	0	0	0.0	0	0	
10/26	INDIANAPOLIS	1	0	1	16	16.0	16	0	0	0	0.0	0	0	

DARRIUS HEWYARD-BEY

HEY	WARD-BEY'S	2014	GAME-E	BY-GAMES	STATISTIC	(Contin	red)						
				RE	CEIVING					-	RUSHING		
)ate	Opponent	GP	GS	Rec	Yds	Avg	Lg	TD	No	Yds	Avg	Lg	1
1/2	BALTIMORE	1	0	0	0	0.0	0	0	0	0	0.0	0	
1/9	at N.Y. Jets	1	1	0	0	0.0	0	0	0	0	0.0	0	
1/17	at Tennessee	1	0	0	0	0.0	0	0	0	0	0.0	0	
1/30	NEW ORLEANS	1	0	0	0	0.0	0	0	0	0	0.0	0	
2/7	at Cincinnati at Atlanta	1	0	0	0	0.0	0	0	0	0	0.0	0	
2/14		1	0	0	0	0.0	0		0	0	0.0	0	
2/21 2/28	KANSAS CITY CINCINNATI	1	0	0	0	0.0	0	0	0	0	0.0	0	
	N TOTALS	16	1	3	33	11.0	17	0	0	0	0.0	0	
								_	_				
/3	BALTIMORE	1	0	1	6	6.0	6	0	0	0	0.0	0	_
OSTSE	EASON TOTALS	1	0	1	6	6.0	6	0	0	0	0.0	0	
HEV	WARD-BEY'S	2013	CAMELE	V_CAME	TATISTIC	10							
1131	WAND DEF	2010	UANIL L		CEIVING	,,,					RUSHING		-
ate	Opponent	GP	GS	Rec	Yds	Avg	Lg	TD	No	Yds	Avg	Lg	
/8	OAKLAND	1	1	3	33	11.0	16	0	0	0	0.0	Ö	
/15	MIAMI	1	1	2	10	5.0	6	0	0	0	0.0	0	
/22	at San Francisco	1	1	5	59	11.8	19	0	0	0	0.0	0	
/29	at Jacksonville	1	1	3	33	11.0	16	0	0	0	0.0	0	
0/6	SEATTLE	1	1	0	0	0.0	0	0	1	7	7.0	7	
0/14	at San Diego	1	1	1	11	11.0	11	0	0	0	0.0	0	
0/20	DENVER	1	1	4	44	11.0	27	1	1	30	30.0	30	
1/3	at Houston	1	1	1	11	11.0	11	0	0	0	0.0	0	
1/10	ST. LOUIS	1	1	3	30	10.0	13	0	0	0	0.0	0	
1/14	at Tennessee	1	1	1	10	10.0	10	0	0	0	0.0	0	
1/24	at Arizona	1	0	3	22	7.3	10	0	0	0	0.0	0	
2/1	TENNESSEE	1	1	1	23	23.0	23	0	1	(-11)	[-11.0]	(-11)	
2/8	at Cincinnati	1	0	2	23	11.5	12	0	0	0	0.0	0	
	HOUSTON	1	0	0	0	0.0	0	0	0	0	0.0	0	
2/22	at Kansas City	1	0	0	0	0.0	0	0	0	0	0.0	0	
2/29 Easni	JACKSONVILLE N TOTALS	1 16	0 11	0 29	0 309	0.0 10.7	0 27	0 0	0 3	0 26	0.0 8.7	0 30	
		10		23	303	10.1		•	.	20	0.1	30	
<u>0818</u> /4	KANSAS CITY	1	0	0	0	0.0	0	0	0	0	0.0	0	_
/11	at New England	-				0.0		ACTIVE	, ,		0.0	·	
	EASON TOTALS	1	0	0	0	0.0	0	0	0	0	0.0	0	
HEV	WARD-BEY'S	2012	GAME-E	RV-GAME S	NTSITATS	25							
	HAND DEF	LUIZ	UAME E		CEIVING	,,,					RUSHING		_
ate	Opponent	GP	GS	Rec	Yds	Avg	Lg	TD	No	Yds	Avg	Lg	
/10	SAN DIEGO	1	1	3	43	14.3	21	0	0	0	0.0	0	
/16	at Miami	1	1	4	41	10.3	19	0	0	0	0.0	0	
/23	PITTSBURGH	1	1	2	14	7.0	11	1	0	0	0.0	0	
/30	at Denver							ACTIVE					
0/14	at Atlanta	1	1	0	0	0.0	0	0	1	20	20.0	20	
0/21	JACKSONVILLE	1	1	4	85	21.3	59	0	0	0	0.0	0	
0/28	at Kansas City	1	1	1	32	32.0	32t	1	0	0	0.0	0	
1/4	TAMPA BAY	1	1	5	74	14.8	46	0	0	0	0.0	0	
	at Baltimore	1	1	5	82	16.4	55t	1	1	(-4)	(-4.0)	(-4)	
	NEW ORLEANS	1	0	4	69	17.3	22	0	0	0	0.0	0	
	at Cincinnati	1	1	0	0	0.0	0	0	0	0	0.0	0	
2/2	CLEVELAND	1	1	4 5	40	10.0	11	0	0	0	0.0	0	
2/6	DENVER KANSAS CITY	1	1	0	82 0	16.4 0.0	56t 0	0	0	0	0.0	0	
	at Carolina	1	1	2	31	15.5	20	0	0	0	0.0	0	
L/LJ			1	2	13	6.5	20 9t	1	0	0	0.0	0	
2/2N	at San Diego	1											

DARRIUS HEWYARD-BEY

لينضنا	WARD-BEY'S	2011	GAME-B	Y-GAME S	TATISTIC	S							
				RE	CEIVING					F	USHING		
Date	Opponent	GP	GS	Rec	Yds	Avg	Lg	TD	No	Yds	Avg	Lg	T
9/12	at Denver	1	1	4	44	11.0	17	0	0	0	0.0	0	
9/18	at Buffalo				-	г о		ACTIVE	0	0	0.0	0	
9/25	N.Y. JETS	1	1	1	5	5.0	5	0	0	0	0.0	0	
10/2	NEW ENGLAND	1	1	4 7	115 99	28.8	58 34t	0	0	0	0.0	0	
10/9 10/16	at Houston CLEVELAND	1	1	6	82	14.1 13.7	21	0	0	0	0.0	0	
10/18			1	5	89			0	0	0		0	
11/6	KANSAS CITY DENVER	1	0	0	89	17.8 0.0	21 0	0	0	0	0.0	0	
11/10	at San Diego	1	1	0	0	0.0	0	0	0	0	0.0	0	
11/20	at Minnesota	1	1	4	43	10.8	20	0	0	0	0.0	0	
11/27	CHICAGO	1	1	4	42	10.5	19	0	0	0	0.0	0	
12/4	at Miami	1	1	3	23	7.7	14	1	0	0	0.0	0	
12/11	at Green Bay	1	1	5	78	15.6	34	0	0	0	0.0	0	
12/18	DETROIT	1	1	8	155	19.4	43t	1	0	0	0.0	0	
12/24	at Kansas City	1	1	4	70	17.5	53	0	0	0	0.0	0	
1/1	SAN DIEGO	1	1	9	130	14.4	39	1	0	0	0.0	0	
	N TOTALS	15	14	64	975	15.2	58	4	0	0	0.0	0	
HEY	WARD-BEY'S	2010	GAME-E	BY-GAME	STATISTIC	CS							
				RE	CEIVING					F	USHING		
Date	Opponent	GP	GS	Rec	Yds	Avg	Lg	TD	No	Yds	Avg	Lg	1
9/12	at Tennessee	1	1	1	11	11.0	11	0	0	0	0.0	0	
9/19	ST. LOUIS	1	1	6	80	13.3	33	0	0	0	0.0	0	
9/26	at Arizona	1	1	3	49	16.3	21	0	0	0	0.0	0	
10/3	HOUSTON	1	1	1	2	2.0	2	0	0	0	0.0	0	
10/10	SAN DIEGO	1	1	0	0	0.0	0	0	0	0	0.0	0	
10/17	at San Francisco	1	1	3	19	6.3	8	0	0	0	0.0	0	
10/24	at Denver	1	1	0	0	0.0	0	0	0	0	0.0	0	
10/31	SEATTLE	1	1	5	105	21.0	69t	1	1	30	30.0	30	
11/7	KANSAS CITY	1	1	0	0	0.0	0	0	0	0	0.0	0	
11/21	at Pittsburgh		0	0	0	0.0		ACTIVE		2	2.0	2	
11/28	MIAMI	1	0	0	0	0.0	0	0	1	2 14	2.0	2 14	
12/5	at San Diego	1	1			0.0			1		14.0		
12/12	at Jacksonville	1	1	2	40	20.0	24	0	0	0	0.0	0	
12/19 12/26	DENVER INDIANAPOLIS	1	1	4	20 40	20.0 10.0	20 11	0	0	0	0.0	0	
1/2		1	1	0	0	0.0	0	0	1	2	2.0	2	
	at Kansas City N TOTALS	15	14	26	366	14.1	69t	1	4	48	12.0	30	
							551	-	•		22.0		
HEY	WARD-BEY'S	200	9 GAME-	BY-GAME	STATISTI	CS							
				RE	CEIVING					F	USHING		
Date	Opponent	GP	GS	Rec	Yds	Avg	Lg	TD	No	Yds	Avg	Lg	1
9/14	SAN DIEGO	1	1	0	0	0.0	0	0	0	0	0.0	0	
9/20	at Kansas City	1	1	1	18	18.0	18	0	0	0	0.0	0	
3/27	DENVER	1	1	0	0	0.0	0	0	0	0	0.0	0	
10/4	at Houston	1	1	1	18	18.0	18	0	1	20	20.0	20	
10/11	at N.Y. Giants	1	1	0	0	0.0	0	0	0	0	0.0	0	
10/18	PHILADELPHIA	1	1	0	0	0.0	0	0	1	(-1)	(-1.0)	[-1]	
10/25	N.Y. JETS	1	1	2	28	14.0	24	0	0	0	0.0	0	
11/1	at San Diego	1	1	1	10	10.0	10	0	0	0	0.0	0	
	KANSAS CITY	1	1	1	22	22.0	22	0	0	0	0.0	0	
	CINCINNATI	1	1	1	7	7.0	7	0	0	0	0.0	0	
	at Dallas	1	1	2	21	10.5	17	1	0	0	0.0	0	
12/6	at Pittsburgh							ACTIVE					
12/12	WASHINGTON							ACTIVE					
12/20	at Denver							ACTIVE					
12/20	at Denver at Cleveland BALTIMORE						IN.	ACTIVE ACTIVE					

DARRIUS HEWYARD-BEY

HEY	WARD-BEY	" S car	EER TOT	ALS									
POSTS	EASON												
				R	ECEIVING					R	USHING		
Date	Team	GP	GS	Rec	Yds	Avg	Lg	TD	No	Yds	Avg	Lg	TD
2009	Oakland	11	11	9	124	13.8	24	1	2	19	9.5	20	0
2010	Oakland	15	14	26	366	14.1	69t	1	4	48	12.0	30	0
2011	Oakland	15	14	64	975	15.2	58	4	0	0	0.0	0	0
2012	Oakland	15	14	41	606	14.8	59	5	2	16	8.0	20	0
2013	Indianapolis	16	11	29	309	10.7	27	1	3	26	8.7	30	0
2014	Pittsburgh	16	1	3	33	11.0	17	0	0	0	0.0	0	0
2015	Pittsburgh	16	4	21	314	15.0	66	2	0	0	0.0	0	0
NFL TO	TALS	104	69	193	2,727	14.1	69t	14	11	109	9.9	30	0
STEELI	ERS TOTALS	32	5	24	347	14.5	66	2	0	0	0.0	0	0

Career Special Teams Tackles (11): 2 in '13, 5 in '14 and 4 in '15.

REGULAR-SEASON SINGLE-GAME HIGHS:

Receptions: 9, vs. San Diego, 1/1/12; Receiving Yards: 155, vs. Detroit, 12/18/11; Receiving Avg. (Min. 4 Rec.): 28.8, vs. New England, 10/2/11; Receiving Long: 69t, vs. Seattle, 10/31/10; Receiving Touchdowns: 1, 14 times, last time vs. Baltimore, 10/1/15; 25+ Yard Receptions: 3, vs. Detroit, 12/18/11; Rushing Attempts: 1, 11 times, last vs. Tennessee, 12/1/13; Rushing Yards: 30, twice, last vs. Denver, 10/20/13; Rushing Long: 30, twice, last vs. Denver, 10/20/13.

POSTSEASON

				RE	CEIVING					RI	JSHING		
Date	Team	GP	GS	Rec	Yds	Avg	Lg	TD	No	Yds	Avg	Lg	TD
2013	Indianapolis	1	0	0	0	0.0	0	0	0	0	0.0	0	0
2014	Pittsburgh	1	0	1	6	6.0	6	0	0	0	0.0	0	0
2015	Pittsburgh	2	1	2	64	32.0	58	0	0	0	0.0	0	0
NFLTO	TALS	4	1	3	70	23.3	58	0	0	0	0.0	0	0
STEEL	ERS TOTALS	3	1	3	70	23.3	58	0	0	0	0.0	0	0

Career Postseason Special Teams Tackles (2): 1 in '13 and 1 in '14.



LAVON HOOKS DT

HEIGHT: 6-3 WEIGHT: 312 COLLEGE: Mississippi BORN: Jan. 23, 1992 RIRTHPLACE: Atlanta Ga HOW ACQUIRED: FA - '16 NFL EXPERIENCE: 1st year

(0-0/0-0): Signed with the Steelers on Febru-PRO ary 16, 2016...released by the Green Bay Packers on August 31, 2015...originally signed with the Packers as an undrafted rookie free agent on May 8, 2015.

2015

(0-0): Not on an NFL roster.

Lettered two seasons at Mississippi COLLEGE (2013-14), appearing in 24 games with

two starts...totaled 27 tackles, 9.0 TFLs and 3.0 sacks... also attended Northeast Mississippi Community College [2011-12]...earned NJCAA honorable mention All-America honors, and was selected first team all-state and All-Region XXIII and the state's Most Valuable Defensive Lineman by the MACJC as a sophomore...

also played basketball at Northeast, leading the conference in rebounding as a freshman...spent his first semester of junior college playing basketball for Marion Military Institute (Marion, Ala.)...majored in general studies at Mississippi.

Attended Meadowbrook High School PERSONAL (Norcross, Ga.), playing football and basketball his junior and senior seasons...earned two letters as a wide receiver...also averaged 18.0 points and 12.0 rebounds as a senior for the basketball squad...also attended Brookwood High School (Snellville, Ga.), playing football and basketball his freshman and sophomore seasons...son of Lester and Dora

Hooks...Full name: Lavon Marquis Hooks.



CHRIS HUBBARD C/G

HEIGHT: 6-4
WEIGHT: 295
COLLEGE: UAB
BORN: April 23, 1991

BIRTHPLACE: Columbus, Ga. HOWACQUIRED: RFA – '13 NFLEXPERIENCE: 3rd year

PRO (8-0/2-0): Signed a one-year extension with the Steelers on January 19, 2016...signed a

Reserve/Future contract with the Steelers on December 31, 2013...signed to the Steelers' practice squad on September 2, 2013...released by the Steelers on August 31, 2013...originally signed with the Steelers as an undrafted rookie free agent on April 27, 2013.

sons...in 2008, was part of an offensive line that helped block for the UAB offense to register 5,074 net yards, which ranked as the second-highest total in team history at the time...named to the Conference-USA All-Freshman team by the league's head coaches in 2009... majored in communications management.

2015

(7-0/2-0): Saw action 10/1 vs. Baltimore, 11/1 vs. Cincinnati, 11/8 vs. Oakland, 11/15

vs. Cleveland, 12/6 vs. Indianapolis, 12/13 at Cincinnati and 12/27 at Baltimore in the regular season, and saw action in both postseason games...dressed but did not play 10/25 at Kansas City, 11/29 at Seattle, 12/20 vs. Denver and 1/3 at Cleveland during the regular season and during the postseason 1/9 at Cincinnati...inactive Weeks 1-3 and 5-6.

(1-0/0-0): Saw action in one game (9/21 at Carolina), which was his NFL debut...inactive Weeks 1, 2, 5-7, 9-11, and 16-17...also inactive for the lone postseason game...dressed but did not see

(0-0): Spent the entire season on the Steelers' practice squad.

action Weeks 4, 8 and 13-15.

COLLEGE
Was a four-year letterman at UAB (200912)...appeared in 40 games and made

29 starts...started all 24 games in his final two sea-

PERSONAL

Attended George Washington Carver High School (Columbus, Ga.)...was

high school teammates with Steelers' LB Jarvis Jones... his team went 27-3 during his junior and senior seasons and captured the 2007 Georgia High School Association Class AAA state title...registered 77 pancake blocks and was a Columbus Ledger-Enquirer all-city selection and an Associated Press first-team all-state honoree... competed in the annual Offense/Defense All-American game...son of Angela Jones and Edward Hubbard...Full name: Christopher E. Hubbard.

HUE	BBARD'S CAREER TOTALS		
Year	Team	GP	GS
2013	Pittsburgh	0	0
2014	Pittsburgh	1	0
2015	Pittsburgh	7	0
NFL TO	ITALS	8	0

HUE	HUBBARD'S CAREER POSTSEASON TOTALS										
Year	Team		GP	GS							
2014	Pittsburgh	INACTIVE									
2015	Pittsburgh		2	0							
NFL TO	TALS		2	0							



JESSE JAMES TE

HEIGHT: 6-7 WEIGHT: 261 **COLLEGE:** Penn State BORN: June 4, 1994 BIRTHPLACE: Glassport, Pa. HOW ACQUIRED: D5 - '15 (#160) NFL EXPERIENCE: 2nd

PRO

[8-2/2-0]: Drafted by the Steelers in the fifth round (160th overall) of the 2015 NFL Draft.

(8-2/2-0): Played in eight regular-season 2015 games with two starts, making his NFL debut 11/8 vs. Oakland...made his postseason debut at Cincinnati in the AFC Wild Card Game...inactive for the first eight weeks of the regular season.

11/8 vs. Oakland: Recorded two receptions for 13 yards, including a four-yard touchdown in the fourth quarter in his NFL debut.

12/6 vs. Indianapolis: Totaled single-game career-highs in receptions (3), receiving yards (30) and receiving long (20).

AFC Divisional Playoff 1/17 at Denver: Recorded his first postseason reception, a 22-yarder.

COLLEGE

Started 31-of-33 games at Penn State [2012-14]...recorded 78 receptions for

1,005 yards with 11 touchdowns...his 11 career touchdown catches are the most by a tight end in Penn State history, which broke a tie with College Football Hall of Famer Ted Kwalick...in 2014, was named first-team All-Big Ten...in 2012, led the offense with an 18.4 yards per catch average and tied the single-season team record by a tight end with five receiving touchdowns... majored in kinesiology.

Attended South Allegheny High School PERSONAL [McKeesport, Pa.]...was a two-time

second-team all-state performer and earned first-team honors twice...named All-Century Conference at tight end as a junior and senior, after racking up 71 catches for 1,030 yards with 10 touchdowns during his final two seasons...was selected as a team captain during each of his final three years at South Allegheny... invited to play in the Semper-Fidelis All-American game and was named to the 2011 Pittsburgh Post-Gazette Fabulous 22...son of Rick and Susan James...Full name: Jesse Dylan James.

	J							
JAM	ES' 2015 GAME-1	3Y-G <i>I</i>	ME	STATI	STICS			
Date	Opponent	GP	GS	Rec	Yds	Avg	Lg	TD
9/10	at New England			INA	CTIVE			
9/20	SAN FRANCISCO			INA	CTIVE			
9/27	at St. Louis			INA	CTIVE			
10/1	BALTIMORE			INA	CTIVE			
10/12	at San Diego			INA	CTIVE			
10/18	ARIZONA			INA	CTIVE			
10/25	at Kansas City			INA	CTIVE			
11/1	CINCINNATI			INA	CTIVE			
11/8	OAKLAND	1	0	2	13	6.5	9	1
11/15	CLEVELAND	1	1	1	2	2.0	2	0
11/29	at Seattle	1	0	1	8	8.0	8	0
12/6	INDIANAPOLIS	1	1	3	30	10.0	20	0
12/13	at Cincinnati	1	0	0	0	0.0	0	0
12/20	DENVER	1	0	0	0	0.0	0	0
12/27	at Baltimore	1	0	1	3	3.0	3	0
1/3	at Cleveland	1	0	0	0	0.0	0	0
NFL TO	TALS	8	2	8	56	7.0	20	1
POSTS	EASON							
1/9	at Cincinnati	1	0	0	0	0.0	0	0
1/17	at Denver	1	0	1	22	22.0	22	0
NFL TO	TALS	2	0	1	22	22.0	22	0



DAVID JOHNSON TE

HEIGHT: 6-2 WEIGHT: 260 COLLEGE: Arkansas State BORN: Aug. 26, 1987 BIRTHPLACE: Pine Bluff, Ark. HOW ACQUIRED: FA – '16 NFLEXPERIENCE: 8th year

(82-33/4-4): Signed a one-year contract with the Steelers on May 17, 2016...signed a two-year contract with the Chargers as an unrestricted free agent (from Pittsburgh) on March 12, 2014...placed on the Steelers' Reserve/Injured List due to a wrist injury on October 15, 2013...re-signed a one-year contract with the Steelers on March 13, 2013...Waived/Injured by the Steelers due to a knee injury on August 13, 2012...signed his one-year restricted free agent tender on April 12, 2012...originally drafted by the Steelers in the seventh round (241st overall) of the 2009 NFL Draft.

2015

(16-4) (SD): Played in 16 games with four starts, serving primarily as a blocker.

2014

(14-3) (SD): Saw action in 14 games with three starts, serving primarily as a blocker.

(5-2) (PIT): Saw action in five games with two starts...recorded a career-long reception of 32 yards (9/22 vs. Chicago)...suffered a season-ending wrist injury 10/13 at N.Y. Jets, and he was placed on the Steelers' Reserve/Injured List on October 15.

(0-0) (PIT): Suffered a season-ending knee injury during the first quarter of the first preseason game (8/9 at Philadelphia)...Waived/Injured by the Steelers on August 13, and he spent the 2012 season on the Steelers' Reserve/Injured List.

[16-16/1-1] (PIT): Started all 16 contests during the regular season for the first time in his career...set single-season career highs in receptions (12), receiving yards (91) and receiving touchdowns (1, 10/9 vs. Tennessee)...also started the lone postseason contest.

[16-5/3-3] (PIT): Played in all 16 games for the first time in his career, with five starts during the regular season...helped block for RB Rashard Mendenhall to gain a career-high 1,273 yards rushing with 13 rushing touchdowns during the regular season... started all three postseason games, paving the way for Steelers' rushers to average 121.0 yards per game.

(15-3)(PIT): Played in 15 games with three starts as a rookie...recorded his first career reception 10/25 vs. Minnesota.

COLLEGE

Lettered all four seasons at Arkansas State (2005-08), where he played in

48 games...totaled 45 receptions for 760 yards with nine receiving touchdowns...earned Phil Steele's Honorable Mention All-Sun Belt Conference honors in 2007 and 2008...graduated with a bachelor's degree in physical therapy.

PERSONAL
Attended Pine Bluff High School (Pine Bluff, Ark.)...was a two-year letterman, and he was twice named all-conference...caught 20 passes with two receiving touchdowns as a senior, despite being used primarily as a blocker, as he earned all-state honors...also played baseball...son of Lois and David Johnson.

JOHI	NSON'S 2015 G	AME	BY-0	SAME	STATIS	TICS		
Date	Opponent	GP	GS	Rec	Yds	Avg	Lg	TD
9/13	DETROIT	1	0	0	0	0.0	0	0
9/20	at Cincinnati	1	0	0	0	0.0	0	0
9/27	at Minnesota	1	1	0	0	0.0	0	0
10/4	CLEVELAND	1	0	0	0	0.0	0	0
10/12	PITTSBURGH	1	0	0	0	0.0	0	0
10/18	at Green Bay	1	0	0	0	0.0	0	0
10/25	OAKLAND	1	0	0	0	0.0	0	0
11/1	at Baltimore	1	0	0	0	0.0	0	0
11/9	CHICAGO	1	0	0	0	0.0	0	0
11/22	KANSAS CITY	1	1	0	0	0.0	0	0
11/29	at Jacksonville	1	0	0	0	0.0	0	0
12/6	DENVER	1	0	0	0	0.0	0	0
12/13	at Kansas City	1	1	0	0	0.0	0	0
12/20	MIAMI	1	0	0	0	0.0	0	0
12/24	at Oakland	1	0	1	4	4.0	4	0
1/3	at Denver	1	1	0	0	0.0	0	0
SEASON	N TOTALS	16	4	1	4	4.0	4	0

JOH	JOHNSON'S 2014 GAME-BY-GAME STATISTICS											
Date	Opponent	GP	GS	Rec	Yds	Avg	Lg	TD				
9/8	at Arizona	1	0	0	0	0.0	0	0				
9/14	SEATTLE	1	0	0	0	0.0	0	0				
9/21	at Buffalo	1	0	0	0	0.0	0	0				
9/28	JACKSONVILLE			INA	CTIVE							
10/5	N.Y. JETS	1	0	0	0	0.0	0	0				
10/12	at Oakland	1	0	0	0	0.0	0	0				

10/24 at Miami

11/8 at Cincinnati

11/21 OAKLAND

10/31 at New Orleans 1

11/14 NEW ENGLAND 1

0

0

0

1

0 1

0 0

0.0

0.0

0.0

9 9.0 9 0

0 0.0 0 0

0

0

0

DAVID JOHNSON ____

_				_				_
JOHI	NSON'S 2014 G	AME	-BY-0	GAME	STATIS	TICS (Co	ontinue	d)
late	Opponent	GP	GS	Rec	Yds	Avg	Lg	TD
0/19	KANSAS CITY	1	0	0	0	0.0	0	0
0/23	at Denver	1	0	0	0	0.0	0	0
1/2	at Miami	1	0	0	0	0.0	0	0
1/16	OAKLAND	1	0	1	4	4.0	4	0
1/23	ST. LOUIS	1	0	0	0	0.0	0	0
1/30	at Baltimore	1	0	0	0	0.0	0	0
12/7	NEW ENGLAND			INA	CTIVE			
12/14	DENVER	1	1	0	0	0.0	0	0
12/20	at San Francisco	1	1	0	0	0.0	0	0
12/28	at Kanas City	1	1	0	0	0.0	0	0
	N TOTALS	14	3	1	4	4.0	0	0
				_				
JOHL	NSON'S 2013 G	AME	-BY-	GAME	STATIS	TICS		
ate	Opponent	GP	GS	Rec	Yds	Avg	Lg	TD
9/8	TENNESSEE	1	0	1	11	11.0	11	0
9/16	at Cincinnati	1	0	0	0	0.0	0	0
9/22	CHICAGO	1	0	2	51	25.5	32	0
9/29	vs. Minnesota	1	1	1	8	8.0	8	0
0/13	at N.Y. Jets	1	1	0	0	0.0	0	0
0/15 -	- SEASON	RE	SER	VE/I	NJURI	ED LIST	г	
EASON	N TOTALS	5	2	4	70	17.5	32	0
JOHL	NSON'S 2011 G/	AME-	BY-0	AME	STATIS'	TICS		
							_	
Date	Opponent	GP		Rec	Yds	Avg	Lg	TD
9/11	at Baltimore	1	1	0	0	0.0	0	0
9/18	SEATTLE	1	1	0	0	0.0	0	0
9/25	at Indianapolis	1	1	1	3	3.0	3	0
10/2	at Houston	1	1	1	6	6.0	6	0
10/9	TENNESSEE	1	1	2	5	2.5	4	1
10/16	JACKSONVILLE	1	1	0	0	0.0	0	0
10/23	at Arizona	1	1	0	0	0.0	0	0
10/30	NEW ENGLAND	1	1	1	7	7.0	7	0
11/6	BALTIMORE	1	1	1	25	25.0	25	0
11/13	at Cincinnati	1	1	1	6	6.0	6	0
11/27	at Kansas City	1	1	0	0	0.0	0	0
12/4	CINCINNATI	1	1	1	9	9.0	9	0
12/8	CLEVELAND	1	1	2	22	11.0	16	0
12/19	at San Francisco	1	1	0	0	0.0	0	0
12/24	ST. LOUIS	1	1	1	2	2.0	2	0
1/1	at Cleveland	1	1	1	6	6.0	6	0
SEASON	N TOTALS	16	16	12	91	7.6	25	1
	54600							
	EASON							
1/8	at Denver	1	1	0	0	0.0	0	0
POSTSE	ASON TOTALS	1	1	0	0	0.0	0	0
Inu	NCON'S 2010 O	ABAE	DV	CAME	CTATIC	TICC		
Wil	NSON'S 2010 G					HCS		
Date	Opponent	GP	GS	Rec	Yds	Avg	Lg	TD
9/12	ATLANTA	1	0	0	0	0.0	0	0
9/19	at Tennessee	1	0	0	0	0.0	0	0
9/26	at Tampa Bay	1	0	0	0	0.0	0	0
10/3	BALTIMORE	1	0	0	0	0.0	0	0
10/17	CLEVELAND	1	0	0	0	0.0	0	0
40/24	OLL VLL III					0.0		

Date	Opponent	GP	GS	Rec	Yds	Avg	Lg	TD
11/28	at Buffalo	1	1	0	0	0.0	0	0
12/5	at Baltimore	1	1	3	37	12.3	25	0
12/12	CINCINNATI	1	1	0	0	0.0	0	0
12/19	N.Y. JETS	1	1	0	0	0.0	0	0
12/23	CAROLINA	1	1	0	0	0.0	0	0
1/2	at Cleveland	1	0	0	0	0.0	0	0
SEASOI	N TOTALS	16	5	4	46	11.5	25	0
POSTS	EASON							
1/15	BALTIMORE	1	1	0	0	0.0	0	0
1/23	N.Y. JETS	1	1	0	0	0.0	0	0
2/6	vs. Green Bay	1	1	0	0	0.0	0	0
POSTSE	EASON TOTALS	3	3	0	0	0.0	0	0
JOH	NSON'S 2009	GAME	-BY-	GAME	STATIS	STICS		
Date	Opponent	GP	GS	Rec	Yds	Avg	Lg	TD
9/10	TENNESSEE	1	0	0	0	0.0	0	0
9/20	at Chicago	1	0	0	0	0.0	0	0
9/27	at Cincinnati	1	1	0	0	0.0	0	0
10/4	SAN DIEGO			INA	CTIVE			
10/11	at Detroit	1	0	0	0	0.0	0	0
10/18	CLEVELAND	1	1	0	0	0.0	0	0
10/25	MINNESOTA	1	0	1	4	4.0	4	0
11/9	at Denver	1	0	0	0	0.0	0	0
11/15	CINCINNATI	1	0	0	0	0.0	0	0
11/22	at Kansas City	1	0	1	5	5.0	5	0
11/29	at Baltimore	1	1	0	0	0.0	0	0
12/6	OAKLAND	1	0	0	0	0.0	0	0
12/10	at Cleveland	1	0	0	0	0.0	0	0
12/20	GREEN BAY	1	0	0	0	0.0	0	0
12/27	BALTIMORE	1	0	0	0	0.0	0	0
1/3	at Miami	1	0	0	0	0.0	0	0
SEASOI	N TOTALS	15	3	2	9	4.5	5	0
JOH	NSON'S CARE	ER TO	TALS					
REGUL	AR SEASON							
Year	Team	GP	GS	Rec	Yds	Avg	Lg	TD
2009	Pittsburgh	15	3	2	9	4.5	5	0
2010	Pittsburgh	16	5	4	46	11.5	25	0
2011	Pittsburgh	16	16	12	91	7.6	25	1
2012	Pittsburgh	RE	SER	VE/I		D LIST		
2013	Pittsburgh	5	2	4	70	17.5	32	0
2014	San Diego	14	3	1	4	4.0	4	0
2015	San Diego	16	4	1	4	4.0	4	0
NFL TO	TALS	82	33	24	224	9.3	32	1

GAME-BY-GAME STATISTICS (Continued)

imore, 12/5/10; **Yards:** 51, vs. Chicago, Chicago, 9/22/13; Touchdowns: 1, vs. Ten-

9.8 32

Year	Team	GP	GS	Rec	Yds	Avg	Lg	TD
2010	Pittsburgh	3	3	0	0	0.0	0	0
2011	Pittsburgh	1	1	0	0	0.0	0	0
NFL TO	TALS	4	4	0	0	0.0	0	0



STEVEN JOHNSON LB

HEIGHT: 6-1 WEIGHT: 237 COLLEGE: Kansas BORN: March 28, 1988 BIRTHPLACE: Media, Pa.
HOWACQUIRED: UFA – '16
(from Tennessee)
NFLEXPERIENCE: 5th year

(57-7/5-1): Signed a one-year contract with the Steelers as an unrestricted free agent (from Tennessee) on March 25, 2016...claimed by the Titans off waivers (from Denver) on September 6, 2015... released by the Broncos on September 5, 2015...resigned a one-year contract extension with the Broncos on March 10, 2015...originally signed with the Broncos as an undrafted rookie free agent on April 29, 2012.

(16-0) (TEN): Saw action in all 16 regularseason games...totaled a single-season career-high with two fumble recoveries on special teams (one, 10/11 vs. Buffalo and 11/8 at New Orleans)...added seven special teams tackles (two, 11/8 at New Orleans, and one, 9/13 at Tampa Bay, 11/15 vs. Carolina, 11/29 vs. Oakland, 12/6 vs. Jacksonville and 1/3 at Indianapolis).

(14-7/1-1) (DEN): Played in 14 games with 2014 a career-high seven starts during the regular season...was inactive due to an ankle injury 10/23 vs. San Diego and 11/2 at New England...recorded single regular-season career-highs in tackles (22) and sacks (0.5), and he tied his single regular-season career-high with 10 special teams tackles (three, 9/21 at Seattle, two, 10/12 at N.Y. Jets, 11/30 at Kansas City and 12/14 at San Diego, and one, 9/14 vs. Kansas City)...added his first career fumble recovery on special teams 10/12 at N.Y. Jets...his first career half-sack came 12/7 vs. Buffalo...started his first postseason contest in the AFC Divisional Playoff 1/11 vs. Indianapolis, where he led the team with six tackles on defense and one tackle on special teams.

[16-0/3-0] (DEN): Saw action in all 16 regular-season games for the first time in his career...totaled seven special teams tackles during the regular season (three, 9/15 at N.Y. Giants, two 11/24 at

New England, and one, 9/29 vs. Philadelphia and 12/29 at Oakland)...played in all three postseason contests.

2012

(11-0/1-0) (DEN): Played in 11 games as a rookie...was inactive for five contests...

tied for the team lead with a single regular-season career-high 10 special teams tackles (three, 12/16 at Baltimore, two, 12/6 at 0akland and 12/30 vs. Kansas City, and one, 11/4 at Cincinnati, 11/25 at Kansas City and 12/2 vs. Tampa Bay)...became the third Broncos' rookie since 1994 to lead or tie for the team lead in special teams tackles during a single regular season... saw action in the lone postseason contest, recording one special teams tackle in the AFC Divisional Playoff 1/12 vs. Baltimore.

COLLEGE

Received an invitation to walk-on at Kansas, and played for the Jayhawks

from 2008-11...finished his career with 229 tackles, 6.5 TFLs and 2.0 sacks...led the team in tackles his final two seasons...as a senior, was named a team caption, and he led the Big 12 with 124 tackles, while earning Phil Steele's Midseason All-Big 12 third team honors...majored in economics with a minor in business...prior to playing at Kansas, prepped at Wyoming Seminary (Kingston, Pa.) in 2006...midway through the season, suffered a serious left knee injury that left his football career in doubt.

PERSONAL

Attended Strath Haven High School [Wallingford, Pa.]...led the state of

Pennsylvania with 123 tackles as a senior...earned all-state and all-county honors, while also being named team defensive MVP as a senior...also competed in basketball and track...in 2014, was honored with the Denver Broncos Community Champion Award...started the Faith Motivated Foundation in 2015...son of Steven Johnson and Jean Wootson.

JOH	NSON'S 2015 (GAME-BY-	GAME ST	ATISTICS								
Date	Opponent	GP	GS	T	AT	TOT	Sacks	Yds	Int/Yds	PD	FF	FR
9/13	at Tampa Bay	1	0	0	0	0	0.0	0.0	0/0	0	0	0
9/20	at Cleveland	1	0	0	0	0	0.0	0.0	0/0	0	0	0
9/27	INDIANAPOLIS	1	0	0	0	0	0.0	0.0	0/0	0	0	0
10/11	BUFFAL0	1	0	0	0	0	0.0	0.0	0/0	0	0	0

STEVEN JOHNSON =

Oate Op	ponent	GP	GS	T	AT	TOT	Sacks	Yds	Int/Yds	PD	FF	
	AMI	1	0	0	0	0	0.0	0.0	0/0	0	0	
0/25 ATI	_ANTA	1	0	0	0	0	0.0	0.0	0/0	0	0	
1/1 at	Houston	1	0	0	0	0	0.0	0.0	0/0	0	0	
1/8 at	New Orleans	1	0	0	0	0	0.0	0.0	0/0	0	0	
	ROLINA	1	0	0	0	0	0.0	0.0	0/0	0	0	
	Jacksonville	1	0	0	0	0	0.0	0.0	0/0	0	0	
	KLAND	1	0	0	0	0	0.0	0.0	0/0	0	0	
	CKSONVILLE	1	0	0	0	0	0.0	0.0	0/0	0	0	
	N.Y. Jets	1	0	0	0	0	0.0	0.0	0/0	0	0	
	New England	1	0	0	0	0	0.0	0.0	0/0 0/0	0	0	
	USTON Indianapolis	1	0	0	0	0	0.0	0.0	0/0	0	0	
EASON TO		16	0	0	0	0	0.0	0.0	0/0	0	0	
					U	U	0.0	0.0	0/0	U	U	
IOHNS	ON'S 2014 G	AME-BY	-GAME ST	ATISTICS								
	ponent	GP	GS	T	AT	TOT	Sacks	Yds	Int/Yds	PD	FF	
	DIANAPOLIS	1	0	0	1	1	0.0	0.0	0/0	0	0	
	NSAS CITY	1	0	1	0	1	0.0	0.0	0/0	0	0	
	Seattle	1	0	0	0	0	0.0	0.0	0/0	0	0	
	IZONA N.Y. Jets	1	0	0	0	0	0.0	0.0	0/0 0/0	0	0	
	N FRANCISCO	1	0	0	0	0	0.0	0.0	0/0	0	0	
	N DIEGO	-	Ū	U	Ü	U	INACTIVE	0.0	0/0	U	U	
	New England						INACTIVE					
	Dakland	1	1	2	0	2	0.0	0.0	0/0	0	0	
1/16 at		1	1	3	3	6	0.0	0.0	0/0	0	0	
	AMI	1	0	0	0	0	0.0	0.0	0/0	0	0	
	Kansas City	1	1	2	0	2	0.0	0.0	0/0	0	0	
2/7 BU	FFAL0	1	1	1	2	3	0.5	0.5	0/0	0	0	
2/14 at	San Diego	1	1	2	0	2	0.0	0.0	0/0	0	0	
2/22 at	Cincinnati	1	1	1	2	3	0.0	0.0	0/0	0	0	
	KLAND	1	1	1	1	2	0.0	0.0	0/0	0	0	
ASON TO	TALS	14	7	13	9	22	0.5	0.5	0/0	0	0	
OSTSEAS									0.10			
	DIANAPOLIS ON TOTALS	1	1 1	5 5	1	6 6	0.0 0.0	0.0 0.0	0/0 0/0	0 0	0 0	
					_	U	0.0	0.0	0/0	U	U	
IOHNS	ON'S 2013 G	AME-BY	-GAME ST	ATISTICS								
	ponent LTIMORE	GP 1	GS 0	T 0	AT 0	TOT 0	Sacks 0.0	Yds 0.0	Int/Yds 0/0	PD 0	FF 0	
	N.Y. GIANTS	1	0	0	0	0	0.0	0.0	0/0	0	0	
	KLAND	1	0	0	0	0	0.0	0.0	0/0	0	0	
	ILADELPHIA	1	0	0	0	0	0.0	0.0	0/0	0	0	
	Dallas	1	0	0	0	0	0.0	0.0	0/0	0	0	
	CKSONVILLE	1	0	0	0	0	0.0	0.0	0/0	0	0	
	Indianapolis	1	0	0	0	0	0.0	0.0	0/0	0	0	
0/27 WA	SHINGTON	1	0	0	0	0	0.0	0.0	0/0	0	0	
	San Diego	1	0	0	0	0	0.0	0.0	0/0	0	0	
L/17 KA	NSAS CITY	1	0	1	0	1	0.0	0.0	0/0	0	0	
	New England	1	0	0	0	0	0.0	0.0	0/0	0	0	
	Kansas City	1	0	0	0	0	0.0	0.0	0/0	0	0	
	NNESSEE	1	0	0	0	0	0.0	0.0	0/0	0	0	
2/12 SA		1	0	0	0	0	0.0	0.0	0/0	0	0	
2/22 at		1	0	0	0	0	0.0	0.0	0/0	0	0	
2/29 at ASON TO		1 16	0 0	0 1	0 0	0 1	0.0 0.0	0.0 0.0	0/0 0/0	0 0	0 0	
		10	U	•	J		0.0	0.0	3/0	U	U	
OSTSEAS	N DIEGO	1	0	0	0	0	0.0	0.0	0/0	0	0	
		1	U	U	U	U	U.U	U.U	U/U	U	U	
			n	ρ	n	0	nn	0.0	0/0	n	Π	
/19 NE	W ENGLAND ATTLE	1	0	0	0	0	0.0 0.0	0.0 0.0	0/0 0/0	0	0	

STEVEN JOHNSON

Date	Opponent	GP	GS	T	AT	TOT	Sacks	Yds	Int/Yds	PD	FF	FR
9/9	PITTSBURGH						INACTIVE					
9/17	at Atlanta	1	0	0	0	0	0.0	0.0	0/0	0	0	0
9/23	HOUSTON						INACTIVE					
9/30	OAKLAND	1	0	0	0	0	0.0	0.0	0/0	0	0	0
10/7	at New England						INACTIVE					
10/15	at San Diego						INACTIVE					
10/28	NEW ORLEANS						INACTIVE					
11/4	at Cincinnati	1	0	0	0	0	0.0	0.0	0/0	0	0	0
11/11	at Carolina	1	0	0	0	0	0.0	0.0	0/0	0	0	0
11/18	SAN DIEGO	1	0	0	0	0	0.0	0.0	0/0	0	0	0
11/25	at Kansas City	1	0	0	0	0	0.0	0.0	0/0	0	0	0
12/2	TAMPA BAY	1	0	0	0	0	0.0	0.0	0/0	0	0	0
12/6	at Oakland	1	0	0	0	0	0.0	0.0	0/0	0	0	0
12/16	at Baltimore	1	0	0	0	0	0.0	0.0	0/0	0	0	0
12/23	CLEVELAND	1	0	0	0	0	0.0	0.0	0/0	0	0	0
12/30	KANSAS CITY	1	0	0	0	0	0.0	0.0	0/0	0	0	0
SEASOI	N TOTALS	11	0	0	0	0	0.0	0.0	0/0	0	0	0
POSTS	EASON											
1/12	BALTIMORE	1	0	0	0	0	0.0	0.0	0/0	0	0	0
POSTSE	ASON TOTALS	1	0	0	0	0	0.0	0.0	0/0	0	0	0

JOHNSON'S CAREER TOTALS REGULAR SEASON Year Team GP GS T ΑT TOT Sacks Yds Int/Yds PD FR 2012 Denver 11 0 0 0 0 0.0 0.0 0/0 0 0 0 2013 Denver 16 0 1 0 1 0.0 0.0 0/0 0 0 0 2014 Denver 14 7 13 9 22 0.5 0.5 0/0 0 0 0 2015 Tennessee 16 0 0 0 0 0.0 0.0 0/0 0 0 0 **NFL TOTALS** 57 14 9 23 0.5 0.5 0/0 n 0 0

Career Special Teams Tackles (34): 10 in '12, 7 in '13, 10 in '14 and 7 in '15.

Additional Statistics: Has two fumble recoveries on special teams (one, 10/11/15 vs. Buffalo and 11/8/15 at New Orleans)...has one career forced fumble on special teams (12/16/12 at Baltimore)...also blocked a punt and returned it 17 yards for a touchdown 9/29/13 vs. Philadelphia.

REGULAR-SEASON SINGLE-GAME HIGHS:

Total Tackles: 6, at St. Louis, 11/16/14; Solo Tackles: 3, at St. Louis, 11/16/14; Sacks: 0.5, vs. Buffalo, 12/7/14; Sack Yards: 0.5 vs. Buffalo, 12/7/14; Interceptions: N/A; Interception Yards: N/A; Passes Defensed: N/A; Forced Fumbles: N/A; Fumble Recoveries: N/A; Special Teams Tackles: 3, three times, last at Seattle, 9/21/14.

POSTSEASON

Year	Team	GP	GS	T	AT	TOT	Sacks	Yds	Int/Yds	PD	FF	FR
2012	Denver	1	0	0	0	0	0.0	0	0/0	0	0	0
2013	Denver	3	0	0	0	0	0.0	0	0/0	0	0	0
2014	Denver	1	1	5	1	6	0.0	0	0/0	0	0	0
NFL TO	ITALS	5	1	5	1	6	0.0	0	0/0	0	0	0

Postseason Special Teams Tackles (2): 1 in '12 and 1 in '14.



JARVIS JONES LB

HEIGHT: 6-3 WEIGHT: 248 **COLLEGE:** Georgia BORN: Oct. 13, 1989 BIRTHPLACE: Lumpkin, Ga. HOW ACQUIRED: D1 - '13 (#17) NFL EXPERIENCE: 4th year

(36-26/3-2): Activated from the Steelers' PRO Reserve/Injured; Designated For Return List on December 6, 2014...placed on the Steelers' Reserve/ Injured; Designated For Return List on September 23, 2014 due to a right wrist injury...originally drafted by the Steelers in the first round (17th overall) of the 2013 NFL Draft.

[15-15/2-2]: Started a career-best 15 reg-2015 ular-season games...inactive due to a hip injury 10/18 vs. Arizona...started both postseason contests...his 2.0 sacks during the regular season tied his career high that he set in 2014...set a single-season career-high with two fumble recoveries...totaled two special teams tackles in the regular season (one, 12/6 vs. Indianapolis and 12/13 at Cincinnati).

10/12 at San Diego: Sacked QB Philip Rivers for a seven-yard loss...forced a fumble in the second half.

11/1 vs. Cincinnati: Split a sack with LB Ryan Shazier.

11/8 vs. Oakland: Recovered a fumble in the third quarter, the first fumble recovery of his career.

11/15 vs. Cleveland: Split a sack with LB Arthur Moats... recovered a fumble in the second quarter that was forced by S Will Allen.

12/6 vs. Indianapolis: Recorded his first career interception, picking off QB Matt Hasselbeck at the goal line.

AFC Wild Card Game 1/9 at Cincinnati: Recorded a strip sack on QB AJ McCarron, his first career postseason sack and forced fumble.

(7-3/1-0): Saw action in seven games with three starts during the regular season...set a career-high with 2.0 sacks during the regular season... made his postseason debut vs. Baltimore in the AFC Wild Card Game...totaled two special teams tackles [one, 12/7 at Cincinnati and 12/28 vs. Cincinnati] during the regular season...returned to action 12/7 at Cincinnati after missing nine games on the team's Reserve/Injured; Designated For Return List due to a right wrist injury.

9/7 vs. Cleveland: Started at OLB for the first time in a season opener...recorded one sack, a 10-yarder on QB Brian Hoyer in the second quarter.

9/21 at Carolina: Recorded a sack and forced fumble on QB Cam Newton that was recovered by LB Jason Worilds...marked his first career forced fumble...left the game in the third quarter with a right wrist injury and did not return.

(14-8): Played in 14 games with eight starts 2013 as a rookie...inactive 10/20 vs. Baltimore

due to a concussion and 12/22 at Green Bay due to an illness...set career-highs in tackles (42) and pass breakups (6)...added five special teams tackles (two, 9/16 at Cincinnati, and one, 9/8 vs. Tennessee, 9/22 vs. Chicago and 11/3 at New England)..

9/8 vs. Tennessee: Made his NFL debut.

9/16 at Cincinnati: Made his first career start.

10/13 at N.Y. Jets: With just over three minutes left in the fourth quarter, pressured QB Geno Smith, which forced a pass that was intercepted by LB Lawrence Timmons

11/10 vs. Buffalo: Recorded his first career sack, a seven-yarder on QB EJ Manuel.

11/17 vs. Detroit: Started at OLB in place of injured LB LaMarr Woodley...recorded the first two pass breakups of his career.

12/29 vs. Cleveland: Totaled a career-high nine tackles.

Appeared in 34 games (eight at USC in COLLEGE 2009 and 26 at Georgia from 2011-12)...

started all 26 games he appeared in at Georgia...as a Bulldog, recorded 155 tackles, 45.5 TFLs, 28.0 sacks, 88 quarterback pressures, one interception, five pass breakups, nine forced fumbles and two fumble recoveries...his 28.0 sacks tied Jimmy Payne (1978-82) for third-most in school history at the time he left Georgia... was a unanimous first-team All-SEC choice, as he earned All-American first-team honors from The NFL

JARVIS JONES

Draft Report, Walter Camp, Associated Press, American Football Coaches Association, Football Writers Association, *The Sporting News* and Phil Steele, and he was named a finalist for the Lombardi Trophy, Butkus Award, Bednarik Trophy and Nagurski Award along with the LOTT Impact Trophy in 2012...in 2011, was a unanimous All-SEC first-team choice was named the Atlanta Sports Awards Collegiate Player of the Year, and he added first-team All-American honors from The NFL Draft Report, Associated Press, American Football Coaches Association, Football Writers Association, Walter Camp, ESPN.com, Phil Steele and *Sports Illustrated*.

PERSONAL

Attended George Washington Carver High School (Columbus, Ga.)...was a

high school teammate of Steelers' C/G Chris Hubbard... in 2008, he was a 2008 Super Prep, Prep Star, USA

Today and ESPN All-American, and was named to the Atlanta Journal-Constitution's Super 11, named All-State Class AAA first team and named the Columbus Ledger-Enquirer's All-City Defensive MVP as a senior...that year, recorded 77 tackles, 4.0 TFLs, four interceptions and two forced fumbles, despite being sidelined late in the season for four games with a broken thumb...as a junior, was named to the Rivals.com All-American first team. earned All-State Class AAA Defensive MVP and Columbus Ledger-Enquirer All-City Defensive MVP honors after posting 157 tackles, 26.0 TFLs, 4.0 sacks and two interceptions to help Carver win the 2007 Georgia state AAA title...played in the U.S. Army All-American Game...lettered in basketball, earning 2008 All-State honors from the Atlanta Journal-Constitution and the Georgia Sports Writers Association...son of Gloria Dowdell and Ronnie Jones...has one daughter, Maleah... Full name: Jarvis Jerrel Jones.

	ES' 2015 GAME-B'											
Date	Opponent	GP	GS	T	AT	TOT	Sacks	Yds	Int/Yds	PD	FF	FR
9/10	at New England	1	1	0	1	1	0.0	0.0	0/0	0	0	0
9/20	SAN FRANCISCO	1	1	3	2	5	0.0	0.0	0/0	0	0	0
9/27	at St. Louis	1	1	1	1	2	0.0	0.0	0/0	0	0	0
10/1	BALTIMORE	1	1	0	1	1	0.0	0.0	0/0	0	0	0
	at San Diego	1	1	4	1	5	1.0	7.0	0/0	0	1	0
	ARIZONA						INACTIVE					
10/25		1	1	1	2	3	0.0	0.0	0/0	0	0	0
11/1	CINCINNATI	1	1	0	2	2	0.5	2.0	0/0	0	0	0
11/8	OAKLAND	1	1	1	0	1	0.0	0.0	0/0	0	0	1
11/15	CLEVELAND	1	1	1	1	2	0.5	3.5	0/0	0	0	1
	at Seattle	1	1	0	1	1	0.0	0.0	0/0	0	0	0
12/6	INDIANAPOLIS	1	1	0	0	0	0.0	0.0	1/5	1	0	0
	at Cincinnati	1	1	0	0	0	0.0	0.0	0/0	0	0	0
12/20	DENVER	1	1	1	1	2	0.0	0.0	0/0	0	0	0
12/27	at Baltimore	1	1	2	0	2	0.0	0.0	0/0	1	0	0
1/3	at Cleveland	1	1	0	0	0	0.0	0.0	0/0	0	0	0
SEASO	N TOTALS	15	15	14	13	27	2.0	12.5	1/5	2	1	2
POSTS	EASON											
1/9	at Cincinnati	1	1	2	2	4	1.0	11.0	0/0	0	1	0
1/17	at Denver	1	1	3	2	5	0.0	0.0	0/0	1	0	0
POSTSI	EASON TOTALS	2	2	5	4	9	1.0	11.0	0/0	1	1	0
ION	ES' 2014 GAME-B'	/ OAME	CTATICTI	00								
Date	Opponent	GP	GS	T	AT	TOT	Sacks	Yds	Int/Yds	PD	FF	FR
9/7	CLEVELAND	1	1	6	0	6	1.0	10.0	0/0	0	0	0
9/11	at Baltimore	1	1	4	1	5	0.0	0.0	0/0	0	0	0
9/21	at Carolina	1	1	1	1	2	1.0	8.0	0/0	0	1	0
9/28	TAMPA BAY						ED; DESIGN					
10/5	at Jacksonville						ED; DESIGN					
	at Cleveland				RESERVE	/INJURI	ED; DESIGN	ATED FOR	RETURN			
10/20	HOUSTON						ED; DESIGN					
	INDIANAPOLIS				RESERVE	/INJURI	ED; DESIGN	ATED FOR	RETURN			
11/2	BALTIMORE				RESERVE	/INJURI	ED; DESIGN	ATED FOR	RETURN			
11/9	at N.Y. Jets				RESERVE	/INJURI	ED; DESIGN	ATED FOR	RETURN			
	_											
11/17	at Tennessee				RESERVE	/INJUR	ED; DESIGN	AIED FUR	RETURN			

JARVIS JONES -

Date	Opponent	GP	GS	T	AT	TOT	Sacks	Yds	Int/Yds	PD	FF	F
12/7	at Cincinnati	1	0	0	2	2	0.0	0.0	0/0	0	0	
12/14	at Atlanta	1	0	0	0	0	0.0	0.0	0/0	0	0	
12/21	KANSAS CITY	1	0	0	0	0	0.0	0.0	0/0	0	0	
12/28	CINCINNATI	1	0	0	0	0	0.0	0.0	0/0	0	0	
SEASOI	N TOTALS	7	3	11	4	15	2.0	18.0	0/0	0	1	
POSTS	EASON											
1/3	BALTIMORE	1	0	0	0	0	0.0	0.0	0/0	0	0	
POSTSE	ASON TOTALS	1	0	0	0	0	0.0	0.0	0/0	0	0	
ION	EC! core cause of		OTATIOTI	00								
	ES' 2013 GAME-B											
Date	Opponent	GP	GS	T	AT	TOT	Sacks	Yds	Int/Yds	PD	FF	_
9/8	TENNESSEE	1	0	1	0	1	0.0	0.0	0/0	0	0	
9/16	at Cincinnati	1	1	4	0	4	0.0	0.0	0/0	0	0	
9/22	CHICAGO	1	1	4	1	5	0.0	0.0	0/0	0	0	
9/29	vs. Minnesota	1	1	1	0	1	0.0	0.0	0/0	0	0	
10/13	at N.Y. Jets	1	1	2	1	3	0.0	0.0	0/0	0	0	
10/20	BALTIMORE						INACTIVE					
10/27	at Oakland	1	0	1	0	1	0.0	0.0	0/0	0	0	
11/3	at New England	1	0	1	0	1	0.0	0.0	0/0	0	0	
11/10	BUFFALO	1	0	1	1	2	1.0	7.0	0/0	0	0	
11/17	DETROIT	1	1	1	1	2	0.0	0.0	0/0	2	0	
11/24	at Cleveland	1	1	2	0	2	0.0	0.0	0/0	1	0	
11/28	at Baltimore	1	1	1	3	4	0.0	0.0	0/0	0	0	
12/8	MIAMI	1	0	2	1	3	0.0	0.0	0/0	0	0	
12/15	CINCINNATI	1	0	2	2	4	0.0	0.0	0/0	1	0	
12/22	at Green Bay						INACTIVE					
12/29	Cleveland	1	1	9	0	9	0.0	0.0	0/0	2	0	
FASO	N TOTALS	14	8	32	10	42	1.0	7.0	0/0	6	0	

Year	Team	GP	GS
2013	Pittsburgh	14	8
2014	Dittchurgh	7	2

Year	Team	GP	GS	T	AT	TOT	Sacks	Yds	Int/Yds	PD	FF	FR
2013	Pittsburgh	14	8	32	10	42	1.0	7.0	0/0	6	0	0
2014	Pittsburgh	7	3	11	4	15	2.0	18.0	0/0	0	1	0
2015	Pittsburgh	15	15	14	13	27	2.0	12.5	1/5	2	1	2
NFL TO	ITALS	36	26	57	27	84	5.0	37.5	1/5	8	2	2

Career Special Teams Tackles (9): 5 in '13, 2 in '14 and 2 in '15.

REGULAR-SEASON SINGLE-GAME HIGHS:

Total Tackles: 9, vs. Cleveland, 12/29/13; Solo Tackles: 9, vs. Cleveland, 12/29/13; Sacks: 1.0, four times, last at San Diego, 10/12/15; Sack Yards: 10.0, vs. Cleveland, 9/7/14; Passes Defensed: 2, twice, last vs. Cleveland, 12/29/13; Forced Fumbles: 1, twice, last at San Diego, 10/12/15; Fumble Recoveries: 1, twice, last vs. Cleveland, 11/15/15.

Year	Team	GP	GS	T	AT	TOT	Sacks	Yds	Int/Yds	PD	FF	FR
2014	Pittsburgh	1	0	0	0	0	0.0	0.0	0/0	0	0	0
2015	Pittsburgh	2	2	5	4	9	1.0	11.0	0/0	1	1	0
NFL TO	TALS	3	2	5	4	9	1.0	11.0	0/0	1	1	0



LANDRY JONES OB

HEIGHT: 6-4 WEIGHT: 225 **COLLEGE:** Oklahoma BORN: April 4, 1989 BIRTHPLACE: Artesia, N.M. HOW ACQUIRED: D4b - '13 (#115) NFL EXPERIENCE: 4th year

(6-2/1-0): Drafted by the Steelers with their PRO second of two selections in the fourth round (115th overall) of the 2013 NFL Draft.

[6-2/1-0]: Saw action for the first time in his 2015 career, playing in six regular-season games with two starts...connected on 32-of-55 passes for 513 yards with three touchdowns during the regular season... also made his postseason debut 1/9 at Cincinnati... inactive due to a concussion 9/10 at New England... inactive 9/20 vs. San Francisco and 9/27 at St. Louis... dressed but did not see action in the regular season 10/1 vs. Baltimore, 10/12 at San Diego, 11/1 vs. Cincinnati, 12/20 vs. Denver, 12/27 at Baltimore and 1/3 at Cleveland, and in the postseason 1/17 at Denver.

10/18 vs. Arizona: Made his NFL debut, filling in at QB for the injured Mike Vick...completed 8-of-12 passes for 168 yards with two touchdowns for a passer rating of 149.3...his 149.3 passer rating is the second-highest for an NFL quarterback in their first career game (min. 10 attempts)...connected with WR Martavis Bryant for both scores, an eight-yarder and an 88-yarder...the 88-yard touchdown is tied for the eighth-longest pass play in team history.

10/25 at Kansas City: Made his first career start...set career highs in attempts (29), completions (16) and passing yards (209).

11/8 vs. Oakland: Came in relief of injured QB Ben Roethlisberger...completed 4-of-6 passes for 79 yards, including a 57-yarder to WR Antonio Brown that set up K Chris Boswell's game-winning field goal...marked his first career fourth quarter/overtime game-winning drive.

11/15 vs. Cleveland: Earned his first career victory... became the eighth Steelers' QB to earn a win in his first career home start since 1970...started but left the game early in the first quarter due to a left ankle injury and did not return.

11/29 at Seattle: Saw action at QB when Roethlisberger was taken to the locker room to go through NFL Concussion Protocol.

AFC Wild Card Game 1/9 at Cincinnati: Saw action at QB when Roethlisberger left the game to be evaluated for a right shoulder injury.

2014

(0-0/0-0): Inactive for all 16 games during the regular season and the lone postseason contest.

2013

(0-0): Inactive for all 16 games.

COLLEGE

Started 50-of-52 games at Oklahoma (2009-12), setting the school position

record with 48 consecutive starts...shattered school and Big 12 Conference career-records and placed himself high on the NCAA Football Bowl Subdivision record charts with 1,388 completions of 2,183 passes (63.58%) for 16,646 yards with 123 touchdowns... added three rushing touchdowns...amassed 16,271 yards of total offense and was responsible for 126 touchdowns...his passing yardage total ranked third in NCAA annals at the time he left Oklahoma...his 123 are the most in school history...his 16,271 yards of total offense ranked third in college football history at the time of his departure...his 2,315 total plays and his 2,183 pass attempts are Big 12 records...his 1,388 pass completions bettered the previous school career record and rank second in Big 12 history...in 2012, earned All-Big 12 Conference second-team accolades from the Associated Press and The NFL Draft Report, in addition to being named an honorable mention by the league's coaches...was an All-Big 12 first-team pick by The NFL Draft Report in 2011...in 2010, won the Sammy Baugh Award, while earning honorable mention All-American honors from Sports Illustrated...also in 2010, was an All-Big 12 Conference first-team pick by the Dallas Morning News and Kansas City Star, and he earned All-Big 12 second-team accolades from the Associated Press...was also named the Fiesta Bowl Offensive Player of the Game in 2010...in 2009, was named to The NFL Draft Report's Freshman All-American team and finished third in the voting by the league's coaches for Big 12 Conference Freshman of the Year... majored in multidisciplinary studies.

LANDRY JONES

PERSONAL

Attended Artesia High School (Artesia, N.M.)...led his team to consecutive

Class 4A State Championships, throwing for a combined 7,013 yards with 89 touchdowns...as a senior, earned EA Sports and Parade All-American honors, in addition to being a finalist for the Joe Montana Quarterback of the Year Award, given to the nation's best prep passer... selected as New Mexico Gatorade Player of the Year in 2007, when he threw for 3,850 yards with 44 touchdowns...as a junior, the All-State selection threw for 3,432 yards with 45 touchdowns, while also rushing

for 294 yards and nine touchdowns in 2006...finished his high school career by starring in the Under Armour ESPN All-American game...son of Kellye and Kevin Jones...his wife, Whitney, was a former guard for the Oklahoma Sooners women's basketball team and was drafted by the San Antonio Silver Stars with the 32nd overall pick in the 2013 WNBA Draft...she's the high school women's basketball coach for Seton-LaSalle in Pittsburgh...the couple has one son, Zeke...Full name: Matthew Landry Jones.

Date	Opponent	GP	GS	Att	Cmp	Pct	Yds	Yds/Att	TD	Int	Lg	Sk	Lst	Rt
9/10	at New England						IN	ACTIVE						
9/20	SAN FRANCISCO						IN	ACTIVE						
9/27	at St. Louis						IN	ACTIVE						
10/1	BALTIMORE						DIDI	NOT PLAY						
10/12	at San Diego						DIDI	NOT PLAY						
10/18	ARIZONA	1	0	12	8	75.0	168	14.0	2	0	88t	0	0	149.
10/25	at Kansas City	1	1	29	16	55.2	209	7.2	1	2	41	2	17	60.
11/1	CINCINNATI						DIDI	NOT PLAY						
11/8	OAKLAND	1	0	6	4	66.7	79	13.7	0	0	57	0	0	109.
11/15	CLEVELAND	1	1	4	3	75.0	23	5.8	0	0	10	0	0	88.
11/29	at Seattle	1	0	4	1	25.0	34	8.5	0	2	34	0	0	22.
12/6	INDIANAPOLIS	1	0	0	0	0.0	0	0.0	0	0	0	0	0	0.
12/13	at Cincinnati	1	0	0	0	0.0	0	0.0	0	0	0	0	0	0.
12/20	DENVER						DIDI	NOT PLAY						
12/27	at Baltimore						DIDI	NOT PLAY						
1/3	at Cleveland						DIDI	NOT PLAY						
SEASO	IN TOTALS	6	2	55	32	58.2	513	9.3	3	4	88t	2	17	77.
POSTS	SEASON													
1/9	at Cincinnati	1	0	5	2	40.0	11	2.2	0	1	7	1	11	8.
1/17	at Denver						ו חוח	NOT PLAY						
	IN TOTALS	1	0	5	2	40.0	11	2.2	0	1	7	1	11	8.
SEASO						40.0			0	1	7	1	11	8.
SEASO	IN TOTALS I es' 2014 game-e					40.0			0	1	7	1	11	8.
SEASO JON						40.0 Pct			O TD	1 Int	7 Lg	1 Sk	11 Lst	
JON Date	I ES' 2014 GAME-E	BY-GAI	ME STA	TISTICS			11 Yds	2.2	•					
JON Date 2014	(ES' 2014 GAME-E Opponent	BY-GAI	ME STA	TISTICS			11 Yds	2.2 Yds/Att	•					8.: Rt 0.:
JON Date 2014:	LES' 2014 GAME-E Opponent SEASON IN TOTALS	B Y-GAI GP	ME STA	TISTICS Att	Стр	Pct	11 Yds	2.2 Yds/Att ACTIVE	TD	Int	Lg	Sk	Lst	Rt
JON Date 2014: SEASO	Opponent SEASON TOTALS SEASON	B Y-GAI GP	ME STA	TISTICS Att	Стр	Pct	Yds IN.	2.2 Yds/Att ACTIVE 0.0	TD	Int	Lg	Sk	Lst	Rt
JON Date 2014: SEASO POSTS 1/3	LES' 2014 GAME-E Opponent SEASON IN TOTALS	B Y-GAI GP	ME STA	TISTICS Att	Стр	Pct	Yds IN.	2.2 Yds/Att ACTIVE	TD	Int	Lg	Sk	Lst	Rt O.
JON Date 2014: SEASO POSTS 1/3 POSTS	Opponent SEASON IN TOTALS BALTIMORE EASON TOTALS	GP O	GS O	Att 0	Cmp 0	Pct 0.0	Yds IN.	Yds/Att ACTIVE 0.0	TD O	Int O	Lg O	Sk O	Lst O	Rt
JON Date 2014: SEASO POSTS 1/3 POSTS	Opponent SEASON IN TOTALS BEASON BALTIMORE	GP O	GS O	Att 0	Cmp 0	Pct 0.0	Yds IN.	Yds/Att ACTIVE 0.0	TD O	Int O	Lg O	Sk O	Lst O	Ri O.
JON Date 2014: SEASO POSTS 1/3 POSTS	Opponent SEASON IN TOTALS BALTIMORE EASON TOTALS	GP O	GS O	Att 0	Cmp 0	Pct 0.0	Yds IN.	Yds/Att ACTIVE 0.0	TD O	Int O	Lg O	Sk O	Lst O	O.
JON Date 2014: SEASO POSTS 1/3 POSTS JON Date	Opponent SEASON IN TOTALS SEASON BALTIMORE EASON TOTALS	GP O O	GS O O O ME STA	Att O O TISTIGS	Cmp 0	Pct 0.0	Yds IN. 0 IN. 7 Yds	Yds/Att ACTIVE 0.0 ACTIVE 0.0	TD 0	Int 0	Lg O	Sk 0	Lst O	O.
JON Date 2014: SEASO POSTS 1/3 POSTS JON Date 2013:	Opponent SEASON IN TOTALS SEASON BALTIMORE EASON TOTALS (ES' 2013 GAME-E Opponent	GP O O	GS O O O ME STA	Att O O TISTIGS	Cmp 0	Pct 0.0	Yds IN. 0 IN. 7 Yds	Yds/Att ACTIVE 0.0 ACTIVE 0.0 Yds/Att	TD 0	Int 0	Lg O	Sk 0	Lst O	0. 0. Rt
JON Date 2014: SEASO POSTS 1/3 POSTS JON Date 2013: SEASO	Opponent SEASON IN TOTALS SEASON BALTIMORE EASON TOTALS Opponent SEASON IN TOTALS	GP O BY-GAI GP O	GS O O MESTA	Att O O TISTICS Att	Cmp 0 0	0.0 0.0 Pct	Yds IN. 0	Yds/Att ACTIVE 0.0 ACTIVE 0.0 Yds/Att	TD 0	Int O O	Lg 0 0	Sk 0 0	Lst 0 0	0. 0. Rt
JON Date 2014: SEASO POSTS 1/3 POSTS JON Date 2013: SEASO	Opponent SEASON IN TOTALS SEASON BALTIMORE EASON TOTALS 1.55' 2013 GAME-1 Opponent SEASON IN TOTALS 1.55' CAREER TOT	GP O BY-GAI GP O	GS O O MESTA	Att O O TISTICS Att	Cmp 0 0	0.0 0.0 Pct	Yds IN. 0	Yds/Att ACTIVE 0.0 ACTIVE 0.0 Yds/Att	TD 0	Int O O	Lg 0 0	Sk 0 0	Lst 0 0	0. 0. Rt
JON Date 2014: SEASO POSTS 1/3 POSTS JON Date 2013: SEASO JON REGU	Opponent SEASON IN TOTALS SEASON BALTIMORE EASON TOTALS 155' 2013 GAME-T Opponent SEASON IN TOTALS LES' CAREER TOT LAR SEASON	GP O O GP O ALS	GS 0 O ME STA GS O	Att O TISTICS Att O TISTICS Att	Cmp 0 0 Cmp	0.0 0.0 Pct	Yds IN. O IN. O Yds IN.	Yds/Att ACTIVE 0.0 ACTIVE 0.0 Yds/Att ACTIVE 0.0	TD 0	Int O Int O	Lg 0 0 Lg	Sk 0	Lst 0 Lst 0	0 0 0 Rt 0 0 0
JON Date 2014: SEASO POSTS 1/3 POSTS JON Date JON REGU Date	Opponent SEASON IN TOTALS SEASON BALTIMORE EASON TOTALS OPPONENT SEASON UN TOTALS OPPONENT SEASON IN TOTALS LES' 2013 GAME-E OPPONENT SEASON IN TOTALS LES' GAREER TOT LAR SEASON OPPONENT	GP O BY-GAI GP O GP	GS O O GS GS	Att O TISTICS Att O Att	Cmp O Cmp Cmp	Pct 0.0 0.0 Pct 0.0 Pct	Yds IN. 0 IN. 0 Yds IN. 0 Yds IN.	Yds/Att ACTIVE 0.0 ACTIVE 0.0 Yds/Att ACTIVE 0.0 Yds/Att	TD O TD TD	Int 0 Int 0 Int	Lg 0 Lg Lg	Sk 0 Sk Sk	Lst 0 Lst 0 Lst	0.000
JON Date 2014: SEASO 1/3 POSTS JON Date 2013: SEASO JON REGU Date 2013:	Opponent SEASON IN TOTALS SEASON BALTIMORE EASON TOTALS IES' 2013 GAME-I Opponent SEASON IN TOTALS LES' CAREER TOT LAR SEASON Opponent Pittsburgh	GP O BY-GAI GP O GP O GP O	GS O O GS O O GS O O	O O TISTICS Att O O O O O O O O O O O O O O O O O O	Cmp Cmp Cmp Cmp	Pct 0.0 Pct 0.0 Pct 0.0	Yds IN. 0 IN. 0 Yds IN. 0 Yds IN. 0	Yds/Att ACTIVE 0.0 ACTIVE 0.0 Yds/Att ACTIVE 0.0 Yds/Att ACTIVE 0.0	TD 0 TD 0	Int 0 Int 0 Int 0	Lg 0 Lg 0	Sk 0 Sk 0	Lst 0	0. O. Rtt O. O.
JON Date 2014: SEASO POSTS 1/3 POSTS JON Date 2013: SEASO	Opponent SEASON IN TOTALS SEASON BALTIMORE EASON TOTALS OPPONENT SEASON UN TOTALS OPPONENT SEASON IN TOTALS LES' 2013 GAME-E OPPONENT SEASON IN TOTALS LES' GAREER TOT LAR SEASON OPPONENT	GP O BY-GAI GP O GP	GS O O GS GS	Att O TISTICS Att O Att	Cmp O Cmp Cmp	Pct 0.0 0.0 Pct 0.0 Pct	Yds IN. 0 IN. 0 Yds IN. 0 Yds IN.	Yds/Att ACTIVE 0.0 ACTIVE 0.0 Yds/Att ACTIVE 0.0 Yds/Att	TD O TD TD	Int 0 Int 0 Int	Lg 0 Lg Lg	Sk 0 Sk Sk	Lst 0 Lst 0 Lst	0. O. Rt. O. Rt.

Career Record as a Starter: 1-1 (.500): 1-1 (.500) in '15.

LANDRY JONES

JONES' CAREER TOTALS (Continued)

REGULAR-SEASON SINGLE-GAME HIGHS:

Attempts: 29, at Kansas City, 10/25/15; Completions: 16, at Kansas City, 10/25/15; Completion Percentage (Min. 15 Att.): 55.2, at Kansas City, 10/25/15; Passing Yards: 209, at Kansas City, 10/25/15; Yards/Attempt (Min. 10 Att.): 14.0, vs. Arizona, 10/18/15; Touchdowns: 2, vs. Arizona, 10/18/15; Interceptions: 2, twice, last at Seattle, 11/29/15; Long: 88t, vs. Arizona, 10/18/15; QB Rating: 149.3, vs. Arizona, 10/18/15; Rushing Attempts: 2, at Cincinnati, 12/13/15; Rushing Yards: N/A; Rushing Long: N/A; Rushing Touchdowns: N/A.

POSTSEASON

Date	Opponent	GP	GS	Att	Cmp	Pct	Yds	Yds/Att	TD	Int	Lg	Sk	Lst	Rtg
2014	Pittsburgh						INA	ACTIVE						
2015	Pittsburgh	1	0	5	2	40.0	11	2.2	0	1	7	1	11	8.3
NFL TO	ITALS	1	0	5	2	40.0	11	2.2	0	1	7	1	11	8.3

JONES' CAREER RUSHING TOTALS

REGU	LAR SEASON					
Year	Team	Att	Yds	Avg	Lg	TD
2013	Pittsburgh	0	0	0.0	0	0
2014	Pittsburgh	0	0	0.0	0	0
2015	Pittsburgh	5	-5	-1.0	-1	0
NFLTO	ITALS	5	-5	-1.0	-1	0

POSTS	EASON					
Year	Team	Att	Yds	Avg	Lg	TD
2014	Pittsburgh		INAC	TIVE		
2015	Pittsburgh	0	0	0.0	0	0
NFL TO	ITALS	0	0	0.0	0	0



CAUSHAUD LYONS DE

HEIGHT 6-5 WEIGHT: 284 COLLEGE: Tusculum BORN: Jan. 3, 1993 BIRTHPLACE: Atlanta, Ga. HOW ACQUIRED: FA - '15 NFL EXPERIENCE: 1st year

(0-0/0-0): Signed to the Steelers' practice PRO squad on October 2, 2015...released by the

Steelers on September 30, 2015...claimed by the Steelers off waivers (from Tampa Bay) on September 6, 2015...released by the Buccaneers on September 5, 2015...originally signed with the Buccaneers as an undrafted rookie free agent on May 4, 2015.

2015

(0-0/0-0): Was inactive Weeks 1-3 before being released on September 30...signed

to the Steelers' practice squad on October 2, where he remained for the rest of the 2015 season.

COLLEGE

Saw action in 41 games with 32 starts over four years at Tusculum (2011-14)... totaled 181 tackles, 28.0 TFLs, 13.0 sacks, four pass breakups, two forced fumbles, two fumble recoveries and one interception...in 2014, was named first-team All-South Atlantic Conference, first-team DII All-American by College Football USA and second-team All-American by D2football.com...also in 2014, set singleseason career highs in tackles (89), TFLs (19.0, the most ever by a defensive lineman in a single season in school history) and sacks (9.0)...majored in sport management with a minor in coaching.

<u>PERSONAL</u>

Attended Woodland High School (Stockbridge, Ga.)...son of Calvin

Turner, Jr. and Shikeisha Lyons...Full name: Caushaud Siquesse Lyons.

LYOI	VS' 2015 GAME-B'	Y-GAME	STATISTIC	S									
Date	Opponent	GP	GS	T	AT	TOT	Sacks	Yds	Int/Yds	PD	FF	FR	
9/10	at New England						INACTIVE						
9/20	SAN FRANCISCO												
9/27	at St. Louis	INACTIVE											
10/2 -	0/2 – SEASON					PR	ACTICE SQL	JAD					
SEASO	EASON TOTALS 0			0	0	0	0.0	0.0	0/0	0	0	0	



COLE MANHART G

HEIGHT: 6-4 WEIGHT: 298 COLLEGE: Nebraska-Kearney BORN: Sept. 25, 1992 BIRTHPLACE: Highlands Rach, Colo. HOW ACQUIRED: FA - '16 NFL EXPERIENCE: 1st year

(0-0/0-0): Signed with the Steelers on February 9, 2016...added to the Oakland Raiders' practice squad on December 28, 2015...released by the New Orleans Saints on September 1, 2015...signed with the Saints on July 27, 2015...released by the Philadelphia Eagles on June 29, 2015...originally signed with the Eagles as an undrafted rookie free agent on May 2, 2015.

2015 (0-0) (OAK): Spent one week on the Raiders'

practice squad.

COLLEGE Started 33 games at LT at Nebraska-Kearney (2010-14)...the team captain

earned AFCA All-America honors in back-to-back seasons, 2013-14...was also a three-time All-MIAA selection and a three-time academic honor roll recipient [2012-14]...majored in criminal justice.

PERSONAL Attended ThunderRidge High School (Highlands Ranch, Colo.)...as a senior, was named Class 5A honorable mention all-state...was also named first-team All-Southern League as an offensive and defensive linemen...helped the Grizzlies win

two league titles...also lettered in lacrosse and wrestling.



RICARDO MATHEWS DE

HEIGHT: 6-3 WEIGHT: 300 COLLEGE: Cincinnati BORN: July 30, 1987 BIRTHPLACE: Jacksonville, Fla.
HOWACQUIRED: UFA – '16
(from San Diego)
NFLEXPERIENCE: 7th year

(80-15/4-0): Signed a one-year contract with the Steelers as an unrestricted free agent (from San Diego) on March 31, 2016...re-signed a one-year contract with the Chargers on March 10, 2015... signed with the Chargers on September 1, 2014... released by the Houston Texans on August 30, 2014... signed a one-year contract with the Texans as an unrestricted free agent (from Indianapolis) on April 15, 2014...added to the Colts' active roster from the Colts' practice squad on October 5, 2011...signed to the Colts' practice squad on September 5, 2011...released by the Colts on September 3, 2011...originally drafted by the Colts in the seventh round (238th overall) of the 2010 NFL Draft.

(16-7) (SD): Played in all 16 games for the third time in his career, making a single-season career-high with seven starts...totaled a single-season career-high with 22 tackles...added one sack on the season for a four-yard loss (10/12 vs. Pittsburgh).

[12-2] (SD): Saw action in 12 games with two starts...was inactive for four games (9/8 at Arizona, 9/14 vs. Seattle, 9/21 at Buffalo and 10/19 vs. Kansas City)...totaled single-season career-highs in sacks (1.5) and forced fumbles (2)...recorded one sack for a six-yard loss in his Chargers' debut (9/28 vs. Jacksonville)...his first career forced fumble came 10/5 vs. N.Y. Jets when he stripped RB Chris Johnson... his second career forced fumble came on a combined (DE Dwight Freeney) sack and strip of QB Colin Kaepernick that was recovered in the endzone by DT Corey Liuget for a touchdown.

[16-1/2-0] (IND): Played in all 16 regularseason games with one start...recorded a half-sack 12/22 at Kansas City...saw action in both postseason contests, where recorded five tackles.

[16-5/1-0] (IND): Saw action in all 16 regular-season games with five starts...also saw action in the lone postseason contest (AFC Wild Card Game 1/6 at Baltimore).

RICARDO MATHEWS

(12-0) (IND): Played in the final 12 games of the season after being added to the Colts' active roster from the Colts' practice squad on October 5...recorded his first career sack 10/30 at Tennessee.

(8-0/1-0) (IND): Saw action in eight games as a rookie during the regular season...inactive Weeks 1-4, 6, 11, 13-14.

COLLEGE Played in 49 career games at Cincinnati (2006-2009)...totaled 69 tackles,

15.0 TFLs and 5.5 sacks in his career...as a senior in

2009, totaled single-season career-highs in tackles (44), TFLs (12.5) and sacks (3.5)...was a member of the Bearcats' 2008 and 2009 Big East Conference Championship Teams...majored in criminal justice.

PERSONAL Attended Parker High School (Jacksonville, Fla.)...was a three-time first-

team all-conference selection in football...as a member of the track team, was a state finalist, and as a wrestler, he was a conference champion...son of Ricardo, Sr. and Jacquelyn Mathews...Full name: Ricardo Eugene Mathews, Jr.

Date	Opponent	GP	GS	T	ΑT	TOT	Sacks	Yds	Int/Yds	PD	FF	FI
9/13	DETROIT	1	0	0	0	0	0.0	0.0	0/0	0	0	(
9/20	at Cincinnati	1	0	1	0	1	0.0	0.0	0/0	0	0	- 1
9/27	at Minnesota	1	0	0	0	0	0.0	0.0	0/0	0	0	- (
10/4	CLEVELAND	1	1	1	0	1	0.0	0.0	0/0	0	0	- 1
10/12	PITTSBURGH	1	0	1	1	2	1.0	4.0	0/0	0	0	(
10/18	at Green Bay	1	0	0	0	0	0.0	0.0	0/0	0	0	
10/25	OAKLAND	1	1	3	0	3	0.0	0.0	0/0	0	0	- 1
11/1	at Baltimore	1	0	0	3	3	0.0	0.0	0/0	0	0	- 1
11/9	CHICAGO	1	1	0	0	0	0.0	0.0	0/0	0	0	- (
11/22	KANSAS CITY	1	0	0	0	0	0.0	0.0	0/0	0	0	- (
11/29	at Jacksonville	1	0	1	1	2	0.0	0.0	0/0	0	0	- (
12/6	DENVER	1	0	3	0	3	0.0	0.0	0/0	0	0	- (
12/13	at Kansas City	1	1	2	1	3	0.0	0.0	0/0	0	0	- (
12/20	MIAMI	1	1	1	1	2	0.0	0.0	0/0	0	0	- (
12/24	at Oakland	1	1	1	1	2	0.0	0.0	0/0	0	0	1
1/3	at Denver	1	1	0	0	0	0.0	0.0	0/0	0	0	
SEASOI	N TOTALS	16	7	14	8	22	1.0	4.0	0/0	0	0	1

ate	Opponent	GP	GS	T	AT	TOT	Sacks	Yds	Int/Yds	PD	FF	FR
9/8	at Arizona						INACTIVE					
9/14	SEATTLE						INACTIVE					
9/21	at Buffalo						INACTIVE					
9/28	JACKSONVILLE	1	0	1	1	2	1.0	6.0	0/0	0	0	0
10/5	N.Y. JETS	1	0	2	0	2	0.0	0.0	0/0	0	1	0
10/12	at Oakland	1	0	0	0	0	0.0	0.0	0/0	0	0	0
10/19	KANSAS CITY						INACTIVE					
10/23	at Denver	1	0	3	0	3	0.0	0.0	0/0	0	0	0
11/2	at Miami	1	1	2	0	0	0.0	0.0	0/0	0	0	0
11/16	OAKLAND	1	0	2	1	0	0.0	0.0	0/0	0	0	0
11/23	ST. LOUIS	1	0	2	0	2	0.0	0.0	0/0	0	0	0
11/30	at Baltimore	1	0	1	0	1	0.0	0.0	0/0	0	0	0
12/7	NEW ENGLAND	1	0	2	0	2	0.0	0.0	0/0	0	0	0
12/14	DENVER	1	1	0	1	1	0.0	0.0	0/0	0	0	0
12/20	at San Francisco	1	0	0	2	2	0.5	10.0	0/0	0	1	0
12/28	at Kansas City	1	0	0	1	1	0.0	0.0	0/0	0	0	0
SEASO	N TOTALS	12	2	15	6	21	1.5	16	0/0	0	2	0

IVIA	MEWS' 2013 GA	ME-BY-	GAME STA	TISTICS								
Date	Opponent	GP	GS	T	AT	TOT	Sacks	Yds	Int/Yds	PD	FF	FR
9/8	OAKLAND	1	0	0	2	2	0.0	0.0	0/0	0	0	0
9/15	MIAMI	1	0	0	0	0	0.0	0.0	0/0	0	0	0
9/22	at San Francisco	1	0	0	0	0	0.0	0.0	0/0	0	0	0
9/29	at Jacksonville	1	0	1	0	1	0.0	0.0	0/0	1	0	0

RICARDO MATHEWS

Date	Opponent	GP	GS	Т	AT	TOT	Sacks	Yds	Int/Yds	PD	FF	FR
	SEATTLE	1	0	0	1	1	0.0	0.0	0/0	0	0	
10/14	at San Diego	1	0	1	1	2	0.0	0.0	0/0	0	0	- 1
10/20	DENVER	1	0	0	0	0	0.0	0.0	0/0	0	0	
	at Houston	1	0	2	0	2	0.0	0.0	0/0	0	0	- 1
	ST. LOUIS	1	0	1	0	1	0.0	0.0	0/0	0	0	- 1
	at Tennessee	1	0	0	1	1	0.0	0.0	0/0	0	0	- 1
	at Arizona	1	0	1	0	1	0.0	0.0	0/0	0	0	
	TENNESSEE at Cincinnati	1	0	1	0	1	0.0	0.0	0/0 0/0	0	0	1
	HOUSTON	1	0	2	0	2	0.0	0.0	0/0	0	0	
	at Kansas City	1	0	1	1	2	0.5	4.0	0/0	0	0	Ì
	JACKSONVILLE	1	1	0	1	1	0.0	0.0	0/0	0	0	(
SEASON	TOTALS	16	1	11	7	18	0.5	4.0	0/0	1	0	(
POSTSE	ASON											
	KANSAS CITY	1	0	1	1	2	0.0	0.0	0/0	0	0	(
1/11	at New England	1	0	0	3	3	0.0	0.0	0/0	0	0	(
	SON TOTALS	1	0	1	4	5	0.0	0.0	0/0	0	0	(
МАТ	HEWS' 2012 GA	MF_RV_	CAME STA	TISTICS								
		GP	GS	T	AT	TOT	Sacks	Yds	Int/Yds	PD	FF	FI
	Opponent at Chicago	1	0	0	0	0	0.0	0.0	0/0	0	0	FI.
	MINNESOTA	1	0	0	0	0	0.0	0.0	0/0	0	0	(
	JACKSONVILLE	1	0	1	0	1	0.0	0.0	0/0	0	0	
10/7	GREEN BAY	1	0	0	0	0	0.0	0.0	0/0	0	0	(
10/14	at N.Y. Jets	1	0	0	2	2	0.0	0.0	0/0	0	0	- 1
10/21	CLEVELAND	1	1	0	1	1	0.0	0.0	0/0	0	0	(
10/28	at Tennessee	1	0	0	0	0	0.0	0.0	0/0	0	0	(
11/4	MIAMI	1	0	1	0	1	0.0	0.0	0/0	0	0	(
	at Jacksonville	1	0	1	0	1	0.0	0.0	0/0	0	0	(
	at New England	1	0	0	1	1	0.0	0.0	0/0	0	0	(
	BUFFALO	1	0	0	1	1	0.0	0.0	0/0	0	0	(
	at Detroit	1	1	2	1	3	0.0	0.0	0/0	0	0	- (
	TENNESSEE	1	1	0	0	0	0.0	0.0	0/0	0	0	
	at Houston	1	1 0	0	0	0 1	0.0	0.0	0/0	0	0	(
	at Kansas City HOUSTON	1	1	1	0	1	0.0	0.0	0/0 0/0	1	0	(
SEASON		16	5	7	6	13	0.0	0.0	0/0	1	0	(
			•				0.0	0.0	0,0	-		
POSTSE 1/6	at Baltimore	1	0	0	0	0	0.0	0.0	0/0	1	0	(
	SON TOTALS	1	0	0	0	0	0.0	0.0	0/0	1	0	0
МАТЕ	HEWS' 2011 GA	MF-RV-I	CAME STA	POLITRIT								
	Opponent	GP	GS	T	AT	TOT	Sacks	Yds	Int/Yds	PD	FF	FF
	at Houston	· ·		•			RACTICE SO		iiio ius		- ''	
	CLEVELAND					PF	RACTICE SQ	JAD				
9/25	PITTSBURGH					PF	RACTICE SQI	JAD				
10/3	at Tampa Bay					PF	RACTICE SQ	JAD				
10/9	KANSAS CITY	1	0	0	2	2	0.0	0.0	0/0	2	0	(
10/16	at Cincinnati	1	0	1	0	1	0.0	0.0	0/0	0	0	(
	at New Orleans	1	0	1	1	2	0.0	0.0	0/0	0	0	- (
	at Tennessee	1	0	3	0	3	1.0	9.0	0/0	0	0	- 1
	ATLANTA	1	0	1	1	2	0.0	0.0	0/0	0	0	- 1
	JACKSONVILLE	1	0	0	1	1	0.0	0.0	0/0	0	0	-
	CAROLINA	1	0	0	1	1	0.0	0.0	0/0	0	0	
	at New England	1	0	0	1	1	0.0	0.0	0/0	0	0	
	at Baltimore	1	0	0	0	0	0.0	0.0	0/0	0	0	
	TENNESSEE HOUSTON	1	0	0 1	0	0 1	0.0	0.0	0/0 0/0	0	0	(
	at Jacksonville	1	0	4	1	5	0.0	0.0	0/0	0	0	
	at Jackjoiiville	_	U	11	_	J	0.0	0.0	0/0	U	U	,

RICARDO MATHEWS

MA	THEWS' 2010 G/	AME-BY-	GAME STA	ATISTICS								
Date	Opponent	GP	GS	T	AT	тот	Sacks	Yds	Int/Yds	PD	FF	FR
9/12	at Houston						INACTIVE					
9/19	N.Y. GIANTS						INACTIVE					
9/26	at Denver						INACTIVE					
10/3	at Jacksonville						INACTIVE					
10/10	KANSAS CITY	1	0	0	0	0	0.0	0.0	0/0	0	0	0
10/17	at Washington						INACTIVE					
11/1	HOUSTON	1	0	0	0	0	0.0	0.0	0/0	0	0	0
11/7	at Philadelphia	1	0	0	0	0	0.0	0.0	0/0	0	0	0
11/14	CINCINNATI	1	0	0	1	1	0.0	0.0	0/0	0	0	0
11/21	at New England						INACTIVE					
11/28	SAN DIEGO	1	0	0	0	0	0.0	0.0	0/0	0	0	0
12/5	DALLAS						INACTIVE					
12/9	at Tennessee						INACTIVE					
12/19	JACKSONVILLE	1	0	0	0	0	0.0	0.0	0/0	0	0	0
12/26	at Oakland	1	0	0	0	0	0.0	0.0	0/0	0	0	0
1/2	TENNESSEE	1	0	0	0	0	0.0	0.0	0/0	0	0	0
SEASO	N TOTALS	8	0	0	1	1	0.0	0.0	0/0	0	0	0
POSTS	SEASON											
1/8	N.Y. JETS	1	0	0	1	1	0.0	0.0	0/0	0	0	0
POSTS	EASON TOTALS	1	0	0	1	1	0.0	0.0	0/0	0	0	0
MAT	THEWS' CAREER	RTOTALS	S									
REGU	LAR SEASON											
Year	Team	GP	GS	T	AT	TOT	Sacks	Yds	Int/Yds	PD	FF	FR
2010	Indianapolis	8	0	0	1	1	0.0	0.0	0/0	0	0	0
2011	Indianapolis	12	0	11	8	19	1.0	9.0	0/0	2	0	0
2012	Indianapolis	16	5	7	6	13	0.0	0.0	0/0	1	0	0
2013	Indianapolis	16	1	11	7	18	0.5	4.0	0/0	1	0	0

REGULAR-SEASON SINGLE-GAME HIGHS:

12

16

80

San Diego

2015 San Diego

2

7 14

15

15

58

Total Tackles: 5, at Jacksonville, 1/1/12; Solo Tackles: 4, at Jacksonville, 1/1/12; Sacks: 1.0, three times, last vs. Pittsburgh, 10/12/15; Sack Yards: 10.0, at San Francisco, 12/20/14; Passes Defensed: 2, vs. Kansas City, 10/9/11; Forced Fumbles: 1, twice, last at San Francisco, 12/20/14; Fumble Recoveries: N/A.

21

22

94

1.5

1.0

4.0

16.0

33.0

4.0

6

8

36

0/0

0/0

0/0

0

0

2

0

0

0


0

POSTSEASON

2014

NFL TOTALS

Year	Team	GP	GS	T	AT	TOT	Sacks	Yds	Int/Yds	PD	FF	FR
2010	Indianapolis	1	0	0	1	1	0.0	0.0	0/0	0	0	0
2012	Indianapolis	1	0	0	0	0	0.0	0.0	0/0	1	0	0
2013	Indianapolis	2	0	1	4	5	0.0	0.0	0/0	0	0	0
NFL TO	TALS	4	0	1	5	6	0.0	0.0	0/0	1	0	0



DANIEL MCCULLERS DT

HEIGHT: 6-7
WEIGHT: 352
COLLEGE: Tennessee
BORN: Aug. 11, 1992

BIRTHPLACE: Raleigh, N.C. HOWACQUIRED: D6b - '14 (#215) NFLEXPERIENCE: 3rd year

PRO (21-0/3-0): Drafted by the Steelers with the team's second of two sixth round selections (215th overall) of the 2014 NFL Draft.

[12-0/2-0]: Appeared in a career-high 12 regular-season games...played in both post-season contests...inactive due to a knee injury 9/27 at St. Louis and 10/1 vs. Baltimore...dressed but did not play 11/29 at Seattle...inactive 10/12 at San Diego.

12/13 at Cincinnati: Recorded the first half-sack of his career that he split with LB Vince Williams.

(9-0/1-0): Saw action in nine games during the regular season, and he made his post-season debut vs. Baltimore in the AFC Wild Card Game... inactive Weeks 1-6 and 9.

COLLEGE Started 19-of-24 games at Tennessee [2012-13], recording 72 tackles, 10.0

TFLs, 1.5 sacks, six quarterback pressures, one fumble

recovery, one forced fumble, two pass breakups and two blocked kicks...also attended Georgia Military College, starting 14-of-18 games (2010-11), where he recorded 64 tackles, 16.0 TFLs, 5.0 sacks and one forced fumble...while at Tennessee, received All-SEC third-team honors from The NFL Draft Report in 2013... in his final season at Georgia Military College in 2011, he received a four-star rating from *Rivals.com*, as that recruiting service regarded him as the best defensive tackle and sixth-best overall junior college player in the country...majored in arts & sciences.

PERSONAL Attended Southeast Raleigh High School (Garner, N.C.)...was a three-

time all-conference selection that helped lead his team to a 10-3 record as a senior in 2009...also earned second team all-state honors as a senior after recording 29 tackles and 5.0 sacks...posted a strong junior campaign in 2008 with 55 tackles and 4.0 sacks...son of Donnie McCullers...Full name: Daniel Ray McCullers-Sanders.

MCC	CULLERS' 2015	GAME-B	Y-GAME S	TATISTIC	S							
Date	Opponent	GP	GS	T	ΑT	TOT	Sacks	Yds	Int/Yds	PD	FF	F
9/10	at New England	1	0	1	0	1	0.0	0.0	0/0	0	0	-
9/20	SAN FRANCISCO	1	0	0	1	1	0.0	0.0	0/0	0	0	
9/27	at St. Louis						INACTIVE					
10/1	BALTIMORE						INACTIVE					
10/12	at San Diego						INACTIVE					
10/18	ARIZONA	1	0	0	0	0	0.0	0.0	0/0	0	0	- 1
10/25	at Kansas City	1	0	0	1	1	0.0	0.0	0/0	0	0	- (
11/1	CINCINNATI	1	0	2	0	2	0.0	0.0	0/0	0	0	- 1
11/8	OAKLAND	1	0	0	0	0	0.0	0.0	0/0	0	0	- (
11/15	CLEVELAND	1	0	0	1	1	0.0	0.0	0/0	0	0	(
11/29	at Seattle					[DID NOT PLA	Y				
12/6	INDIANAPOLIS	1	0	0	0	0	0.0	0.0	0/0	0	0	- 1
12/13	at Cincinnati	1	0	1	1	2	0.5	3.0	0/0	0	0	(
12/20	DENVER	1	0	0	0	0	0.0	0.0	0/0	0	0	- (
12/27	at Baltimore	1	0	0	0	0	0.0	0.0	0/0	0	0	(
1/3	at Cleveland	1	0	0	0	0	0.0	0.0	0/0	0	0	(
SEASO	N TOTALS	12	0	4	4	8	0.5	3.0	0/0	0	0	(
POSTS	EASON											
1/9	at Cincinnati	1	0	0	0	0	0.0	0.0	0/0	0	0	- (
1/17	at Denver	1	0	0	0	0	0.0	0.0	0/0	0	0	- 1
POSTSE	EASON TOTALS	2	0	0	0	0	0.0	0.0	0/0	0	0	(

DANIEL MCCULLERS

Date	Opponent	GP	GS	T	AT	TOT	Sacks	Yds	Int/Yds	PD	FF	FR
9/7	CLEVELAND						INACTIVE					
9/11	at Baltimore						INACTIVE					
9/21	at Carolina						INACTIVE					
9/28	TAMPA BAY						INACTIVE					
10/5	at Jacksonville						INACTIVE					
10/12	at Cleveland						INACTIVE					
10/20	HOUSTON	1	0	0	0	0	0.0	0.0	0/0	0	0	C
10/26	INDIANAPOLIS	1	0	1	0	1	0.0	0.0	0/0	0	0	C
11/2	BALTIMORE						INACTIVE					
11/9	at N.Y. Jets	1	0	0	0	0	0.0	0.0	0/0	0	0	0
11/17	at Tennessee	1	0	0	0	0	0.0	0.0	0/0	0	0	0
11/30	NEW ORLEANS	1	0	0	0	0	0.0	0.0	0/0	0	0	0
12/7	at Cincinnati	1	0	0	0	0	0.0	0.0	0/0	0	0	0
12/14	at Atlanta	1	0	0	0	0	0.0	0.0	0/0	0	0	0
12/21	KANSAS CITY	1	0	0	0	0	0.0	0.0	0/0	0	0	0
12/28	CINCINNATI	1	0	0	1	1	0.0	0.0	0/0	0	0	0
SEASOI	N TOTALS	9	0	1	1	2	0.0	0.0	0/0	0	0	C
POSTS	EASON											
1/3	BALTIMORE	1	0	0	1	1	0.0	0.0	0/0	0	0	0
POSTSE	ASON TOTALS	1	0	0	1	1	0.0	0.0	0/0	0	0	0
Mcf	CULLERS' CARI	ED TOT	u e									
	AR SEASON	LER TUT	ALO									
Year	Team	GP	GS	T	AT	TOT	Sacks	Yds	Int/Yds	PD	FF	FF
2014	Pittsburgh	9	0	1	1	2	0.0	0.0	0/0	0	0	C
2015	Pittsburgh	12	0	4	4	8	0.5	3.0	0/0	0	0	C
NFL TO	TALS	21	0	5	5	10	0.5	3.0	0/0	0	0	(
	E460N											
POSTS	EASUN											



1

2

0

0

0

0

n

1

0

1

0

BRIAN MIHALIK OT

0.0

0.0

0.0

HEIGHT: 6-9
WEIGHT: 302
COLLEGE: Boston College
BORN: Sept. 21, 1992

0.0

0.0

0.0

BIRTHPLACE: Avon Lake, Ohio HOWACQUIRED: FA – '16 NFLEXPERIENCE: 1st Year

0

0

0

0

0

0

0

PRO (0-0/0-0): Signed a Reserve/Future Contract with the Steelers on January 20, 2016...

released from the Philadelphia Eagles' practice squad on September 16, 2015...added to the Eagles' practice squad on September 6, 2015...released by the Eagles on September 5, 2015...originally drafted by the Eagles in the seventh round (237th overall) of the 2015 NFL Draft.

2015

2014

2015

NFL TOTALS

Pittsburgh

Pittsburgh

(0-0) (PHI): Spent time on the Eagles' practice squad.

COLLEGE Appeared in 44 games for Boston College [2011-14], finishing his career with 86

0/0

0/0

0/0

tackles, 16.0 TFLs, 8.5 sacks, three forced fumbles, one interception and eight passes defensed...started all 13 games as a senior in 2014 and set a career-high in tackles [31] and a career-high in sacks (4.5), which led the team...majored in marketing in the Carroll School of Management.

PERSONAL

Attended Avon Lake High School (Avon Lake, Ohio), seeing action on the

BRIAN MIHALIK

defensive line and at tight end...registered 13.0 sacks as a senior in 2010 and scored two defensive touchdowns, returning an interception and a fumble for a score...earned All-Ohio Division II second-team honors and All-Northeast District first-team honors, while also collecting all-county and All-Southwestern Conference

first-team accolades as a senior...played in the 66th Annual Ohio North-South Classic in Ohio Stadium...son of John and Michelle Mihalik...his dad played fullback at Boston College and Michelle played volleyball at Edinboro University...Full name: Brian Jeffrey Mihalik.



MIKE MITCHELL **s**

HEIGHT: 6-1 WEIGHT: 221 COLLEGE: Ohio BORN: June 10, 1987

BIRTHPLACE: Fort Thomas, Ky HOW ACQUIRED: UFA - '14 (from Carolina) NFL EXPERIENCE: 8th year

(108-55/4-4): Signed a five-year contract PRO with the Steelers as an unrestricted free agent (from Carolina) on March 12, 2014...signed a one-year contract with the Panthers as an unrestricted free agent (from Oakland) on March 21, 2013...originally selected by the Raiders in the second round (47th overall) of the 2009 NFL Draft.

(16-16/2-2) (PIT): Made all 16 regular-2015 season starts for the second consecutive year...entering the 2016 season, he has started 46 straight games, the fifth-longest active games started streak in the NFL for safeties...also started both playoff games...led the defense with three interceptions... totaled a career-high 80 tackles, to go along with two forced fumbles and two fumble recoveries...added a career-best nine pass breakups.

9/10 at New England: Forced a fumble in the second half.

10/18 vs. Arizona: Picked off his first pass as a Steeler late in the fourth quarter in the end zone...also recovered his first fumble as a Steeler.

11/1 vs. Cincinnati: Played in his 100th career game... picked off QB Andy Dalton in the fourth quarter...left the game in the fourth quarter to go through the NFL Concussion Protocol and did not return.

11/8 vs. Oakland: Forced the seventh fumble of his career...matched a single-season career high in forced fumbles (2013-14).

11/15 vs. Cleveland: Picked off QB Johnny Manziel in the fourth quarter...marked his ninth career interception.

11/29 at Seattle: Led the team with a season-best eight tackles.

12/20 vs. Denver: Recovered a fumble that was forced by Will Allen...marked his second fumble recovery of the season, tuing a single-season career-high...marked his fifth career fumble recovery on defense.

(16-16/1-1) (PIT): Started all 16 games in the 2014 regular season and the lone postseason contest...tied a career-high with two forced fumbles on the season...finished second on the team with 70 tackles.

10/12 at Cleveland: Forced a fumble in the fourth quarter that was recovered by CB Cortez Allen.

10/20 vs. Houston: Forced a fumble that was recovered by S Troy Polamalu.

(15-14/1-1) (CAR): Played in 15 regularseason games with 14 starts...was inactive for the season-opener 9/8 vs. Seattle due to a calf injury...started the team's lone postseason contest... set single-season career-highs in sacks (3.5), interceptions [4] and forced fumbles (2) during the regular season...tied for the team lead in both interceptions and forced fumbles.

10/6 at Arizona: Finished with six tackles and one interception.

10/13 at Minnesota: Intercepted a career-high two passes, returning them for a total of 62 yards...both interceptions resulted in Panthers' touchdowns...also added one sack and seven tackles.

10/20 vs. St. Louis: Set a season-high with eight tackles...registered a sack for the second consecutive

MIKE MITCHELL

game...set a single-game high with two forced fumbles... the first forced fumble led to K Graham Gano's field goal...his second forced fumble came when Mitchell sacked and stripped QB Kellen Clemens.

11/10 at San Francisco: Registered a half-sack for a four-yard loss.

12/1 vs. Tampa Bay: Intercepted a pass, which led to a Panthers' touchdown.

12/29 at Atlanta: Recorded one sack for an eight-yard loss

NFC Divisional Playoff 1/12 vs. San Francisco: Started at FS in his postseason debut...finished with five tackles and one pass breakup.

[16-2] (OAK): Played in all 16 games with two starts...finished with 47 tackles and one sack...added nine special teams tackles (two, 9/10 vs. San Diego, 10/21 vs. Jacksonville and 11/25 at Cincinnati, and one, 11/4 vs. Tampa Bay, 11/18 vs. New Orleans and 12/2 vs. Cleveland).

11/18 at New Orleans: Made his first start of the season at SS...set a single-game career-high with 13 tackles.

12/6 vs. Denver: Registered one sack for a six-yard loss to go along with seven tackles.

12/30 at San Diego: Started at SS...finished with seven tackles.

[13-4] (OAK): Played in 13 games and made four starts...missed Weeks 1-3 due to a knee injury...recorded 31 tackles, one sack and one interception...added five special teams tackles (three, 10/9 at Houston, and one, 11/20 at Minnesota and 12/11 at Green Bau).

10/2 vs. New England: Registered his first sack of the season in his first appearance of the season.

10/23 vs. Kansas City: Set a season-high with five tackles.

12/11 at Green Bay: Registered one interception.

three starts...recorded 51 tackles, one interception and one forced fumble...set a career-high with two fumble recoveries...added five special teams tackles (one, 10/10 vs. San Diego, 10/17 at San Francisco, 10/24 at Denver, 12/5 at San Diego and 12/19 vs. Denver).

(16-3) (OAK): Played in all 16 games with

9/26 at Arizona: Made his first career start.

10/10 vs. San Diego: Registered three tackles, one pass breakup and one fumble recovery.

10/24 at Denver: Started at S...registered five tackles, one pass defensed and forced his first career fumble, which resulted in a rushing touchdown by RB Darren McFadden.

12/12 at Jacksonville: Registered his first career interception...the ensuing drive resulted in a Raiders' touchdown.

12/26 vs. Indianapolis: Started at S...finished with six tackles and one fumble recovery...his fumble recovery resulted in a field goal.

[16-0] (OAK): Appeared in all 16 games as a rookie...finished the season with 16 tackles, 1.5 sacks and one fumble recovery...also contributed three special teams tackles (one, 9/14 vs. San Diego, 11/1 at San Diego and 12/20 at Denver).

9/14 vs. San Diego: Made his NFL debut.

9/20 at Kanas City: Recovered his first career fumble on special teams.

9/27 vs Denver: Set a season-high with three tackles, and he recovered his first career fumble on defense.

12/13 vs. Washington: Recorded his first career sack, resulting in a 13-yard loss.

COLLEGE

Played in 45 games and made 30 starts in four seasons at 0hio (2005-08)... totaled 213 tackles, 14.5 TFLs, 3.0 sacks, seven interceptions, 20 pass breakups and five forced fumbles...finished his career tied for eighth in school history with 140 interception return yards...recorded single-season career highs in interceptions (3) and forced fumbles (2) in 2008...set a single-season career-high with 5.0 TFLs in 2006, during a season where 0hio won the Mid-American Conference East Division title and advanced to its

first bowl game since 1968...majored in political science.

PERSONAL

Graduate of Highlands High School (Fort Thomas, Ky.)...recorded 87 tack-

les, three forced fumbles and two fumble recoveries as a senior...earned honorable mention all-state honors following his senior season and led his team to the 2004 state championship...son of Marchelle and Maurice Mitchell...Full name: Michael Bryant Mitchell.

MIKE MITCHELL -

Date	Opponent	GP	GS	T	AT	TOT	Sacks	Yds	Int/Yds	PD	FF	FR
9/10	at New England	1	1	3	1	4	0.0	0.0	0/0	0	1	0
9/20	SAN FRANCISCO	1	1	4	1	5	0.0	0.0	0/0	1	0	C
9/27	at St. Louis	1	1	4	1	5	0.0	0.0	0/0	0	0	0
10/1	BALTIMORE	1	1	3	2	5	0.0	0.0	0/0	1	0	C
10/12	at San Diego	1	1	7	0	7	0.0	0.0	0/0	0	0	0
10/18	ARIZONA	1	1	2	0	2	0.0	0.0	1/0	1	0	1
10/25	at Kansas City	1	1	6	0	6	0.0	0.0	0/0	0	0	0
11/1	CINCINNATI	1	1	3	2	5	0.0	0.0	1/7	2	0	C
11/8	OAKLAND	1	1	2	2	4	0.0	0.0	0/0	0	1	0
11/15	CLEVELAND	1	1	5	0	5	0.0	0.0	1/9	2	0	0
11/29	at Seattle	1	1	6	2	8	0.0	0.0	0/0	0	0	0
12/6	INDIANAPOLIS	1	1	2	1	3	0.0	0.0	0/0	0	0	0
12/13	at Cincinnati	1	1	1	4	5	0.0	0.0	0/0	0	0	0
12/20	DENVER	1	1	5	1	6	0.0	0.0	0/0	1	0	1
12/27	at Baltimore	1	1	2	3	5	0.0	0.0	0/0	0	0	0
1/3	at Cleveland	1	1	3	2	5	0.0	0.0	0/0	1	0	0
SEASOI	N TOTALS	16	16	58	22	80	0.0	0.0	3/16	9	2	2
POSTS	EASON											
1/9	at Cincinnati	1	1	2	0	2	0.0	0.0	0/0	0	0	
1/17	at Denver	1	1	1	3	4	0.0	0.0	0/0	1	0	
	EASON TOTALS	2	2	3	3	6	0.0	0.0	0/0	1	0	0
. 00.0	LASSIT TOTALS	-		•		<u> </u>	0.0	0.0	0/0	_		
MIT	CHELL'S 2014 G	AME-B	Y-GAME S	TATISTIC	S							
Date	Opponent	GP	GS	T	AT	TOT	Sacks	Yds	Int/Yds	PD	FF	FR
9/7	CLEVELAND	1	1	4	2	6	0.0	0.0	0/0	0	0	0
9/11	at Baltimore	1	1	4	1	5	0.0	0.0	0/0	0	0	0
9/21	at Carolina	1	1	5	0	5	0.0	0.0	0/0	0	0	0
9/28	TAMPA BAY	1	1	5	0	5	0.0	0.0	0/0	0	0	0
10/5	at Jacksonville	1	1	4	0	4	0.0	0.0	0/0	0	0	0
10/12	at Cleveland	1	1	3	0	3	0.0	0.0	0/0	2	1	0
10/20	HOUSTON	1	1	6	0	6	0.0	0.0	0/0	0	1	0
10/26	INDIANAPOLIS	1	1	2	1	3	0.0	0.0	0/0	0	0	C
11/2	BALTIMORE	1	1	3	1	4	0.0	0.0	0/0	0	0	0
11/9	at N.Y. Jets	1	1	2	2	4	0.0	0.0	0/0	0	0	0
11/17	at Tennessee	1	1	2	3	5	0.0	0.0	0/0	0	0	0
11/30	NEW ORLEANS	1	1	4	2	6	0.0	0.0	0/0	0	0	0
12/7	at Cincinnati	1	1	3	1	4	0.0	0.0	0/0	1	0	0
12/14	at Atlanta	1	1	3	0	3	0.0	0.0	0/0	0	0	0
12/21	KANSAS CITY	1	1	2	0	2	0.0	0.0	0/0	0	0	0
12/28	CINCINNATI	1	1	3	2	5	0.0	0.0	0/0	0	0	0
	N TOTALS	16	16	55	15	70	0.0	0.0	0/0	3	2	0
DOCTO	FACON											
1/3	BALTIMORE	1	1	2	3	5	0.0	0.0	0/0	0	0	0
	EASON TOTALS	1	1	2	3	5	0.0	0.0	0/0	0	0	0
rusisi	EASUN IUIALS	1	-		3	3	0.0	0.0	0/0	U	U	U
MIT	CHELL'S 2013 G	AME-B	Y-GAME S	TATISTIC	S							
Date	Opponent	GP	GS	T	AT	TOT	Sacks	Yds	Int/Yds	PD	FF	FR
9/8	SEATTLE	UI.	03	•	Α.	101	INACTIVE	143	IIIO IUS			
9/15	at Buffalo	1	0	3	1	4	0.0	0.0	0/0	0	0	0
9/22	N.Y. GIANTS	1	1	2	0	2	0.0	0.0	0/0	0	0	0
10/6	at Arizona	1	1	3	3	6	0.0	0.0	1/0	1	0	0
10/13	at Minnesota	1	1	6	1	7	1.0	9.0	2/62	0	0	0
10/20	ST. LOUIS	1	1	8	0	8	1.0	8.0	0/0	0	2	
10/24	at Tampa Bay	1	1	5	2	7	0.0	0.0	0/0	0	0	(
	ATLANTA	1	1	3	1	4	0.0	0.0	0/0	0	0	(
			_	9	_	~	0.0	0.0	0, 0			,
11/3			1	2	2	4	0.5	4.0	n/n	n	n	١
11/3 11/10	at San Francisco	1	1	2 n	2	4	0.5	4.0 n n	0/0	0	0 n	(
11/3 11/10 11/18	at San Francisco NEW ENGLAND	1 1	1	0	1	1	0.0	0.0	0/0	0	0	(
11/3 11/10	at San Francisco	1										(((

MIKE MITCHELL

МЛ	CHELL'S 2013 G	AME-BY	Y-GAME S	TATISTICS	(Continu	ed)						
Date	Opponent	GP	GS	T	AT	TOT	Sacks	Yds	Int/Yds	PD	FF	FF
12/8	at New Orleans	1	1	6	0	6	0.0	0.0	0/0	1	0	(
12/15	N.Y. JETS	1	1	4	1	5	0.0	0.0	0/0	0	0	- 1
12/22	NEW ORLEANS	1	1	2	4	6	0.0	0.0	0/0	1	0	(
12/29	at Atlanta	1	1	3	1	4	1.0	8.0	0/0	1	0	- 1
SEASO	N TOTALS	15	14	53	21	74	3.5	29.0	4/63	5	2	(
	EASON											
1/12	SAN FRANCISCO	1	1	2	3	5	0.0	0.0	0/0	1	0	(
POSTS	EASON TOTALS	1	1	2	3	5	0.0	0.0	0/0	1	0	(
МΙΊ	CHELL'S 2012 6	AME-B	/-GAMES	TATISTICS								
Date	Opponent	GP	GS	T	ΑT	TOT	Sacks	Yds	Int/Yds	PD	FF	FI
9/10	SAN DIEGO	1	0	0	0	0	0.0	0.0	0/0	0	0	- 1
9/16	at Miami	1	0	0	0	0	0.0	0.0	0/0	0	0	(
9/23	PITTSBURGH	1	0	1	0	1	0.0	0.0	0/0	0	0	(
9/30	at Denver	1	0	0	0	0	0.0	0.0	0/0	0	0	(
10/14	at Atlanta	1	0	0	4	4	0.0	0.0	0/0	0	0	(
10/21	JACKSONVILLE	1	0	0	0	0	0.0	0.0	0/0	1	0	(
10/28	at Kansas City	1	0	2	1	3	0.0	0.0	0/0	0	0	(
11/4	TAMPA BAY	1	0	0	1	1	0.0	0.0	0/0	0	0	(
11/11	at Baltimore	1	0	0	0	0	0.0	0.0	0/0	0	0	(
11/18 11/25	NEW ORLEANS	1	1	7	6	13 0	0.0	0.0	0/0 0/0	0	0	(
12/2	at Cincinnati CLEVELAND	1	0	2	3	5	0.0	0.0	0/0	0	0	(
12/6	DENVER	1	0	6	1	7	1.0	6.0	0/0	0	0	
12/16	KANSAS CITY	1	0	1	0	1	0.0	0.0	0/0	0	0	i
12/23	at Carolina	1	0	4	1	5	0.0	0.0	0/0	0	0	
IL/LJ	at Caronna		U									
12/30	at San Diego	1	1	3	4	7	0.0	NΠ	0/0	n	- 11	- 1
	N TOTALS	1 16	1 2	3 26	4 21	7 17	0.0 1.0	0.0 6.0	0/0 0/0	0 1	0 0	
SEASO MII	N TOTALS CHELL'S 2011 G	16 AME-BY	2 -gamest	26 Atistics	21	17	1.0	6.0	0/0	1	0	(
SEASO	N TOTALS	16	2	26								(
MII Date	N TOTALS CHELL'S 2011 G Opponent	16 AME-BY	2 -gamest	26 Atistics	21	17	1.0 Sacks	6.0	0/0	1	0	(
MIII Date 9/12	CHELL'S 2011 G Opponent at Denver	16 AME-BY	2 -gamest	26 Atistics	21	17	1.0 Sacks	6.0	0/0	1	0	FF
Date 9/12 9/18	OFFICE STATES OF TOTALS OPPONENT at Denver at Buffalo	16 AME-BY	2 -gamest	26 Atistics	21	17	1.0 Sacks INACTIVE INACTIVE	6.0	0/0	1	0	(
Date 9/12 9/18 9/25	OFFICE OF TOTALS OPPONENT at Denver at Buffalo N.Y. JETS	16 AME-BY GP	2 -game st gs	26 TATISTICS	21 AT	17 TOT	1.0 Sacks INACTIVE INACTIVE INACTIVE	6.0 Yds	0/0 Int/Yds	1 PD	O FF	FF
Date 9/12 9/18 9/25 10/2	OPPONENT AT DESCRIPTION OF THE PROPERTY OF T	16 AME-BY GP	2 '-GAME ST GS	26 TATISTICS T 1 2 3	21 AT	17 TOT	Sacks INACTIVE INACTIVE INACTIVE 1.0	6.0 Yds	0/0 Int/Yds	1 PD	O FF 0	FF
Date 9/12 9/18 9/25 10/2 10/9 10/16 10/23	OPPONENT AT BUTTER OF THE STATE	AME-BY GP	2 -GAMEST GS 0 0 0	ZATISTICS T 1 2 3 0	21 AT	17 TOT 1 3 3 5	Sacks INACTIVE INACTIVE INACTIVE 1.0 0.0	6.0 Yds	0/0 Int/Yds 0/0 0/0 0/0 0/0 0/0	0 1 1 0	0 FF 0 0 0	() () ()
Date 9/12 9/18 9/25 10/2 10/9 10/16 10/23 11/6	N TOTALS Opponent at Denver at Buffalo N.Y. JETS NEW ENGLAND at Houston CLEVELAND KANSAS CITY DENVER	16 AME-BY GP 1 1 1 1 1	2 -GAME S1 -GS	26 T 1 2 3 0 0	21 AT 0 1 0 5 0	17 TOT 1 3 3 5 0	Sacks INACTIVE INACTIVE INACTIVE 1.0 0.0 0.0 0.0 0.0	0.0 0.0 0.0 0.0 0.0	0/0 Int/Yds 0/0 0/0 0/0 0/0 0/0 0/0 0/0	1 PD 0 1 1 0	0 FF 0 0 0	() () () ()
Date 9/12 9/18 9/25 10/2 10/9 10/16 10/23 11/6 11/10	N TOTALS Opponent at Denver at Buffalo N.Y. JETS NEW ENGLAND at Houston CLEVELAND KANSAS CITY DENVER at San Diego	16 AME-BY GP 1 1 1 1 1	2 -GAME S1 -GS	26 T 1 2 3 0 0 3	21 AT 0 1 0 5 0 1	17 TOT 1 3 3 5 0 4	Sacks INACTIVE INACTIVE INACTIVE 1.0 0.0 0.0 0.0 0.0 0.0	0.0 0.0 0.0 0.0 0.0 0.0 0.0	0/0 Int/Yds 0/0 0/0 0/0 0/0 0/0 0/0 0/0 0/0	0 1 1 1 0 0	0 FF 0 0 0 0	() () () () ()
Date 9/12 9/18 9/25 10/2 10/9 10/16 10/23 11/6 11/10	Opponent at Denver at Buffalo NY. JETS NEW ENGLAND at Houston CLEVELAND KANSAS CITY DENVER at San Diego at Minnesota	16 AME-BY GP 1 1 1 1 1 1	2 -GAMEST GS 0 0 0 0 0 0 0	26 T 1 2 3 0 0 3 1	21 AT 0 1 0 5 0 1	17 TOT 1 3 3 5 0 4 1 1	1.0 Sacks INACTIVE INACTIVE 1.0 0.0 0.0 0.0 0.0 0.0 0.0 0.0	0.0 0.0 0.0 0.0 0.0 0.0 0.0	0/0 Int/Yds 0/0 0/0 0/0 0/0 0/0 0/0 0/0 0/0 0/0	0 1 1 1 0 0 1 1	0 FF 0 0 0 0 0	FFF
Date 9/12 9/18 9/25 10/2 10/9 10/16 10/23 11/6 11/10 11/20 11/27	OPPONENT SOUL GOOD STATE OF THE SOUL GOOD STA	16 AME-BY GP 1 1 1 1 1 1 1 1	2 -GAME ST GS 0 0 0 0 0 0 1	26 T 1 2 3 0 0 3 1 2	21 AT 0 1 0 5 0 1 0 0 0 0 0	17 TOT 1 3 3 5 0 4 1 2	1.0 Sacks INACTIVE INACTIVE 1.0 0.0 0.0 0.0 0.0 0.0 0.0 0.0 0.0 0.0	0.0 0.0 0.0 0.0 0.0 0.0 0.0 0.0 0.0	0/0 Int/Yds 0/0 0/0 0/0 0/0 0/0 0/0 0/0 0/0 0/0 0	0 1 1 1 0 0 0 1	0 FF 0 0 0 0 0 0	(((((((((((((((((((
Date 9/12 9/18 9/25 10/2 10/9 10/16 10/23 11/6 11/10 11/20 11/27	N TOTALS Opponent at Denver at Buffalo N.Y. JETS NEW ENGLAND at Houston CLEVELAND KANSAS CITY DENVER at San Diego at Minnesota CHICAGO at Miami	16 AME-BY GP 1 1 1 1 1 1 1 1 1	2 -GAME S1 -GS	26 TT 1 2 3 0 0 3 1 2 2 2	21 AT 0 1 0 5 0 1 0 0 0 0 0 0	17 TOT 1 3 3 5 0 4 1 2 2	1.0 Sacks INACTIVE INACTIVE 1.0 0.0 0.0 0.0 0.0 0.0 0.0 0.0 0.0 0.0	0.0 0.0 0.0 0.0 0.0 0.0 0.0 0.0 0.0 0.0	0/0 Int/Yds 0/0 0/0 0/0 0/0 0/0 0/0 0/0 0/0 0/0 0	0 1 1 1 0 0 0 1 0	0 FF 0 0 0 0 0 0	FF
Date 9/12 9/18 9/25 10/2 10/9 10/16 11/10 11/20 11/27 12/4 12/11	Opponent at Denver at Buffalo N.Y. JETS NEW ENGLAND at Houston CLEVELAND KANSAS CITY DENVER at San Diego at Minnesota CHICAGO at Miami at Green Bay	16 AME-BY GP 1 1 1 1 1 1 1 1 1	2 -GAMEST GS 0 0 0 0 0 1 1	26 T 1 1 2 3 0 0 3 1 2 2 4	21 AT 0 1 0 5 0 1 0 0 0 0 0	17 TOT 1 3 3 5 0 4 1 2 2 4	1.0 Sacks INACTIVE INACTIVE 1.0 0.0 0.0 0.0 0.0 0.0 0.0 0.0 0.0 0.0	0.0 0.0 0.0 0.0 0.0 0.0 0.0 0.0 0.0 0.0	0/0 Int/Yds 0/0 0/0 0/0 0/0 0/0 0/0 0/0 0/0 0/0 0	0 1 1 1 0 0 1 1 0 0	0 FF 0 0 0 0 0 0 0	FF ((((((((((((((((((
Date 9/12 9/18 9/25 10/2 10/16 10/23 11/6 11/10 11/27 12/4 12/11 12/18	Opponent at Denver at Buffalo N.Y. JETS NEW ENGLAND at Houston CLEVELAND KANSAS CITY DENVER at San Diego at Minnesota CHICAGO at Miami at Green Bay DETROIT	16 AME-BY GP 1 1 1 1 1 1 1 1 1 1 1	2 -GAME ST GS 0 0 0 0 0 0 1 1 1 0	26 ATISTICS T 1 2 3 0 0 3 1 2 2 4 1	21 AT 0 1 0 5 0 1 0 0 0 1	17 TOT 1 3 3 5 0 4 1 1 2 2 4 4 2	1.0 Sacks INACTIVE INACTIVE 1.0 0.0 0.0 0.0 0.0 0.0 0.0 0.0 0.0 0.0	0.0 0.0 0.0 0.0 0.0 0.0 0.0 0.0 0.0 0.0	0/0 Int/Yds 0/0 0/0 0/0 0/0 0/0 0/0 0/0 0/0 0/0 1/0 0/0	0 1 1 1 0 0 1 0 0 1 1 0	0 FF 0 0 0 0 0 0 0	
Date 9/12 9/18 9/25 10/2 10/9 10/16 11/20 11/27 12/4 12/11 12/18 12/24	OPPONENT AT SOUL GOOD OPPONENT AT DENVER AT SAN DIEGO AT MININE SOUL AND AT SAN DIEGO AT MININE SOUL AND AT SAN DIEGO AT MIAM AT GREEN BY THE SAN DIEGO AT MIAM AT GREEN BY THE SAN DIEGO AT MIAM AT GREEN BY THE SAN DIEGO AT MIAM AT GREEN BY DETROIT AT KANSAS CITY THE SAN DIEGO AT MIAM AT GREEN BY DETROIT AT KANSAS CITY	16 AME-BY GP 1 1 1 1 1 1 1 1 1 1 1 1 1 1 1 1 1 1	2 -GAME ST GS 0 0 0 0 0 0 1 1 1 0 1	26 ATISTICS T 1 2 3 0 0 3 1 2 2 4 1 2	21 AT 0 1 0 5 0 1 0 0 0 1 1 1	17 TOT 1 3 3 5 0 4 1 2 2 4 2 3	1.0 Sacks INACTIVE INACTIVE 1.0 0.0 0.0 0.0 0.0 0.0 0.0 0.0 0.0 0.0	0.0 0.0 0.0 0.0 0.0 0.0 0.0 0.0 0.0 0.0	0/0 Int/Yds 0/0 0/0 0/0 0/0 0/0 0/0 0/0 0/0 0/0 0	0 1 1 1 0 0 1 0 1 0 0	0 FF 0 0 0 0 0 0 0	
Date 9/12 9/18 9/25 10/2 10/16 10/23 11/6 11/10 11/20 11/27 12/4 12/11 12/18	OPPONENT SOUL GOOD STATE OF THE SOUL GOOD SOUL	16 AME-BY GP	2 -GAMEST GS 0 0 0 0 0 0 1 1 1 0 1	26 T 1 2 3 0 0 3 1 2 2 4 1 2 1	21 AT 0 1 0 5 0 1 0 0 1 1 0 0 1 0 0 0 0 0 1 1 0 0	17 TOT 1 3 3 5 0 4 1 2 2 4 2 3 1	1.0 Sacks INACTIVE INACTIVE 1.0 0.0 0.0 0.0 0.0 0.0 0.0 0.0 0.0 0.0	0.0 0.0 0.0 0.0 0.0 0.0 0.0 0.0 0.0 0.0	0/0 Int/Yds 0/0 0/0 0/0 0/0 0/0 0/0 0/0 0/0 0/0 0	0 1 1 1 0 0 1 1 0 0 1 1 0 0	0 FF 0 0 0 0 0 0 0 0	
Date 9/12 9/18 9/25 10/2 10/9 10/16 11/20 11/27 12/4 12/11 12/18 12/24 12/1 12/18 SEASO	Opponent at Denver at Buffalo N.Y. JETS NEW ENGLAND at Houston CLEVELAND KANSAS CITY DENVER at San Diego at Minnesota CHICAGO at Miami at Green Bay DETROIT at Kansas City SAN DIEGO N TOTALS	16 AME-BY GP 1 1 1 1 1 1 1 1 1 1 1 1 1 1 1 1 1 1	2 -GAMEST GS 0 0 0 0 0 0 1 1 1 0 4	26 T T 1 2 3 0 0 3 1 2 2 4 1 2 1 2 2	21 AT 0 1 0 5 0 1 0 0 1 0 0 0 9	17 TOT 1 3 3 5 0 4 1 2 2 4 2 3	1.0 Sacks INACTIVE INACTIVE 1.0 0.0 0.0 0.0 0.0 0.0 0.0 0.0 0.0 0.0	0.0 0.0 0.0 0.0 0.0 0.0 0.0 0.0 0.0 0.0	0/0 Int/Yds 0/0 0/0 0/0 0/0 0/0 0/0 0/0 0/0 0/0 0	0 1 1 1 0 0 1 0 1 0 0	0 FF 0 0 0 0 0 0 0	
Date 9/12 9/18 9/25 10/2 10/9 10/16 11/10 11/20 11/27 12/4 12/1 12/11 12/18 SEASO	OPPONENT ATOTALS OPPONENT AT DENVER AT DENVER AT BUIFGIO N.Y. JETS NEW ENGLAND AT HOUSTON CLEVELAND KANSAS CITY DENVER AT SAN Diego AT Minnesota CHICAGO AT Miami AT Green Bay DETROIT AT KANSAS CITY SAN DIEGO N TOTALS CCHIELL'S 2010 B	16 AMI=BY GP 1 1 1 1 1 1 1 1 1 1 1 1 1 1 1 1 1 1	2 -GAMEST GS 0 0 0 0 0 0 1 1 1 0 4	26 T T 1 2 3 0 0 3 1 2 2 4 1 2 1 22 TATISTICS	21 AT 0 1 0 5 0 1 0 0 0 1 0 9	17 TOT 1 3 3 5 0 4 1 2 4 2 3 1 31	1.0 Sacks INACTIVE INACTIVE 1.0 0.0 0.0 0.0 0.0 0.0 0.0 0.0 0.0 0.0	0.0 0.0 0.0 0.0 0.0 0.0 0.0 0.0 0.0 0.0	0/0 Int/Yds 0/0 0/0 0/0 0/0 0/0 0/0 0/0 0/0 0/0 1/0 0/0 1/0 1	0 1 1 0 0 0 1 1 0 0 0 1 1 0 0 5 5 5	0 FF 0 0 0 0 0 0 0 0 0	
Date 9/12 9/18 9/25 10/2 10/9 10/16 11/10 11/20 11/27 12/4 12/11 12/18 12/24 12/11 Date	Opponent OUTOTALS OPPONENT OUTOTALS	16 AME-BY GP 1 1 1 1 1 1 1 1 1 1 1 1 1 1 GP AME-BY GP	2 -GAMEST GS 0 0 0 0 0 0 0 1 1 1 0 4	26 TATISTICS T 1 2 3 0 0 3 1 2 2 4 1 2 1 22 TATISTICS	21 AT 0 1 0 5 0 1 0 0 1 0 0 9 AT	17 TOT 1 3 3 5 0 4 1 2 2 4 2 3 1 1 TOT	1.0 Sacks INACTIVE INACTIVE 1.0 0.0 0.0 0.0 0.0 0.0 0.0 0.0 0.0 0.0	0.0 0.0 0.0 0.0 0.0 0.0 0.0 0.0 0.0 0.0	0/0 Int/Yds 0/0 0/0 0/0 0/0 0/0 0/0 0/0 0/0 0/0 0	0 1 1 0 0 0 1 1 0 0 0 1 1 0 0 0 5 5	0 FF 0 0 0 0 0 0 0 0 0 0 0 0	
Date 9/12 9/18 10/2 10/2 10/2 10/2 11/20 11/20 11/20 11/20 11/20 11/20 11/20 11/20 Date 9/12	OPPONENT A TOTALS OPPONENT AT DENVER AT BURFALO AT HOUSTON CLEVELAND KANSAS CITY DENVER AT SAN DIEGO AT Miami AT Green Bay DETROIT AT KANSAS CITY SAN DIEGO N TOTALS OPPONENT AT CHELL'S 2010 B OPPONENT AT TENNESSEE	16 AMI=BY GP 1 1 1 1 1 1 1 1 1 1 1 1 1 1 1 1 1 1	2 -GAMEST GS 0 0 0 0 0 0 1 1 1 0 4 V-GAMES GS	26 ATISTICS T 1 2 3 0 0 3 1 2 2 4 1 2 1 2 1 TATISTICS T 0	21 AT 0 1 0 5 0 0 0 0 1 1 0 9 AT 1	17 TOT 1 3 3 5 0 4 1 2 2 4 2 3 1 31	1.0 Sacks INACTIVE INACTIVE 1.0 0.0 0.0 0.0 0.0 0.0 0.0 0.0 0.0 0.0	0.0 0.0 0.0 0.0 0.0 0.0 0.0 0.0 0.0 0.0	0/0 Int/Yds 0/0 0/0 0/0 0/0 0/0 0/0 0/0 0/0 0/0 0	0 1 1 1 0 0 0 1 1 0 0 0 5	0 0 0 0 0 0 0 0 0 0 0 0 0	
Date 9/12 9/18 10/2 10/2 10/2 10/2 10/2 11/20 11	OPPONENT AT TOTALS OPPONENT AT DENVER AT BUFFAIO ANY. JETS NEW ENGLAND AT HOUSTON CLEVELAND KANSAS CITY DENVER AT SAN DIEGO AT Miami AT Green Bay DETROIT AT KANSAS CITY SAN DIEGO N TOTALS CHELL'S 2010 B OPPONENT AT TENNESSEE ST. LOUIS	16 AME-BY GP 1 1 1 1 1 1 1 1 1 1 1 1 1 1 1 1 1 1	2 -GAMEST GS 0 0 0 0 0 0 1 1 1 0 4 -GAMEST GS 0 0 0 0 0 0 0 0 0 0 0 0 0 0 0 0 0 0	26 TATISTICS T 1 2 3 0 0 3 1 2 2 4 1 2 1 22 TATISTICS T 0 0	21 AT 0 1 0 5 0 1 0 0 0 1 1 0 9 AT 1 0	17 TOT 1 3 3 5 0 4 1 2 2 4 2 3 1 31 TOT 1 0	1.0 Sacks INACTIVE INACTIVE 1.0 0.0 0.0 0.0 0.0 0.0 0.0 0.0 0.0 0.0	0.0 0.0 0.0 0.0 0.0 0.0 0.0 0.0 0.0 0.0	0/0 Int/Yds 0/0 0/0 0/0 0/0 0/0 0/0 0/0 0/0 0/0 0	0 1 1 0 0 0 1 1 0 0 0 1 1 0 0 0 5 9 9 9 9 9 9 9 9 9 9 9 9 9 9	0 FF 0 0 0 0 0 0 0 0 0 0 0 0 0	
Date 9/18 9/25 10/2 10/9 10/16 11/20 11/27 11/4 11/21 12/4 11/21 12/18 12/24 12/1 Date 9/12 9/19 9/26	OPPONENT A TOTALS OPPONENT AT DENVER AT BURFALO AT HOUSTON CLEVELAND KANSAS CITY DENVER AT SAN DIEGO AT Miami AT Green Bay DETROIT AT KANSAS CITY SAN DIEGO N TOTALS OPPONENT AT CHELL'S 2010 B OPPONENT AT TENNESSEE	16 AMI=BY GP 1 1 1 1 1 1 1 1 1 1 1 1 1 1 1 1 1 1	2 -GAMEST GS 0 0 0 0 0 0 1 1 1 0 4 V-GAMES GS	26 ATISTICS T 1 2 3 0 0 3 1 2 2 4 1 2 1 2 1 TATISTICS T 0	21 AT 0 1 0 5 0 0 0 0 1 1 0 9 AT 1	17 TOT 1 3 3 5 0 4 1 2 2 4 2 3 1 31	1.0 Sacks INACTIVE INACTIVE 1.0 0.0 0.0 0.0 0.0 0.0 0.0 0.0 0.0 0.0	0.0 0.0 0.0 0.0 0.0 0.0 0.0 0.0 0.0 0.0	0/0 Int/Yds 0/0 0/0 0/0 0/0 0/0 0/0 0/0 0/0 0/0 1/0 0/0 1/0 Int/Yds 0/0 0/0 0/0	0 1 1 1 0 0 0 1 1 0 0 0 5	0 0 0 0 0 0 0 0 0 0 0 0 0	
Date 9/12 9/18 9/18 9/18 9/18 9/18 10/2 10/9 10/16 11/20 11/27 12/4 12/11 12/18 12/18 12/18 12/18 12/18 12/19 19/19 9/19 9/19 9/19 9/19 9/19 9/	Opponent at Denver at Buffalo N.Y. JETS NEW ENGLAND at Houston CLEVELAND KANSAS CITY DENVER at San Diego at Minnesota CHICAGO at Miami at Green Bay DETROIT at Kansas City SAN DIEGO N TOTALS CHIELL'S 2010 B Opponent at Tennessee ST. LOUIS at Arizona HOUSTON	16 AMME-BY GP 1 1 1 1 1 1 1 1 1 1 1 1 1 1 1 1 1 1	2 -GAMEST GS 0 0 0 0 0 0 1 1 1 0 4 V-GAMES GS 0 1 0	26 TATISTICS T 1 2 3 0 0 3 1 2 2 4 1 2 2 TATISTICS T 0 0 1 3	21 AT 0 1 0 5 0 0 1 0 0 0 1 1 0 9 AT 1 0 0 1 1 0 0 0 0 1 1 1 0 0 0 0 0 1 1 1 0 0 0 0 0 0 1 1 1 0	17 TOT 1 3 3 5 0 4 1 1 2 2 4 4 2 3 1 31 TOT 1 0 0 2 3	1.0 Sacks INACTIVE INACTIVE 1.0 0.0 0.0 0.0 0.0 0.0 0.0 0.0 0.0 0.0	Yds 0.0 0.0 0.0 0.0 0.0 0.0 0.0 0.0 0.0 0	0/0 Int/Yds 0/0 0/0 0/0 0/0 0/0 0/0 0/0 0/0 0/0 1/0 0/0 1/0 Int/Yds 0/0 0/0 0/0 0/0	0 1 1 0 0 0 1 1 1 0 0 0 5 5 PPD 0 0 0 0 0 0 0 0	0 FF 0 0 0 0 0 0 0 0 0 0 0 0 0 0 0 0 0	
MIII Date 9/12 9/18 9/25 10/2 10/9 10/16 11/10 11/20 11/27 12/14 12/11 12/18 12/24 12/11 Date 9/12 9/19 9/16 10/3 10/10	OPPONENT A TOTALS OPPONENT AT DENVER AT BUIFFAI AND AT HOUSEON CLEVELAND KANSAS CITY DENVER AT SAN DIEGO AT Miami AT Green Bay DETROIT AT KANSAS CITY SAN DIEGO N TOTALS OPPONENT AT TENNESSEE ST. LOUIS AT AITZONA HOUSTON SAN DIEGO SAN DIEGO SAN DIEGO AT MIAMI AT TENNESSEE ST. LOUIS AT AITZONA HOUSTON SAN DIEGO	16 AMME-BY GP 1 1 1 1 1 1 1 1 1 1 1 1 1 1 1 1 1 1	2 -GAMEST GS 0 0 0 0 0 0 1 1 1 0 4 -GAMEST GS 0 0 0 0 0 0 0 0 0 0 0 0 0 0 0 0 0 0	26 ATISTICS T 1 2 3 0 0 0 3 1 2 2 4 1 2 1 2 1 2 TATISTICS T 0 0 1 3 3 3	21 AT 0 1 0 5 0 0 0 0 1 1 0 9 AT 1 0 0 0 0 0 0 0 0 0 0 0 0 0 0 0 0 0 0	17 TOT 1 3 3 5 0 4 1 2 2 4 2 3 1 31 TOT 1 0 2 3 3 3	1.0 Sacks INACTIVE INACTIVE 1.0 0.0 0.0 0.0 0.0 0.0 0.0 0.0 0.0 0.0	7ds 0.0 0.0 0.0 0.0 0.0 0.0 0.0 0.0 0.0 0	0/0 Int/Yds 0/0 0/0 0/0 0/0 0/0 0/0 0/0 0/0 0/0 0	0 1 1 1 0 0 0 1 1 0 0 0 5	0 0 0 0 0 0 0 0 0 0 0 0 0 0 0 0 0 0 0	
Date 9/12 9/18 9/25 10/2 10/9 10/16 11/20 11/27 12/4 12/11 12/18 12/24 12/1 12/18 SEASO	Opponent at Denver at Buffalo N.Y. JETS NEW ENGLAND at Houston CLEVELAND KANSAS CITY DENVER at San Diego at Minnesota CHICAGO at Miami at Green Bay DETROIT at Kansas City SAN DIEGO N TOTALS CHIELL'S 2010 B Opponent at Tennessee ST. LOUIS at Arizona HOUSTON	16 AME-BY GP 1 1 1 1 1 1 1 1 1 1 1 1 1 1 1 1 1 1	2 -GAMEST GS 0 0 0 0 0 0 1 1 1 0 4 V-GAMES GS 0 1 0	26 TATISTICS T 1 2 3 0 0 3 1 2 2 4 1 2 2 TATISTICS T 0 0 1 3	21 AT 0 1 0 5 0 0 1 0 0 0 1 1 0 9 AT 1 0 0 1 1 0 0 0 0 1 1 1 0 0 0 0 0 1 1 1 0 0 0 0 0 0 1 1 1 0	17 TOT 1 3 3 5 0 4 1 1 2 2 4 4 2 3 1 31 TOT 1 0 0 2 3	1.0 Sacks INACTIVE INACTIVE 1.0 0.0 0.0 0.0 0.0 0.0 0.0 0.0 0.0 0.0	Yds 0.0 0.0 0.0 0.0 0.0 0.0 0.0 0.0 0.0 0	0/0 Int/Yds 0/0 0/0 0/0 0/0 0/0 0/0 0/0 0/0 0/0 1/0 0/0 1/0 Int/Yds 0/0 0/0 0/0 0/0	0 1 1 0 0 0 1 1 1 0 0 0 5 5 PPD 0 0 0 0 0 0 0 0	0 FF 0 0 0 0 0 0 0 0 0 0 0 0 0 0 0 0 0	FF

MIKE MITCHELL =

Date	Opponent	GP	GS	T	AT	TOT	Sacks	Yds	Int/Yds	PD	FF	- 1
11/7	KANSAS CITY	1	0	6	1	7	0.0	0.0	0/0	1	0	(
11/21	at Pittsburgh	1	0	3	1	4	0.0	0.0	0/0	0	0	C
11/28	MIAMI	1	0	4	0	4	0.0	0.0	0/0	0	0	(
12/5	at San Diego	1	0	4	0	4	0.0	0.0	0/0	0	0	C
12/12	at Jacksonville	1	0	2	0	2	0.0	0.0	1/0	1	0	
12/19	DENVER	1	0	2	0	2	0.0	0.0	0/0	0	0	C
12/26	INDIANAPOLIS	1	1	5	1	6	0.0	0.0	0/0	0	0	1
1/2	at Kansas City	1	0	0	0	0	0.0	0.0	0/0	0	0	C
SEASOI	N TOTALS	16	3	41	10	51	0.0	0.0	1/0	5	1	2

MIT	CHELL'S 2009	GAME-B	Y-GAME S	TATISTIC	S							
Date	Opponent	GP	GS	T	AT	TOT	Sacks	Yds	Int/Yds	PD	FF	FR
9/14	SAN DIEGO	1	0	1	0	1	0.0	0.0	0/0	0	0	0
9/20	at Kansas City	1	0	0	0	0	0.0	0.0	0/0	0	0	0
9/27	DENVER	1	0	3	0	3	0.0	0.0	0/0	0	0	1
10/4	at Houston	1	0	1	0	1	0.0	0.0	0/0	0	0	0
10/11	at N.Y. Giants	1	0	0	1	1	0.0	0.0	0/0	0	0	0
10/18	PHILADELPHIA	1	0	0	0	0	0.0	0.0	0/0	0	0	0
10/25	N.Y. JETS	1	0	0	0	0	0.0	0.0	0/0	0	0	0
11/1	at San Diego	1	0	1	0	1	0.0	0.0	0/0	0	0	0
11/15	KANSAS CITY	1	0	0	0	0	0.0	0.0	0/0	0	0	0
11/22	CINCINNATI	1	0	1	0	1	0.0	0.0	0/0	0	0	0
11/26	at Dallas	1	0	0	0	0	0.0	0.0	0/0	0	0	0
12/6	at Pittsburgh	1	0	0	2	2	0.0	0.0	0/0	0	0	0
12/13	WASHINGTON	1	0	1	0	1	1.0	13.0	0/0	0	0	0
12/20	at Denver	1	0	1	0	1	0.0	0.0	0/0	0	0	0
12/27	at Cleveland	1	0	2	1	3	0.0	0.0	0/0	0	0	0
1/3	BALTIMORE	1	0	0	1	1	0.5	3.5	0/0	0	0	0
SEASON	N TOTALS	16	0	11	5	16	1.5	16.5	0/0	0	0	1

MII	CHELL'S CA	AREER TOTA	LS												
REGU	REGULAR SEASON														
Year	Team	GP	GS	T	AT	TOT	Sacks	Yds	Int/Yds	PD	FF	FR			
2009	Oakland	16	0	11	5	16	1.5	16.5	0/0	0	0	1			
2010	Oakland	16	3	41	10	51	0.0	0.0	1/0	5	1	2			
2011	Oakland	13	4	22	9	31	1.0	0.0	1/0	5	0	0			
2012	Oakland	16	2	26	21	47	1.0	6.0	0/0	1	0	0			
2013	Carolina	15	14	53	21	74	3.5	29.0	4/63	5	2	0			
2014	Pittsburgh	16	16	55	15	70	0.0	0.0	0/0	3	2	0			
2015	Pittsburgh	16	16	58	22	80	0.0	0.0	3/16	9	2	2			
NFL TO	ITALS	108	55	266	103	369	7.0	51.5	9/79	28	7	5			
STEEL	ERS TOTALS	32	32	113	37	150	0.0	0.0	3/16	12	4	2			

Career Special Teams Tackles (22): 3 in '09, 5 in '10, 5 in '11 and 9 in '12.

Additional Statistics: Recovered a fumble on special teams 9/20/09 at Kansas City.

REGULAR-SEASON SINGLE-GAME HIGHS:

Total Tackles: 13, vs. New Orleans, 11/18/12; Solo Tackles: 8, vs. St. Louis, 10/20/13; Sacks: 1.0, six times, last at Atlanta, 12/29/13; Sack Yards: 13.0, vs. Washington, 12/13/09; Interceptions: 2, at Minnesota, 10/13/13; Interception Yards: 62, at Minnesota, 10/13/13; Passes Defensed: 2, four times, last vs. Cleveland, 11/15/15; Forced Fumbles: 2, vs. St. Louis, 10/20/13; Fumble Recoveries: 1, five times, last vs. Denver, 12/20/15.

Year	Team	GP	GS	T	AT	TOT	Sacks	Yds	Int/Yds	PD	FF	FR
2013	Carolina	1	1	2	3	5	0.0	0.0	0/0	1	0	0
2014	Pittsburgh	1	1	2	3	5	0.0	0.0	0/0	0	0	0
2015	Pittsburgh	2	2	3	3	6	0.0	0.0	0/0	1	0	0
NFL TO	TALS	4	4	7	9	16	0.0	0.0	0/0	2	0	0
STEELI	ERS TOTALS	3	3	5	6	11	0.0	0.0	0/0	1	0	0



ARTHUR MOATS LB

HEIGHT: 6-0
WEIGHT: 246
COLLEGE: James Madison
BORN: March 14, 1988

BIRTHPLACE: Portsmouth, Va.
HOW ACQUIRED: UFA – '14
(from Buffalo)
NFLEXPERIENCE: 7th year

PRO (91-40/3-0): Agreed to terms with the Steelers on a three-year contract on March 9,

2015...signed a one-year contract with the Steelers as an unrestricted free agent (from Buffalo) on March 24, 2014...named the Bills' Walter Payton Man of the Year and was the recipient of the Bills' Ed Block Courage Award in 2013...placed on the Bills' Reserve/Injured List on December 18, 2012, due to an ankle injury... originally drafted by the Bills in the sixth round (178th overall) of the 2010 NFL Draft.

(16-11/2-0) (PIT): Saw action in 16 regularseason games with 11 starts...appeared in

both postseason games...matched his single-season career-high with 4.0 sacks...set new single-season career-highs in pass breakups [2] and fumble recoveries [2]...added one postseason special teams tackle 1/9 at Cincinnati.

9/20 vs. San Francisco: Recorded a half-sack.

9/27 at St. Louis: Sacked QB Nick Foles for an eightyard loss...marked the third time he recorded at least a half sack in back-to-back games in his career and for the first time as a Steeler.

11/15 vs. Cleveland: Split a sack with LB Jarvis Jones...recovered a fumble on Cleveland's first play of the game.

12/6 vs. Indianapolis: Sacked QB Charlie Whitehurst for an eight-yard loss...added his first career pass breakup.

1/3 at Cleveland: Recorded one sack and one fumble recovery.

AFC Divisional Playoff 1/17 at Denver: Left the game in the first quarter due to a pectoral injury and did not return.

(16-9/1-0) (PIT): Saw action in all 16 games with nine starts during the regular season... made his postseason debut vs. Baltimore in the AFC Wild Card Game...set a career-high with 4.0 sacks in the regular season.

9/7 vs. Cleveland: Saw action on defense and on special teams in his Steelers' debut.

9/21 at Carolina: Saw action at LB in place of injured LB Jarvis Jones...added his first career sack as a Steeler.

11/2 vs. Baltimore: Forced a fumble in the second quarter that was recovered by CB Brice McCain...added a sack on OB Joe Flacco.

12/7 at Cincinnati: Registered his first career multisack game...also forced one fumble and recorded one fumble recovery...the fumble recovery led to a Steelers' go-ahead touchdown.

(16-12) (BUF): Set a career-high with 12 starts in 16 games played...recorded a career-best 48 tackles...added six special teams stops (two, 10/13 vs. Cincinnati, and one, 9/8 vs. New England, 11/10 at Pittsburgh, 11/17 vs. N.Y. Jets and 12/1 vs. Atlanta).

9/15 vs. Carolina: Totaled a career-high and season-high eight tackles to go along with one QB pressure.

9/29 vs. Baltimore: Was part of a defense that held the Ravens to 24 rushing yards and zero rushing first downs, which tied a single-game team record for fewest first downs allowed.

10/20 vs. Miami: Played in his 50th career contest.

(14-4) (BUF): Saw action in 14 contests with four starts...placed on the Bills' Reserve/Injured List on December 18 due to an ankle injury and missed the remainder of the season...totaled 18 tackles on defense and seven tackles on special teams (two, 11/15 vs. Miami and 12/9 vs. St. Louis, and one, 9/16 vs. Kansas City, 10/21 vs. Tennessee

and 11/25 at Indianapolis).

[14-0] (BUF): Played in 14 games...inactive 9/11 at Kansas City and 9/18 vs. Oakland... totaled 2.5 sacks, one forced fumble and one fumble recovery...added nine special teams tackles (two, 10/9 vs. Philadelphia, 12/11 at San Diego and 12/24 at Denver, and one, 9/25 vs. New England, 10/16 at N.Y. Giants and 11/27 at N.Y. Jets).

10/9 vs. Philadelphia: Hurried QB Mike Vick, which caused an interception by S George Wilson.

ARTHUR MOATS

10/30 vs. Washington: Had a half-sack.

12/18 vs. Miami: Recorded his first career fumble recovery.

12/24 vs. Denver: Sacked and stripped QB Tim Tebow for his first full sack of the season and first forced fumble of the year.

1/1 at New England: Recorded a sack in back-to-back games for the second time in his career, taking down QB Tom Brady for a 10-yard loss.

2010

(15-4) (BUF): Saw action in 15 games, starting the final four games of the season...

inactive 10/10 vs. Jacksonville due to an elbow injury... recorded 2.5 sacks, to go along with one forced fumble... also had a career-high 10 tackles on special teams (two, 9/19 at Green Bay, 11/7 vs. Chicago, 11/14 vs. Detroit, and one, 9/26 at New England, 11/28 vs. Pittsburgh, 12/5 at Minnesota and 12/12 vs. Cleveland).

9/12 vs. Miami: Made his NFL debut seeing action on special teams.

10/24 at Baltimore: Recorded his first career half-sack on QB Joe Flacco.

12/5 at Minnesota: Knocked down OB Brett Favre on the third play of the game, which led to an interception by Bills' CB Drayton Florence.

12/12 vs. Cleveland: Made his first career start... recorded a strip sack in the fourth quarter on QB Jake Delhomme...marked his first career full sack and first career forced fumble

12/19 at Miami: Recorded a sack on QB Chad Henne... became the first Bills' rookie to record full sacks in back-to-back games since Jeff Wright in 1988.

COLLEGE

Started 29-of-49 games at James Madison (2006-2009)...recorded 208

tackles, 48.5 TFLs and 29.0 sacks, which at the time were the second-most sacks in school history...in 2009, earned first-team all-conference accolades, received the Buck Buchanan Award, given annually to the top defensive player in the FCS, and was named James Madison's Athlete of the Year and the CAA Defensive Player of the Year...set a single-season school record in 2009 by recording 23.5 TFLs, which also led the nation...he earned third-team All-CAA and second-team all-state honors by the Virginia Sports Information Directors Association in 2008...majored in political science.

PERSONAL

Attended Churchland High School [Portsmouth, Va.]...tabbed the team's

most valuable player, adding first-team all-district, All-Tidewater and second-team all-state defensive end accolades...was also a district champion in wrestling and in the shot put as a senior...was a state all-star game invitee...earned first-team all-district and secondteam All-Tidewater honors as a junior, to go along with second team all-district accolades his sophomore year...lettered in five sports: football, basketball, wrestling, soccer and track and field...son of Rosalind and Arthur Moats...is married to Shonda, and they have two daughters, Kaylor and Ava, and one son, Grey...Full name: Arthur Nathan Moats III.

MOA	1 75' 2015 GAME-I	BY-GAM	E STATIST	ICS								
Date	Opponent	GP	GS	T	AT	TOT	Sacks	Yds	Int/Yds	PD	FF	FR
9/10	at New England	1	1	0	0	0	0.0	0.0	0/0	0	0	0
9/20	SAN FRANCISCO	1	1	2	1	3	0.5	3.0	0/0	0	0	0
9/27	at St. Louis	1	1	1	1	2	1.0	8.0	0/0	0	0	0
10/1	BALTIMORE	1	1	1	1	2	0.0	0.0	0/0	0	0	0
10/12	at San Diego	1	1	1	0	1	0.0	0.0	0/0	0	0	0
10/18	ARIZONA	1	1	2	0	2	0.0	0.0	0/0	0	0	0
10/25	at Kansas City	1	1	3	1	4	0.0	0.0	0/0	0	0	0
11/1	CINCINNATI	1	1	2	1	3	0.0	0.0	0/0	0	0	0
11/8	OAKLAND	1	1	0	0	0	0.0	0.0	0/0	0	0	0
11/15	CLEVELAND	1	1	1	1	2	0.5	3.5	0/0	0	0	1
11/29	at Seattle	1	0	2	2	4	0.0	0.0	0/0	0	0	0
12/6	INDIANAPOLIS	1	0	2	1	3	1.0	8.0	0/0	1	0	0
12/13	at Cincinnati	1	0	0	0	0	0.0	0.0	0/0	0	0	0
12/20	DENVER	1	1	1	0	1	0.0	0.0	0/0	1	0	0
12/27	at Baltimore	1	0	0	2	2	0.0	0.0	0/0	0	0	0
1/3	at Cleveland	1	0	6	0	6	1.0	9.0	0/0	0	0	1
SEASO	N TOTALS	16	11	24	11	35	4.0	31.5	0/0	2	0	2

ARTHUR MOATS

MO	ATS' 2015 GAME-E	BY-GAM	E STATIST	TCS (Cont	inued)							
POSTS	SEASON											
Date	Opponent	GP	GS	T	AT	TOT	Sacks	Yds	Int/Yds	PD	FF	ı
./9 ./17	at Cincinnati at Denver	1	0	2	2	4 0	0.0 0.0	0.0	0/0 0/0	0	0	
	EASON TOTALS	2	0	2	2	4	0.0	0.0	0/0	0	0	
МО	ATC! correction			100								
	ATS' 2014 GAME-E											
Date 1/7	Opponent CLEVELAND	GP 1	GS 0	T 0	AT O	TOT 0	Sacks 0.0	Yds 0.0	Int/Yds 0/0	PD 0	FF 0	
/r /11	at Baltimore	1	0	1	0	1	0.0	0.0	0/0	0	0	
/21	at Carolina	1	0	2	0	2	1.0	8.0	0/0	0	0	
/28	TAMPA BAY	1	1	1	0	1	0.0	0.0	0/0	0	0	
.0/5	at Jacksonville	1	1	2	1	3	0.0	0.0	0/0	0	0	
0/12	at Cleveland	1	1	0	0	0	0.0	0.0	0/0	0	0	
0/20		1	1	2	1	3	0.0	0.0	0/0	0	0	
.0/26		1	1	1	0	1	0.0	0.0	0/0	0	0	
1/2	BALTIMORE at N.Y. Jets	1	1	2	1	3 4	1.0 0.0	9.0	0/0 0/0	0	1	
1/17	at N.f. Jets at Tennessee	1	1	0	1	0	0.0	0.0	0/0	0	0	
1/30		1	0	0	0	0	0.0	0.0	0/0	0	0	
2/7	at Cincinnati	1	1	3	1	4	2.0	3.0	0/0	0	1	
2/14	at Atlanta	1	1	0	1	1	0.0	0.0	0/0	0	0	
2/21	KANSAS CITY	1	0	0	0	0	0.0	0.0	0/0	0	0	
12/28		1	0	0	0	0	0.0	0.0	0/0	0	0	
EASO	N TOTALS	16	9	17	6	23	4.0	20.0	0/0	0	2	
	SEASON											
/3	BALTIMORE	1	0	0	1	1	0.0	0.0	0/0	0	0	
	EASON TOTALS	1	0		1	1	0.0	0.0	0/0	0	0	
	ATS' 2013 GAME-E											
ate	Opponent	GP	GS	T	AT	TOT	Sacks	Yds	Int/Yds	PD	FF	
1/8 1/15	NEW ENGLAND CAROLINA	1	1	2 7	1	3	0.0	0.0	0/0 0/0	0	0	
3/22	at N.Y. Jets	1	1	1	5	6	0.0	0.0	0/0	0	0	
9/29	BALTIMORE	1	1	1	1	2	0.0	0.0	0/0	0	0	
.0/3	at Cleveland	1	1	1	4	5	0.0	0.0	0/0	0	0	
0/13	CINCINNATI	1	1	2	3	5	0.0	0.0	0/0	0	0	
0/20		1	1	3	0	3	0.0	0.0	0/0	0	0	
	at New Orleans	4		2							0	
0/27		1	1	2	2	4	0.0	0.0	0/0	0		
.0/27 .1/3	KANSAS CITY	1	1	1	0	1	0.0	0.0	0/0	0	0	
.0/27 .1/3 .1/10	KANSAS CITY at Pittsburgh	1	1 1	1	0	1 6	0.0 0.0	0.0	0/0 0/0	0	0	
.0/27 .1/3 .1/10 .1/17	KANSAS CITY at Pittsburgh N.Y. JETS	1 1 1	1 1 1	1 3 2	0 3 0	1 6 2	0.0 0.0 0.0	0.0 0.0 0.0	0/0 0/0 0/0	0 0 0	0 0 0	
0/27 1/3 1/10 1/17 2/1	KANSAS CITY at Pittsburgh N.Y. JETS ATLANTA	1 1 1 1	1 1 1	1 3 2 2	0 3 0	1 6 2 2	0.0 0.0 0.0 0.0	0.0 0.0 0.0 0.0	0/0 0/0 0/0 0/0	0 0 0 0	0 0 0 0	
0/27 1/3 1/10 1/17 2/1 2/8	KANSAS CITY at Pittsburgh N.Y. JETS ATLANTA at Tampa Bay	1 1 1	1 1 1	1 3 2	0 3 0	1 6 2	0.0 0.0 0.0	0.0 0.0 0.0	0/0 0/0 0/0	0 0 0	0 0 0	
0/27 1/3 1/10 1/17 2/1 2/8 2/15	KANSAS CITY at Pittsburgh N.Y. JETS ATLANTA at Tampa Bay at Jacksonville	1 1 1 1	1 1 1 1 0	1 3 2 2 0	0 3 0 0	1 6 2 2 1	0.0 0.0 0.0 0.0 0.0	0.0 0.0 0.0 0.0 0.0	0/0 0/0 0/0 0/0 0/0	0 0 0 0	0 0 0 0	
0/27 1/3 1/10 1/17 2/1 2/8 2/15 2/22 2/29	KANSAS CITY at Pittsburgh N.Y. JETS ATLANTA at Tampa Bay at Jacksonville MIAMI at New England	1 1 1 1 1	1 1 1 1 0	1 3 2 2 0 0	0 3 0 0 1	1 6 2 2 1 0	0.0 0.0 0.0 0.0 0.0 0.0	0.0 0.0 0.0 0.0 0.0 0.0	0/0 0/0 0/0 0/0 0/0 0/0 0/0	0 0 0 0 0	0 0 0 0 0	
.0/27 .1/3 .1/10 .1/17 .2/1 .2/8 .2/15 .2/22 .2/29	KANSAS CITY at Pittsburgh N.Y. JETS ATLANTA at Tampa Bay at Jacksonville MIAMI	1 1 1 1 1 1	1 1 1 1 0 0	1 3 2 2 0 0	0 3 0 0 1 0	1 6 2 2 1 0	0.0 0.0 0.0 0.0 0.0 0.0 0.0	0.0 0.0 0.0 0.0 0.0 0.0 0.0	0/0 0/0 0/0 0/0 0/0 0/0 0/0	0 0 0 0 0	0 0 0 0 0	
0/27 1/3 1/10 1/17 2/1 2/8 2/15 2/22 2/29 EASO	KANSAS CITY at Pittsburgh N.Y. JETS ATLANTA at Tampa Bay at Jacksonville MIAMI at New England	1 1 1 1 1 1 1 1 1	1 1 1 1 0 0 0 0	1 3 2 2 0 0 0 0	0 3 0 0 1 0 0	1 6 2 2 1 0 0	0.0 0.0 0.0 0.0 0.0 0.0 0.0	0.0 0.0 0.0 0.0 0.0 0.0 0.0	0/0 0/0 0/0 0/0 0/0 0/0 0/0 0/0	0 0 0 0 0 0	0 0 0 0 0 0	
0/27 1/3 1/10 1/17 2/1 2/8 2/15 2/22 2/29 EASO	KANSAS CITY at Pittsburgh N.Y. JETS ATLANTA at Tampa Bay at Jacksonville MIAMI at New England N TOTALS	1 1 1 1 1 1 1 1 1	1 1 1 1 0 0 0 0	1 3 2 2 0 0 0 0	0 3 0 0 1 0 0	1 6 2 2 1 0 0	0.0 0.0 0.0 0.0 0.0 0.0 0.0	0.0 0.0 0.0 0.0 0.0 0.0 0.0	0/0 0/0 0/0 0/0 0/0 0/0 0/0 0/0	0 0 0 0 0 0	0 0 0 0 0 0	
0/27 1/3 1/10 1/17 2/1 2/8 2/15 2/22 2/29 EASO [//[]]	KANSAS CITY at Pittsburgh N.Y. JETS ATLANTA at Tampa Bay at Jacksonville MIAMI at New England N TOTALS ATS' 2012 GAME-I Opponent at N.Y. Jets	1 1 1 1 1 1 1 1 1 1 16 8Y-GAMI	1 1 1 1 0 0 0 0 12 ESTATIST	1 3 2 2 2 0 0 0 0 0 27 IGS T 3	0 3 0 0 1 0 0 0 21	1 6 2 2 1 0 0 0 48	0.0 0.0 0.0 0.0 0.0 0.0 0.0 0.0	0.0 0.0 0.0 0.0 0.0 0.0 0.0 0.0 0.0 0.0	0/0 0/0 0/0 0/0 0/0 0/0 0/0 0/0 0/0 0/0	0 0 0 0 0 0 0 0	0 0 0 0 0 0 0 0	
0/27 1/3 1/10 1/17 2/1 2/15 2/22 2/29 EASO M(I) 0/16	KANSAS CITY at Pittsburgh N.Y. JETS ATLANTA at Tampa Bay at Jacksonville MIAMI at New England N TOTALS ATS' 2012 GAME-T Opponent at N.Y. Jets KANSAS CITY	1 1 1 1 1 1 1 1 1 16 8Y-GAM	1 1 1 1 0 0 0 0 12 ESTATIST 6S 1 1	1 3 2 2 0 0 0 0 0 27 IGS T 3 2	0 3 0 0 1 0 0 0 21 AT 3	1 6 2 2 1 0 0 0 48	0.0 0.0 0.0 0.0 0.0 0.0 0.0 0.0	0.0 0.0 0.0 0.0 0.0 0.0 0.0 0.0 0.0 Yds 0.0	0/0 0/0 0/0 0/0 0/0 0/0 0/0 0/0 0/0 0/0	0 0 0 0 0 0 0 0 0	0 0 0 0 0 0 0 0 0	
0/27 1/3 1/10 1/17 2/1 2/8 2/15 2/22 2/29 EASO M/0 /16 /23	KANSAS CITY at Pittsburgh N.Y. JETS ATLANTA at Tampa Bay at Jacksonville MIAMI at New England N TOTALS ATS' 2012 GAME-E Opponent at N.Y. Jets KANSAS CITY at Cleveland	1 1 1 1 1 1 1 1 1 16 8Y-GAMI	1 1 1 0 0 0 0 12 ESTATIST GS 1 1	1 3 2 2 0 0 0 0 0 27 TIGS T 3 2 5	0 3 0 0 1 0 0 0 21 AT 3 0	1 6 2 2 1 0 0 0 48	0.0 0.0 0.0 0.0 0.0 0.0 0.0 0.0 0.0 Sacks 0.0 0.0	0.0 0.0 0.0 0.0 0.0 0.0 0.0 0.0 0.0 Yds 0.0 0.0	0/0 0/0 0/0 0/0 0/0 0/0 0/0 0/0 0/0 Int/Yds 0/0 0/0	0 0 0 0 0 0 0 0 0 0	0 0 0 0 0 0 0 0 0 0	
0/27 1/3 1/10 1/17 2/1 2/8 2/15 2/22 2/29 EASO I//O) late /9 /16 /23 /30	KANSAS CITY at Pittsburgh N.Y. JETS ATLANTA at Tampa Bay at Jacksonville MIAMI at New England N TOTALS Opponent at N.Y. Jets KANSAS CITY at Cleveland NEW ENGLAND	1 1 1 1 1 1 1 1 16 8Y-GAM	1 1 1 0 0 0 0 12 ESTATIST 6S 1 1 0	1 3 2 2 0 0 0 0 27 IGS T 3 2 2 5 1	0 3 0 0 1 0 0 0 21 AT 3 0 1	1 6 2 2 1 0 0 48 TOT 6 2 6	0.0 0.0 0.0 0.0 0.0 0.0 0.0 0.0 0.0 0.0	0.0 0.0 0.0 0.0 0.0 0.0 0.0 0.0 Yds 0.0 0.0	0/0 0/0 0/0 0/0 0/0 0/0 0/0 0/0 0/0 0/0	0 0 0 0 0 0 0 0 0 0	0 0 0 0 0 0 0 0 0 0 0	
0/27 1/3 1/10 1/17 2/1 2/8 2/15 2/22 2/29 EASO M/D 0/4 0/9 1/16 1/23 1/30 0/7	KANSAS CITY at Pittsburgh N.Y. JETS ATLANTA at Tampa Bay at Jacksonville MIAMI at New England N TOTALS ATS' 2012 GAME-E Opponent at N.Y. Jets KANSAS CITY at Cleveland NEW ENGLAND at San Francisco	1 1 1 1 1 1 1 1 1 6 8Y-GAMI GP 1 1 1	1 1 1 0 0 0 0 12 ESTATIST GS 1 1 0 0	1 3 2 2 0 0 0 0 27 TIGS T 3 2 2 5 1 2	0 3 0 0 1 0 0 0 21 AT 3 0 1 0	1 6 2 2 1 0 0 48 TOT 6 2 6 1 2	0.0 0.0 0.0 0.0 0.0 0.0 0.0 0.0 0.0 0.0	0.0 0.0 0.0 0.0 0.0 0.0 0.0 0.0 Yds 0.0 0.0	0/0 0/0 0/0 0/0 0/0 0/0 0/0 0/0 0/0 0/0	0 0 0 0 0 0 0 0 0	0 0 0 0 0 0 0 0 0 0 0 0 0	
	KANSAS CITY at Pittsburgh N.Y. JETS ATLANTA at Tampa Bay at Jacksonville MIAMI at New England N TOTALS ATS' 2012 GAME-E Opponent at N.Y. Jets KANSAS CITY at Cleveland NEW ENGLAND at San Francisco	1 1 1 1 1 1 1 1 16 8Y-GAM	1 1 1 0 0 0 0 12 ESTATIST 6S 1 1 0	1 3 2 2 0 0 0 0 27 IGS T 3 2 2 5 1	0 3 0 0 1 0 0 0 21 AT 3 0 1	1 6 2 2 1 0 0 48 TOT 6 2 6	0.0 0.0 0.0 0.0 0.0 0.0 0.0 0.0 0.0 0.0	0.0 0.0 0.0 0.0 0.0 0.0 0.0 0.0 Yds 0.0 0.0	0/0 0/0 0/0 0/0 0/0 0/0 0/0 0/0 0/0 0/0	0 0 0 0 0 0 0 0 0 0	0 0 0 0 0 0 0 0 0 0 0	

ARTHUR MOATS =

111/13 At New England 1	MOA	1 75' 2012 GAME-1	BY-GAN	ME STATIST	ICS (Con	tinued)								
11/15 MAMM	Date	Opponent	GP	GS	T	ΑT	TOT	Sacks	Yds	Int/Yds	PD	FF	FR	
11/25 at Indianapolis 1 0 0 0 0 0 0 0 0 0 0 0 0 0 0 0 0 0 1 2/2 JACKSONVILE 1 0 0 0 0 0 0 0 0 0 0 0 0 0 0 0 0 0 0		-										0	0	
12/2 AJACKSONVILLE												0	0	
12/9 STLDUIS 1												0	0	
12/16 SEATILE 1 0 0 0 0 0 0.0 0.0 0.0 0.0 0.0 1 12/23 AT MISSTS												0	0	
12/23 at Miami												0	0	
12/30 NY_JETS			-	Ü		J				0,0	Ü		·	
MDATS* 2011 GAME-BY-GAME STATISTICS														
Date Opponent GP GS T AT TOT Sacks Yds Int/Yds PD			14	4	13	5				0/0	0	0	0	
9/11 at Kansas City 9/18 OAKLAND 9/18 OAKLAND 1 0 0 0 0 0 0.0 0.0 0.0 0/0 0 10/2 at Cincinnati 1 0 0 0 0 0 0 0.0 0.0 0/0 0 10/2 at Cincinnati 1 0 0 1 1 1 2 0.0 0.0 0/0 0 10/36 at New England 1 0 1 1 1 2 0.5 3.0 0/0 0 11/12 OESSON TOTALS Date Opponent GP GS T AT TOT Sacks Yds Int/Yds PD 9/12 at Riamines of a to New England 1 0 0 0 0 0 0.0 0.0 0/0 0 DEADS OF SECULAR SEASON TWAN Jets 1 0 0 1 1 1 0 0 0 0 0 0 0 0 0 0 0 0 0	MOA	1 75' 2011 GAME-E	BY-GAN	IE STATIST	ICS									
9/18 OAKLAND 9/25 NEW ENGLAND 1 0 0 0 0 0.0.0 0.0 0/0 0 10/29 PHILADELPHIA 1 0 2 1 1 3 0.0 0.0 0/0 0 10/99 PHILADELPHIA 1 0 2 1 1 3 0.0 0.0 0/0 0 10/16 at NY. Giants 1 0 1 1 1 2 0.5 3.0 0/0 0 11/16 NY. JETS 1 0 1 1 2 3 0.0 0.0 0/0 0 11/16 NY. JETS 1 0 1 1 2 0.5 3.0 0/0 0 11/16 NY. JETS 1 0 1 1 2 0.5 3.0 0/0 0 11/16 NY. JETS 1 0 1 1 2 0.5 0.0 0.0 0/0 0 11/16 NY. JETS 1 0 0 1 1 1 0.0 0.0 0/0 0 11/17 NY. JETS 1 0 0 1 1 1 0.0 0.0 0/0 0 11/18 NY. JETS 1 0 0 1 1 1 0.0 0.0 0/0 0 11/19 At NY. JETS 1 0 0 1 1 1 0.0 0.0 0/0 0 11/10 AT SAMIRIMI 1 0 0 0 0 0 0 0.0 0.0 0/0 0 11/12 AT SAMIRIMI 1 0 0 1 1 1 2 0.0 0.0 0/0 0 11/12 AT SAMIRIMI 1 0 0 1 1 1 0.0 0.0 0/0 0 12/11 AT SAMIRIMI 1 0 0 0 0 0 0 0.0 0.0 0/0 0 12/11 AT SAMIRIMI 1 0 0 0 0 0 0 0.0 0.0 0/0 0 12/13 MIAMI 1 0 0 0 0 0 0 0.0 0.0 0/0 0 12/14 MIAMI 1 0 0 0 0 0 0 0.0 0.0 0/0 0 12/14 TENNESSEE 1 0 0 1 1 2 3 1.0 6.0 0/0 0 12/14 AT SAMIRIMI 1 0 0 1 2 3 1.0 6.0 0/0 0 12/14 AT SAMIRIMI 1 0 0 1 2 3 1.0 6.0 0/0 0 12/14 AT SAMIRIMI 1 0 0 0 0 0 0.0 0.0 0/0 0 12/14 AT SAMIRIMI 1 0 0 0 0 0 0.0 0.0 0/0 0 12/14 AT SAMIRIMI 1 0 0 0 0 0 0.0 0.0 0/0 0 12/14 AT SAMIRIMI 1 0 0 1 2 3 1.0 6.0 0/0 0 12/14 AT SAMIRIMI 1 0 0 1 2 3 1.0 6.0 0/0 0 12/14 AT SAMIRIMI 1 0 0 1 2 3 1.0 6.0 0/0 0 12/14 AT SAMIRIMI 1 0 0 0 0 0 0.0 0.0 0/0 0 12/14 AT SAMIRIMI 1 0 0 0 0 0 0.0 0.0 0/0 0 12/14 AT SAMIRIMI 1 0 0 0 0 0 0.0 0.0 0/0 0 12/14 AT SAMIRIMI 1 0 0 0 0 0 0 0.0 0.0 0/0 0 12/14 AT SAMIRIMI 1 0 0 0 0 0 0 0.0 0.0 0/0 0 12/14 AT SAMIRIMI 1 0 0 0 0 0 0 0.0 0.0 0/0 0 12/14 AT SAMIRIMI 1 0 0 0 0 0 0 0.0 0.0 0/0 0 12/14 AT SAMIRIMI 1 0 0 0 0 0 0 0.0 0.0 0/0 0/0 0 12/14 AT SAMIRIMI 1 0 0 0 0 0 0 0.0 0.0 0/0 0/0 0 12/14 AT SAMIRIMI 1 0 0 0 0 0 0 0.0 0.0 0/0 0/0 0 12/14 AT SAMIRIMI 1 0 0 0 0 0 0 0.0 0.0 0/0 0/0 0 12/14 AT SAMIRIMI 1 0 0 0 0 0 0 0.0 0.0 0/0 0/0 0 12/14 AT SAMIRIMI 1 0 0 0 0 0 0 0.0 0.0 0/0 0/0 0 12/14 AT SAMIRIMI 1 1 0 0 0 0 0 0 0.0 0.0 0/0 0/0 0 12/14 AT SAMIRIMI 1 1 0 0 0 0 0 0 0.0 0.0 0/0 0/0 0 12/14 AT SAMIRIMI 1 1 1 1 1 1 1 1 1 0.0 0 0.0 0/0 0/0 0 12/14 AT SAMIRIMI 1 1 1 1 1 1 1 1 0.0 0 0.0 0	Date	Opponent	GP	GS	Т	AT	TOT	Sacks	Yds	Int/Yds	PD	FF	FR	
9/25 NEW ENGLAND 1 0 0 0 0 0 0.0 0.0 0.0 0/0 0 0 10/2 at Cincinnati 1 0 0 0 0 0 0 0.0 0.0 0.0 0/0 0 0 0 10/9 PHILADELPHIA 1 0 2 1 3 0.0 0.0 0/0 0 0 10/16 at NY, Giants 1 0 1 1 1 2 0.5 3.0 0/0 0 0 10/30 WASHINGTON 1 0 1 1 2 0.5 3.0 0/0 0/0 0 11/18 at Dallas 1 0 0 1 1 2 0.5 3.0 0/0 0/0 0 11/18 at Dallas 1 0 0 1 1 1 0.0 0.0 0/0 0/0 0 11/13 at Dallas 1 0 0 0 1 1 1 0.0 0.0 0/0 0/0 0 11/13 at Dallas 1 0 0 0 1 1 1 0.0 0.0 0/0 0/0 0 11/13 at Dallas 1 0 0 0 1 1 1 0.0 0.0 0/0 0/0 0 11/12 0 at Miami 1 0 0 0 1 1 1 0.0 0.0 0/0 0/0 0 11/2 11/2 14 NY. Jets 1 0 1 1 1 2 0.0 0.0 0/0 0/0 0 0/0 0/0 11/2 14 TENNESSEE 1 0 0 1 1 1 0.0 0.0 0/0 0/0 0 0/0 0/0 12/14 TENNESSEE 1 0 0 0 1 1 1 0.0 0.0 0/0 0/0 0 12/18 MIAMI 1 0 0 0 0 0 0 0.0 0/0 0/0 0/0 0/0 12/18 MIAMI 1 0 0 0 0 0 0 0.0 0/0 0/0 0/0 0/0 12/14 DENVER 1 0 1 2 3 1.0 6.0 0/0 0/0 0/0 12/14 at New England 1 0 1 2 3 1.0 6.0 0/0 0/0 0/0 0/0 1/1 at New England 1 0 1 2 3 1.0 0.0 0/0 0/0 0/0 0/0 0/0 0/0 0/0 0/0 0	9/11	at Kansas City						INACTIV	E					
10/2 at Cincinnati 1 0 0 0 0 0 0 0.0 0.0 0.0 0/0 0 0 10/9 PHILADELPHIA 1 0 0 2 1 3 3 0.0 0.0 0/0 0/0 0 10/10/30 WASHINGTON 1 0 1 1 1 2 0.5 3.0 0/0 0 0 11/6 N.Y.JETS 1 0 1 1 2 3 0.0 0.0 0/0 0/0 0 11/6 N.Y.JETS 1 0 1 1 2 3 0.0 0.0 0/0 0/0 0 11/2 at Miami 1 0 0 1 1 1 2 0.0 0.0 0/0 0/0 0 11/2 at Miami 1 0 0 0 1 1 1 0 0 0.0 0/0 0/0 0 11/2 at Miami 1 0 0 0 1 1 1 2 0.0 0.0 0/0 0/0 0 11/2 at NY.JETS 1 0 1 1 1 2 0.0 0.0 0/0 0/0 0 11/2 at NY.JETS 1 0 0 1 1 1 0.0 0.0 0/0 0/0 0 11/2 at NY.JETS 1 0 0 1 1 1 0.0 0.0 0/0 0/0 0 11/2 at NY.JETS 1 0 0 1 1 1 0.0 0.0 0/0 0/0 0 12/11 at San Diego 1 0 0 0 0 0 0 0.0 0.0 0/0 0/0 0 12/13 MIAMI 1 0 0 0 0 0 0 0.0 0.0 0/0 0/0 0 12/14 at New England 1 0 1 2 3 1.0 6.0 0/0 0 0 1/1 at New England 1 0 1 2 3 1.0 6.0 0/0 0 0 0 0 0 0 0 0 0 0 0 0 0 0 0 0 0														
10/9 PHILADELPHIA 1 0 2 1 3 0.0 0.0 0/0 0 0 10/16 at NY. Giants 1 0 1 1 1 2 0.0 0.0 0.0 0/0 0 1 10/30 MASHINGTON 1 0 1 1 1 2 0.5 3.0 0/0 0 11/6 NY. JETS 1 0 1 2 3 0.0 0.0 0.0 0/0 0 11/13 at Dallas 1 0 0 1 1 1 2 0.0 0.0 0.0 0/0 0 0 11/13 at Dallas 1 0 0 0 1 1 1 0.0 0.0 0.0 0/0 0 0 11/24 at Miami 1 0 0 0 1 1 1 0.0 0.0 0.0 0/0 0 0 11/27 at NY. Jets 1 0 1 1 1 2 0.0 0.0 0.0 0/0 0 0 11/27 at NY. Jets 1 0 1 1 1 2 0.0 0.0 0/0 0 0 0 12/24 DENVER 1 0 0 1 1 1 0.0 0.0 0.0 0/0 0 0 12/24 DENVER 1 0 0 1 1 1 0.0 0.0 0.0 0/0 0 0 12/24 DENVER 1 0 1 1 2 3 1.0 6.0 0/0 0 0 12/24 DENVER 1 0 1 1 2 3 1.0 6.0 0/0 0 0 0 0.0 0/0 0 0 0 0 0.0 0/0 0 0 0												0	0	
10/16 at NY. Giants 1 0 1 1 1 2 0.0 0.0 0.0 0/0 0 10/30 WASHINGTON 1 0 1 1 1 2 0.5 3.0 0/0 0 11/13 at Dallas 1 0 0 1 1 1 0 0.0 0.0 0/0 0 11/13 at Dallas 1 0 0 0 1 1 1 0.0 0.0 0/0 0 11/120 at Miami 1 0 0 0 0 0 0 0.0 0.0 0/0 0 11/120 at Miami 1 0 0 0 1 1 1 0.0 0.0 0/0 0 11/121 at San Diego 1 0 0 1 1 1 0.0 0.0 0/0 0 12/14 TENNESSEE 1 0 0 1 1 1 0.0 0.0 0/0 0 12/14 at San Diego 1 0 0 0 0 0 0 0.0 0.0 0/0 0 12/14 at San Diego 1 0 0 0 0 0 0.0 0.0 0/0 0 12/14 at San Diego 1 0 0 0 0 0 0.0 0.0 0/0 0 12/14 at San Diego 1 0 1 2 3 1.0 6.0 0/0 0 12/14 at San Diego 1 0 1 2 3 1.0 6.0 0/0 0 12/14 at New England 1 0 1 2 3 1.0 10.0 0/0 0/0 0 12/14 at New England 1 0 1 2 3 1.0 10.0 0/0 0 12/15 at New England 1 0 0 1 2 3 1.0 10.0 0/0 0 14/15 at New England 1 0 0 1 2 3 1.0 10.0 0/0 0 15EASON TOTALS 14 0 8 12 20 2.5 19.0 0/0 0 MDATS' 2010 GAME-BY-CAME STATISTICS MIAMI 1 0 0 0 0 0 0 0.0 0.0 0/0 0/0 0 9/12 MIAMI 1 0 0 0 0 0 0 0.0 0.0 0/0 0/0 0 9/19 at Green Bay 1 0 0 0 0 0 0.0 0.0 0/0 0/0 0 9/26 at New England 1 0 0 0 0 0 0.0 0.0 0/0 0/0 0 10/31 At Kansas City 1 0 0 0 1 1 0 0.0 0.0 0/0 0 10/31 at Kansas City 1 0 0 0 1 1 0.0 0.0 0/0 0 11/12 At Cincinnati 1 0 0 0 1 1 1 0.0 0.0 0/0 0 11/14 DETROIT 1 0 0 0 2 2 2 0.0 0.0 0/0 0 11/14 DETROIT 1 0 0 0 1 1 1 0.0 0.0 0/0 0 11/14 DETROIT 1 0 0 0 1 1 1 0.0 0.0 0/0 0 11/14 DETROIT 1 0 0 0 1 1 1 0.0 0.0 0/0 0 11/14 DETROIT 1 0 0 0 1 1 1 0.0 0.0 0/0 0 11/14 DETROIT 1 0 0 0 1 1 1 0.0 0.0 0/0 0 11/14 DETROIT 1 0 0 0 1 1 1 0.0 0.0 0/0 0 11/14 DETROIT 1 0 0 0 1 1 1 0.0 0.0 0/0 0 11/14 DETROIT 1 0 0 0 1 1 1 0.0 0.0 0/0 0 11/14 DETROIT 1 0 0 0 1 1 1 0.0 0.0 0/0 0 11/14 DETROIT 1 0 0 0 1 1 1 0.0 0.0 0/0 0 11/14 DETROIT 1 0 0 0 1 1 1 0.0 0.0 0/0 0 11/14 DETROIT 1 0 0 0 1 1 1 0.0 0.0 0/0 0 11/14 DETROIT 1 0 0 0 1 1 1 0.0 0.0 0/0 0 11/14 DETROIT 1 0 0 0 0 0 0 0 0.0 0.0 0/0 0 11/14 DETROIT 1 0 0 0 0 0 0 0 0 0.0 0/0 0 0 11/14 DETROIT 1 0 0 0 0 0 0 0 0 0 0 0 0 0 0 0 0 0 0												0	0	
10/30 WASHINGTON 1 0 1 1 2 3 3 .0.0 .0.0 0.0 0.0 11/6 NY.JETS 1 0 1 1 2 3 3 .0.0 .0.0 .0.0 0/0 0 11/1/3 at Dallas 1 0 0 1 1 1 0.0 0.0 .0.0 0/0 0 11/1/2 at Miami 1 0 0 0 0 1 1 1 0.0 0.0 0/0 0 0 11/1/2 at Miami 1 0 0 0 0 0 0 0.0 0.0 0/0 0 0 11/1/2 at Miami 1 0 0 0 0 0 0 0 0.0 0.0 0/0 0 0 11/1/2 at Miami 1 0 0 0 1 1 1 2 0.0 0.0 0/0 0 0 11/1/2 at MIAMI 1 0 0 0 0 0 0 0 0.0 0.0 0/0 0 0 12/14 MIAMI 1 0 0 0 0 0 0 0 0.0 0.0 0/0 0 0 12/14 MIAMI 1 0 0 0 0 0 0 0 0.0 0.0 0/0 0 0 12/14 MIAMI 1 0 0 1 2 3 1.0 6.0 0/0 0 0 12/14 MIAMI 1 0 1 1 2 3 1.0 6.0 0/0 0 0 0 0 0 0 0 0 0 0 0 0 0 0 0 0 0												0	0	
11/6 NY, JETS												0	0	
11/13 at Dallas												0	0	
11/20 at Miami												0	0	
12/4 TENNESSEE 1 0 0 0 1 1 1 0.0 0.0 0.0 0/0 0 12/11 at San Diego 1 0 0 0 0 0 0.0 0.0 0.0 0/0 0 12/18 MIAMI 1 0 0 0 0 0 0.0 0.0 0.0 0/0 0 12/18 MIAMI 1 0 0 1 2 3 1.0 6.0 0/0 0 1/1 at New England 1 0 1 2 3 1.0 10.0 0/0 0 SEASON TOTALS 14 0 8 12 20 2.5 19.0 0/0 0 MOATS' 2010 GAME-BY-GAME STATISTIOS Date												0	0	
12/11 at San Diego 1 0 0 0 0 0.0. 0.0 0.0 0/0 0 12/18 MIAMI 1 0 0 0 0 0 0.0 0.0 0.0 0/0 0 12/24 DENVER 1 0 1 2 3 1.0 6.0 0/0 0 12/24 DENVER 1 0 1 2 3 1.0 6.0 0/0 0 SEASON TOTALS 14 0 8 12 20 2.5 19.0 0/0 0 SEASON TOTALS 14 0 8 12 20 2.5 19.0 0/0 0 SEASON TOTALS 14 0 8 12 20 2.5 19.0 0/0 0 MOATS' 2010 GAME-BY-GAME STATISTICS Date Opponent GP GS T AT TOT Sacks Yds Int/Yds PD 9/12 MIAMI 1 0 0 0 0 0 0 0.0 0.0 0/0 0/0 0 9/19 at Green Bay 1 0 0 0 0 0 0.0 0.0 0/0 0/0 0 9/26 at New England 1 0 0 0 0 0 0.0 0.0 0/0 0/0 0 9/26 at New England 1 0 0 0 0 0 0.0 0.0 0/0 0/0 0 10/10 JACKSONVILLE INACTIVE 10/24 at Baltimore 1 0 0 1 1 1 0.5 1.5 0/0 0 10/13 at Kansas City 1 0 0 0 1 1 1 0.5 1.5 0/0 0 11/17 CHICAGO 1 0 0 1 1 1 0.0 0.0 0/0 0 11/14 DETROIT 1 0 0 2 2 2 0.0 0.0 0/0 0 11/12 BTROIT 1 0 0 0 1 1 1 0.0 0.0 0/0 0 11/12 BTROIT 1 0 0 0 1 1 1 0.0 0.0 0/0 0 11/12 BTROIT 1 0 0 0 1 1 1 0.0 0.0 0/0 0 11/12 BTROIT 1 0 0 0 1 1 1 0.0 0.0 0/0 0 11/12 BTROIT 1 0 0 0 1 1 1 0.0 0.0 0/0 0 11/12 BTROIT 1 0 0 0 1 1 1 0.0 0.0 0/0 0 11/12 BTROIT 1 0 0 0 1 1 1 0.0 0.0 0/0 0 11/12 BTROIT 1 0 0 0 1 1 1 0.0 0.0 0/0 0 11/12 BTROIT 1 0 0 0 1 1 1 0.0 0.0 0/0 0 11/12 BTROIT 1 0 0 0 1 1 1 0.0 0.0 0/0 0 12/12 ATMINNESURGH 1 1 1 1 2 3 1.0 4.0 0/0 0 12/13 ATMINNESURGH 1 1 1 1 2 3 5 0.0 0.0 0/0 0 1/2 at NN. Jets 1 1 2 3 5 0.0 0.0 0/0 0 1/2 at NN. Jets 1 1 2 3 5 0.0 0.0 0/0 0 1/2 at NN. Jets 1 1 2 3 5 0.0 0.0 0/0 0 1/2 at NN. Jets 1 1 2 3 5 0.0 0.0 0/0 0 1/2 at NN. Jets 1 1 2 3 5 0.0 0.0 0/0 0 1/2 at NN. Jets 1 1 2 3 5 0.0 0.0 0/0 0 1/2 at NN. Jets 1 1 2 3 5 0.0 0.0 0/0 0/0 0 1/2 at NN. Jets 1 1 2 3 5 0.0 0.0 0/0 0/0 0 1/2 at NN. Jets 1 1 2 2 3 5 0.0 0.0 0/0 0/0 0 1/2 at NN. Jets 1 1 2 2 3 5 0.0 0.0 0/0 0/0 0 1/2 at NN. Jets 1 1 2 2 3 5 0.0 0.0 0/0 0/0 0 1/2 at NN. Jets 1 1 2 2 3 5 0.0 0.0 0/0 0/0 0 1/2 at NN. Jets 1 1 2 2 3 5 0.0 0.0 0/0 0/0 0 1/2 at NN. Jets 1 1 2 2 3 5 0.0 0.0 0/0 0/0 0 1/2 at NN. Jets 1 1 2 2 3 5 0.0 0.0 0/0 0/0 0 1/2 at NN. Jets 1 1 2 2 3 5 0.0 0.0 0/0 0/0 0 1/2 at NN. Jets 1 1 5 4 10 13 2 2 2 5 13.5 0/0 1	11/27	at N.Y. Jets	1	0	1	1	2	0.0	0.0	0/0	0	0	0	
12/18 MIAMI	12/4	TENNESSEE	1	0	0	1	1	0.0	0.0	0/0	0	0	0	
12/24 DENVER 1 0 1 2 3 1.0 6.0 0/0 0 1/1 at New England 1 0 1 2 3 1.0 10.0 0/0 0 SEASON TOTALS 14 0 8 12 20 2.5 19.0 0/0 0 MDATS' 2010 GAME-BY-GAME STATISTICS Date Opponent GP GS T AT TOT Sacks Yds Int/Yds PD 9/12 MIAMI 1 0 0 0 0 0 0.0 0.0 0/0 0/0 0 9/19 at Green Bay 1 0 0 0 0 0 0.0 0.0 0/0 0/0 0 9/26 at New England 1 0 0 0 0 0 0.0 0.0 0/0 0/0 0 9/26 at New England 1 0 0 0 0 0 0.0 0.0 0/0 0/0 0 10/3 NY, JETS 1 0 0 1 1 0.0 0.0 0/0 0/0 0 10/4 at Baltimore 1 0 0 1 1 0.5 1.5 0/0 0 10/31 at Kansas City 1 0 0 0 1 1 0.5 1.5 0/0 0 11/14 DETROIT 1 0 0 1 1 0.0 0.0 0/0 0 11/14 DETROIT 1 0 0 1 1 0.0 0.0 0/0 0 11/12 B PITTSBURGH 1 0 1 1 2 0.0 0.0 0/0 0 12/25 at Minnesota 1 0 0 1 1 1 0.0 0.0 0/0 0 12/19 at Miami 1 1 5 0 5 1.0 8.0 0/0 0 12/26 NEW ENGLAND 1 1 1 2 3 1.0 4.0 0/0 0 12/26 NEW ENGLAND 1 1 1 2 3 5 0.0 0.0 0/0 0 TMATTS' CAREER TOTALS REGULAR SEASON Year Team GP GS T AT TOT Sacks Yds Int/Yds PD 2010 Buffalo 15 4 10 13 23 2.5 13.5 0/0 1 EMPATS' CAREER TOTALS REGULAR SEASON Year Team GP GS T AT TOT Sacks Yds Int/Yds PD 2010 Buffalo 15 4 10 13 23 2.5 13.5 0/0 1 2011 Buffalo 14 4 13 5 18 0.0 0.0 0.0 0/0 0 2012 Buffalo 14 4 13 5 18 0.0 0.0 0.0 0/0 0	12/11	at San Diego	1	0				0.0	0.0	0/0	0	0	0	
1/1 at New England 1 0 1 2 3 1.0 10.0 0/0 0 SEASON TOTALS 14 0 8 12 20 2.5 19.0 0/0 0 MOATS' 2010 BAME-BY-GAME STATISTICS Date Opponent GP GS T AT TOT Sacks Yds Int/Yds PD 9/12 MIAMI 1 0 0 0 0 0 0.0 0.0 0/0 0 9/19 at Green Bay 1 0 0 0 0 0 0.0 0.0 0/0 0/0 0 9/26 at New England 1 0 0 0 0 0 0.0 0.0 0/0 0/0 0 10/3 NY. JETS 1 0 0 1 1 0.0 0.0 0/0 0/0 0 10/3 NY. JETS 1 0 0 1 1 0.0 0.0 0/0 0/0 0 10/4 at Baltimore 1 0 0 1 1 0.5 1.5 0/0 0 10/31 at Kansas City 1 0 0 0 1 1 0.5 1.5 0/0 0 11/7 CHICAGO 1 0 0 1 1 0.0 0.0 0/0 0 11/2 At Cincinnati 1 0 0 0 1 1 0.0 0.0 0/0 0 11/21 at Cincinnati 1 0 0 0 1 1 0.0 0.0 0/0 0 11/225 at Minnesota 1 0 0 1 1 0.0 0.0 0/0 0 12/25 at Minnesota 1 0 0 1 1 0.0 0.0 0/0 0 12/25 at Minnesota 1 1 1 1 2 0.0 0.0 0/0 0 12/25 at Minnesota 1 1 1 1 2 0.0 0.0 0/0 0 12/26 NEW ENGLAND 1 1 1 1 2 0.0 0.0 0/0 0 12/26 NEW ENGLAND 1 1 1 1 2 0.0 0.0 0/0 0 SEASON TOTALS 15 4 10 13 23 2.5 13.5 0/0 1 MOATS' CAREER TOTALS REGULAR SEASON Year Team GP GS T AT TOT Sacks Yds Int/Yds PD 0 2010 Buffalo 15 4 10 13 23 2.5 13.5 0/0 1 2011 Buffalo 14 4 13 5 18 0.0 0.0 0/0 0/0 0 2012 Buffalo 14 4 13 5 18 0.0 0.0 0/0 0/0 0 2013 Buffalo 16 12 27 21 48 0.0 0.0 0.0 0/0 0/0 0												0	1	
MUATS' 2010 GAME-BY-GAME STATISTICS												1	0	
Date Opponent GP GS T AT TOT Sacks Yds Int/Yds PD												0	0	
Date Opponent GP GS T AT TOT Sacks Yds Int/Yds PD						12	20	2.5	19.0	0/0	U	1	1	
9/12 MIAMI 1 0 0 0 0 0.0 0.0 0/0 0 9/19 at Green Bay 1 0 0 0 0 0.0 0.0 0/0 0 9/26 at New England 1 0 0 0 0 0.0 0.0 0/0 0 10/3 NY, JETS 1 0 0 1 1 0.0 0.0 0/0 0 10/10 JACKSONVILLE INACTIVE 10/24 at Baltimore 1 0 0 1 1 0.5 1.5 0/0 0 10/31 at Kansas City 1 0 0 0 0.0 0.0 0/0 0 11/72 CHICAGO 1 0 0 0 0 0.0 0/0 0 0 0 0 0 0 0 0 0 0 0 0 0 0 <t< th=""><th></th><th></th><th></th><th></th><th></th><th></th><th></th><th></th><th></th><th></th><th></th><th></th><th></th></t<>														
9/19 at Green Bay 1 0 0 0 0 0 0.0 0.0 0.0 0/0 0 9/26 at New England 1 0 0 0 1 1 0.0 0.0 0.0 0/0 0 10/3 NY. JETS 1 0 0 1 1 0.0 0.0 0/0 0 10/3 NY. JETS 1 0 0 1 1 0.0 0.0 0/0 0 10/10 JACKSONVILLE 10/24 at Baltimore 1 0 0 1 1 1 0.5 1.5 0/0 0 10/31 at Kansas City 1 0 0 0 0 0 0.0 0.0 0/0 0 11/7 CHICAGO 1 0 0 1 1 0.0 0.0 0/0 0 11/7 CHICAGO 1 0 0 1 1 0.0 0.0 0/0 0 11/74 DETROIT 1 0 0 0 2 2 0.0 0.0 0/0 0/0 1 11/24 at Cincinnati 1 0 0 0 0 0 0.0 0.0 0/0 0 11/28 PITTSBURGH 1 0 1 1 2 0.0 0.0 0/0 0 11/25 at Minnesota 1 0 0 1 1 2 0.0 0.0 0/0 0 12/15 at Minnesota 1 0 0 1 1 0.0 0.0 0/0 0 12/15 at Minnesota 1 0 0 1 1 0.0 0.0 0/0 0 12/15 at Minnesota 1 1 1 2 0.0 0.0 0/0 0 12/16 NEW ENGLAND 1 1 1 2 3 1.0 4.0 0/0 0 12/26 NEW ENGLAND 1 1 1 1 2 0.0 0.0 0/0 0 12/26 NEW ENGLAND 1 1 1 1 2 0.0 0.0 0/0 0 12/26 NEW ENGLAND 1 1 1 1 2 0.0 0.0 0/0 0 12/26 NEW ENGLAND 1 1 1 1 2 0.0 0.0 0/0 0 12/26 NEW ENGLAND 1 1 1 1 2 0.0 0.0 0/0 0 12/26 NEW ENGLAND 1 1 1 1 1 2 0.0 0.0 0/0 0 12/26 NEW ENGLAND 1 1 1 1 1 2 0.0 0.0 0/0 0 12/26 NEW ENGLAND 1 1 1 1 1 2 0.0 0.0 0/0 0 12/26 NEW ENGLAND 1 1 1 1 1 2 0.0 0.0 0/0 0 12/26 NEW ENGLAND 1 1 1 1 1 2 0.0 0.0 0/0 0 12/26 NEW ENGLAND 1 1 1 1 1 2 0.0 0.0 0/0 0 12/26 NEW ENGLAND 1 1 1 1 1 2 0.0 0.0 0/0 0 12/26 NEW ENGLAND 1 1 1 1 1 2 0.0 0.0 0/0 0 12/26 NEW ENGLAND 1 1 1 1 1 2 0.0 0.0 0/0 0/0 0 12/26 NEW ENGLAND 1 1 1 1 1 2 0.0 0.0 0/0 0/0 0 12/26 NEW ENGLAND 1 1 1 1 1 1 2 0.0 0.0 0/0 0/0 0 12/26 NEW ENGLAND 1 1 1 1 1 1 2 0.0 0.0 0/0 0/0 0 12/26 NEW ENGLAND 1 1 1 1 1 1 2 0.0 0.0 0/0 0/0 0 12/26 NEW ENGLAND 1 1 1 1 1 1 1 1 1 1 1 1 1 1 1 1 1 1 1												FF	FR	
9/26 at New England 1 0 0 0 1 0.0 0.0 0.0 0/0 0 10/3 NY, JETS 1 0 0 1 1 0.0 0.0 0/0 0/0 0 10/10 JACKSONVILLE INACTIVE 10/24 at Baltimore 1 0 0 1 1 0.5 1.5 0/0 0 10/31 at Kansas City 1 0 0 0 0 0.0 0.0 0/0 0/0 0 11/7 CHICAGO 1 0 0 1 1 0.0 0.0 0/0 0/0 0 11/14 DETROIT 1 0 0 2 2 2 0.0 0.0 0/0 0/0 1 11/24 at Cincinnati 1 0 0 0 0 0 0.0 0.0 0/0 0/0 1 11/25 at Minnesota 1 0 0 0 1 1 2 0.0 0.0 0/0 0 12/25 at Minnesota 1 0 0 0 1 1 0.0 0.0 0/0 0 12/12 CLEVELAND 1 1 1 2 0.0 0.0 0/0 0 12/12 at Miami 1 1 5 0 5 1.0 8.0 0/0 0 12/12 nt Miami 1 1 1 2 3 1.0 4.0 0/0 0 12/12 nt NY, Jets 1 1 2 3 5 0.0 0.0 0/0 0 1/2 at NY, Jets 1 1 2 3 5 0.0 0.0 0/0 0 1/2 at NY, Jets 1 1 2 3 5 0.0 0.0 0/0 0 1/2 at NY, Jets 1 1 2 3 5 0.0 0.0 0/0 0 1/2 Team GP GS T AT TOT Sacks Yds Int/Yds PD 1/2 1 Team GP GS T AT TOT Sacks Yds Int/Yds PD 1/2 1 Letfalo 14 0 8 12 20 2.5 13.5 0/0 1 1/2 2011 Buffalo 14 4 13 5 18 0.0 0.0 0/0 0/0 0 1/2 2012 Buffalo 14 4 13 5 18 0.0 0.0 0/0 0/0 0 1/2 2013 Buffalo 16 12 27 21 48 0.0 0.0 0.0 0/0 0/0 0												0	0	
10/3 NY. JETS 1 0 0 1 1 1 0.0 0.0 0/0 0 10/10 JACKSONVILLE												0	0	
10/10 JACKSONVILLE 10/24 at Baltimore 1 0 0 1 1 1 0.5 1.5 0/0 0 10/31 at Kansas City 1 0 0 0 0 0 0.0 0.0 0.0 0/0 0 11/31 at Kansas City 1 0 0 0 1 1 1 0.0 0.0 0.0 0/0 0 11/4 DETROIT 1 0 0 2 2 2 0.0 0.0 0/0 0/0 1 11/21 at Cincinnati 1 0 0 0 0 0 0 0.0 0.0 0/0 0 11/28 PITTSBURGH 1 0 1 1 2 0.0 0.0 0/0 0 12/5 at Minnesota 1 0 0 1 1 2 0.0 0.0 0/0 0 12/12 at Miami 1 1 2 2 3 1.0 4.0 0/0 0 12/12 at Miami 1 1 5 0 5 1.0 8.0 0/0 0 12/26 NEW ENGLAND 1 1 1 1 2 0.0 0.0 0/0 0 12/26 NEW ENGLAND 1 1 1 1 2 0.0 0.0 0/0 0 12/2 at NY. Jets 1 1 2 3 5 0.0 0.0 0/0 0 SEASON TOTALS 15 4 10 13 23 2.5 13.5 0/0 1 MOATS' CAREER TOTALS REGULAR SEASON Year Team GP GS T AT TOT Sacks Yds Int/Yds PD 2010 Buffalo 15 4 10 13 23 2.5 13.5 0/0 1 2011 Buffalo 14 4 13 5 18 0.0 0.0 0/0 0/0 0 2012 Buffalo 14 4 13 5 18 0.0 0.0 0/0 0/0 0 2013 Buffalo 16 12 27 21 48 0.0 0.0 0.0 0/0 0/0 0												0	0	
10/24 at Baltimore 1 0 0 1 1 1 0.5 1.5 0/0 0 10/31 at Kansas City 1 0 0 0 0 0 0.0 0.0 0.0 0/0 0 11/7 CHICAGO 1 0 0 1 1 0.0 0.0 0.0 0/0 0 11/14 DETROIT 1 0 0 2 2 0.0 0.0 0.0 0/0 1 11/24 at Cincinnati 1 0 0 0 0 0 0.0 0.0 0.0 0/0 0 11/25 at Minnesota 1 0 0 1 1 2 0.0 0.0 0/0 0 12/25 at Minnesota 1 0 0 1 1 0 0.0 0.0 0/0 0 12/25 at Minnesota 1 1 1 1 2 0.0 0.0 0/0 0 12/25 at Minnesota 1 1 1 1 2 0.0 0.0 0/0 0 12/26 NEW ENGLAND 1 1 1 1 2 3 1.0 4.0 0/0 0 12/26 NEW ENGLAND 1 1 1 1 2 0.0 0.0 0/0 0 12/26 NEW ENGLAND 1 1 1 1 2 0.0 0.0 0/0 0 12/26 NEW ENGLAND 1 1 1 1 2 0.0 0.0 0/0 0 12/26 NEW ENGLAND 1 1 1 1 2 0.0 0.0 0/0 0 12/26 NEW ENGLAND 1 1 1 1 2 0.0 0.0 0/0 0 12/26 NEW ENGLAND 1 1 1 1 2 0.0 0.0 0/0 0 12/26 NEW ENGLAND 1 1 1 1 2 0.0 0.0 0/0 0 12/26 NEW ENGLAND 1 1 1 1 1 2 0.0 0.0 0/0 0 12/26 NEW ENGLAND 1 1 1 1 1 1 2 0.0 0.0 0/0 0 12/26 NEW ENGLAND 1 1 1 1 1 1 2 0.0 0.0 0/0 0 12/26 NEW ENGLAND 1 1 1 1 1 2 0.0 0.0 0/0 0/0 0 12/26 NEW ENGLAND 1 1 1 1 1 2 0.0 0.0 0/0 0/0 0 12/26 NEW ENGLAND 1 1 1 1 1 2 0.0 0.0 0/0 0/0 0 12/26 NEW ENGLAND 1 1 1 1 1 2 0.0 0.0 0/0 0/0 0 12/26 NEW ENGLAND 1 1 1 1 1 2 0.0 0.0 0/0 0/0 0 12/26 NEW ENGLAND 1 1 1 1 1 2 0.0 0.0 0/0 0/0 0 12/26 NEW ENGLAND 1 1 1 1 1 1 2 0.0 0.0 0/0 0/0 0 12/26 NEW ENGLAND 1 1 1 1 1 1 1 1 1 1 1 1 1 1 1 1 1 1 1			-	, i		-	-			0,0			ŭ	
11/7 CHICAGO 1 0 0 1 1 0 0.0 0.0 0/0 0 11/14 DETROIT 1 0 0 0 2 2 2 0.0 0.0 0.0 0/0 1 11/24 at Cincinnati 1 0 0 0 0 0 0.0 0.0 0.0 0/0 0 11/28 PITTSBURGH 1 0 1 1 2 0.0 0.0 0/0 0 12/25 at Minnesota 1 0 0 0 1 1 0.0 0.0 0/0 0 12/12 CLEVELAND 1 1 1 2 3 1.0 4.0 0/0 0 12/19 at Miami 1 1 5 0 5 1.0 8.0 0/0 0 12/26 NEW ENGLAND 1 1 1 1 2 0.0 0.0 0/0 0 12/26 NEW ENGLAND 1 1 1 1 2 0.0 0.0 0/0 0 12/26 NEW ENGLAND 1 1 1 1 2 0.0 0.0 0/0 0 12/26 NEW ENGLAND 1 1 1 1 2 0.0 0.0 0/0 0 12/26 NEW ENGLAND 1 1 1 1 2 0.0 0.0 0/0 0 12/26 NEW ENGLAND 1 1 1 1 1 2 0.0 0.0 0/0 0 12/26 NEW ENGLAND 1 1 1 1 1 1 2 0.0 0.0 0/0 0 12/26 NEW ENGLAND 1 1 1 1 1 1 2 0.0 0.0 0/0 0 12/26 NEW ENGLAND 1 1 1 1 1 1 2 0.0 0.0 0/0 0 12/26 NEW ENGLAND 1 1 1 1 1 1 2 0.0 0.0 0/0 0 1/2 at N.Y. Jets 1 1 2 3 5 0.0 0.0 0/0 0/0 0 1/2 Tark PitTsburgh 1 1 1 2 3 5 0.0 0.0 0/0 0/0 0 1/2 Tark PitTsburgh 1 1 1 1 1 1 1 1 1 1 1 1 1 1 1 1 1 1 1			1	0	0	1	1			0/0	0	0	0	
11/14 DETROIT 1 0 0 2 2 0.0 0.0 0/0 1 11/21 at Cincinnati 1 0 0 0 0 0.0 0.0 0/0 0 11/28 PITTSBURGH 1 0 1 1 2 0.0 0.0 0/0 0 12/5 at Minnesota 1 0 0 1 1 0.0 0.0 0/0 0 12/12 CLEVELAND 1 1 5 0 5 1.0 8.0 0/0 0 12/26 NEW ENGLAND 1 1 1 2 3 5 0.0 0.0 0/0 0 1/2 at NY. Jets 1 1 2 3 5 0.0 0.0 0/0 0 SEASON TOTALS **BEGULAR SEASON Year Team GP GS T AT TOT Sacks Yds Int/Yds PD <td col<="" td=""><td>10/31</td><td>at Kansas City</td><td>1</td><td>0</td><td>0</td><td>0</td><td>0</td><td>0.0</td><td>0.0</td><td>0/0</td><td>0</td><td>0</td><td>0</td></td>	<td>10/31</td> <td>at Kansas City</td> <td>1</td> <td>0</td> <td>0</td> <td>0</td> <td>0</td> <td>0.0</td> <td>0.0</td> <td>0/0</td> <td>0</td> <td>0</td> <td>0</td>	10/31	at Kansas City	1	0	0	0	0	0.0	0.0	0/0	0	0	0
11/21 at Cincinnati 1 0 0 0 0 0.0 0.0 0/0 0 11/28 PITTSBURGH 1 0 1 1 2 0.0 0.0 0/0 0 12/5 at Minnesota 1 0 0 1 1 0.0 0.0 0/0 0 12/12 CLEVELAND 1 1 1 2 3 1.0 4.0 0/0 0 12/26 NEW ENGLAND 1 1 1 1 2 0.0 0.0 0/0 0 1/2 at NY. Jets 1 1 2 3 5 0.0 0.0 0/0 0 SEASON TOTALS MOATS' CAREER TOTALS REGULAR SEASON Year Team GP GS T AT TOT Sacks Yds Int/Yds PD 2010 Buffalo 15 4 10 13 23 2.5 13.5	11/7	CHICAGO	1	0	0	1	1	0.0	0.0	0/0	0	0	0	
11/28 PITTSBURGH 1 0 1 1 2 0.0 0.0 0/0 0 12/15 at Minnesota 1 0 0 1 1 1 0.0 0.0 0.0 0/0 0 12/15 at Minnesota 1 1 0 0 1 1 1 0.0 0.0 0.0 0/0 0 12/12 CLEVELAND 1 1 1 1 2 3 1.0 4.0 0/0 0 12/19 at Miami 1 1 5 0 5 1.0 8.0 0/0 0 12/26 NEW ENGLAND 1 1 1 1 2 0.0 0.0 0.0 0/0 0 12/2 at N.Y. Jets 1 1 2 3 5 0.0 0.0 0.0 0/0 0 1/2 at N.Y. Jets 1 1 2 3 5 0.0 0.0 0.0 0/0 1 **MOATS' CAREER TOTALS** **REGULAR SEASON** Year Team GP GS T AT TOT Sacks Yds Int/Yds PD 2010 Buffalo 15 4 10 13 23 2.5 13.5 0/0 1 2011 Buffalo 14 0 8 12 20 2.5 13.5 0/0 0 2012 Buffalo 14 4 13 5 18 0.0 0.0 0/0 0 2013 Buffalo 16 12 27 21 48 0.0 0.0 0/0 0/0 0												0	0	
12/5 at Minnesota 1 0 0 1 1 1 0.0 0.0 0/0 0 12/12 CLEVELAND 1 1 1 2 3 1.0 4.0 0/0 0 12/19 at Miami 1 1 5 0 5 1.0 8.0 0/0 0 12/26 NEW ENGLAND 1 1 1 1 2 0.0 0.0 0/0 0 12/26 NEW ENGLAND 1 1 1 1 2 0.0 0.0 0/0 0 12/2 at N.Y. Jets 1 1 2 3 5 0.0 0.0 0/0 0/0 0 SEASON TOTALS **BEGULAR SEASON** Year Team GP GS T AT TOT Sacks Yds Int/Yds PD 2010 Buffalo 15 4 10 13 23 2.5 13.5 0/0 1 2011 Buffalo 14 0 8 12 20 2.5 19.5 0/0 0 2012 Buffalo 14 4 13 5 18 0.0 0.0 0/0 0 2013 Buffalo 16 12 27 21 48 0.0 0.0 0/0 0/0 0												0	0	
12/12 CLEVELAND 1 1 1 2 3 1.0 4.0 0/0 0 12/19 at Miami 1 1 5 0 5 1.0 8.0 0/0 0 12/26 NEW ENGLAND 1 1 1 1 2 0.0 0.0 0.0 0/0 0 12/2 at N.Y. Jets 1 1 2 3 5 0.0 0.0 0.0 0/0 0 SEASON TOTALS 15 4 10 13 23 2.5 13.5 0/0 1 MUATS' CAREER TOTALS REGULAR SEASON Year Team GP GS T AT TOT Sacks Yds Int/Yds PD 2010 Buffalo 15 4 10 13 23 2.5 13.5 0/0 1 2011 Buffalo 14 0 8 12 20 2.5 19.0 0/0 0 2012 Buffalo 14 4 13 5 18 0.0 0.0 0/0 0 2013 Buffalo 16 12 27 21 48 0.0 0.0 0/0 0/0												0	0	
12/19 at Miami 1 1 5 0 5 1.0 8.0 0/0 0 12/26 NEW ENGLAND 1 1 1 1 2 0.0 0.0 0.0 0/0 0 1/2 at NY. Jets 1 1 2 3 5 0.0 0.0 0.0 0/0 0 SEASON TOTALS 15 4 10 13 23 2.5 13.5 0/0 1 MOATS' CAREER TOTALS REGULAR SEASON Year Team GP GS T AT TOT Sacks Yds Int/Yds PD 2010 Buffalo 15 4 10 13 23 2.5 13.5 0/0 1 2011 Buffalo 14 0 8 12 20 2.5 13.5 0/0 0 2012 Buffalo 14 4 13 5 18 0.0 0.0 0/0 0 2013 Buffalo 16 12 27 21 48 0.0 0.0 0/0 0/0												0	0	
12/26 NEW ENGLAND 1 1 1 1 2 0.0 0.0 0/0 0 1/2 at N.Y. Jets 1 1 2 3 5 0.0 0.0 0/0 0 SEASON TOTALS TegULAR SEASON Year Team GP GS T AT TOT Sacks Yds Int/Yds PD 2010 Buffalo 15 4 10 13 23 2.5 13.5 0/0 1 2011 Buffalo 14 0 8 12 20 2.5 19.0 0/0 0 2012 Buffalo 14 4 13 5 18 0.0 0.0 0/0 0 2013 Buffalo 16 12 27 21 48 0.0 0.0 0/0 0												1	0	
1/2 at N.Y. Jets 1 1 2 3 5 0.0 0.0 0/0 0 SEASON TOTALS MDATS' CAREER TOTALS REGULAR SEASON Year Team GP GS T AT TOT Sacks Yds Int/Yds PD 2010 Buffalo 15 4 10 13 23 2.5 13.5 0/0 1 2011 Buffalo 14 0 8 12 20 2.5 19.0 0/0 0 2012 Buffalo 14 4 13 5 18 0.0 0.0 0/0 0 2013 Buffalo 16 12 27 21 48 0.0 0.0 0/0 0												0	0	
SEASON TOTALS 15 4 10 13 23 2.5 13.5 0/0 1 MOATS' CAREER TOTALS REGULAR SEASON Year Team GP GS T AT TOT Sacks Yds Int/Yds PD 2010 Buffalo 15 4 10 13 23 2.5 13.5 0/0 1 2011 Buffalo 14 0 8 12 20 2.5 19.0 0/0 0 2012 Buffalo 14 4 13 5 18 0.0 0.0 0/0 0 2013 Buffalo 16 12 27 21 48 0.0 0.0 0/0 0												0	0	
REGULAR SEASON Year Team GP GS T AT TOT Sacks Yds Int/Yds PD 2010 Buffalo 15 4 10 13 23 2.5 13.5 0/0 1 2011 Buffalo 14 0 8 12 20 2.5 19.0 0/0 0 2012 Buffalo 14 4 13 5 18 0.0 0.0 0/0 0 2013 Buffalo 16 12 27 21 48 0.0 0.0 0/0 0												1	0	
REGULAR SEASON Year Team GP GS T AT TOT Sacks Yds Int/Yds PD 2010 Buffalo 15 4 10 13 23 2.5 13.5 0/0 1 2011 Buffalo 14 0 8 12 20 2.5 19.0 0/0 0 2012 Buffalo 14 4 13 5 18 0.0 0.0 0/0 0 2013 Buffalo 16 12 27 21 48 0.0 0.0 0/0 0	MOA	I TS' career tot	ALS											
2010 Buffalo 15 4 10 13 23 2.5 13.5 0/0 1 2011 Buffalo 14 0 8 12 20 2.5 19.0 0/0 0 2012 Buffalo 14 4 13 5 18 0.0 0.0 0/0 0 2013 Buffalo 16 12 27 21 48 0.0 0.0 0/0 0														
2011 Buffalo 14 0 8 12 20 2.5 19.0 0/0 0 2012 Buffalo 14 4 13 5 18 0.0 0.0 0/0 0 2013 Buffalo 16 12 27 21 48 0.0 0.0 0/0 0/0 0												FF	FR	
2012 Buffalo 14 4 13 5 18 0.0 0.0 0/0 0 2013 Buffalo 16 12 27 21 48 0.0 0.0 0/0 0												1	0	
2013 Buffalo 16 12 27 21 48 0.0 0.0 0/0 0												1	1	
												0	0	
												0	0	
2014 Pittsburgh 16 9 17 6 23 4.0 20.0 0/0 0												2	1	
2015 Pittsburgh 16 11 24 11 35 4.0 31.5 0/0 2 NFL TOTALS 91 40 99 68 167 13.0 84.0 0/0 3												0 4	2 4	

STEELERS TOTALS

32

20

41

17

8.0

51.5

0/0

ARTHUR MOATS

MOATS' CAREER TOTALS (Continued)

REGULAR SEASON

Career Special Teams Tackles (32): 10 in '10, 9 in '11, 7 in '12, 6 in '13.

REGULAR-SEASON SINGLE-GAME HIGHS:

Total Tackles: 8, vs. Carolina, 9/15/13; Solo Tackles: 7, vs. Carolina, 9/15/13; Sacks: 2.0, at Cincinnati, 12/7/14; Sack Yards: 9.0, twice, last at Cleveland, 1/3/16; Forced Fumbles: 1, four times, last at Cincinnati, 12/7/14; Fumble Recoveries: 1, four times, last at Cleveland, 1/3/16.

POSTSEASON

Year	Team	GP	GS	T	AT	TOT	Sacks	Yds	Int/Yds	PD	FF	FR
2014	Pittsburgh	1	0	0	1	1	0.0	0.0	0/0	0	0	0
2015	Pittsburgh	2	0	2	2	4	0.0	0.0	0/0	0	0	0
NFL TO	ITALS	3	0	2	3	5	0.0	0.0	0/0	0	0	0

Postseason Special Teams Tackles (1): 1 in '15.



ROOSEVELT NIX FB

HEIGHT: 5-11 WEIGHT: 248 **COLLEGE:** Kent State BORN: March 30, 1992 BIRTHPLACE: Reynoldsburg, Ohio HOW ACQUIRED: FA - '15 NFL EXPERIENCE: 2nd year

[15-3/0-0]: Placed on the Steelers' Reserve/ PRO Injured List due to a right foot injury on December 28, 2015...signed a Reserve/Future contract with the Steelers on January 9, 2015 ... released by the Atlanta Falcons on August 3, 2014...originally signed as an undrafted rookie free agent with the Falcons on May 12, 2014.

(15-3/0-0): Saw action in 15 regular-season 2015 games with three starts...recorded eight special teams tackles (two, 11/8 vs. Oakland, and one, 9/10 at New England, 9/20 vs. San Francisco, 10/12 at San Diego, 10/18 vs. Arizona, 11/1 vs. Cincinnati and 11/15 vs. Cleveland)...injured his right foot 12/27 at Baltimore...placed on the team's Reserve/Injured List due to a right foot injury on December 28 and missed the remainder of the season.

9/10 at New England: Made his NFL debut, seeing action on special teams.

11/1 vs. Cincinnati: Started his first career game.

11/8 vs. Oakland: Forced his first career fumble on special teams that was recovered by LB Anthony Chickillo...the Steelers scored on the ensuing drive to take a 35-21 lead.

11/15 vs. Cleveland: Caught his first career pass for a 10-yard gain.

Played in 49 games over his four-year COLLEGE career at Kent State (2010-13) and finished with 182 tackles, 65.0 TFLs, 24.0 sacks, 12 passes defensed, 12 forced fumbles and returned one fumble for a touchdown...became the first player in Kent State history and the fifth player in MAC history to earn first team all-conference honors in four seasons (2010-13)...his 65.0 TFLs are a school record and he ranks second in school history with 24.0 career sacks...in 2013, was named to the SI.com All-America Team and was selected to play in the Medal of Honor Bowl...named to Phil Steele's postseason All-MAC First Team squad in 2012...in 2011, earned OhioCollegeFootball.com and All-Ohio First Team honors... in 2010, became the first freshman to be named MAC Defensive Player of the Year, while being named MAC Freshman of the Year...also earned first-team Freshman All-American recognition from The Sporting News, Rivals.com, Phil Steele, CollegeFootballNews.com and the Football Writers of America in 2010...majored in criminal justice.

PERSONAL

Played at Reynoldsburg High School (Reynoldsburg, Ohio)...named OCC

player of the year, second-team all-state, first-team all-district, all-metro and first-team All-OCC...played in the 2010 Big 33 Classic for Ohio and was selected to play in the Ohio North-South All-Star game...registered 84 tackles, 34.0 TFLs and 8.0 sacks as a junior and earned second-team all-state, all-conference and firstteam all-district, Super 25 and first-team All-OCC honors...also lettered in wrestling...son of Johnny and Lisa Jones...Full name: Roosevelt Delbert Nix.

ROOSEVELT NIX =

				RU	SHING					RE	CEIVING		
Date	Opponent	GP	GS	Att	Yds	Avg	Lg	TD	No	Yds	Avg	Lg	TD
9/10	at New England	1	0	0	0	0.0	0	0	0	0	0.0	0	0
9/20	SAN FRANCISCO	1	0	0	0	0.0	0	0	0	0	0.0	0	0
9/27	at St. Louis	1	0	0	0	0.0	0	0	0	0	0.0	0	0
10/1	BALTIMORE	1	0	0	0	0.0	0	0	0	0	0.0	0	0
10/12	at San Diego	1	0	0	0	0.0	0	0	0	0	0.0	0	0
10/18	ARIZONA	1	0	0	0	0.0	0	0	0	0	0.0	0	0
10/25	at Kansas City	1	0	0	0	0.0	0	0	0	0	0.0	0	0
11/1	CINCINNATI	1	1	0	0	0.0	0	0	0	0	0.0	0	0
11/8	OAKLAND	1	0	0	0	0.0	0	0	0	0	0.0	0	0
11/15	CLEVELAND	1	1	0	0	0.0	0	0	1	10	10.0	10	0
11/29	at Seattle	1	0	0	0	0.0	0	0	1	6	6.0	6	0
12/6	INDIANAPOLIS	1	1	0	0	0.0	0	0	0	0	0.0	0	0
12/13	at Cincinnati	1	0	0	0	0.0	0	0	0	0	0.0	0	0
12/20	DENVER	1	0	0	0	0.0	0	0	0	0	0.0	0	0
12/27	at Baltimore	1	0	0	0	0.0	0	0	0	0	0.0	0	0
12/28 -	– SEASON	RESERVE/INJURED LIST											
NFL TO	TALS	15	3	0	0	0.0	0	0	2	16	16.0	10	0

Career Special Teams Tackles (8): 8 in '15.

Additional Statistics: Forced his first career fumble on special teams 11/8/15 vs. Oakland.

NIX	'S CAREER TO	TALS											
POSTS	SEASON												
					RE	CEIVING							
Date	Team	GP	GS	Att	Yds	Avg	Lg	TD	No	Yds	Avg	Lg	TD
2015	Pittsburgh		RESERVE/INJURED LIST										
NFL TO	TALS	O O O O O.O O O								0	0.0	0	0



LEVI NORWOOD WR

HEIGHT: 6-0 **WEIGHT: 197 COLLEGE:** Baylor BORN: June 16, 1992 BIRTHPLACE: Richmond, Va HOW ACQUIRED: FA - '16 NFL EXPERIENCE: 1st year

(0-0/0-0): Signed a Reserve/Future contract PRO with the Steelers on February 2, 2016... released by the Chicago Bears on August 30, 2015... originally signed with the Bears as an undrafted rookie free agent on May 3, 2015.

Saw action in 49 games with 18 starts COLLEGE at Baylor (2011-14)...totaled 128 recep-

tions for 1,626 yards with 11 receiving touchdowns... added 64 punt returns for 559 yards with two punts returned for touchdowns...also totaled 768 kickoff return yards...was a member of winningest class in school history that went to five straight bowl games

and won two conference championships (2013-14)... was an All-Big 12 honorable mention as kick and punt returner in both 2013 and 2014, while also being honored as an All-Big 12 receiver and all-purpose player as junior in 2013...owns the school's single-season record with two punt returns for touchdowns in 2013... was a two-time Academic All-Big 12 honoree and a five-time Big 12 Commissioner's Honor Roll member... was a member of the 2010-11 Baylor basketball team... traveled on mission trips with Baylor student-athletes in May 2012 (Kenya) and May 2013 (Kenya/Zambia)... graduated in May 2014 with degree in public relations.

LEVI NORWOOD

PERSONAL

Attended Midway High School (Waco, Texas)...named 2009 first-team All-

District 16-4A as senior after totaling 591 yards with four touchdowns on 42 receptions...did not play high school football during junior season in 2008...transferred to Midway High School from State College Area High School (State College, Pa.), following his sophomore season...played two seasons of basketball at Midway, where he averaged 9.0 points, 3.8 assists and 2.6 steals as senior in 2009-10...son of Brian and Tiffiney Norwood...dad is an associate head coach for Tulsa...has three brothers, Gabriel, Jordan, Zaccariah, and one sister, Brianna...his brother, Gabe, started on George Mason's 2006 Final Four team...his brother, Jordan, played wide receiver at Penn State and currently for the Denver Broncos...Full name: Levi Alexander Norwood.



SHAKIM PHILLIPS WR

HEIGHT: 6-2 WEIGHT: 204

COLLEGE: Boston College BORN: March 19, 1992

BIRTHPLACE: Paterson, N.J. HOW ACQUIRED: RFA - '15 NFL EXPERIENCE: 1st year

(0-0/0-0): Signed a Reserve/Future contract PRO with the Steelers on January 18, 2016...

added to the Steelers' practice squad on September 6, 2015...released by the Steelers on September 5, 2015...originally signed with the Steelers as an undrafted rookie free agent on May 12, 2015.

2015

(0-0/0-0): Spent the entire 2015 season on the Steelers' practice squad.

COLLEGE

Played for Boston College (2010 and 2014) and the University of Connecticut [2011-13]...totaled 14 receptions for 291 yards with four receiving touchdowns at Boston College...at Connecticut, he totaled 60 receptions for 805 yards with four receiving touchdowns...graduated from Connecticut with a degree in resource economics.

PERSONAL

Attended DePaul Catholic High School (Wayne, N.J.)...played for the East in

the U.S. Army All-American Bowl in 2010...helped school earn a 7-2 record as a senior in 2009...as a junior in 2008, he recorded 40 receptions for 765 yards with 12 receiving touchdowns...son of Melinda Phillips... Full name: Shakim Kemar Phillips.



ROY PHILON DT

HEIGHT: 6-3 WEIGHT: 291 COLLEGE: Louisville BORN: March 26, 1991 BIRTHPLACE: Lexington, Ky. HOW ACQUIRED: FA - '16 NFL EXPERIENCE: 1st year

(0-0/0-0): Signed with the Steelers on Feb-PRO ruary 22, 2016...released by the Detroit Lions on August 31, 2015...signed with the Lions on January 6, 2015...added to the Lions' practice squad on November 3, 2014...released from the Chicago Bears' practice squad on October 7, 2014...signed to the Bears' practice squad on September 16, 2014...released from the Bears' practice squad on September 9, 2014...signed to the Bears' practice squad on September 1, 2014... released by the Steelers on August 30, 2014...originally signed with the Steelers as an undrafted rookie free agent on May 10, 2014.

2015

(0-0): Not on an NFL roster.

2014

(0-0/0-0) (CHI/DET): Spent time on the Bears' and Lions' practice squads.

COLLEGE

Played in 47 games with 30 starts for Louisville (2009-13)...recorded 116

tackles, 22.5 TFLs, 8.0 sacks, one pass defensed and one forced fumble...as a senior in 2013, set singleseason career highs with 12 starts, 41 tackles, 12.0 TFLs and 4.0 sacks...majored in justice administration.

PERSONAL

Attended Bryan Station High School (Lexington, Ky.)...selected to play in

the Border Bowl, where he registered eight tackles and 2.0 TFLs...as a senior in 2008, was named first-team All-State by the Courier-Journal...son of Deltoria Kincaid and Terry Philon...Full name: Roy Lewis Philon.



MAURKICE POUNCEY C

HEIGHT: 6-4 WEIGHT: 304 **COLLEGE:** Florida BORN: July 24, 1989 BIRTHPLACE: Lakeland, Fla. HOW ACQUIRED: D1 - '10 (#18) NFL EXPERIENCE: 7th year



CAREER HIGHLIGHTS

Became the first center in NFL history to be selected to the Pro Bowl in each of his first three seasons (2010-12), and he earned his fourth Pro Bowl selection in 2014.

Named first-team Associated Press All-Pro twice (2011 and 2014).

Earned second-team Associated Press All-Pro honors twice (2010 and 2012).

Named to the 2012 USA Football All-Fundamentals Team.

Named to Pro Football Weekly/PFWA's All-NFL Team in 2011.

Named to The Sporting News' All-Rookie Team and PFW/PFWA All-Rookie Team in 2010.

Selected to Pro Football Weekly's Midseason All-Pro Team as a rookie.

Won the Joe Greene Great Performance Award, given annually to the Steelers' top rookie, in 2010 after becoming the first Steelers' rookie lineman to start his first NFL game since 2000 (Marvel Smith).

MAURKICE POUNCEY

[62-62/3-3]: Placed on the Steelers' Reserve/Injured; Designated for Return List due to a right leg injury on September 6, 2015...signed a five-year contract extension with the Steelers on June 12, 2014, to remain with the team through 2019...placed on the Steelers' Reserve/Injured List due to a right knee injury on September 9, 2013...placed on the Steelers' Reserve/Injured List due to an ankle injury on February 5, 2011...originally drafted by the Steelers in the first round [18th overall] of the 2010 NFL Draft.

(0-0/0-0): Spent the entire season on the Steelers' Reserve/Injured; Designated for Return List due to a right leg injury he suffered during the preseason.

[16-16/1-1]: Started at C in all 16 regular-season games for the second time in his career (2010)...was part of an offensive line that helped block for the offense to set numerous single-season team records, including total points (436), total yards (6,577) and total first downs (379)...also helped block for an offense that led the NFL in time of possession (32:24), yards per first down play (6.42) and tied for the league lead in yards per play (6.2)....was part of an offensive line that allowed zero sacks in three games during the regular season (10/26 vs. Indianapolis, 12/7 at Cincinnati and 12/28 vs. Cincinnati)...made his 50th career regular-season start 9/28 at Tampa Bay...also started the lone postseason contest at C.

9/21 at Carolina: Was part of an offensive line that helped block for RB Le'Veon Bell and RB LeGarrette Blount to each record 100-yard games...marked the first time since 1986 that the Steelers had two 100-yard rushers in the same game.

10/26 vs. Indianapolis: Was part of an offensive line that allowed QB Ben Roethlisberger to throw for singlegame team records in completions (40) passing yards (522) and passing touchdowns (6).

11/2 vs. Baltimore: Was part of an offensive line that helped block for Roethlisberger to throw six touchdowns and to total an NFL record 12 touchdown passes in back-to-back games.

11/17 at Tennessee: Was part of an offensive line that helped pave the way for Bell to record the fourth-highest single game rushing total in team history [204 yards].

(1-1): Started at C in the season opener 9/8 vs. Tennessee, but he left the game in the first quarter with a right knee injury and did not return... placed on the Steelers' Reserve/Injured List due to a right knee injury on September 9.

(15-15): Started all 15 games played (14 at C and 1 at LG)...his first and only career start at LG was 12/2 at Baltimore...inactive due to a right knee injury 10/21 at Cincinnati...was part of an offensive line that helped block for Roethlisberger to throw for 26 touchdowns and register a passer rating of 97.0.

[14-14/0-0]: Started 14 games at C during the regular season...inactive 12/19 at San Francisco and 12/24 vs. St. Louis due to an ankle injury...helped block for the Steelers' offense to gain 372.3 total net yards per game and for Roethlisberger to throw for 4,077 yards during the regular season... inactive due to an ankle injury for the AFC Wild Card Game 1/8 at Denver.

(16-16/2-2): Started all 16 regular-season games at C as a rookie...became the first Steelers' rookie lineman to start in his first NFL game since 2000 (Marvel Smith) when he started 9/12 vs. Atlanta...helped pave the way for RB Rashard Mendenhall to rush for a career-high 1,273 yards with a career-high 13 rushing touchdowns...started the first two postseason contests...injured his ankle in the first quarter and did not return to the AFC Championship Game 1/23 vs. N.Y. Jets...placed on the Steelers' Reserve/Injured List due to an ankle injury on February 5.

COLLEGE

Started 39-of-41 games that he appeared in for Florida (2007-09)...in

2009 as a junior, became the first player in school history to capture the Rimington Trophy, given annually to the nation's best center...also in 2009, was a unanimous All-Southeastern Conference first-team choice, and an All-America first-team selection by The NFL Draft Report, Football Writers Association and Walter Camp, adding second-team honors from the Associated Press...helped lead his team to an SEC Championship and FedEx BCS National Championship in 2008... also in 2008, he was named All-Southeastern Conference first team...as a freshman in 2007, was named first-team Freshman All-America by the College Football News and Rivals.com and was a member of the Freshman All-Southeastern Conference squads selected by the league's coaches and Associated Press...majored in social and behavioral sciences.

MAURKICE POUNCEY =

PERSONAL

Attended Lakeland High School (Lakeland, Fla.)...was one of 16 offensive

linemen named to the Atlanta Journal-Constitution's Super Southern 100 squad...also a two-time All-State selection... as a senior, he and his twin brother, Mike, helped lead Lakeland to its 45th consecutive victory, third-consecutive Class 5A State Championship and second-straight USA Today National Championship in 2006...they were part of an offensive line that blocked for a 4,000-yard rushing team that season...Maurkice and Mike were also teammates at Florida...Mike was drafted in the first round by the Miami Dolphins in the 2011 NFL Draft....son of Lisa and Rob Webster...has one daughter, Jayda...Full name: LaShawn Maurkice Pouncey.

POU	NCEY'S	AREER TOTALS		
Year	Team		GP	GS
2010	Pittsburgh		16	16
2011	Pittsburgh		14	14
2012	Pittsburgh		15	15
2013	Pittsburgh		1	1
2014	Pittsburgh		16	16
2015	Pittsburgh	RESERVE/INJURED; DESIGNAT	ED FOR RE	TURN
NFL TO	TALS		62	62

POU	NCEY'S	OSTSEASON CAREER TOTALS		
Year	Team	G	Р (GS
2010	Pittsburgh		2	2
2011	Pittsburgh	INACTIVE		
2014	Pittsburgh		1	1
2015	Pittsburgh	RESERVE/INJURED; DESIGNATED F	OR RETURN	
NFL TO	TALS		3	3



MIKE REILLY LB

HEIGHT: 6-4 WEIGHT: 240 **COLLEGE:** William & Mary BORN: December 14, 1991

BIRTHPLACE: Old Tappan, N.J. HOW ACQUIRED: FA - '16 NFL EXPERIENCE: 1st year

(0-0/0-0): Signed with the Steelers on June PRO 8, 2016...released by the Arizona Cardinals on May 9, 2016...signed a Reserve/Future Contract with the Cardinals on January 5, 2016...released by the Cleveland Browns on September 5, 2015...originally signed with the Browns as an undrafted rookie free agent on May 26, 2015.

Saw action in 45 games in his four years COLLEGE

at William & Mary (2011-14)...totaled 135 tackles, 32.0 TFLs, 27.0 sacks and five forced fumbles...his 27.0 sacks rank second all-time in school history...earned second-team All-America honors as a

senior in 2014 and was chosen as the CAA Defensive Player of the Year....earned third-team All-America accolades as a junior in 2013...majored in kinesiology.

PERSONAL

Attended Northern Valley Regional High School (Demarest, N.J.)...earned

first-team all-county and first-team all-league honors as a senior...recorded 23.0 sacks during a two-year span, setting a school record...honored as the Athlete of the Month for Northern Valley Old Tappan...selected as the Combine King MVP at the National Underclassmen Combine New Jersey...son of Terence and Betty Reilly.



DARYL RICHARDSON RB

HEIGHT: 5-11
WEIGHT: 196
COLLEGE: Abilene Christian
BORN: April 12, 1990

BIRTHPLACE: Jacksonville, Fla. HOWACQUIRED: FA – '16 NFLEXPERIENCE: 3rd Year

PRO (0-0/0-0): Signed a Reserve/Future Contract with the Steelers on January 20, 2016...

added to the Cleveland Browns' practice squad on December 30, 2015...released by the Browns on December 28, 2015...signed by the Browns on December 15, 2015...released from the Houston Texans' practice squad on November 3, 2015...added to the Texans' practice squad on October 28, 2015...released from the Texans' practice squad on October 20, 2015... added to the Texans' practice squad on September 23, 2015...released by the N.Y. Jets on September 5, 2015... signed a Reserve/Future contract with the Jets on December 30, 2014...added to the Jets' practice squad on September 1, 2014...released by the Jets on August 30, 2014...acquired by the Jets off waivers (from St. Louis) on May 16, 2014...released by the Rams on May 15, 2014...originally drafted by the Rams in the seventh round (252nd overall) of the 2012 NFL Draft.

(0-0) (HOU/CLE): Spent time on the Texans' practice squad and on the Cleveland Browns'

active roster (Inactive Weeks 15 and 16).

2014 (0-0) (N

(0-0) (NYJ): Spent the entire season on the Jets' practice squad.

(8-3) (STL): Played in eight games with three starts..recorded 69 rushes for 215 yards...added 14 receptions for 121 yards.

(16-0) (STL): Saw action in all 16 games... setting career highs in attempts (98), rushing yards (475), rushing long (53), receptions (24), receiving yards (163) and receiving long (26).

COLLEGE

Played three seasons at Abilene Christian (2009-11) after beginning his col-

legiate career at Cisco Junior College (Texas) in 2008... appeared in 34 games with 22 starts for Abilene Christian...ranks second in Abilene Christian history in rushing touchdowns (38), fourth in points scored (228) and fifth in rushing yards (2,303)...was a three-time All-Lone Star Conference selection.

PERSONAL

Attended Sandalwood High School (Jacksonville, Fla.)...led the Jackson-

ville area with 1,620 rushing yards as a senior...named a *Florida Times-Union* Super 24 selection as a senior... Full name: Daryl Lashay Richardson.

				RU	SHING					RE	CEIVING		
Date	Opponent	GP	GS	Att	Yds	Avg	Lg	TD	No	Yds	Avg	Lg	TD
9/8	ARIZONA	1	1	20	63	3.2	10	0	5	33	6.6	15	0
9/15	at Atlanta	1	1	10	35	3.5	10	0	5	45	9.0	19	0
9/22	at Dallas	1	0	0	0	0.0	0	0	0	0	0.0	0	0
9/26	SAN FRANCISCO	1	1	12	16	1.3	4	0	1	8	8.0	8	0
10/6	JACKSONVILLE	1	0	13	48	3.7	13	0	0	0	0.0	0	0
10/13	at Houston	1	0	3	5	1.7	4	0	1	18	18.0	18	0
10/20	at Carolina	1	0	3	9	3.0	10	0	1	9	9.0	9	0
10/28	SEATTLE	1	0	8	39	4.9	14	0	1	8	8.0	8	0
11/3	TENNESSEE						I N	ACTIVE					
11/10	at Indianapolis						I N	ACTIVE					
11/24	CHICAGO						I N	ACTIVE					
12/1	at San Francisco						I N	ACTIVE					
12/8	at Arizona						I N	ACTIVE					
12/15	NEW ORLEANS						I N	ACTIVE					
12/22	TAMPA BAY						I N	ACTIVE					
12/29	at Seattle						I N	ACTIVE					
SEASO	N TOTALS	8	3	69	215	3.1	14	0	14	121	8.6	19	0

DARYL RICHARDSON =

				RU	ISHING					RE	CEIVING		
Date	Opponent	GP	GS	Att	Yds	Avg	Lg	TD	No	Yds	Avg	Lg	TD
9/9	at Detroit	1	0	2	20	10.0	11	0	0	0	0.0	0	0
9/16	WASHINGTON	1	0	15	83	5.5	53	0	2	19	9.5	18	0
9/23	at Chicago	1	0	4	16	4.0	12	0	1	4	4.0	4	0
9/30	SEATTLE	1	0	6	16	2.7	8	0	2	13	6.5	11	0
10/4	ARIZONA	1	0	9	35	3.9	16	0	0	0	0.0	0	0
10/14	at Miami	1	0	11	76	6.9	44	0	2	23	11.5	26	0
10/21	GREEN BAY	1	0	8	36	4.5	11	0	3	43	14.3	20	0
10/28	NEW ENGLAND	1	0	7	53	7.6	20	0	4	-3	-0.8	7	0
11/11	at San Francisco	1	0	7	58	8.3	32	0	1	0	0.0	0	0
11/18	N.Y. JETS	1	0	6	26	4.3	11	0	1	18	18.0	18	0
11/25	at Arizona	1	0	7	32	4.6	9	0	0	0	0.0	0	0
12/2	SAN FRANCISCO	1	0	3	6	2.0	3	0	3	7	2.3	4	0
12/9	at Buffalo	1	0	3	4	1.3	2	0	0	0	0.0	0	0
12/16	MINNESOTA	1	0	3	5	1.7	3	0	3	25	8.3	13	0
12/23	at Tampa Bay	1	0	5	9	1.8	6	0	0	0	0.0	0	0
12/30	at Seattle	1	0	2	0	0.0	0	0	2	14	7.0	11	0
SEASOI	N TOTALS	16	0	98	475	4.8	53	0	24	163	6.8	26	0

RIC	HARDSON	l'S caree	R TOTAL	.S									
				RL	ISHING					RE	CEIVING		
Year	Team	GP	GS	Att	Yds	Avg	Lg	TD	No	Yds	Avg	Lg	TD
2012	St. Louis	16	0	98	475	4.8	53	0	24	163	6.8	26	0
2013	St. Louis	8	3	69	215	3.1	14	0	14	121	8.6	19	0
2014	N.Y. Jets	0	0	0	0	0.0	0	0	0	0	0.0	0	0
2015	Hou/Cle	0	0	0	0	0.0	0	0	0	0	0.0	0	0
NFL TO	ITALS	24	3	167	690	4.1	53	0	38	284	7.5	26	0

REGULAR-SEASON SINGLE-GAME HIGHS:

Attempts: 20, vs. Arizona, 9/8/13; Yards: 83, vs. Washington, 9/16/12; Avg. (Min. 10 Att.): 6.9, at Miami, 10/14/12; Long: 53, vs. Washington, 9/16/12; Touchdowns: N/A; Receiving: 10, twice, last at Atlanta, 9/15/13; Receiving Yards: 45, at Atlanta, 9/15/13; Receiving Long: 26, at Miami, 10/14/12; Receiving Touchdowns: N/A.



HEIGHT: 6-5 WEIGHT: 240 COLLEGE: Miami (Ohio) BORN: March 2, 1982 BIRTHPLACE: Cory Rawson, Ohio

HOW ACQUIRED: D1 - 'O4 (#11) NFL EXPERIENCE: 13th year









CAREER HIGHLIGHTS

Has started the most games at QB in team history (169), and he has the most wins in team history (113) during the regular season.

In 12 seasons he has led the Steelers to eight postseason berths, five AFC North Championships, three AFC Championships and two Super Bowl victories in three championship game appearances, becoming the youngest quarterback to ever win a Super Bowl (23, Super Bowl XL), and the secondyoungest quarterback to win his second Super Bowl (Tom Brady).

Holds career franchise regular-season records in numerous passing categories, including passing touchdowns (272), passing yards (42,995), passer rating (94.0), completions (3,476), pass attempts (5,423), completion percentage (64.1), yards per attempt (7.9), 300-yard passing games (45) and 3,000-yard passing seasons (10).

Owns many franchise records for career postseason passing, including passing yards (4,052), attempts (522), completions (321) and completion percentage (61.5), and he is tied with Terry Bradshaw for the most postseason 300-yard passing games (3).

Holds many of the single-season passing records for the Steelers including completions (408 in '14), attempts (608 in '14), touchdown passes (32 in '07 and '14), passer rating (104.1 in '07), completion percentage (68.0 in '15), passing yards (4,952 in '14], 300-yard games (9 in '14) and games with a passer rating of 100.0 or more (10 in '14).

He owns the top nine completion percentages for a single season, has completed 8-of-the10 most passes in a single season and has registered five of the six most passing yards in a single season in franchise history.

Holds the Steelers single-game records for most passing yards (522, 10/26/14 vs. Ind.), com-

pletions (40, twice, last vs. Denver, 12/20/15), attempts (58, 11/30/14 vs. New Orleans), completion percentage (85.7, 11/26/07 vs. Mia.) and touchdown passes (6), which he did in back-to-back games in 2014 (10/26 vs. Ind. and 11/2 vs. Bal.).

Is 18-1 all-time at home in October as a starter, the best winning percentage in NFL history at home in October (.947).

By completing 40 passes against Denver in 2015 [12/20], he became the first quarterback in NFL history to have two 40-completion games in a career.

In 2015, he became the 16th quarterback in NFL history, (fifth active and first Steeler) to record 40,000 passing yards.

He reached 40,000 passing yards in 163 games, the fifth-fewest games in NFL history to accomplish that feat.

In 2015, he reached the 3,000-yard passing mark for the 10th straight season, to become the sixth player in NFL history to reach 3,000 passing yards in 10 straight seasons.

With his 456-yard passing game at Seattle in 2015 [11/29], he became the sixth NFL quarterback since 1960 to record eight 400-yard passing games during the regular-season.

In 2015, he became the 11th quarterback to record 45 career 300-yard games during the regular season.

Has reached 15 touchdown passes in his first 12 seasons in the league, which are the second-most consecutive seasons to start a career with at least 15 passing touchdowns in NFL history (Peyton Manning, 13).

In 2015, he became the 14th player in NFL History to throw 270 touchdowns during the regular

season, and he became the 11th player in NFL history to throw at least 150 passing touchdowns at home during the regular season.

Entering the 2016 season, he has thrown at least one touchdown pass in 38 straight home games that he has played in, the second-longest active streak and fourth-longest streak in NFL history.

With his 522-yard passing performance against Indianapolis in 2014 (10/26), he became the first quarterback in NFL history to have two 500-yard passing games in a career.

By throwing 12 total touchdowns in a two-game span in 2014 (Weeks 8-9), he set an NFL record for the most touchdown passes in a two-game span.

Threw at least one touchdown in 30 consecutive regular-season games that he played in, a team record, which started 9/9/12 at Denver and ended 9/11/14 at Baltimore.

In 2014, he became one of six quarterbacks in NFL history to earn wins against at least 31 other teams with a Week 15 victory at Atlanta.

Earned his second consecutive Pro Bowl selection and his fourth overall selection in 2015 (2007, 2011, 2014-15).

Named the Steelers' 2013 Walter Payton Man of the Year, an award that recognizes a player's offthe-field community service as well as his playing excellence.

Became just the fourth quarterback in NFL history (Tom Brady, Joe Montana and Terry Bradshaw) to win 100 games in the first 150 starts of his career.

Recorded his 90th win during the regular season in his 135th start, to become the fifth-fastest quarterback in the Super Bowl era to reach 90 regular-season wins as a starter.

Became just the fourth quarterback who began their career in the Super Bowl era to reach 80 wins in 113 or fewer starts.

Became the first QB in franchise history to throw for more than 300 yards in three consecutive games (Weeks 7-9 in 2011).

Reached 25,000 passing yards in 3,109 passes, which is the second-fastest in NFL history (Kurt Warner, 3,076).

Surpassed 300 completions in a franchise record five seasons (2009, 2011, 2013-15).

Is only the second quarterback in team history (Terry Bradshaw, 111) to reach 100 career wins in the regular season.

Named AFC Player of the Month (November, 2013).

Has been named AFC Offensive Player of the Week 13 times in his career [Weeks 2 and 10, 2015, Weeks 8-9, 2014, Week 11, 2013, Weeks 5 and 8, 2011, Week 17, 2010, Week 15, 2009, Week 5, 2008, Weeks 10 and 16, 2007 and Week 6, 2004]

Has been named the FedEx Air Player of the Week 12 times [Weeks 10, 13 and 15, 2015, Weeks 8-9 and 14-15, 2014, Week 8, 2011, Week 5, 2008, Weeks 9 and 16, 2007 and Week 5, 2006].

Earned Sunday ESPN NFL Primetime Game Ball honors for the Wild Card Game, Divisional Playoff and AFC Championship Game in 2005.

Recipient of the 2010 Pro Football Writers' "The Chief Award," which was established in honor of the Steelers' founder, Arthur J. Rooney, Sr., and is presented annually to the Steeler that best exemplifies the spirit of cooperation with the media.

Named Offensive Rookie of the Year by the Associated Press, Sports Illustrated, The Sporting News, Pro Football Weekly, PFWA, Football Digest and Pepsi, won the Joe Greene Great Performance Award given annually to the Steelers' top rookie, named to Pro Football Weekly's and the PFWA's All-Rookie Team, named Pepsi NFL Rookie of the Week (Weeks 3-6, 8, 9, 11, 13 and 16), NFL Rookie of the Month (October) all as a rookie in 2004.

PRO

(171-169/17-17): Signed a new five-year contract with the Steelers on March 13,

2015...signed an eight-year contract with the Steelers during the 2008 offseason...originally drafted by the Steelers in the first round (11th overall) of the 2004 NFL Draft.

BEN ROETHLISBERGER

2015 tain for the seventh time...saw action in 12 games with 11 starts during the regular season...inactive due to a left knee injury 10/1 vs. Baltimore, 10/12 at San Diego, 10/18 vs. Arizona and 10/25 at Kansas City...

[12-11/2-2]: Named an offensive team cap-

totaled 3,938 passing yards during the regular season... reached 3,500 passing yards for the third straight season, extending his team record...threw for 21 touchdowns...has thrown at least 20 touchdowns in five straight seasons, a team record...started both postseason contests, finishing with a 93.3 passer rating, the second-highest in a single postseason in his career.

9/10 at New England: Totaled 351 passing yards, marking his second straight season opener with at least 300 passing yards and the third season opener of his career with at least 300 passing yards...marked his fourth straight 300-yard game against New England.

9/20 vs. San Francisco: Named AFC Offensive Player of the Week...threw for 369 yards with three touchdowns for a passer rating of 155.8...has thrown for at least 300 yards in the first two games of a season for the first time in his career...has thrown for at least 300 yards against four straight NFC opponents.

9/27 at St. Louis: Left the game in the third quarter due to a left knee injury and did not return.

11/1 vs. Cincinnati: Returned to the starting lineup after missing four games due to a left knee injury... moved into sole possession of 15th place on the NFL's all-time passing touchdowns list...joined Warren Moon as the second quarterback in NFL history to throw at least 30 touchdowns against the Bengals.

11/8 vs. Oakland: Threw for 334 yards before leaving the game in the fourth quarter due to a left foot injury... passed Joe Montana for the 14th-most passing yards in NFL history...reached 200 passing yards in the first half for the 24th time in his career...threw for 153 yards in the first quarter, the third-most in an opening quarter in a single game in his career.

11/15 vs. Cleveland: Named AFC Offensive Player of the Week...and FedEx Air Player of the Week...did not start the game but entered the game early in the first quarter due to an injury to QB Landry Jones...completed 22-of-33 passes for 379 yards with three touchdowns and one interception...the 379 yards are the most in NFL history for a quarterback that did not start the game...surpassed Kerry Collins for the 13th most passing yards in NFL history.

11/29 at Seattle: Totaled 456 passing yards, his eighth career 400-yard game during the regular season...his 456 yards are a career-high in a regular-season road game and are the third-most in a single-game in his career...his 55 pass attempts are the second-most in a single-game in his career...attempted 19 passes in the first quarter, the second-most attempts in the opening quarter of a game in his career...passed Dave Krieg for sole possession of 14th place for the most passing touchdowns in NFL history...left the game in the fourth quarter to go through the NFL's Concussion Protocol.

12/6 vs. Indianapolis: Named FedEx Air Player of the Week...marked his fourth straight game with at least 300 passing yards, matching a career-long streak and setting a team record...has thrown for at least 350 yards in three straight games, matching a career-long streak... threw at least four touchdowns for the 10th time in his career, extending his franchise record...now has seven regular-season games with at least four touchdown passes and zero interceptions tying Jeff Garcia for the eighth-most such games in the NFL since 1960... threw for at least 200 yards in the first half for the fourth straight game, becoming the first quarterback to accomplish that feat since Dan Fouts in 1981...threw a 68-yard touchdown to WR Martavis Bryant, his 14th career touchdown pass of at least 60 yards, extending his franchise record...has completed a pass of 50 yards or more in four straight games, the first Steeler to accomplish that feat since Bobby Layne in 1958.

12/13 at Cincinnati: Has the most completions (485) and passing yards (5,595) vs. Cincinnati in NFL history during the regular season.

12/20 vs. Denver: Named FedEx Air Player of the Week...totaled 40 completions on 55 attempts...the 40 completions tied a single-game team record and the 55 attempts are tied for the second-most in a singlegame in his career...the 40 completions marked the most in a single game against Denver since 1960... has thrown for at least 300 yards in four straight home games, a team record...has thrown for at least 300 yards and two touchdowns in four straight home games, a team record, and the longest active streak in the NFL...recorded his 34th career fourth-quarter/ overtime game-winning drive, as he led the team on a three-play 37-yard drive that he capped off with a 23-yard touchdown pass to WR Antonio Brown.

12/27 at Baltimore: Has the most completions (315) and passing yards (3,845) against the Ravens in NFL history during the regular season.

1/3 at Cleveland: Threw for 349 yards with three touchdowns for a passer rating of 102.7...marked his 45th career 300-yard game during the regular season and first 300-yard game in Cleveland...became the first quarterback in NFL history to throw for 5,000 yards in their career versus Cleveland...marked his 35th career game during the regular season with at least three touchdown passes...surpassed Bradshaw for the most touchdown passes versus Cleveland in NFL history [35]...registered a passer rating of at least 100.0 for the 70th time in his career (62-7 record as a starter).

AFC Wild Card Game 1/9 at Cincinnati: Engineered his fourth career postseason fourth quarter/overtime comeback, leading the team on a nine-play, 74-yard drive to set up K Chris Boswell's game-winning field goal...threw a 10-yard touchdown to Bryant...joined Bradshaw as the team's only two players with at least 3,500 passing yards...left the game in the third quarter due to a right shoulder injury but returned late in the fourth quarter.

AFC Divisional Playoff 1/17 at Denver: Set a single postseason best with 339 passing yards, the third-most in a single postseason game in team history...marked his third career 300-yard game in the postseason, tying Bradshaw for the most in team history...became the first quarterback in team history to record 300 postseason completions...surpassed Bradshaw for the most passing yards in team postseason history.

(16-16/1-1): Named offensive team captain for the sixth year...started all 16 games during the regular season for the third time in his career, and he started in the AFC Wild Card Game vs. Baltimore... became the first quarterback in team history to throw

for at least 30 touchdowns in two seasons (2007 and 2014)...became the first quarterback in team history to throw for at least 4,000 yards in back-to-back seasons...his 4,952 passing yards tied for the league lead (Drew Brees), and he joined Jim Finks (2,270 yards in 1955) as the only QBs in team history to lead or tie for the NFL lead in passing yards.

9/7 vs. Cleveland: Led the team on a game-winning drive (five plays, 33 yards) to set up K Shaun Suisham's game-winning 41-yard field goal...became the third quarterback to complete 300 passes against Cleveland in regular-season games (only Warren Moon, 319, and Ken Anderson, 341) have completed 300 or more passes against the division opponent)...threw for 278 yards in the first half...extended his franchise-best streak of consecutive regular-season games in which he has played in with at least one touchdown pass to 30.

9/28 vs. Tampa Bay: Totaled 314 passing yards with three touchdowns...recorded 1,000 passing yards in the first four games of a season for the fifth time in his career and for the fourth straight season.

10/12 at Cleveland: Became the all-time leader in passing yards (4,595) and completions (343) against the Browns in NFL history during the regular season.

10/20 vs. Houston: Played in his 150th career game.

10/26 vs. Indianapolis: Named AFC Offensive Player of the Week and FedEx Air Player of the Week...recorded his 100th career win as a starter...his 522 passing yards at the time tied for the fourth-most in NFL history in a single game...marked his sixth career 400-yard game during the regular season...threw six touchdowns, including four touchdowns in the first half...marked his third career game with at least five passing touchdowns during the regular season...totaled 300 passing yards in the first half (320) for the first time in his career... matched his career high with 23 first half completions.

11/2 vs. Baltimore: Named AFC Offensive Player of the Week and FedEx Air Player of the Week...tied his own team record with six touchdown passes...marked his fourth career game with at least five passing touchdowns during the regular season...totaled 340 passing yards... threw three touchdowns in the first half for the second straight week...threw at least four touchdowns for the first time in back-to-back games...marked the fourth time he threw for at least five touchdowns in a game.

11/9 at N.Y. Jets: Totaled 343 passing yards...became the first Steeler in franchise history to reach 3,000 passing yards in the first 10 games of a season...threw an 80-yard touchdown to WR Martavis Bryant.

11/17 at Tennessee: Improved his record to 11-4 on Monday Night Football...surpassed Bradshaw for the most completions by a Steeler on Monday Night Football (255).

11/30 vs. New Orleans: Threw for 435 yards, his seventh career 400-yard game during the regular season... became the first quarterback in team history to throw for at least 3,500 yards in back-to-back seasons... recorded 25 passing touchdowns on the season, the fifth time in his career that he has thrown for 25 touchdowns...became the first Steelers' quarterback to throw for 25 or more touchdowns in three straight seasons.

BEN ROETHLISBERGER

12/7 at Cincinnati: Named FedEx Air Player of the Week...completed a 94-yard touchdown pass to Bryant, the second-longest pass play in team history... with 25 career touchdown throws against Cincinnati, has now recorded the most touchdown passes by a Steelers quarterback against the Bengals.

12/14 at Atlanta: Named FedEx Air Player of the Week... with the win, he has beaten all 31 other NFL teams.

AFC Wild Card Game vs. Baltimore: Completed 31-of-45 passes for 334 yards...marked his second career 300-yard game in the postseason...surpassed Bradshaw for the most completions by a Steeler in the postseason (279)...set a team postseason record with 18 first-half completions...set a career-best playoff single-game mark with 31 completions...left the game for a few plays in the fourth quarter due to a neck injury but returned.

(16-16): Named offensive team captain for the fifth year...started all 16 games for the second time in his career (2008)...tied Terry Bradshaw 11/28 at Baltimore and passed Bradshaw 12/8 vs. Miami for the most passing touchdowns during the regular season in franchise history...surpassed 30,000 career passing yards...passed Bradshaw (3,901) for the most pass attempts in franchise history...reached 200 touchdown passes to join Bradshaw, John Elway, Joe Montana, Tom Brady and Eli Manning as the only QBs in NFL history to have at least 200 touchdown passes and win at least two Super Bowls.

9/22 vs. Chicago: Threw for 406 yards, his fourth career regular-season game with at least 400 yards.

9/29 vs. Minnesota (London): Finished with 383 passing yards...threw for more than 375 yards in back-to-back games for the first time in his career.

10/20 vs. Baltimore: Led the Steelers on a seven-play, 39-yard drive to set up K Shaun Suisham's game-winning 42-yard field goal.

11/3 at New England: Threw for 400 yards with four touchdowns...recorded his fifth 400-yard game in the regular season.

11/17 vs. Detroit: Named AFC Offensive Player of the Week...recorded four touchdown passes, including touchdown passes on both of the Steelers drives in the first quarter...recorded a perfect passer rating of 158.3 in the first quarter...threw for 222 yards in the first half.

11/28 at Baltimore: Tied Bradshaw (212) for the most passing touchdowns in franchise history in the regular season...became the first quarterback in team history to record at least 20 touchdown passes during the regular season five times (2007, 2009-13).

12/8 vs. Miami: Finished with 349 yards with three touchdowns.

12/15 vs. Cincinnati: Opened the game by completing 12 straight passes, which ties for the third-longest streak of his career and the fifth-longest in franchise history during the regular season...attempted 18 passes before throwing an interception, which gave him 207 pass attempts without an interception, the longest streak of his career (including postseason)... won his 14th career game against the Bengals during the regular season, passing Bradshaw (13-9) and Warren Moon (13-7) for the most wins by a quarterback against Cincinnati during the regular season, dating back to 1968.

12/22 at Green Bay: Recorded a 13-yard touchdown run...now has 15 rushing touchdowns during the regular season, which are the third-most by a Steelers' quarterback in team history...reached 4,000 passing yards in the regular season for the third time in his career.

2012

(13-13): Named offensive team captain for the fourth year...started 13 games, missing

three contests (Weeks 11-13) due to a shoulder injury...became the Steelers' all-time leader in passing yards during the regular season...marked the fifth straight season he recorded at least 3,200 passing yards...threw at least 20 touchdowns in back-to-back seasons for the first time in his career...recorded at least one touchdown pass in all 13 games he played, marking the first time in his career that he threw at least one touchdown in each game he played in the regular season.

9/16 vs. N.Y. Jets: Eclipsed 27,000 career passing yards to join Bradshaw (27,989) as the only Steelers to reach 27,000 passing yards.

9/23 at Oakland: Threw for a season-high 384 yards with four touchdowns.

10/7 vs. Philadelphia: Led his team on a fourth quarter game-winning drive for the first time since 9/25/11 at Indianapolis...was 4-of-5 for 50 yards on the game-winning drive that helped set up K Shaun Suisham's game-winning 34-yard field goal.

10/11 at Tennessee: With 363 passing yards, passed Terry Bradshaw (27,989) for the most passing yards in franchise history during the regular season [28,066]... connected on an 82-yard touchdown with WR Mike Wallace

10/21 at Cincinnati: Went 5-of-5 for 54 yards on a game winning drive in the fourth quarter that was capped off by RB Chris Rainey's 11-yard touchdown run.

10/28 vs. Washington: Registered a passer rating of 121.0, throwing for three touchdowns...threw for at least 150 yards in the first half for the fourth time in the last five games.

11/4 at N.Y. Giants: Led his team on a game-winning fourth-quarter drive that was capped off by a one-yard touchdown run by RB Isaac Redman...connected with Wallace on a 51-yard touchdown pass early in the fourth quarter.

11/12 vs. Kansas City: Left the game early in the third quarter due to a shoulder injury...with 14 rushing yards [1,002], became the third Steelers' quarterback to reach 1,000 career rushing yards (Kordell Stewart, 2,561 and Terry Bradshaw, 2,257).

12/9 vs. San Diego: Returned to the starting lineup after missing three games due to a shoulder injury...threw three touchdowns...reached 20 touchdown passes on the season, marking the first time he did it in back-toback seasons...connected with Wallace on a 40-yard touchdown late in the third quarter...marked the 14th time he and Wallace connected for a touchdown of at least 40 yards, a franchise record.

12/30 vs. Cleveland: Registered three touchdowns for the fourth time on the season.

[15-15/1-1]: Named offensive team captain for the third year...started 15 regular-season games and the lone postseason contest at QB...reached 25,000 career passing yards...became the first QB in franchise history to throw for more than 300 yards in three consecutive games (Weeks 7-9)...passed Terry Bradshaw [2,025] for the most completions in franchise history.

9/18 vs. Seattle: Started his 100th career game.

9/25 at Indianapolis: Led the team on a 10-play, 60-yard drive to set up K Shaun Suisham's game-winning 38-yard field goal...set a career-high with 171 yards passing in the first quarter, the most passing yards by any Steelers' QB dating back to 1991.

10/9 vs. Tennessee: Named AFC Offensive Player of the Week...threw five touchdown passes...marked the second time in his career that he threw five touchdowns in a game during the regular season.

10/23 at Arizona: Completed a 95-yard touchdown pass to Wallace, the longest pass play and the secondlongest offensive play from scrimmage in team history...registered at least 200 yards passing in each of the first seven games of the season for the first time in his career...reached 3,000 pass attempts for his career.

10/30 vs. New England: Named AFC Offensive Player of the Week and FedEx Air & Ground Player of the Week... finished 36-of-50 for 365 yards with two touchdowns and one interception...totaled 30+ completions for the sixth time in his career...was 9-of-12 on third downs for 104 yards and two touchdowns...set career highs with 23 completions and 32 attempts in the first half.

11/6 vs. Baltimore: Threw for 330 yards to become the first QB in franchise history to throw for at least 300 yards in three consecutive games...reached 25,000 passing yards.

11/13 at Cincinnati: Has now thrown for at least 200 yards in the air in a career-best 18 straight regularseason games.

12/4 vs. Cincinnati: Passed Bradshaw (2,025) for the most completions in franchise history.

AFC Wild Card Game 1/8 at Denver: Became the second player in franchise history and 13th in NFL history to throw for at least 3,000 yards in the postseason [3,150].

[12-12/3-3]: Started the final 12 games of 2010 the regular season after serving a four-game suspension for violating the NFL's personal conduct policy...finished third in the NFL during the regular season with an 8.23 yards-per-attempt average... recorded the longest run of his career (31 yards), and he added two rushing touchdowns...started all three postseason contests, helping lead the team to Super Bowl XLV.

10/17 vs. Cleveland: Made his first start of the season after serving his four-game suspension...finished with 257 passing yards with three touchdowns.

10/24 at Miami: Led the team on a game-winning fourth-quarter drive that was capped off by K Jeff Reed's 18-yard game-winning field goal.

BEN ROETHLISBERGER

10/31 at New Orleans: Surpassed 20,000 career passing yards.

11/21 vs. Oakland: Scored on a 16-yard touchdown run in the second quarter...added a career-long 31-yard run in the fourth quarter...finished with a single-game career-high 55 yards rushing.

11/28 at Buffalo: Led the team on a game-winning overtime drive that was capped off by K Shaun Suisham's game-winning 41-yard field goal in overtime.

12/5 at Baltimore: Tossed a nine-yard touchdown pass to RB Isaac Redman with less than three minutes remaining in the game to cap off a fourth-quarter game-winning drive.

12/23 vs. Carolina: Tossed a 43-yard touchdown to WR Mike Wallace in the second quarter, marking the seventh time in team history that the tandem combined for a touchdown of at least 40 yards, tying the team record held by QB Bubby Brister and WR Louis Lipps... finished the first half with 259 passing yards...scored a one-yard rushing touchdown with five minutes remaining in the first half.

1/2 at Cleveland: Named AFC Offensive Player of the Week...finished 15-of-22 for 280 yards with two touchdowns and zero interceptions for a season-high 141.3 passer rating...has thrown 158 consecutive passes without an interception, the longest streak for the Steelers since QB Kordell Stewart had a streak of 159 consecutive passes without an interception in 2001... tossed a 56-yard touchdown pass to Wallace on the Steelers' first offensive play of the game, marking the eighth time the duo posted a touchdown of at least 40 yards, a team record.

AFC Divisional Playoff 1/15 vs. Baltimore: Finished 19-of-32 for 226 yards with two touchdowns and zero interceptions for a passer rating of 101.8.

AFC Championship Game 1/23 vs. N.Y. Jets: Became the eighth quarterback in NFL history to start four Conference Championship games in his first seven seasons...tallied a two-yard rushing touchdown in the second quarter, his third career postseason rushing touchdown.

Super Bowl XLV 2/6 vs. Green Bay: Threw for 263 yards with two touchdowns, his seventh career postseason game with multiple passing touchdowns.

(15-15): Named offensive team captain for the second year...started 15 games, missing one due to a head injury (Week 12)...became the first quarterback in team history to eclipse the 4,000-yard passing mark in a single season...set then single-season personal and club records for passing yards

quarterback in team history to eclipse the 4,000-yard passing mark in a single season...set then single-season personal and club records for passing yards (4,328), attempts (506), completions (337) and completion percentage (66.6)...recorded his first career 500-yard game 12/20 vs. Green Bay.

9/10 vs. Tennessee: Led his team on a fourth-quarter game-winning drive that was capped off by K Jeff Reed's 33-yard field goal...became just the second QB in team history to reach 15,000 passing yards... passed Kordell Stewart for the second-most completions in team history.

9/27 at Cincinnati: Recorded a one-yard touchdown run.

10/18 vs. Cleveland: Threw for 417 yards with two touchdowns...marked his third career 400-yard game during the regular season.

10/25 vs. Minnesota: Threw one touchdown, a 40-yarder to WR Mike Wallace.

11/9 at Denver: Recorded his 32nd career game with a 100-plus passer rating during the regular season, breaking the record previously held by QB Terry Bradshaw.

12/6 vs. Oakland: Surpassed 3,000 passing yards for the fourth straight season.

12/20 vs. Green Bay: Threw for 503 yards with three touchdowns...joined Pro Football Hall of Famers Y.A. Tittle and Warren Moon as the only quarterbacks in the NFL to throw for at least 500 yards with three touchdowns without an interception...at the time, he became the 10th player in NFL history with 500 passing yards in a single-game...marked his second career game during the regular season with at least 400 passing yards... posted a fourth quarter game-winning drive that he capped off with a 19-yard touchdown pass to Wallace as time expired.

12/27 vs. Baltimore: Became the first quarterback in team history to eclipse the 4,000-yard passing mark in a single season...posted a fourth quarter game-winning drive that was capped off by K Jeff Reed's 38-yard field goal.

[16-16/3-3]: Named offensive team captain 2008 for the first time in his career...started all 16 regular-season games for the first time in his career...became the first quarterback in franchise history to top 3,000 passing yards in three consecutive seasons...with a win in the regular-season finale against Cleveland, he recorded his 51st win as a starter, which were the most wins in NFL history by a quarterback in his first five seasons at the time...he became the first quarterback in NFL history to win 50 games in his first five seasons...surpassed 1,000 career completions, and he moved into second place on the team's all-time passing yardage list...started all three postseason games...at the time, he joined Tom Brady as the only active quarterbacks with multiple Super Bowl wins with a victory in Super Bowl XLIII...his eight playoff wins during his first five seasons trailed only Brady (9) at the time.

9/7 vs. Houston: Completed 13-of-14 passes (92.7%) for 137 yards with two touchdowns.

9/21 at Philadelphia: Became the fourth quarterback in team history (Terry Bradshaw, Kordell Stewart and Neil O'Donnell) to surpass 12,000 career passing yards.

10/5 at Jacksonville: Named AFC Offensive Player of the Week...posted a fourth quarter game-winning drive, as he hit WR Hines Ward for a game-winning eight-yard touchdown pass with under two minutes remaining in the game.

10/19 at Cincinnati: Surpassed 1,000 career completions when he hit TE Heath Miller for a seven-yard gain in the third quarter...threw a 50-yard touchdown pass to WR Nate Washington in the fourth quarter.

10/26 vs. N.Y. Giants: Recorded a season-long 65-yard touchdown pass to Washington in the third quarter... surpassed O'Donnell for third place on the team's alltime passing yards list.

11/3 at Washington: Recorded a one-yard touchdown run...left the game at halftime with a shoulder injury.

11/9 vs. Indianapolis: Moved into second place on the team's all-time passing yardage list, passing Stewart.

11/16 vs. San Diego: Engineered a fourth-quarter come-from-behind victory with a game-winning drive that was capped off by K Jeff Reed's 32-yard field goal...was a perfect 6-for-6 for 62 yards on the gamewinning drive.

11/20 vs. Cincinnati: Had an eight-yard touchdown run in the fourth quarter to cap the scoring...marked the 10th rushing touchdown of his career during the regular season.

11/30 at New England: Surpassed 14,000 career passing yards.

12/7 vs. Dallas: Led a fourth-quarter drive where he tied the game with a six-yard touchdown pass to Miller with just over two minutes remaining in the game.

12/14 at Baltimore: Registered a fourth-quarter comefrom-behind victory with a 12-play drive that ended with a four-yard touchdown pass to WR Santonio Holmes with 43 seconds left in the game...was 7-for-11 for 89 yards with one touchdown on the game-winning drive.

12/21 at Tennessee: Finished with a season-high 329 yards passing with two touchdowns...marked the seventh 300-yard passing game of his career, breaking the team record of six, which he previously shared with QB Tommy Maddox...became the second quarterback in team history (Bradshaw) to throw for at least 100 touchdowns during the regular season.

12/28 vs. Cleveland: Left the game in the second quarter with a concussion.

AFC Championship Game 1/18 vs. Baltimore: Threw a 65-yard touchdown to WR Santonio Holmes in the second quarter, the longest pass play in his postseason career.

Super Bowl XLIII 2/1 vs. Arizona: Finished 21-of-30 for 256 yards with one touchdown, a game-winning six-yard touchdown pass to Holmes with 35 seconds left in regulation...completed 5-of-7 passes for 84 yards with one score on the game-winning drive...surpassed 2,000 career postseason passing yards.

2007

[15-15/1-1]: Started 15 regular-season games and the AFC Wild Card Game...inactive

Week 17 at Baltimore...threw a team-record 32 touchdown passes...his passer rating of 104.1 is a singleseason team-record and was good for second in the NFL...recorded a perfect passer rating (158.3) twice during the season (11/5 vs. Baltimore and 12/20 at St. Louis)...set a career-high and finished second in the league among QBs with 204 rushing yards...ran for two touchdowns...17-of-his-35 rushes went for first downs.

9/9 at Cleveland: Threw four touchdowns...passed QB Jim Finks for the fifth-most passing touchdowns in team history.

BEN ROETHLISBERGER

9/23 vs. San Francisco: Passed QB Bobby Layne for fifth place on the Steelers' all-time career passing yardage list...tied QB Mark Malone for fifth place on the Steelers all-time completions list with 690...moved into eighth place on the team's all-time pass attempts list.

9/30 at Arizona: Took sole possession of the fifth place on the Steelers' all-time completions list.

10/7 vs. Seattle: Passed Layne on the all-time pass attempts list...was 9-of-9 passing in the second half and connected on his last 13 passes of the game.

10/28 at Cincinnati: Eclipsed 10,000 career passing yards.

11/5 vs. Baltimore: Threw a then career-high five touchdown passes as he recorded a perfect passer rating of 158.3...at the time, his five touchdown passes tied a Monday Night Football record...moved into second place on the team's all-time passing touchdowns list... moved into fourth place on the team's all-time completions list and moved into fourth place on the team's all-time passing yards list.

11/11 vs. Cleveland: Led the team on a fourth-quarter, game-winning drive that he capped off with a two-yard touchdown pass to TE Heath Miller.

11/26 vs. Miami: Finished 18-of-21...his 85.7 completion percentage broke the single-game record for the Steelers (min. 20 attempts)...he completed 15 passes in a row at one point in the game, tying QB Bubby Brister's 1989 team record for consecutive completions.

12/2 vs. Cincinnati: Rushed for a six-yard touchdown.

12/9 at New England: Moved into fifth place on the team's all-time passing attempts list.

12/20 at St. Louis: Recorded the third perfect passer rating game (158.3) of his career.

AFC Wild Card Game 1/5 vs. Jacksonville: Finished 29-of-42 for 337 yards with two touchdowns and three interceptions.

(15-15): Started every game but the season opener [missed after having an appendectomy]...his 15 starts were the most in a single season in his career at the time...tied his single-season careerhigh with an 8.9 yards per attempt average...threw an 85-yard touchdown, the third-longest pass play of his

career during the regular season.

10/15 vs. Kansas City: Had a perfect passer rating (158.3) in the first half after completing 13-of-15 passes for 224 yards with two touchdowns.

10/22 at Atlanta: Completed 16-of-22 passes for 238 yards with three touchdowns before leaving the game due to a head injury...passed QB Ed Brown for 10th place on the Steelers all-time passing list...passed QB Mike Tomczak for the ninth-most touchdown passes in team history.

10/29 at Oakland: Passed Brown for 10th place on the Steelers' all-time pass attempts list.

11/5 vs. Denver: Marked his first career 400-yard passing game, as he threw for 433 yards.

11/12 vs. New Orleans: Surpassed 7,000 career passing yards, to become only the ninth quarterback to accomplish that feat in team history.

11/19 at Cleveland: Trailing 13-3, he rallied the team for three touchdowns, including two touchdown passes in the fourth quarter, to defeat Cleveland...found WR Santonio Holmes after scrambling, for a 20-yard touchdown, and hit RB Willie Parker for the game winning score from four yards out...passed QB Tommy Maddox for eighth place on the Steelers all-time passing yards list.

11/26 at Baltimore: Passed Bobby Layne for eighth place on the Steelers all-time completions list.

12/17 at Carolina: Hit RB Najeh Davenport for a 13-yard touchdown, the 50th passing touchdown of his career... recorded one rushing touchdown...surpassed 3,000 passing yards on the season for the first time in his career.

12/24 vs. Baltimore: Passed Tomczak for ninth place on the Steelers' all-time pass attempts list.

12/31 at Cincinnati: Hit Holmes for a game-winning 67-yard touchdown in overtime...surpassed QB Bubby Brister for seventh place on the Steelers' all-time passing touchdowns list.

2005

(12-12/4-4): Became the youngest starting quarterback in NFL history to win a Super

Bowl...guided the Steelers to their first Super Bowl victory in 26 years...became the first quarterback in league history to lead his team to the Conference Championship Game in each of his first two seasons...finished third in the NFL with a 98.6 passer rating during the regular season...missed four games due to a knee injury (10/16 vs. Jacksonville, 11/6 at Green Bay, 11/13 vs. Cleveland and 11/20 at Baltimore).

9/11 vs. Tennessee: Recorded a perfect passer rating (158.3) for the first time in his career and for the first time in the NFL since 2003 (Kansas City's Trent Green)...completed 9-of-11 passes for 218 yards with two touchdowns...his 11 pass attempts in a game were the fewest by a Steelers' team since Oct. 17, 1977 vs. Cincinnati.

9/25 vs. New England: Suffered first career regularseason loss (15-0 up to this game)...came back from a shoulder injury to complete 12-of-28 passes for 216 yards with two touchdowns...led the team on a late nine-play, 51-yard drive that ended when he connected with WR Hines Ward for a touchdown to tie the game at 20-20.

10/10 at San Diego: Injured his left knee late in the game and did not return.

10/23 at Cincinnati: Returned to action after missing the previous game) with a hyper-extended knee... complete 9-of-14 passes for 93 yards with two touchdowns...threw his first interception of the season snapping a streak of 94-consecutive attempts without an interception.

10/31 vs. Baltimore: Finished 18-of-30 for 177 yards with two touchdowns...his 30 pass attempts were the most in a single game in his first two seasons...he had been the first QB since Terry Hanratty to have gone 18 starts into his NFL career without ever attempting 30 passes in a game...engineered a game-winning drive that set up K Jeff Reed's 37-yard game-winning field goal.

12/4 vs. Cincinnati: Set then single-game career-highs in attempts (41), completions (29), passing yards (386) and touchdown passes (3).

12/18 at Minnesota: Scored on a three-yard run by diving into the end zone for the game's only touchdown.

1/1 vs. Detroit: Registered a seven-yard touchdown run...surpassed 5,000 passing yards in his career.

AFC Wild Card Game 1/8 at Cincinnati: Completed 14-of-19 passes for 208 yards with three touchdowns... his three touchdowns set a career-high in the postseason.

AFC Divisional Game 1/15 at Indianapolis: Led the Steelers to a 14-3 halftime lead by completing 12-of-19 passes for 172 yards with two touchdowns...made a game-saving tackle on CB Nick Harper after Harper returned a fumble to the Colts' 42-yard line.

AFC Championship Game 1/22 at Denver: Completed 21-of-29 passes for 275 yards with two touchdowns... recorded his first career rushing touchdown in postseason.

Super Bowl XL 2/5 vs. Seattle: Was 9-for-21 for 123 yards...scrambled and threw a 37-yard pass to Ward to the Seattle three-yard line on third-and-28...he followed that by rushing for a one-yard touchdown to give the Steelers a 7-3 lead...also threw a key block on WR Antwaan Randle El's 43-yard touchdown strike to Ward.

(14-13/2-2): Broke Dan Marino's NFL records 2004 for a rookie quarterback for completion percentage (66.4) and passer rating (98.1)...also set then single season team records with his completion percentage and passer rating...became the first quarterback in NFL history to compile a 13-0 record during the regular season.

9/19 at Baltimore: Made his Steelers' debut, replacing the injured Tommy Maddox in the third quarter.

9/26 at Miami: In first start, overcame the weather and poor field conditions to lead the Steelers on a gamewinning touchdown drive late in the fourth quarter.

10/3 vs. Cincinnati: In first career start at Heinz Field he completed 17-of-25 passes for 174 yards with one touchdown...compiled a 101.1 quarterback rating, his first career game with a passer rating of at least 100.0 during the regular season...marked his first career fourth-quarter game winning drive, as he led the team on a 13-play, 89-yard drive that was capped off by RB Jerome Bettis' one-yard touchdown run.

10/10 vs. Cleveland: Completed 16-of-21 passes for 231 yards with one touchdown...also ran for his first career touchdown, a six-yarder.

10/17 at Dallas: Named AFC Offensive Player of the Week...rallied the team from a 10-point, fourth-quarter deficit...joined James Farrior (AFC Defensive Player of the Week) as the Steelers became the first team since 1994 to have both an AFC offensive and defensive player of the week in the same week...completed 21-of-25 passes for 193 yards with two touchdowns... completed his final 11 passes for 88 yards to lead the Steelers on two touchdown drives.

10/31 vs. New England: Helped snap the Patriots' NFL record 18-game winning streak during the regular season (21 games including the postseason)...registered a 126.4 quarterback rating by completing 18-of-24 passes for 196 yards with two touchdowns.

BEN ROETHLISBERGER

11/7 vs. Philadelphia: Tied the NFL record (Mike Kruczek, 1976) for most wins to start a career with six.

11/14 at Cleveland: Set a new NFL record for most wins by a quarterback to start their career (7)...rushed for 38 yards on seven carries, including a long of 20 yards.

11/21 at Cincinnati: Recorded a 104.9 quarterback rating by completing 15-of-21 passes for 138 yards with one touchdown.

12/5 at Jacksonville: Completed 3-of-3 passes for 39 yards, leading the team on a game-winning field-goal drive...finished the game completing 14-of-17 passes for 221 yards with two touchdowns...also ran for 40 yards on three carries.

12/12 vs. N.Y. Jets: Engineered a game-clinching scoring drive that was capped by RB Jerome Bettis' 12-yard touchdown run...connected with WR Lee Mays on a 46-yard pass on that same drive.

12/18 at N.Y. Giants: Helped orchestrate another comefrom-behind victory...completed 18-of-28 passes for 316 yards, the first 300-yard passing performance of his career during the regular season.

12/26 vs. Baltimore: Left the game late in the third quarter and did not return after he injured his ribs on the Steelers' final touchdown drive.

AFC Divisional Playoff Game 1/15 vs. N.Y. Jets: Made his first postseason start...led the Steelers on a game-winning field goal scoring drive in overtime...completed 17-of-30 passes for 181 yards with one touchdown and two interceptions...also ran four times for 30 yards.

AFC Championship Game 1/23 vs. New England: Completed 14-of-24 passes for 226 yards with two touchdowns and three interceptions...also rushed for 45 yards on five carries.

COLLEGE

Was a three-year starter at Miami (Ohio) from 2001-03...rewrote virtu-

ally every school passing record in just 38 games... completed 854-of-1,304 passes [65.5%] for 10,829 yards with 84 touchdowns and 34 interceptions... set another RedHawks' career record with 11,075 yards of total offense...became only the third player in Mid-American Conference history to throw for

over 3,000 yards in three seasons and became the 10th quarterback in conference annals to throw for over 10,000 yards in his career...became only the eighth player in school history to earn All-America honors...also handled some punting duties, punting 24 times for 963 yards (40.1 avg.), with 17 attempts downed inside the opponent's 20-yard line...in 2003, he was an All-American first-team selection bu The NFL Draft Report, and he earned third-team honors from the Associated Press, while earning All-MAC first team honors and being named the conference's Most Valuable Player and Offensive Player of the Year...he guided the team to its first bowl appearance since 1986 and its first postseason victory in 28 seasons in 2003...in 2002, earned All-American honorable mention honors and was an All-MAC second-team pick by The NFL Draft Report, adding second-team All-MAC honors from the league's media...in 2001, earned first-team Football Writer's Association of America Freshman All-America honors. was named second-team All-MAC and became the first RedHawk to earn MAC Freshman of the Year since Deland McCullough in 1992...earned a bachelor's degree in education.

PERSONAL

Attended Findlay High School (Findlay, Ohio)...started at quarterback

for varsity only as a senior...played wide receiver for varsity as a junior...played quarterback for the junior varsity team as a freshman and sophomore... earned Ohio's Division I Offensive Player of the Year as a senior in 1999...was the runner-up for 1999 Mr. Football honors in Ohio...set state records by throwing for 4,041 yards with 54 touchdowns during his senior campaign and also ran for seven touchdowns...named league, district and Toledo Blade Player of the Year...helped the team compile a 23-9 record, which included two league championships and a state playoff appearance...played in Ohio's North-South Game and the Ohio-Pennsylvania Big 33 All-Star game...was an all-league and all-district performer in baseball and basketball...was a team captain in all three sports...is the son of Ken and Brenda Roethlisberger...married to Ashley and they have two sons, Benjamin Todd Jr. and Bodie, and one daughter, Baylee Marie...Full name: Benjamin Todd Roethlisberger.

	THLISBERGE						7/1	V-1- "	70	1.	-	C.	1	_
Date 9/10	Opponent at New England	GP 1	GS 1	Att 38	Cmp 26	Pct 68.4	Yds 351	Yds/Att 9.2	TD 1	Int 1	Lg 43	Sk 2	Lst 13	95.
9/20	SAN FRANCISCO	1	1	27	21	77.8	369	13.7	3	0	59	0	0	155.
9/27	at St. Louis	1	1	24	20	83.3	192	8.0	0	1	20	3	22	82.
10/1	BALTIMORE	_	_	= :				ACTIVE	-	=		_	==	
10/12	at San Diego						IN	ACTIVE						
10/18	ARIZONA						IN	ACTIVE						
10/25	at Kansas City						IN	ACTIVE						
11/1	CINCINNATI	1	1	45	28	62.2	262	5.8	1	3	25	3	22	57.
11/8	OAKLAND	1	1	44	24	54.5	334	7.6	2	1	59	1	11	84.
11/15	CLEVELAND	1	0	33	22	66.7	379	11.5	3	1	64	1	3	123.
11/29	at Seattle	1	1	55	36	65.5	456	8.3	1 4	2	69t	2	10	82.
12/6 12/13	INDIANAPOLIS at Cincinnati	1	1	39 39	24 30	61.5 76.9	364 282	9.3 7.2	0	0	68t 31	2	0 12	136. 85.
12/20	DENVER	1	1	55	40	72.7	380	6.9	3	2	23t	3	26	94.
12/27	at Baltimore	1	1	34	24	70.6	220	6.3	0	2	27	3	22	62.
1/3	at Cleveland	1	1	36	24	66.7	349	9.7	3	2	66	0	0	102.
SEASOI	N TOTALS	12	11	469	319	68.0	3,938	8.4	21	16	69t	20	141	94.
PUSTS	EASON													
1/9	at Cincinnati	1	1	31	18	58.1	229	7.4	1	0	60	3	27	92.
1/17	at Denver	1	1	37	24	64.9	339	9.2	0	0	58	3	28	94.
SEASOI	N TOTALS	2	2	68	42	61.8	568	8.4	1	0	60	6	55	93.
		,,,,												
ROE	THLISBERGE	l.V:	2014 0	AME-B	Y-GAME S	TATISTICS								
Date	Opponent	GP	GS	Att	Cmp	Pct	Yds	Yds/Att	TD	Int	Lg	Sk	Lst	Rt
9/7	CLEVELAND	1	1	34	23	67.6	365	10.7	1	1	41	3	14	100.
9/11	at Baltimore	1	1	37	22	59.5	217	5.9	0	1	27	2	15	64.
9/21	at Carolina	1	1	30	22	73.3	196	6.5	2	0	30	1	6	112.
9/28	TAMPA BAY	1	1	40	29	72.5	314	7.9	3	0	31	5	26	120.
10/5 10/12	at Jacksonville at Cleveland	1	1	36 42	26 21	72.2 50.0	273 228	7.6 5.4	1	0	30 26t	4	12 7	103. 64.
10/12	HOUSTON	1	1	33	23	69.7	265	8.0	2	0	43	3	16	113.
10/26	INDIANAPOLIS	1	1	49	40	81.6	522	10.7	6	0	52	0	0	150.
11/2	BALTIMORE	1	1	37	25	67.6	340	9.2	6	0	54t	3	19	136.
11/9	at N.Y. Jets	1	1	43	30	69.8	343	8.0	1	2	80t	2	17	81.
11/17	at Tennessee	1	1	32	21	65.6	207	6.5	1	1	23	5	27	81.
11/30	NEW ORLEANS	1	1	58	32	55.2	435	7.5	2	2	48	1	0	76.
12/7	at Cincinnati	1	1	39	25	64.1	350	9.0	3	0	94t	0	0	118.
12/14	at Atlanta	1	1	35	27	77.1	360	10.3	0	0	44	1	7	109.
12/21	KANSAS CITY	1	1	25	18	72.0	220	8.8	1	0	44	1	6	112.
12/28	CINCINNATI	1	1	38	24	63.2	317	8.3	2	1	63t	0	0	96.
SEASUI	N TOTALS	16	16	608	408	67.1	4,952	8.1	32	9	94t	33	172	103.
	EASON													
1/3	BALTIMORE	1	1	45	31	68.9	334	7.4	1	2	44	5	37	79.
POSTSE	EASON TOTALS	1	1	45	31	68.9	334	7.4	1	2	44	5	37	79.
ROE	THLISBERGE	R'	2013 (AME-B	Y-GAME S	TATISTICS								
Date	Opponent	GP	GS	Att	Cmp	Pct	Yds	Yds/Att	TD	Int	Lg	Sk	Lst	R
9/8	TENNESSEE	1	1	33	21	63.6	191	5.8	1	1	22	5 5	28	76.
9/16	at Cincinnati	1	1	37	20	54.1	251	6.8	1	1	43	2	17	73.
9/22	CHICAGO	1	1	41	26	63.4	406	9.9	2	2	45	3	27	92.
9/29	vs. Minnesota	1	1	51	36	70.6	383	7.5	1	1	36	5	26	90.
10/13	at N.Y. Jets	1	1	30	23	76.7	264	8.8	1	0	55t	3	17	113.
10/20	BALTIMORE	1	1	23	17	73.9	160	6.9	1	0	19	3	15	107
10/27	at Oakland	1	1	45	29	64.4	275	6.1	1	2	33	5	34	70
11/3	at New England	1	1	48	28	58.3	400	8.3	4	2	42	5	29	95
11/10	BUFFALO	1	1	30	18	60.0	204	6.8	1	1	40	4	40	77
	DETROIT	1	1	45	29	64.4	367	8.2	4	0	47t	1	9	119.
11/17		-												
11/24	at Cleveland	1	1	34	22	64.7	217	6.4	2	0	41t	0	0	102
		1		34 44	22 28	64.7 63.6	217 257	6.4 5.8	2	0	41t 29	0	0	102 94

BEN ROETHLISBERGER

ROE	THLISBERGE	R'S	2013 6	AMF-R	/-GAME S	TATISTICS	(Continued)							
Date	Opponent	GP	GS	Att	Cmp	Pct	Yds	Yds/Att	TD	Int	Lg	Sk	Lst	Rtg
12/8	MIAMI	1	1	39	23	59.0	349	8.9	3	0	67	3	21	114.2
12/15	CINCINNATI	1	1	25	20	80.0	191	7.6	1	1	21	1	7	95.2
12/22	at Green Bay	1	1	28	16	57.1	167	6.0	2	1	36	1	5	83.5
12/29	CLEVELAND	1	1	31	19	61.3	179	5.8	1	2	24	1	7	61.1
SEASO	N TOTALS	16	16	584	375	64.2	4,261	7.4	28	14	67	42	282	92.0
ROE	THLISBERGE	R'S	2012 0	AME-BY	/-GAME S	TATISTICS								
Date	Opponent	GP	GS	Att	Cmp	Pct	Yds	Yds/Att	TD	Int	Lg	Sk	Lst	Rtg
9/9	at Denver	1	1	40	22	55.0	245	6.1	2	1	27	5	36	79.7
9/16	N.Y. JETS	1	1	31	24	77.4	275	8.9	2	0	37t	3	10	125.1
9/23	at Oakland	1	1	49	36	73.5	384	7.8	4	0	22t	1	5	123.2
10/7	PHILADELPHIA	1	1	38	22	57.9	220	5.8	1	0	20	0	0	83.2
10/11	at Tennessee	1	1	40	24	60.0	363	9.1	1	1	82t	1	7	87.8
10/21	at Cincinnati	1	1	37	27	73.0	278	7.5	1	1	31	3	14	91.9
10/28	WASHINGTON	1	1	33	24	72.7	222	6.7	3	0	27	0	0	121.0
11/4	at N.Y. Giants	1	1	30	21	70.0	216	7.2	2	1	51t	4	25	98.8
11/12	KANSAS CITY	1	1	18	9	50.0	84	4.7	1	0	20	1	3	81.7
11/18 11/25	BALTIMORE							ACTIVE						
	at Cleveland							ACTIVE						
12/2 12/9	at Baltimore SAN DIEGO	1	1	42	22	52.4	285	ACTIVE 6.8	3	1	40t	2	14	87.9
12/16	at Dallas	1	1	40	24	60.0	339	8.5	2	1	60	4	20	93.6
12/23	CINCINNATI	1	1	28	14	50.0	220	7.9	1	2	60t	4	35	58.6
12/30	CLEVELAND	1	1	23	15	65.2	134	5.8	3	0	16	2	13	120.3
	N TOTALS	13	13	449	284	63.3	3,265	7.3	26	8	82t	30	182	97.0
_														
	THLISBERGE													
Date	Opponent	GP	GS	Att	Cmp	Pct	Yds	Yds/Att	TD	Int	Lg	Sk	Lst	Rtg
9/11	at Baltimore	1	1	41	22	53.7	280	6.8	1	3	31	4	34	52.9
9/18	SEATTLE	1	1	30	22	73.3	298	9.9	1	0	53	2	16	115.7
9/25	at Indianapolis	1	1	37	25 16	67.6 53.3	364	9.8	1	1	81t	3	23	97.1
10/2	at Houston	1	1	30										
	TEMMECCEE	- 1		24			206	6.9	0	1	40	5	28	61.3
10/9	TENNESSEE	1	1	34	24	70.6	228	6.7	5	1	40t	1	4	116.2
10/16	JACKSONVILLE	1	1 1	23	24 12	70.6 52.2	228 200	6.7 8.7	5 1	1 0	40t 48	1	4 15	116.2 96.3
10/16 10/23	JACKSONVILLE at Arizona	1	1 1 1	23 39	24 12 26	70.6 52.2 66.7	228 200 361	6.7 8.7 9.3	5 1 3	1 0 0	40t 48 95t	1 3 2	4 15 7	116.2 96.3 121.8
10/16 10/23 10/30	JACKSONVILLE at Arizona NEW ENGLAND	1 1 1	1 1 1	23 39 50	24 12 26 36	70.6 52.2 66.7 72.0	228 200 361 365	6.7 8.7 9.3 7.3	5 1 3 2	1 0 0 1	40t 48 95t 26	1 3 2 5	4 15 7 36	116.2 96.3 121.8 97.5
10/16 10/23 10/30 11/6	JACKSONVILLE at Arizona NEW ENGLAND BALTIMORE	1 1 1	1 1 1 1	23 39 50 37	24 12 26 36 20	70.6 52.2 66.7 72.0 54.1	228 200 361 365 330	6.7 8.7 9.3 7.3 8.9	5 1 3 2	1 0 0 1 1	40t 48 95t 26 32	1 3 2 5	4 15 7 36 8	116.2 96.3 121.8 97.5 82.0
10/16 10/23 10/30	JACKSONVILLE at Arizona NEW ENGLAND BALTIMORE at Cincinnati	1 1 1	1 1 1	23 39 50	24 12 26 36	70.6 52.2 66.7 72.0	228 200 361 365	6.7 8.7 9.3 7.3	5 1 3 2	1 0 0 1	40t 48 95t 26 32 26	1 3 2 5	4 15 7 36	116.2 96.3 121.8 97.5
10/16 10/23 10/30 11/6 11/13 11/27	JACKSONVILLE at Arizona NEW ENGLAND BALTIMORE	1 1 1 1	1 1 1 1 1	23 39 50 37 33	24 12 26 36 20 21	70.6 52.2 66.7 72.0 54.1 63.6	228 200 361 365 330 245	6.7 8.7 9.3 7.3 8.9 7.4	5 1 3 2 1 1	1 0 0 1 1	40t 48 95t 26 32	1 3 2 5 1 5	4 15 7 36 8 22	96.3 121.8 97.5 82.0 83.5
10/16 10/23 10/30 11/6 11/13 11/27 12/4	JACKSONVILLE at Arizona NEW ENGLAND BALTIMORE at Cincinnati at Kansas City	1 1 1 1 1	1 1 1 1 1 1	23 39 50 37 33 31	24 12 26 36 20 21 21	70.6 52.2 66.7 72.0 54.1 63.6 67.7	228 200 361 365 330 245 193	6.7 8.7 9.3 7.3 8.9 7.4 6.2	5 1 3 2 1 1	1 0 0 1 1 1 1	40t 48 95t 26 32 26 34	1 3 2 5 1 5	4 15 7 36 8 22 11	116.2 96.3 121.8 97.5 82.0 83.5 81.8
10/16 10/23 10/30 11/6 11/13 11/27 12/4	JACKSONVILLE at Arizona NEW ENGLAND BALTIMORE at Cincinnati at Kansas City CINCINNATI	1 1 1 1 1 1 1 1	1 1 1 1 1 1 1	23 39 50 37 33 31 23	24 12 26 36 20 21 21	70.6 52.2 66.7 72.0 54.1 63.6 67.7 65.2	228 200 361 365 330 245 193 176	6.7 8.7 9.3 7.3 8.9 7.4 6.2 7.7	5 1 3 2 1 1 1 2	1 0 0 1 1 1 1	40t 48 95t 26 32 26 34 45	1 3 2 5 1 5 1 2	4 15 7 36 8 22 11	116.2 96.3 121.8 97.5 82.0 83.5 81.8 117.3
10/16 10/23 10/30 11/6 11/13 11/27 12/4 12/8 12/19	JACKSONVILLE at Arizona NEW ENGLAND BALTIMORE at Cincinnati at Kansas City CINCINNATI CLEVELAND	1 1 1 1 1 1 1 1	1 1 1 1 1 1 1 1	23 39 50 37 33 31 23 21	24 12 26 36 20 21 21 15	70.6 52.2 66.7 72.0 54.1 63.6 67.7 65.2 76.2	228 200 361 365 330 245 193 176 280 330	6.7 8.7 9.3 7.3 8.9 7.4 6.2 7.7	5 1 3 2 1 1 1 2 2	1 0 0 1 1 1 1 0	40t 48 95t 26 32 26 34 45 79t	1 3 2 5 1 5 1 2	4 15 7 36 8 22 11 13 5	116.2 96.3 121.8 97.5 82.0 83.5 81.8 117.3 129.6
10/16 10/23 10/30 11/6 11/13 11/27 12/4 12/8 12/19 12/24 1/1	JACKSONVILLE at Arizona NEW ENGLAND BALTIMORE at Cincinnati at Kansas City CINCINNATI CLEVELAND at San Francisco ST. LOUIS at Cleveland	1 1 1 1 1 1 1 1	1 1 1 1 1 1 1 1	23 39 50 37 33 31 23 21 44	24 12 26 36 20 21 21 15	70.6 52.2 66.7 72.0 54.1 63.6 67.7 65.2 76.2	228 200 361 365 330 245 193 176 280 330	6.7 8.7 9.3 7.3 8.9 7.4 6.2 7.7 13.3 7.5 NOT PLAY	5 1 3 2 1 1 1 2 2 0	1 0 0 1 1 1 1 0	40t 48 95t 26 32 26 34 45 79t 39	1 3 2 5 1 5 1 2 1 3	4 15 7 36 8 22 11 13 5 25	116.2 96.3 121.8 97.5 82.0 83.5 81.8 117.3 129.6 52.3
10/16 10/23 10/30 11/6 11/13 11/27 12/4 12/8 12/19 12/24 1/1	JACKSONVILLE at Arizona NEW ENGLAND BALTIMORE at Cincinnati at Kansas City CINCINNATI CLEVELAND at San Francisco ST. LOUIS	1 1 1 1 1 1 1 1	1 1 1 1 1 1 1 1 1	23 39 50 37 33 31 23 21 44	24 12 26 36 20 21 21 15 16 25	70.6 52.2 66.7 72.0 54.1 63.6 67.7 65.2 76.2 56.8	228 200 361 365 330 245 193 176 280 330	6.7 8.7 9.3 7.3 8.9 7.4 6.2 7.7 13.3 7.5	5 1 3 2 1 1 1 2 2	1 0 0 1 1 1 1 0 1 3	40t 48 95t 26 32 26 34 45 79t 39	1 3 2 5 1 5 1 2 1 3	4 15 7 36 8 22 11 13 5 25	116.2 96.3 121.8 97.5 82.0 83.5 81.8 117.3 129.6 52.3
10/16 10/23 10/30 11/6 11/13 11/27 12/4 12/8 12/19 12/24 1/1 SEASO	JACKSONVILLE at Arizona NEW ENGLAND BALTIMORE at Cincinnati at Kansas City CINCINNATI CLEVELAND at San Francisco ST. LOUIS at Cleveland	1 1 1 1 1 1 1 1	1 1 1 1 1 1 1 1 1	23 39 50 37 33 31 23 21 44	24 12 26 36 20 21 21 15 16 25	70.6 52.2 66.7 72.0 54.1 63.6 67.7 65.2 76.2 56.8	228 200 361 365 330 245 193 176 280 330 DID 1	6.7 8.7 9.3 7.3 8.9 7.4 6.2 7.7 13.3 7.5 NOT PLAY	5 1 3 2 1 1 1 2 2 0	1 0 0 1 1 1 1 0 1 3	40t 48 95t 26 32 26 34 45 79t 39	1 3 2 5 1 5 1 2 1 3	4 15 7 36 8 22 11 13 5 25	116.2 96.3 121.8 97.5 82.0 83.5 81.8 117.3 129.6 52.3
10/16 10/23 10/30 11/6 11/13 11/27 12/4 12/8 12/19 12/24 1/1 SEASOI 1/8	JACKSONVILLE at Arizona NEW ENGLAND BALTIMORE at Cincinnati at Kansas City CINCINNATI CLEVELAND at San Francisco ST. LOUIS at Cleveland N TOTALS EASON at Denver	1 1 1 1 1 1 1 1	1 1 1 1 1 1 1 1 1 1 1 1 1 1	23 39 50 37 33 31 23 21 44 40 513	24 12 26 36 20 21 21 15 16 25	70.6 52.2 66.7 72.0 54.1 63.6 67.7 65.2 76.2 56.8 57.5 63.2	228 200 361 365 330 245 193 176 280 330 DID 221 4,077	6.7 8.7 9.3 7.3 8.9 7.4 6.2 7.7 13.3 7.5 NOT PLAY 5.5 8.0	5 1 3 2 1 1 1 2 2 0	1 0 0 1 1 1 1 0 1 3	40t 48 95t 26 32 26 34 45 79t 39 40 95t	1 3 2 5 1 5 1 2 1 3	4 15 7 36 8 22 11 13 5 25 22 269	116.2 96.3 121.8 97.5 82.0 83.5 81.8 117.3 129.6 52.3 73.0
10/16 10/23 10/30 11/6 11/13 11/27 12/4 12/8 12/19 12/24 1/1 SEASOI 1/8	JACKSONVILLE at Arizona NEW ENGLAND BALTIMORE at Cincinnati at Kansas City CINCINNATI CLEVELAND at San Francisco ST. LOUIS at Cleveland N TOTALS	1 1 1 1 1 1 1 1 1	1 1 1 1 1 1 1 1 1 1 1 1	23 39 50 37 33 31 23 21 44 40 513	24 12 26 36 20 21 21 15 16 25	70.6 52.2 66.7 72.0 54.1 63.6 67.7 65.2 76.2 56.8 57.5	228 200 361 365 330 245 193 176 280 330 DID 221 4,077	6.7 8.7 9.3 7.3 8.9 7.4 6.2 7.7 13.3 7.5 NOT PLAY 5.5 8.0	5 1 3 2 1 1 1 2 2 0	1 0 0 1 1 1 1 0 1 3	40t 48 95t 26 32 26 34 45 79t 39 40 95t	1 3 2 5 1 5 1 2 1 3	4 15 7 36 8 22 11 13 5 25 22	116.2 96.3 121.8 97.5 82.0 83.5 81.8 117.3 129.6 52.3 73.0
10/16 10/23 10/30 11/6 11/13 11/27 12/4 12/8 12/19 12/24 1/1 SEASO POSTS POSTS	JACKSONVILLE at Arizona NEW ENGLAND BALTIMORE at Cincinnati at Kansas City CINCINNATI CLEVELAND at San Francisco ST. LOUIS at Cleveland N TOTALS EASON at Denver EASON TOTALS	1 1 1 1 1 1 1 1 1 1 1 1 1 1 1 1 1 1 1	1 1 1 1 1 1 1 1 1 1 1 1 1 1 1 1 1 1 1	23 39 50 37 33 31 23 21 44 40 513	24 12 26 36 20 21 21 15 16 25 23 324	70.6 52.2 66.7 72.0 54.1 63.6 67.7 65.2 76.2 56.8 57.5 63.2	228 200 361 365 330 245 193 176 280 330 DID 221 4,077	6.7 8.7 9.3 7.3 8.9 7.4 6.2 7.7 13.3 7.5 NOT PLAY 5.5 8.0	5 1 3 2 1 1 1 2 2 0	1 0 0 1 1 1 1 0 1 3	40t 48 95t 26 32 26 34 45 79t 39 40 95t	1 3 2 5 1 5 1 2 1 3	4 15 7 36 8 22 11 13 5 25 22 269	116.2 96.3 121.8 97.5 82.0 83.5 81.8 117.3 129.6 52.3 73.0 90.1
10/16 10/23 10/30 11/6 11/13 11/27 12/4 12/8 12/19 12/24 1/1 SEASO POSTS ROE	JACKSONVILLE at Arizona NEW ENGLAND BALTIMORE at Cincinnati at Kansas City CINCINNATI CLEVELAND at San Francisco ST. LOUIS at Cleveland N TOTALS EASON at Denver EASON TOTALS	1 1 1 1 1 1 1 1 1 1 1 1 1 1 1 1 1 1 1	1 1 1 1 1 1 1 1 1 1 1 1 1 1 1 1 1 1 1	23 39 50 37 33 31 23 21 44 40 513	24 12 26 36 20 21 15 16 25 23 324 22 22	70.6 52.2 66.7 72.0 54.1 63.6 67.7 65.2 76.2 56.8 57.5 63.2	228 200 361 365 330 245 193 176 280 330 BID 221 4,077	6.7 8.7 9.3 7.3 8.9 7.4 6.2 7.7 13.3 7.5 NOT PLAY 5.5 8.0	5 1 3 2 1 1 1 2 2 0 0 21	1 0 0 1 1 1 1 0 1 3 0 14	40t 48 95t 26 32 26 34 45 79t 39 40 95t	1 3 2 5 1 5 1 2 1 3 2 40	4 15 7 36 8 22 11 13 5 25 22 269	116.2 96.3 121.8 97.5 82.0 83.5 81.8 117.3 129.6 52.3 73.0 90.1
10/16 10/23 10/30 11/6 11/13 11/27 12/4 12/19 12/24 1/1 SEASOI POSTSI ROE	JACKSONVILLE at Arizona NEW ENGLAND BALTIMORE at Cincinnati at Kansas City CINCINNATI CLEVELAND at San Francisco ST. LOUIS at Cleveland N TOTALS EASON at Denver EASON TOTALS	1 1 1 1 1 1 1 1 1 1 1 1 1 1 1 1 1 1 1	1 1 1 1 1 1 1 1 1 1 1 1 1 1 1 1 1 1 1	23 39 50 37 33 31 23 21 44 40 513	24 12 26 36 20 21 21 15 16 25 23 324	70.6 52.2 66.7 72.0 54.1 63.6 67.7 65.2 76.2 56.8 57.5 63.2	228 200 361 365 330 245 193 176 280 330 DID 221 4,077 289 289	6.7 8.7 9.3 7.3 8.9 7.4 6.2 7.7 13.3 7.5 NOT PLAY 5.5 8.0 7.2 7.2	5 1 3 2 1 1 1 2 2 0	1 0 0 1 1 1 1 0 1 3	40t 48 95t 26 32 26 34 45 79t 39 40 95t	1 3 2 5 1 5 1 2 1 3	4 15 7 36 8 22 11 13 5 25 22 269	116.2 96.3 121.8 97.5 82.0 83.5 81.8 117.3 129.6 52.3 73.0 90.1
10/16 10/23 10/30 11/6 11/13 11/27 12/4 12/8 12/19 12/24 1/1 SEASO POSTS 1/8 POSTSI ROE 9/12	JACKSONVILLE at Arizona NEW ENGLAND BALTIMORE at Cincinnati at Kansas City CINCINNATI CLEVELAND at San Francisco ST. LOUIS at Cleveland N TOTALS EASON at Denver EASON TOTALS Opponent ATLANTA	1 1 1 1 1 1 1 1 1 1 1 1 1 1 1 1 1 1 1	1 1 1 1 1 1 1 1 1 1 1 1 1 1 1 1 1 1 1	23 39 50 37 33 31 23 21 44 40 513	24 12 26 36 20 21 15 16 25 23 324 22 22	70.6 52.2 66.7 72.0 54.1 63.6 67.7 65.2 76.2 56.8 57.5 63.2	228 200 361 365 330 245 193 176 280 330 DID 221 4,077 289 289 Yds SUSPER	6.7 8.7 9.3 7.3 8.9 7.4 6.2 7.7 13.3 7.5 NOT PLAY 5.5 8.0 7.2 7.2 Yds/Att	5 1 3 2 1 1 1 2 2 0 0 21	1 0 0 1 1 1 1 0 1 3 0 14	40t 48 95t 26 32 26 34 45 79t 39 40 95t	1 3 2 5 1 5 1 2 1 3 2 40	4 15 7 36 8 22 11 13 5 25 22 269	116.2 96.3 121.8 97.5 82.0 83.5 81.8 117.3 129.6 52.3 73.0 90.1
10/16 10/23 10/30 11/6 11/13 11/27 12/4 12/8 12/19 12/24 1/1 SEASOI POSTS ROE ROE 9/12 9/19	JACKSONVILLE at Arizona NEW ENGLAND BALTIMORE at Cincinnati at Kansas City CINCINNATI CLEVELAND at San Francisco ST. LOUIS at Cleveland N TOTALS EASON at Denver EASON TOTALS THILSBERGE Opponent ATLANTA at Tennessee	1 1 1 1 1 1 1 1 1 1 1 1 1 1 1 1 1 1 1	1 1 1 1 1 1 1 1 1 1 1 1 1 1 1 1 1 1 1	23 39 50 37 33 31 23 21 44 40 513	24 12 26 36 20 21 15 16 25 23 324 22 22	70.6 52.2 66.7 72.0 54.1 63.6 67.7 65.2 76.2 56.8 57.5 63.2	228 200 361 365 330 245 193 176 280 330 DID 4,077 289 289 Yds SUSPER	6.7 8.7 9.3 7.3 8.9 7.4 6.2 7.7 13.3 7.5 NOT PLAY 5.5 8.0 7.2 7.2 Yds/Att	5 1 3 2 1 1 1 2 2 0 0 21	1 0 0 1 1 1 1 0 1 3 0 14	40t 48 95t 26 32 26 34 45 79t 39 40 95t	1 3 2 5 1 5 1 2 1 3 2 40	4 15 7 36 8 22 11 13 5 25 22 269	116.2 96.3 121.8 97.5 82.0 83.5 81.8 117.3 129.6 52.3 73.0 90.1
10/16 10/23 10/30 11/6 11/13 11/27 12/4 12/19 12/24 1/1 SEASOI POSTS 1/8 POSTS RUE 9/12 9/19	JACKSONVILLE at Arizona NEW ENGLAND BALTIMORE at Cincinnati at Kansas City CINCINNATI CLEVELAND at San Francisco ST. LOUIS at Cleveland N TOTALS EASON at Denver EASON TOTALS Opponent ATLANTA	1 1 1 1 1 1 1 1 1 1 1 1 1 1 1 1 1 1 1	1 1 1 1 1 1 1 1 1 1 1 1 1 1 1 1 1 1 1	23 39 50 37 33 31 23 21 44 40 513	24 12 26 36 20 21 15 16 25 23 324 22 22	70.6 52.2 66.7 72.0 54.1 63.6 67.7 65.2 76.2 56.8 57.5 63.2	228 200 361 365 330 245 193 176 280 330 DID 1 221 4,077 289 289 Yds SUSPER SUSPER SUSPER	6.7 8.7 9.3 7.3 8.9 7.4 6.2 7.7 13.3 7.5 NOT PLAY 5.5 8.0 7.2 7.2 Yds/Att	5 1 3 2 1 1 1 2 2 0 0 21	1 0 0 1 1 1 1 0 1 3 0 14	40t 48 95t 26 32 26 34 45 79t 39 40 95t	1 3 2 5 1 5 1 2 1 3 2 40	4 15 7 36 8 22 11 13 5 25 22 269	116.2 96.3 121.8 97.5 82.0 83.5 81.8 117.3 129.6 52.3 73.0 90.1
10/16 10/23 10/30 11/6 11/13 11/27 12/4 12/8 12/19 12/24 1/1 SEASOI POSTSI 1/8 POSTSI RUE Date 9/12 9/19 9/26 10/3	JACKSONVILLE at Arizona NEW ENGLAND BALTIMORE at Cincinnati at Kansas City CINCINNATI CLEVELAND at San Francisco ST. LOUIS at Cleveland N TOTALS EASON at Denver EASON TOTALS CITIES BERGE Opponent ATLANTA at Tennessee at Tampa Bay	1 1 1 1 1 1 1 1 1 1 1 1 1 1 1 1 1 1 1	1 1 1 1 1 1 1 1 1 1 1 1 1 1 1 1 1 1 1	23 39 50 37 33 31 23 21 44 40 513	24 12 26 36 20 21 15 16 25 23 324 22 22	70.6 52.2 66.7 72.0 54.1 63.6 67.7 65.2 76.2 56.8 57.5 63.2	228 200 361 365 330 245 193 176 280 330 DID 1 221 4,077 289 289 Yds SUSPER SUSPER SUSPER	6.7 8.7 9.3 7.3 8.9 7.4 6.2 7.7 13.3 7.5 NOT PLAY 5.5 8.0 7.2 7.2 7.2 Yds/Att NDED (NFL)	5 1 3 2 1 1 1 2 2 0 0 21	1 0 0 1 1 1 1 0 1 3 0 14	40t 48 95t 26 32 26 34 45 79t 39 40 95t	1 3 2 5 1 5 1 2 1 3 2 40	4 15 7 36 8 22 11 13 5 25 22 269	116.2 96.3 121.8 97.5 82.0 83.5 81.8 117.3 129.6 52.3 73.0 90.1
10/16 10/23 10/30 11/6 11/13 11/27 12/4 12/8 12/19 12/24 1/1 SEASOI POSTSI 1/8 POSTSI RUE Date 9/12 9/19 9/26 10/3	JACKSONVILLE at Arizona NEW ENGLAND BALTIMORE at Cincinnati at Kansas City CINCINNATI CLEVELAND at San Francisco ST. LOUIS at Cleveland N TOTALS EASON at Denver EASON TOTALS THE SEERGE Opponent AT LANTA at Tennessee at Tampa Bay BALTIMORE	1 1 1 1 1 1 1 1 1 1 1 1 1 1 1 1 1 1 1	1 1 1 1 1 1 1 1 1 1 1 1 1 1 1 1 1 1 1	23 39 50 37 33 31 22 21 44 40 513 40 40 40 Att	24 12 26 36 20 21 21 15 16 25 23 324	70.6 52.2 66.7 72.0 54.1 63.6 67.7 65.2 76.2 56.8 57.5 63.2 55.0 TATISTICS Pct	228 200 361 365 330 245 193 176 280 330 DID 221 4,077 289 289 Yds SUSPEI SUSPEI SUSPEI SUSPEI SUSPEI SUSPEI SUSPEI	6.7 8.7 9.3 7.3 8.9 7.4 6.2 7.7 13.3 7.5 NOT PLAY 5.5 8.0 7.2 7.2 7.2 Yds/Att HDED (NFL) HDED (NFL) HDED (NFL)	5 1 3 2 1 1 1 1 2 2 0 0 21	1 0 0 1 1 1 1 1 0 1 3 0 14	40t 48 95t 26 32 26 34 45 79t 39 40 95t 40 95t Lg	1 3 2 5 1 5 1 2 1 3 2 40 5 5 Sk	4 15 7 36 8 22 11 13 5 25 22 269 45 45	116.2 96.3 121.8 97.5 82.0 83.5 81.8 117.3 129.6 52.3 73.0 90.1 75.9
10/16 10/23 10/30 11/6 11/13 11/27 12/4 12/19 12/24 1/1 SEASOI POSTS 1/8 POSTS ROE 9/12 9/12 9/19 10/3 10/17	JACKSONVILLE at Arizona NEW ENGLAND BALTIMORE at Cincinnati at Kansas City CINCINNATI CLEVELAND at San Francisco ST. LOUIS at Cleveland N TOTALS EASON at Denver EASON TOTALS Opponent ATLANTA at Tennessee at Tampa Bay BALTIMORE CLEVELAND	1 1 1 1 1 1 1 1 1 1 1 1 1 1 1 1 1 1 1	1 1 1 1 1 1 1 1 1 1 1 1 1 1 1 1 1 1 1	23 39 50 37 33 31 23 21 44 40 513 40 40 Att	24 12 26 36 32 21 21 15 6 25 23 324 22 22 22 Cmp	70.6 52.2 66.7 72.0 54.1 63.6 67.7 65.2 76.2 56.8 57.5 63.2 55.0 55.0 TATISTICS Pct	228 200 361 365 330 245 193 176 280 330 DID 221 4,077 289 Yds SUSPEI SUS	6.7 8.7 9.3 7.3 8.9 7.4 6.2 7.7 13.3 7.5 NOT PLAY 5.5 8.0 7.2 7.2 Yds/Att NDED (NFL) NDED (NFL) NDED (NFL) NDED (NFL)	5 1 3 2 1 1 1 1 2 2 0 0 21	1 0 0 1 1 1 1 1 1 3 0 14	40t 48 95t 26 32 26 34 45 79t 40 95t 33 33 33	1 3 2 5 1 5 1 2 1 3 2 40 Sk	4 15 7 36 8 22 11 13 5 25 22 269 45 45 Lst	116.2 96.3 121.8 97.5 82.0 83.5 81.8 117.3 129.6 52.3 73.0 90.1 75.9 Rtg

	TULTODEDO	-101/0												
KU:	THLISBERG	1/15	2010 0	AME-B	/-GAME S	TATISTICS	(Continued)							
)ate	Opponent	GP	GS	Att	Cmp	Pct	Yds	Yds/Att	TD	Int	Lg	Sk	Lst	R
1/14		1	1	49	30	61.2	387	7.9	3	1	33t	5	38	97
1/21	OAKLAND	1	1	29	18	62.1	275	9.5	3	0	52t	2	6	127
1/28	at Buffalo	1	1	33	20	60.6	246	7.5	0	0	26	5	26	83
2/5	at Baltimore	1	1	38	22	57.9	253	6.7	1	1	28	3	19	75
2/12	CINCINNATI	1	1	33	21	63.3	258	7.8	0	0	33	4	27	87
2/19		1	1	44	23	52.2	264	6.0	1	0	29	3	32	7
2/23	CAROLINA	1	1	32	22	69.0	320	10.0	1	0	43t	3	27	11
/2	at Cleveland	1	1	22	15	68.2	280	12.7	2	0	56t	0	0	14
EASO	N TOTALS	12	12	389	240	61.7	3,200	8.2	17	5	56t	32	220	9
OSTS	EASON													
/15	BALTIMORE	1	1	32	19	59.4	226	7.1	2	0	58	6	34	10
/23	N.Y. JETS	1	1	19	10	52.6	133	7.0	0	2	24	2	12	3
/6	vs. Green Bay	1	1	40	25	62.5	263	6.6	2	2	37	1	2	7
OSTSE	EASON TOTALS	3	3	91	54	59.3	622	6.8	4	4	58	9	48	7
RNF	THLISBERG	12'5	2009	GAMF-R	Y-GAME S	STATISTICS								
ate	Opponent	GP	GS	Att	Cmp	Pct	Yds	Yds/Att	TD	Int	Lg	Sk	Lst	
/10	TENNESSEE	1	1	43	33	76.7	363	105/Att	1	2	Lg 34t	3K 4	42	8
/20	at Chicago	1	1	35	23	65.7	221	6.3	1	1	24	2	18	8
/27	at Cincinnati	1	1	31	22	71.0	276	8.9	1	1	51	1	5	9
0/4	SAN DIEGO	1	1	33	26	79.0	333	10.1	2	0	35	3	19	12
0/4	at Detroit	1	1	30	23	76.6	277	9.2	3	1	47t	3	15	12
0/11	CLEVELAND	1	1	35	23	65.7	417	11.9	2	1	52t	3	14	11
	MINNESOTA		1		14		175	6.7		0		4		
0/25		1		26		53.8			1		45	3	23 31	8
1/9	at Denver	1	1	29	21	72.4	233	8.0	3	1	35			11
1/15	CINCINNATI	1	1	40	20	50.0	174	4.4	0	1	21	4	28	5
1/22	at Kansas City	1	1	42	32	76.2	398	9.5	3	2	41	2	13	10
1/29	at Baltimore			24	10	75.0		ACTIVE	,				_	4.7
2/6	OAKLAND	1	1	24	18 18	75.0	278	11.6	2	1 0	57 24	1 8	9 60	12
2/10 2/20	at Cleveland GREEN BAY	1	1	32 46	29	56.3 63.0	201 503	6.3 10.9	0	0	60t	5	31	12
			1								45	4		
2/27		1		17	33	51.5	259	7.8	1	1			21	7
/3	at Miami	1	1	27	18	66.6 66.6	220 4,328	8.1 8.6	3 26	0 12	54t 60t	3 50	19 348	12 10
EASO	N TOTALS	15	15	506	337									
	N TOTALS	15	15	506	337			0.0						
	N TOTALS THLISBERG	ER'S	2008		Y-GAME S									
:{() = ate	THUSBERG Opponent	# <i>R</i> #5	2008 GS	GAME-B Att	Y-GAME S	STATISTICS Pct	Yds	Yds/Att	TD	Int	Lg	Sk	Lst	
:{()	THLISBERG Opponent HOUSTON	GP	2008 GS 1	GAME-B Att 14	Y-GAME S Cmp 13	Pct 92.9	Yds 137	Yds/Att 9.8	TD 2	Int O	29	2	15	14
:{() = ate /7 /14	Opponent HOUSTON at Cleveland	GP 1 1	2008 GS 1	GAME-B Att 14 20	Y-GAME S Cmp 13 13	Pct 92.9 65.0	Yds 137 179	Yds/Att 9.8 9.0	TD 2 1	Int 0 0	29 48	2	15 15	14 11
:(0)= ate /7 /14 /21	Opponent HOUSTON at Cleveland at Philadelphia	GP 1 1 1	2008 GS 1 1	GAME-B Att 14 20 25	Y-GAME S Cmp 13 13	Pct 92.9 65.0 52.0	Yds 137 179 131	Yds/Att 9.8 9.0 5.2	TD 2 1 0	Int 0 0	29 48 16	2 2 8	15 15 35	14 11 5
ate /7 /14 /21	Opponent HOUSTON at Cleveland at Philadelphia BALTIMORE	GP 1 1 1 1 1 1	2008 GS 1 1 1	GAME-B Att 14 20 25 24	Y-GAME S Cmp 13 13 13 14	Pct 92.9 65.0 52.0 58.3	Yds 137 179 131 191	Yds/Att 9.8 9.0 5.2 8.0	TD 2 1 0 1	Int 0 0 1	29 48 16 49	2 2 8 3	15 15 35 23	14 11 5
:(0) ate //7 //14 //21 //29 0/5	Opponent HOUSTON at Cleveland at Philadelphia BALTIMORE at Jacksonville	GP 1 1 1 1 1 1 1	GS 1 1 1 1 1 1 1 1	GAME-B Att 14 20 25 24 41	Y-GAME S Cmp 13 13 13 14 26	Pct 92.9 65.0 52.0 58.3 63.4	Yds 137 179 131 191 309	Yds/Att 9.8 9.0 5.2 8.0 7.5	TD 2 1 0 1 3	Int 0 0 1 1	29 48 16 49 48t	2 2 8 3 3	15 15 35 23 23	14 11 5 8
ate /7 /14 /21 /29 0/5 0/19	Opponent HOUSTON at Cleveland at Philadelphia BALTIMORE at Jacksonville at Cincinnati	GP 1 1 1 1 1 1 1 1	GS 1 1 1 1 1 1 1 1 1 1	Att 14 20 25 24 41 28	Y-GAME S Cmp 13 13 13 14 26 17	Pct 92.9 65.0 52.0 58.3 63.4 60.7	Yds 137 179 131 191 309 216	Yds/Att 9.8 9.0 5.2 8.0 7.5 7.7	TD 2 1 0 1 3 2	Int 0 0 1 1 1 1 0	29 48 16 49 48t 50t	2 8 3 3 0	15 15 35 23 23 0	14 11 5 8 10
ate /7 /14 /21 /29 0/5 0/19	Opponent HOUSTON at Cleveland at Philadelphia BALTIMORE at Jacksonville at Cincinnati N.Y. GIANTS	GP 1 1 1 1 1 1 1 1 1 1	GS 1 1 1 1 1 1 1 1 1 1 1	Att 14 20 25 24 41 28 29	Y-GAME S Cmp 13 13 13 14 26 17 13	Pct 92.9 65.0 52.0 58.3 63.4 60.7 44.8	Yds 137 179 131 191 309 216 189	Yds/Att 9.8 9.0 5.2 8.0 7.5 7.7 6.5	TD 2 1 0 1 3 2 1	Int 0 0 1 1 1 1 0 4	29 48 16 49 48t 50t 65t	2 2 8 3 3 0 5	15 15 35 23 23 0 35	14 11 5 8 10 10
ate /7 /14 /21 /29 0/5 0/19 0/26 1/3	Opponent HOUSTON at Cleveland at Philadelphia BALTIMORE at Jacksonville at Cincinnati N.Y. GIANTS at Washington	GP 1 1 1 1 1 1 1 1 1 1 1	GS 1 1 1 1 1 1 1 1 1 1 1 1 1 1 1 1 1 1 1	Att 14 20 25 24 41 28 29	Y-GAME S Cmp 13 13 13 14 26 17 13 5	Pct 92.9 65.0 52.0 58.3 63.4 60.7 44.8 29.4	Yds 137 179 131 191 309 216 189 50	Yds/Att 9.8 9.0 5.2 8.0 7.5 7.7 6.5 2.9	TD 2 1 0 1 3 2 1 0	Int 0 0 1 1 1 0 4 1	29 48 16 49 48t 50t 65t 14	2 2 8 3 3 0 5	15 15 35 23 23 0 35 6	14 11 5 8 10 10
ate /7 /14 /21 /29 0/5 0/19 0/26 1/3 1/9	Opponent HOUSTON at Cleveland at Philadelphia BALTIMORE at Jacksonville at Cincinnati AV. GIANTS at Washington INDIANAPOLIS	ER'S GP 1 1 1 1 1 1 1	2008 GS 1 1 1 1 1 1 1 1	Att 14 20 25 24 41 28 29 17 41	Y-GAME \$ Cmp 13 13 13 14 26 17 13 5	Pct 92.9 65.0 52.0 58.3 63.4 60.7 44.8 29.4 70.7	Yds 137 179 131 191 309 216 189 50 280	Yds/Att 9.8 9.0 5.2 8.0 7.5 7.7 6.5 2.9 6.8	TD 2 1 0 1 3 2 1 0 0	Int 0 0 1 1 1 1 0 4 1 3	29 48 16 49 48t 50t 65t 14 41	2 2 8 3 0 5 3	15 15 35 23 23 0 35 6	14 11 5 8 10 10 3 1
ate /7 /14 /21 /29 0/5 0/19 0/26 1/3 1/9 1/16	Opponent HOUSTON at Cleveland at Philadelphia BALTIMORE at Jacksonville at Cincinnati N.Y. GIANTS at Washington INDIANAPOLIS SAN DIEGO	GP 1 1 1 1 1 1 1 1 1 1 1 1 1 1 1 1 1 1 1	2008 GS 1 1 1 1 1 1 1 1 1 1	Att 14 20 25 24 41 28 29 17 41 41	Y-GAME S Cmp 13 13 14 26 17 13 5 29 31	92.9 65.0 52.0 58.3 63.4 60.7 44.8 29.4 70.7 75.6	Yds 137 179 131 191 309 216 189 50 280 308	Yds/Att 9.8 9.0 5.2 8.0 7.5 7.7 6.5 2.9 6.8 7.5	TD 2 1 0 1 3 2 1 0 0 0 0	Int 0 0 1 1 1 1 0 4 1 3 0	29 48 16 49 48t 50t 65t 14 41 30	2 8 3 3 0 5 3 2 4	15 15 35 23 23 0 35 6 13	14 11 5 8 10 10 3 1
Attention of the control of the cont	Opponent HOUSTON at Cleveland at Philadelphia BALTIMORE at Jacksonville at Cincinnati NY. GIANTS at Washington INDIANAPOLIS SAN DIEGO CINCINNATI	GP 1 1 1 1 1 1 1 1 1 1 1 1 1 1 1 1 1 1 1	2008 GS 1 1 1 1 1 1 1 1 1 1	Att 14 20 25 24 41 28 29 17 41 41 30	Y-GAME S Cmp 13 13 14 26 17 13 5 29 31 17	Pct 92.9 65.0 52.0 58.3 63.4 60.7 44.8 29.4 70.7 75.6 56.7	Yds 137 179 131 191 309 216 189 50 280 308 243	Yds/Att 9.8 9.0 5.2 8.0 7.5 7.7 6.5 2.9 6.8 7.5 8.1	TD 2 1 0 1 3 2 1 0 0 0 0 1	Int 0 0 1 1 1 0 4 1 3 0 0 0	29 48 16 49 48t 50t 65t 14 41 30 37	2 8 3 3 0 5 3 2 4	15 15 35 23 23 0 35 6 13 22	14 11 5 8 10 10 3 1 5 9
Acceptance (17 model)	Opponent HOUSTON at Cleveland at Philadelphia BALTIMORE at Jacksonville at Cincinnati NY. GIANTS at Washington INDIANAPOLIS SAN DIEGO CINCINNATI at New England	GP 1 1 1 1 1 1 1 1 1 1 1 1 1 1 1 1 1 1 1	GS 1 1 1 1 1 1 1 1 1 1 1 1 1 1 1 1 1 1 1	Att 14 20 25 24 41 28 29 17 41 41 30 33	Y-GAMES Cmp 13 13 14 26 17 13 5 29 31 17	Pct 92.9 65.0 52.0 58.3 63.4 60.7 44.8 29.4 70.7 75.6 56.7 51.5	Yds 137 179 131 191 309 216 189 50 280 308 243 179	Yds/Att 9.8 9.0 5.2 8.0 7.5 7.7 6.5 2.9 6.8 7.5 8.1 5.4	TD 2 1 0 1 3 2 1 0 0 0 1 2	Int 0 0 1 1 1 0 4 1 3 0 0 1 1	29 48 16 49 48t 50t 65t 14 41 30 37 21	2 8 3 3 0 5 3 2 4 0	15 15 35 23 23 0 35 6 13 22 0	144 111 5 8 100 100 3 3 11 5 9 9
ate //7 /14 /21 /29 0/5 0/19 0/26 11/3 11/9 11/16 11/20 11/30 2/7	Opponent HOUSTION at Cleveland at Philadelphia BALTIMORE at Jacksonville at Cincinnati NY. GIANTS at Washington INDIANAPOLIS SAN DIEGO CINCINNATI at New England DALLAS	GP 1 1 1 1 1 1 1 1 1 1 1 1 1 1 1 1 1 1 1	2008 GS 1 1 1 1 1 1 1 1 1 1 1 1 1 1 1 1 1 1	Att 14 20 25 24 41 28 29 17 41 41 30 33 33 33	Y-GAMES Cmp 13 13 14 26 17 13 5 29 31 17 17	92.9 65.0 52.0 58.3 63.4 60.7 44.8 29.4 70.7 75.6 56.7 51.5	Yds 137 179 131 191 309 216 189 50 280 308 243 179 204	Yds/Att 9.8 9.0 5.2 8.0 7.5 7.7 6.5 2.9 6.8 7.5 8.1 5.4	TD 2 1 0 1 3 2 1 0 0 0 1 2 1	Int 0 0 1 1 1 1 0 4 1 3 0 0 1 0 0 1	29 48 16 49 48t 50t 65t 14 41 30 37 21	2 8 3 0 5 3 2 4 0	15 15 35 23 23 0 35 6 13 22 0 7	144 111 55 8 100 100 33 11 55 99 77 88
ate // // // // // // // // // // // // //	Opponent HOUSTON at Cleveland at Philadelphia BALTIMORE at Jacksonville at Cincinnati N.Y. GIANTS SAN DIEGO CINCINNATI at New England DALLAS at Baltimore	GP 1 1 1 1 1 1 1 1 1 1 1 1 1 1 1 1 1 1 1	GS 1 1 1 1 1 1 1 1 1 1 1 1 1 1 1 1 1 1 1	Att 14 20 25 24 41 28 29 17 41 41 30 33 33 40	Y-GAME S Cmp 13 13 14 26 17 13 5 29 31 17 17 22	Pet 92.9 65.0 52.0 68.3 63.4 60.7 44.8 29.4 70.7 75.6 56.7 51.5 55.0	Yds 137 179 131 191 309 216 189 50 280 308 243 179 204 246	Yds/Att 9.8 9.0 5.2 8.0 7.5 7.7 6.5 2.9 6.8 7.5 8.1 5.4 6.2 6.2	TD 2 1 0 1 3 2 1 0 0 0 1 2 1 1 1	Int	29 48 16 49 48t 50t 65t 14 41 30 37 21 47 30	2 8 3 0 5 3 2 4 0 1 5 3	15 15 35 23 23 0 35 6 13 22 0 7	144 111 55 8 100 100 33 11 55 9 9 7 7 8 8
2/14 /21 /29 0/5 0/19 0/26 11/3 11/9 11/20 11/30 22/7 22/14 22/21	Opponent HOUSTON at Cleveland at Philadelphia BALTIMORE at Jacksonville at Cincinnati N.Y. GIANTS at Washington INDIANAPOLIS SAN DIEGO CINCINNATI at New England DALLAS at Baltimore at Tennessee	GP 1 1 1 1 1 1 1 1 1 1 1 1 1 1 1 1 1 1 1	GS 1 1 1 1 1 1 1 1 1 1 1 1 1 1 1 1 1 1 1	Att 14 20 25 24 41 28 29 17 41 41 30 33 33 40 39	Y-GAME S Cmp 13 13 14 26 17 13 5 29 31 17 17 17 22 25	92.9 65.0 52.0 58.3 63.4 60.7 44.8 29.4 70.7 75.6 56.7 51.5 51.5 55.0 64.1	Yds 137 179 131 191 309 216 189 50 280 308 243 179 204 246 329	Yds/Att 9.8 9.0 5.2 8.0 7.5 7.7 6.5 2.9 6.8 7.5 8.1 5.4 6.2 6.2 8.4	TD 2 1 0 1 3 2 1 0 0 0 1 2 1 1 2	Int 0 0 1 1 1 1 0 4 1 3 0 0 1 1 0 0 2	29 48 16 49 48t 50t 65t 14 41 30 37 21 47 30 31	2 8 3 0 5 3 2 4 0 1 5 3 5	15 15 35 23 0 35 6 13 22 0 7 36 26 28	144 111 55 8 100 100 33 11 55 99 77 88 88 88
ROE ate //7 //14 //21 //29 0/5 0/19 0/26 11/3 11/9 11/16 11/20 2/7 2/14 22/21	Opponent HOUSTON at Cleveland at Philadelphia BALTIMORE at Jacksonville at Cincinnati NY. GIANTS at Washington INDIANAPOLIS SAN DIEGO CINCINNATI at New England DALLAS at Baltimore at Tennessee CLEVELAND	GP 1 1 1 1 1 1 1 1 1 1 1 1 1 1 1 1 1 1 1	GS 1 1 1 1 1 1 1 1 1 1 1 1 1 1 1 1 1 1 1	Att 14 20 25 24 41 28 29 17 41 30 33 33 40 39 14	Y-GAME \$ Cmp 13 13 14 26 17 13 5 29 31 17 17 17 22 25 9	Pct 92.9 65.0 52.0 58.3 63.4 60.7 44.8 29.4 70.7 75.6.7 51.5 51.5 55.0 64.1 64.3	Yds 137 179 131 191 309 216 189 50 280 308 243 179 204 246 329	Yds/Att 9.8 9.0 5.2 8.0 7.5 7.7 6.5 2.9 6.8 7.5 8.1 5.4 6.2 6.2 8.4 7.9	TD 2 1 0 1 3 2 1 0 0 0 1 2 1 1 2 0 0	Int 0 0 1 1 1 0 4 1 3 0 0 1 1 0 0 0 2 1	29 48 16 49 48t 50t 65t 14 41 30 37 21 47 30 31	2 8 3 0 5 3 2 4 0 1 5 3 5	15 15 35 23 0 35 6 13 22 0 7 36 26 28	144 111 55 88 100 100 33 11 55 99 77 88 88 55
ROE ate //7 /14 /21 /29 0/5 0/19 0/26 11/3 11/9 11/16 11/20 2/7 2/14 2/21 2/28 EASOI	Opponent HOUSTON at Cleveland at Philadelphia BALTIMORE at Jacksonville at Use Cleveland at Washington INDIANAPOLIS SAN DIEGO CINCINNATI at New England DALLAS at Baltimore at Tennessee CLEVELAND N TOTALS	GP 1 1 1 1 1 1 1 1 1 1 1 1 1 1 1 1 1 1 1	GS 1 1 1 1 1 1 1 1 1 1 1 1 1 1 1 1 1 1 1	Att 14 20 25 24 41 28 29 17 41 41 30 33 33 40 39	Y-GAME S Cmp 13 13 14 26 17 13 5 29 31 17 17 17 22 25	92.9 65.0 52.0 58.3 63.4 60.7 44.8 29.4 70.7 75.6 56.7 51.5 51.5 55.0 64.1	Yds 137 179 131 191 309 216 189 50 280 308 243 179 204 246 329	Yds/Att 9.8 9.0 5.2 8.0 7.5 7.7 6.5 2.9 6.8 7.5 8.1 5.4 6.2 6.2 8.4	TD 2 1 0 1 3 2 1 0 0 0 1 2 1 1 2	Int 0 0 1 1 1 1 0 4 1 3 0 0 1 1 0 0 2	29 48 16 49 48t 50t 65t 14 41 30 37 21 47 30 31	2 8 3 0 5 3 2 4 0 1 5 3 5	15 15 35 23 0 35 6 13 22 0 7 36 26 28	144 111 55 88 100 100 33 11 55 99 77 88 88 55
ROE ate // //14 //21 //29 0/5 0/19 0/26 1/3 1/9 1/16 1/20 2/7 2/14 2/28 EASOI OSTS	Opponent HOUSTON at Cleveland at Philadelphia BALTIMORE at Jacksonville at Cincinnati NY. GIANTS at Washington INDIANAPOLIS SAN DIEGO CINCINNATI at New England DALLAS at Baltimore at Tennessee CLEVELAND N TOTALS	GP 1 1 1 1 1 1 1 1 1 1 1 1 1 1 1 1 1 1 1	GS 1 1 1 1 1 1 1 1 1 1 1 1 1 1 1 1 1 1 1	GAMI=B Att 14 20 25 24 41 28 29 17 41 41 30 33 33 40 39 14 469	Y-GAME S Cmp 13 13 14 26 17 13 5 29 31 17 17 17 22 25 9 281	Pct 92.9 65.0 52.0 58.3 63.4 60.7 44.8 29.4 70.7 75.6 751.5 51.5 55.0 64.1 64.3 59.9	Yds 137 179 131 191 309 216 189 50 280 308 243 179 204 246 329 110 3,301	Yds/Att 9.8 9.0 5.2 8.0 7.5 7.7 6.5 2.9 6.8 7.5 8.1 5.4 6.2 6.2 8.4 7.9 7.0	TD 2 1 0 1 3 2 1 0 0 0 1 2 1 1 2 0 0 17	Int 0 0 1 1 1 1 0 0 4 1 1 3 0 0 0 1 1 0 0 0 2 1 1 15	29 48 16 49 48t 50t 65t 14 41 30 37 21 47 30 31 24 65t	2 8 3 3 0 5 3 2 4 0 1 5 3 5 0 4 0	15 15 35 23 0 35 6 13 22 0 7 36 26 28 0	144 111 5 8 100 100 3 3 11 5 5 9 9 7 7 8 8 8 8 8 5 5 8 8 8 8 8 8 8 8 8 8 8
ate //7 //14 //29 0/5 0/19 0/26 1/3 1/9 1/16 1/20 2/7 2/14 2/21 2/28 EASOI 0STS	Opponent HOUSTON at Cleveland at Philadelphia BALTIMORE at Jacksonville at Clicinnati NY, GIANTS at Washington INDIANAPOLIS SAN DIEGO CINCINNATI at New England DALLAS at Baltimore at Tennessee CLEVELAND N TOTALS EASON SAN DIEGO	ER'S GP 1 1 1 1 1 1 1 1 1 1 1 1 1	6S 1 1 1 1 1 1 1 1 1 1 1 1 1 1 1 1 1 1 1	GAMI-B Att 14 20 25 24 41 41 28 29 17 41 41 30 33 33 40 39 14 469	Y-GAME S Cmp 13 13 14 26 17 13 5 29 31 17 17 22 25 9 281	92.9 65.0 52.0 58.3 63.4 60.7 75.6 56.7 51.5 51.5 55.0 64.1 64.3 59.9	Yds 137 179 131 191 309 216 189 50 280 308 243 179 204 246 329 110 3,301	Yds/Att 9.8 9.0 5.2 8.0 7.5 7.7 6.5 2.9 6.8 7.5 8.1 5.4 6.2 6.2 8.4 7.9 7.0	TD 2 1 1 0 1 3 2 1 1 0 0 0 1 1 2 1 1 1 2 0 0 17	Int 0 0 1 1 1 1 0 4 1 1 0 0 1 1 1 1 0 1 1 1 0 1 1 1 0 1 1 1 0 0 1 1 0 0 0 1 1 1 1 0	29 48 16 49 48t 50t 65t 14 41 30 37 21 47 30 31 24 65t	2 2 8 3 3 0 5 3 2 4 0 1 5 3 3 5 0 4 0 1 1 1 1 1 1 1 1 1 1 1 1 1 1 1 1 1	15 15 35 23 0 35 6 13 22 0 7 36 26 28 0	144 111 5 8 100 100 3 3 11 5 5 9 9 7 7 8 8 8 8 5 5 8 8 8 8 8 8 8 8 8 8 8 8
ROE late // //14 //21 //29 0/5 0/19 0/26 1/3 1/9 1/16 1/20 2/7 2/14 2/28 EASOI	Opponent HOUSTON at Cleveland at Philadelphia BALTIMORE at Jacksonville at Cincinnati NY. GIANTS at Washington INDIANAPOLIS SAN DIEGO CINCINNATI at New England DALLAS at Baltimore at Tennessee CLEVELAND N TOTALS	GP 1 1 1 1 1 1 1 1 1 1 1 1 1 1 1 1 1 1 1	GS 1 1 1 1 1 1 1 1 1 1 1 1 1 1 1 1 1 1 1	GAMI=B Att 14 20 25 24 41 28 29 17 41 41 30 33 33 40 39 14 469	Y-GAME S Cmp 13 13 14 26 17 13 5 29 31 17 17 17 22 25 9 281	Pct 92.9 65.0 52.0 58.3 63.4 60.7 44.8 29.4 70.7 75.6 751.5 51.5 55.0 64.1 64.3 59.9	Yds 137 179 131 191 309 216 189 50 280 308 243 179 204 246 329 110 3,301	Yds/Att 9.8 9.0 5.2 8.0 7.5 7.7 6.5 2.9 6.8 7.5 8.1 5.4 6.2 6.2 8.4 7.9 7.0	TD 2 1 0 1 3 2 1 0 0 0 1 2 1 1 2 0 0 17	Int 0 0 1 1 1 1 0 0 4 1 1 3 0 0 0 1 1 0 0 0 2 1 1 15	29 48 16 49 48t 50t 65t 14 41 30 37 21 47 30 31 24 65t	2 8 3 3 0 5 3 2 4 0 1 5 3 5 0 4 0	15 15 35 23 0 35 6 13 22 0 7 36 26 28 0	14 111 5 8 100 10 3 1 1 5 9 9 7 8 8 8 8 8 8

Stee	ers
www	

Date	Opponent	GP	GS	Att	Cmp	Pct	Yds	Yds/Att	TD	Int	Lg	Sk	Lst	R
9/9	at Cleveland	1	1	23	12	52.2	161	7.0	4	0	40t	1	2	114
9/16	BUFFALO	1	1	34	21	61.8	242	7.1	1	1	30	1	6	80
9/23	SAN FRANCISCO	1	1	20	13	65.0	160	8.0	1	0	29	2	15	108
9/30	at Arizona	1	1	32	17	53.1	244	7.6	2	2	43t	4	39	72
.0/7	SEATTLE	1	1	22	18	81.8	206	9.4	1	0	25	3	27	120
.0/21		1	1	35	24	68.6	290	8.3	4	2	40	4	30	108
.0/28	at Cincinnati	1	1	26	19	73.1	230	8.9	2	1	42	1	0	109
1/5	BALTIMORE	1	1	16	13	81.3	209	13.0	5	0	45	3	22	158
1/11		1	1	34	23	67.6	278	8.1	2	1	22	4	36	9
1/18	at N.Y. Jets	1	1	25	15	60.0	195	7.8	1	1	27	7	44	8:
1/26	MIAMI	1	1	21	18	85.7	165	7.9	0	1	21	5	33	7
2/2	CINCINNATI	1	1	32	21	65.6	184	5.8	2	2	19	0	0	7
2/9	at New England	1	1	32	19	59.4	187	5.8	1	0	32 t	3	19	8
2/16	JACKSONVILLE	1	1	32	15	46.9	142	4.4	3	0	30t	5	40	9
2/20	at St. Louis	1	1	20	16	80.0	261	13.1	3	0	83	4	34	15
2/30								ACTIVE						
EASO	N TOTALS	15	15	404	264	65.3	3,154	7.8	32	11	83	47	347	10
<u>OSTS</u> ./5	JACKSONVILLE	1	1	42	29	69.0	337	8.0	2	3	37	6	40	7
	EASON TOTALS	1	1	42	29	69.0	337	8.0	2	3	37	6	40	7
DOI:	THLISBERGE	love.	2000	DAME D	V CAME	TATIOTIOS								
								V-1 - /444	TD	l-4		CI.	1 -4	
ate	Opponent	GP	GS	Att	Cmp	Pct	Yds	Yds/Att	TD	Int	Lg	Sk	Lst	
/7	MIAMI			22	47	F2.4		ACTIVE	0	2	40	2	4.4	2
/18	at Jacksonville	1	1	32	17	53.1	141	4.4	0	2	18	2	14	3
/24	CINCINNATI	1	1	39	18	46.2	208	5.3	0	3	36	3	13	3
0/8	at San Diego	1	1	31	20	64.5	220	7.1	0	2	32	5	23	5
0/15	KANSAS CITY	1	1	19	16	84.2	238	12.5	2	0	50	1	6	15
0/22		1	1	22	16	72.7	238	10.8	3	0	36	3	15	14
0/29	at Oakland	1	1	37	25	67.6	301	8.1	1	4	49	5 4	30	6
1/5	DENVER	1	1	54	38	70.4	433	8.0	1	3	63		30	7
1/12		1	1	28	17	60.7	264	9.4	3	0	46	2	14	12
1/19	at Cleveland	1	1	44	25	56.8	272	6.2	2	3	23	2	11	6
1/26	at Baltimore	1	1	41	21	51.2	214	5.2	0	2	27	9	73	4
2/3	TAMPA BAY	1	1	25	12	48.0	198	7.9	2	1	36	1	7	8
2/7	CLEVELAND	1	1	21	11	52.0	225	10.7	1	0	49t	0	0	10
2/17	at Carolina	1	1	17	10	58.8	125	7.4	1	0	21	3	22	10
2/24	BALTIMORE	1	1	31	15	48.4	156	5.0	1	2	31	5	17	4
	at Cincinnati N TOTALS	1 15	1 15	28 469	19 280	67.9 59.7	280 3,513	10.0 7.5	1 18	1 23	67t	1 46	5 280	9
								r.a	10	23	bri	40	200	ſ
	THLISBERGE													
ate /11	Opponent	GP 1	GS	Att	Cmp	Pct	Yds	Yds/Att	TD	Int	Lg	Sk	Lst	15
	TENNESSEE	1	1	11	9	81.8	218	19.8	2	0	63t	0	0	15
/18	at Houston	1	1	21	14	66.7	254	12.1	2	0	54	1	1	13
/25	NEW ENGLAND	1	1	28	12	42.9	216	7.7	2	0	85t	4	26	9
0/10	at San Diego	1	1	26	17	65.4	225	8.7	1	0	33	3	18	10
0/16	JACKSONVILLE				_	643		ACTIVE	_		24			_
0/23	at Cincinnati	1	1	14	9	64.3	93	6.6	2	1	21	1	10	9
0/31	BALTIMORE	1	1	30	18	60.0	177	5.9	2	1	23	2	17	8
1/6	at Green Bay							ACTIVE						
	CLEVELAND							ACTIVE						
	at Baltimore							ACTIVE		_		_		
	at Indianapolis	1	1	26	17	65.4	133	5.1	1	2	35	3	22	5
2/4	CINCINNATI	1	1	41	29	70.7	386	9.4	3	3	41	2	7	9
	CHICAGO	1	1	20	13	65.0	173	8.7	1	0	45	0	0	10
									0				1.0	9
2/18	at Minnesota	1	1	15	10	66.7	149	9.9	0	0	50	4	16	
2/18		1 1 1	1 1 1	15 20 16	10 13 7	65.0 43.8	226 135	11.3 8.4	1 0	0 2	46 43	2	9	12

REN ROFTHIISRERGER

Date	_												-	
	Opponent	GP	GS	Att	Cmp	Pct	Yds	Yds/Att	TD	Int	Lg	Sk	Lst	Rt
1/8	at Cincinnati	1	1	19	14	73.7	208	10.9	3	0	54	1	6	148.
1/15	at Indianapolis	1	1	24	14	58.3	197 275	8.2	2	1	45	2	14	95.: 124.
1/22	at Denver	1	1	29	21	72.4		9.5	2	0	30	2	7	
2/5	vs. Seattle	1	1	21	9 58	42.9 62.4	123 803	5.9 8.6	0	2	37 54	1 6	8 35	22.0 101 .7
203131	EASUN IUIALS	4	4	93	58	62.4	803	8.5	7	5	54	ь	35	101.4
ROE	THLISBERG	R'S	2004	GAME-B	Y-GAME S	STATISTICS	3							
Date	Opponent	GP	GS	Att	Cmp	Pct	Yds	Yds/Att	TD	Int	Lg	Sk	Lst	Rtg
9/12	OAKLAND						DID	NOT PLAY						
9/19	at Baltimore	1	0	20	12	60.0	176	8.8	2	2	58	2	16	82.5
9/26	at Miami	1	1	22	12	54.5	163	7.4	1	1	42	1	2	74.6
10/3	CINCINNATI	1	1	25	17	68.0	174	7.0	1	0	30	1	6	101.1
10/10	CLEVELAND	1	1	21	16	76.2	231	11.0	1	1	48	0	0	107.4
10/17	at Dallas	1	1	25	21	84.0	193	7.7	2	0	32	3	21	125.5
10/31	NEW ENGLAND	1	1	24	18	75.0	196	8.2	2	0	47t	0	0	126.4
11/7	PHILADELPHIA	1	1	18	11	61.1	183	10.2	2	1	47	2	15	109.3
11/14	at Cleveland	1	1	16	10	62.5	134	8.4	0	1	22	2	14	63.0
11/21	at Cincinnati	1	1	21	15	71.4	138	6.6	1	0	26	7	54	104.9
11/28	WASHINGTON	1	1	20	9	45.0	131	6.6	0	0	27	4	31	66.9
12/5	at Jacksonville	1	1	17	14	82.5	221	13.0	2	0	37t	3	25	158.0
12/12	N.Y. JETS	1	1	19	9	47.6	144	7.6	0	2	46	2	12	33.6
12/18	at N.Y. Giants	1	1	28	18	64.3	316	11.3	1	2	40	3	17	84.8
12/26	BALTIMORE	1	1	19	14	73.7	221	11.6	2	1	36t	0	0	125.1
1/2	at Buffalo						IN	ACTIVE						
SEASOI	N TOTALS	14	13	295	196	66.4	2,621	8.8	17	11	58	30	213	98.1
	EASON													
1/15	N.Y. JETS	1	1	30	17	56.7	181	6.3	1	2	21	1	10	57.8
1/23	NEW ENGLAND	1	1	24	14	78.1	226	9.4	2	3	34	1	1	78.1
POSTSE	EASON TOTALS	2	2	54	31	61.3	407	7.5	3	5	34	2	11	61.3

REGUI	LAR SEASON													
Date	Opponent	GP	GS	Att	Cmp	Pct	Yds	Yds/Att	TD	Int	Lg	Sk	Lst	Rtg
2004	Pittsburgh	14	13	295	196	66.4	2,621	8.8	17	11	58	30	213	98.1
2005	Pittsburgh	12	12	268	168	62.7	2,385	8.9	17	9	85t	23	129	98.6
2006	Pittsburgh	15	15	469	280	59.7	3,513	7.5	18	23	67t	46	280	75.4
2007	Pittsburgh	15	15	404	264	65.3	3,154	7.8	32	11	83	47	347	104.1
2008	Pittsburgh	16	16	469	281	59.9	3,301	7.0	17	15	65t	46	284	80.1
2009	Pittsburgh	15	15	506	337	66.6	4,328	8.6	26	12	60t	50	348	100.5
2010	Pittsburgh	12	12	389	240	61.7	3,200	8.2	17	5	56t	32	220	97.0
2011	Pittsburgh	15	15	513	324	63.2	4,077	8.0	21	14	95t	40	269	90.1
2012	Pittsburgh	13	13	449	284	63.3	3,265	7.3	26	8	82t	30	182	97.0
2013	Pittsburgh	16	16	584	375	64.2	4,261	7.4	28	14	67	42	282	92.0
2014	Pittsburgh	16	16	608	408	67.1	4,952	8.1	32	9	94t	33	172	103.3
2015	Pittsburgh	12	11	469	319	68.0	3,938	8.4	21	16	69t	20	141	94.5
NFL TO	TALS	171	169	5,423	3,476	64.1	42,995	7.9	272	145	95t	439	2,867	94.0

Career Record as a Starter: 113-56 (66.9): 13-0 (100.0) in 2004, 9-3 (75.0) in '05, 7-8 (46.7) in '06, 10-5 (66.7) in '07, 12-4 (75.0) in '08, 9-6 (60.0) in '09, 9-3 (75.0) in '10, 11-4 (73.3) in '11, 7-6 (53.8) in '12, 8-8 (50.0) in '13, 11-5 (68.8) in '14 and 7-4 (63.6) in '15.

REGULAR-SEASON SINGLE-GAME HIGHS:

Attempts: 58, vs. New Orleans, 11/30/14; Completions: 40, twice, last vs. Denver, 12/20/15; Completion Percentage (Min. 15 Att.): 85.7, vs. Miami, 11/26/07; Passing Yards: 522, vs. Indianapolis, 10/26/14; Yards/Attempt (Min. 10 Att.): 19.8, vs. Tennessee, 9/11/05; Touchdowns: 6, twice, last vs. Baltimore, 11/2/14; Interceptions: 4, twice, last vs. NY. Giants, 10/26/08; Long: 95t, at Arizona, 10/23/11; OB Rating: 158.3, three times, last at 5t. Louis, 12/20/07; Rushing Attempts: 9, at Cincinnati, 12/21/04; Rushing Yards: 55, vs. Oakland, 11/21/10; Rushing Long: 31, vs. Oakland, 11/21/10; Rushing Touchdowns: 1, 15 times, last at Green Bay, 12/22/13.

84.6

ROETHLISBERGER'S CAREER TOTALS (Continued) Year GP GS Pct Yds Yds/Att TD Ĺg Sk Rtg Team Att Cmp Int Lst 2004 Pittsburgh 2 2 54 407 7.5 3 5 34 2 61.3 31 61.3 11 2005 4 4 93 62.4 803 8.6 54 101.7 Pittsburgh 58 3 6 35 2007 Pittsburgh 1 1 42 29 69.0 337 8.0 2 3 37 6 40 79.2 2008 Pittsburgh 3 3 89 54 60.7 692 7.8 1 65t 58 91.6 2010 Pittsburgh 3 3 91 54 59.3 622 6.8 4 4 58 9 48 76.4 2011 Pittsburgh 1 1 40 22 55.0 289 7.2 33 5 45 75.9 2014 Pittsburgh 1 1 45 31 68.9 334 7.4 1 2 44 5 37 79.3 2015 2 68 61.8 568 0 60 55 93.3 Pittsburgh 2 42 8.4 1 6

Career Record as a Starter 11-6 [64.7]: 1-1 (.500) in '04, 4-0 (1.000) in '05, 0-1 (.000) in '07, 3-0 (1.000) in '08, 2-1 (.667) in '10, 0-1 (.000) in '11, 0-1 (.000) in '14 and 1-1 (50.0) in '15.

4,052

7.8

22 19 65t 47 329

61.5

17

17 522 321

NFL TOTALS

ROE	ROETHLISBERGER'S CAREER RUSHING TOTALS													
REGUI	LAR SEASON	·	,	·	, and the second		POSTSEASON							
Year	Team	Att	Yds	Avg	Lg	TD	Year	Team	Att	Yds	Avg	Lg	TD	
2004	Pittsburgh	56	144	2.6	20	1	2004	Pittsburgh	9	75	8.3	20	0	
2005	Pittsburgh	31	69	2.2	13	3	2005	Pittsburgh	19	37	1.9	10	2	
2006	Pittsburgh	32	98	3.1	20	2	2007	Pittsburgh	4	13	3.3	6	0	
2007	Pittsburgh	35	204	5.8	30	2	2008	Pittsburgh	6	0	0.0	4	0	
2008	Pittsburgh	34	101	3.0	17	2	2010	Pittsburgh	21	63	3.0	18	1	
2009	Pittsburgh	40	82	2.1	15	2	2011	Pittsburgh	3	15	5.0	9	0	
2010	Pittsburgh	34	176	5.2	31	2	2014	Pittsburgh	2	16	8.0	16	0	
2011	Pittsburgh	31	70	2.3	11	0	2015	Pittsburgh	0	0	0.0	0	0	
2012	Pittsburgh	26	92	3.5	14	0	NFL TO	ITALS	63	219	3.5	20	3	
2013	Pittsburgh	27	99	3.7	19	1								
2014	Pittsburgh	33	27	0.8	8	0								
2015	Pittsburgh	15	29	1.9	13	0								
NFL TO	FL TOTALS 394 1,191 3.0 31 15													

ROETHLISBERGER'S CAREER 300-YARD PASSING GAMES (48)										
REGULAR	SEASON - 45 (2	4-20)								
Date	Opponent	Att	Cmp	Yds	Pct	TD	Int	Lg	Rtg	Result
12/18/04	at N.Y. Giants	28	18	316	64.3	1	2	40	84.8	W, 33-30
12/4/05	CINCINNATI	41	29	386	70.7	3	3	41	94.2	L, 38-31
10/29/06	at Oakland	37	25	301	67.6	1	4	49	61.7	L, 20-13
11/5/06	DENVER	38	54	433	70.4	1	3	63	77.2	L, 31-20
10/5/08	at Jacksonville	41	26	309	63.4	3	1	48	100.6	W, 26-21
11/16/08	SAN DIEGO	41	31	308	75.6	0	0	30	96.4	W, 11-10
12/21/08	at Tennessee	39	25	329	64.1	2	2	31	86.4	L, 31-14
9/10/09	TENNESSEE	43	33	363	76.7	1	2	34t	89.6	W, 13-10
10/4/09	SAN DIEGO	33	26	333	79.0	2	0	35	128.9	W, 38-28
10/18/09	CLEVELAND	35	23	417	65.7	2	1	52t	113.6	W, 28-14
11/22/09	at Kansas City	42	32	398	76.2	3	2	41	109.0	L, 27-24 (OT)
12/20/09	GREEN BAY	46	29	503	63.0	3	0	60t	121.9	W, 37-36
10/24/10	at Miami	27	19	302	70.4	2	0	53t	132.0	W, 23-22
11/14/10	NEW ENGLAND	49	30	387	61.2	3	1	33t	97.9	L, 39-26
12/23/10	CAROLINA	32	22	320	68.8	1	0	43t	111.5	W, 27-3
9/25/11	at Indianapolis	37	25	364	67.6	1	1	81t	97.1	W, 23-20
10/23/11	at Arizona	39	26	361	66.7	3	0	95t	121.8	W, 32-20
10/30/11	NEW ENGLAND	50	36	365	72.0	2	1	26	97.5	W, 25-17
11/6/11	BALTIMORE	37	20	330	54.1	1	1	32	82.0	L, 23-20
12/19/11	at San Francisco	44	25	330	56.8	0	3	39	52.3	L, 20-3
9/23/12	at Oakland	49	36	384	73.5	4	0	22	123.2	L, 34-31
10/11/12	at Tennessee	40	24	363	60.0	1	1	82t	87.8	L, 26-23
12/16/12	at Dallas	40	24	339	60.0	2	1	60	93.6	L, 26-24 (OT)
9/22/13	CHICAGO	41	26	406	63.4	2	2	45	92.1	L, 40-23
9/29/13	vs. Minnesota	51	36	383	70.6	1	1	36	90.6	L, 34-27
11/3/13	at New England	48	28	400	58.3	4	2	42	95.8	L, 55-31

Date	Opponent	Att	Cmp	Yds	Pct	TD	Int	Lg	Rtg	Resul
11/17/13	DETROIT	45	29	367	64.4	4	0	47t	119.4	W, 37-27
12/8/13	MIAMI	39	23	349	58.9	3	0	67	114.2	L, 34-28
9/7/14	CLEVELAND	34	23	365	67.6	1	1	41	100.7	W, 30-27
9/28/14	TAMPA BAY	40	29	314	72.5	3	0	31	120.2	L, 27-24
10/26/14	INDIANAPOLIS	49	40	522	81.6	6	0	52	150.6	W, 51-34
11/2/14	BALTIMORE	37	25	340	67.6	6	0	54t	136.3	W, 43-23
11/9/14	at N.Y. Jets	43	30	343	69.8	1	2	80t	81.8	L, 20-13
11/30/14	NEW ORLEANS	58	32	435	55.2	2	2	48	76.4	L, 35-32
12/7/14	at Cincinnati	39	25	350	64.1	3	0	94t	118.5	W, 42-21
12/14/14	at Atlanta	35	27	360	77.1	0	0	44	109.2	W, 27-20
12/28/14	CINCINNATI	38	24	317	63.2	2	1	63t	96.1	W, 27-17
9/10/15	at New England	38	26	351	68.4	1	1	43	95.4	L, 28-21
9/20/15	SAN FRANCISCO	27	21	369	77.8	3	0	59	155.8	W, 43-18
11/8/15	OAKLAND	44	24	334	54.5	2	1	59	84.8	W, 38-35
11/15/15*	CLEVELAND	33	22	379	66.7	3	1	64	123.2	W, 30-9
11/29/15	at Seattle	55	36	456	65.5	1	2	69t	82.1	L, 39-30
12/6/15	INIANAPOLIS	39	24	364	61.5	4	0	68t	126.4	W, 45-10
12/20/15	DENVER	55	40	380	72.7	3	2	23t	94.5	W, 34-27
1/3/16	at Cleveland	36	24	349	66.7	3	2	66	102.7	W, 28-12
	vs. Cleveland									
1/5/08	JACKSONVILLE	42	29	337	69.0	2	3	37	79.5	L, 29-31
1/3/15	BALTIMORE	45	31	334	68.9	1	2	44	79.3	L, 30-17
1/17/16	at Denver	37	24	339	64.9	0	0	58	94.3	L, 23-16

ROETHLISBERGER'S FOURTH QUARTER & GAME-WINNING DRIVES (38)

(Victories in which Roethlisberger has rallied the Steelers from a fourth-quarter deficit to tie or to win.)

REGULAR	SEASON - 34						
Date	Opponent	Down	Won	Go-Ahead Score	Drive	Clock at end	Passing
10/3/04	Cincinnati	14-17	28-17	Bettis 1-yd. run	13-89; 6:41	9:03	2-3, 17 yds.
10/17/04	at Dallas	10-20	24-20	Bettis 2-yd. run	5-24; 1:50	0:30	2-2, 17 yds.
12/5/04	at Jacksonville	14-16	17-16	Reed 37-yd. FG	6-56; 1:37	0:18	3-3, 39 yds.
12/12/04	N.Y. Jets	3-3	17-6	Tuman 10-yd. pass from Bettis	8-80; 2:09	12:51	2-2, 47 yds.
12/18/04	at N.Y. Giants	26-30	33-30	Bettis 1-yd. run	7-67; 3:20	4:57	4-4, 69 yds.
10/10/05	at San Diego	21-22	24-22	Reed 40-yd. FG	11-40; 4:36	0:06	3-3, 19 yds.
10/31/05	Baltimore	17-19	20-19	Reed 37-yd. FG	8-60; 1:45	1:36	2-2, 37 yds.
11/12/06	New Orleans	24-24	38-31	Parker 3-yd. run	6-78; 3:34	14:55	0-0, 0 yds.
11/19/06	at Cleveland	10-20	24-20	Parker 4-yd. pass from Roethlisberger	11-77; 2:34	0:32	6-9, 72 yds.
12/31/06	at Cincinnati 🔍	14-17	23-17(OT	Holmes 67-yd. pass from Roethlisberger	3-78; 1:33	13:27	1-1, 67 yds.
11/11/07	Cleveland	21-16	31-28	Roethlisberger 30-yd. run	7-66; 3:15	11:32	2-4, 34 yds.
11/26/07	Miami	0-0	3-0	Reed 24-yd. FG	9-36; 3:56	0:17	4-5, 44 yds.
9/29/08	Baltimore •	20-20	23-20 (OT	Reed 46-yd. FG	7-29; 3:56	8:55	2-3, 31 yds.
10/5/08	at Jacksonville	20-21	26-21	Ward 8-yd. pass from Roethlisberger	11-80; 4:40	1:53	6-8, 61 yds.
11/16/08	San Diego	8-10	11-10	Reed 32-yd. FG	13-73; 6:30	0:11	6-6, 61 yds.
12/7/08	Dallas	3-13	20-13	Townsend 25-yd. INT	-;-	1:40	
12/14/08	Baltimore	6-9	13-9	Holmes 4-yd. pass from Roethlisberger	12-92; 2:53	0:43	7-11, 89 yds.
9/10/09	Tennessee •	10-10	13-10 (OT	Reed 33-yd. FG	10-63;4:32	0:00	5-7, 60 yds
12/20/09	Green Bay	30-36	37-36	Wallace 19-yd. pass from Roethlisberger	11-86;2:06	0:00	6-11, 90 yds
12/27/09	Baltimore	20-20	23-20	Reed 38-yd. FG	8-44;3:38	5:25	5-7, 44 yds
10/24/10	at Miami	20-22	23-22	Reed 18-yd. FG	8-47; 2:51	2:26	2-2, 31 yds.
11/28/10	at Buffalo 🔍	16-16	19-16 (OT) Suisham 41-yd. FG	13-58; 7:06	0:00	1-3, 17 yds.
12/5/10	at Baltimore	6-10	13-10	Redman 9-yd. pass from Roethlisberger	3-9; 0:22	2:51	1-3, 9 yds.
9/25/11	at Indianapolis	20-20	23-20	Suisham 38-yd. FG	10-60; 2:05	0:04	3-4, 39 yds.
10/7/12	PHILADELPHIA	13-14	16-14	Suisham 34-yd. FG	14-64; 6:33	0:00	4-5, 50 yds.
10/21/12	at Cincinnati	17-17	24-17	Rainey 11-yd. run	8-67; 4:42	14:16	5-5, 54 yds.
11/4/12	at N.Y. Giants	17-20	24-20	Redman 1-yd. run	9-51; 4:53	4:02	2-4, 26 yds.
10/20/13	BALTIMORE	16-16	19-16	Suisham 42-yd. FG	7-39; 1:58	0:00	3-4, 31 yds.
11/17/13	DETROIT	23-27	37-27	W. Johnson 1-yd. pass from Roethlisberger	16-97; 8:03	4:46	7-10, 82 yds.
12/22/13	at Green Bay	31-31	38-31	Bell 1-yd. run	5-17; 0:26	1:25	1-2, 5 yds.

BEN ROETHLISBERGER

ROETHLISBERGER'S FOURTH QUARTER & GAME-WINNING DRIVES (38) (Continued)

(Victories in which Roethlisberger has rallied the Steelers from a fourth-quarter deficit to tie or to win.)

REGULAR SEASON - 34

Date	Opponent	Down	Won	Go-Ahead Score	Drive	Clock at end	Passing
9/7/14	CLEVELAND	27-27	30-27	Suisham 41 yd. FG	5-33; 0:47	0:00	3-4, 33 yds.
11/17/14	at Tennessee	13-24	27-24	A. Brown 12 yd. pass from Roethlisberger	8-65; 4:02	9:01	4-5, 45 yds.
12/7/14	at Cincinnati	20-21	42-21	Bell 13 yd. run	4-24; 1:18	11:27	1-2, 8 yds.
12/20/15	DENVER	27-27	34-27	A. Brown 23 yd. pass from Roethlisberger	3-37; 0:56	3:24	2-2, 32 yds.

POSTSEASON - 4

Date	Opponent	Down	Won	Go-Ahead Score	Drive	Clock at end	Passing
1/15/05	N.Y. Jets (OT)	10-17	20-17	Reed 33-yd. FG	14-72; 8:19	3:56	3-4, 32 yds.
2/1/09	vs. Arizona	20-23	27-23	Holmes 6-yd. pass from Roethlisberger	8-78; 2:02	0:35	5-7, 84 yds.
1/15/11	vs. Baltimore	24-24 (tied)	31-24	Mendenhall 1-yd. run	11-65; 2:21	1:31	2-6, 70 yds.
1/9/16	at Cincinnati	15-16	18-16	Boswell 35 yd. FG	9-74; 1:09	0:14	5-7, 40 yds.

Overtime

ROETHLISBERGER'S 3+ TOUCHDOWN GAMES (36)

Date	Opponent	Att	Comp	Yds	Pct	TD	Int	LG	Rating	Result
12/4/05	Cincinnati	41	29	386	70.7	3	3	41	94.2	L, 38-31
10/22/06	at Atlanta	22	16	238	72.7	3	0	36	147.3	L, 41-38 (OT)
11/12/06	New Orleans	28	17	264	60.7	3	0	46	127.7	W, 38-31
9/9/07	at Cleveland	23	12	161	52.2	4	0	40	114.3	W, 34-7
10/21/07	at Denver	35	24	290	68.6	4	2	40	108.0	L, 31-28
11/5/07	Baltimore	16	13	209	81.3	5	0	45	158.3	W, 38-7
12/16/07	Jacksonville	32	15	142	46.9	3	0	30	90.9	L, 29-22
12/20/07	at St. Louis	20	16	261	80.0	3	0	83	158.3	W, 41-24
10/5/08	at Jacksonville	41	26	309	63.4	3	1	48	100.6	W, 26-21
10/11/09	at Detroit	30	23	277	76.6	3	1	47t	123.9	W, 28-20
11/9/09	at Denver	29	21	233	72.4	3	1	35	116.0	W, 28-10
11/22/09	at Kansas City	42	32	398	76.2	3	2	41	109.0	L, 27-24
12/20/09	Green Bay	46	29	503	63.0	3	0	60t	121.9	W, 37-36
1/3/10	at Miami	27	18	220	66.6	3	0	54t	128.6	W, 30-24
10/17/10	Cleveland	27	16	257	59.3	3	1	50	112.7	W, 28-10
11/14/10	New England	49	30	387	61.2	3	1	33t	97.9	L, 39-26
11/21/10	Oakland	29	18	275	62.1	3	0	52t	127.8	W, 35-3
10/9/11	Tennessee	34	24	228	70.6	5	1	40t	116.2	W, 38-17
10/23/11	at Arizona	39	26	361	66.7	3	0	95t	121.8	W, 32-20
9/23/12	at Oakland	49	36	384	73.5	4	0	22	123.2	L, 34-31
10/28/12	WASHINGTON	33	24	222	72.7	3	0	27	121.0	W, 27-12
12/9/12	SAN DIEGO	42	22	285	52.4	3	1	40t	87.9	L, 34-24
12/30/12	CLEVELAND	23	15	134	65.2	3	0	16	120.3	W, 24-10
11/3/13	at New England	48	28	400	58.3	4	2	42	95.8	L, 55-31
11/17/13	DETROIT	45	29	367	64.4	4	0	47t	119.4	W, 37-27
12/8/13	MIAMI	39	23	349	58.9	3	0	67	114.2	L, 34-28
9/28/14	TAMPA BAY	40	29	314	72.5	3	0	31	120.2	L, 27-24
10/26/14	INDIANAPOLIS	49	40	522	81.6	6	0	52	150.6	W, 51-34
11/2/14	BALTIMORE	37	25	340	67.6	6	0	54t	136.3	W, 43-23
12/7/14	at Cincinnati	39	25	350	34.1	3	0	94t	118.5	W, 42-21
9/20/15	SAN FRANCISCO	27	21	369	77.8	3	0	59	155.8	W, 43-18
11/15/15*	CLEVELAND	33	22	379	66.7	3	1	64	123.2	W, 30-9
12/6/15	INDIANAPOLIS	39	24	364	61.5	4	0	68t	126.4	W, 45-10
12/20/15	DENVER	55	40	380	72.7	3	2	23t	94.5	W, 34-27
1/3/16	at Cleveland	36	24	66.7	349	3	2	66	102.7	W, 28-12

*Did not start vs. Cleveland

POSTSE/	NSON – 1 (1-0)									
1/8/06	at Cincinnati	19	14	208	73.7	3	0	54	148.7	W. 31-17

	SEASON - 70 (62-7									
Date 12/20/07	Opponent at St. Louis	Att 20	Comp 16	Yds 261	Pct 80.0	TD 3	Int O	LG 83	Rating 158.3	Resu W, 41-2
11/5/07	Baltimore	16	13	209	81.3	5	0	45	158.3	W, 41-2 W, 38-
9/11/05	Tennessee	11	9	218	81.8	2	0	63t	158.3	W, 34-
12/5/04	at Jacksonville	17	14	221	82.5	2	0	37t	158.0	W, 17-1
9/20/15	SAN FRANCISCO	27	21	369	77.8	3	0	59	155.8	W. 43-1
10/15/06	Kansas City	19	16	238	84.2	2	0	50	153.8	W, 45-
10/26/14	INDIANAPOLIS	49	40	522	81.6	6	0	52	150.6	W, 51-3
10/22/06	at Atlanta	22	16	238	72.7	3	0	36	147.3	L, 41-3
9/7/08	Houston	14	13	137	92.9	2	0	29	147.0	W, 38-1
1/2/11	at Cleveland	22	15	280	68.2	2	0	56t	141.3	W, 41-
9/18/05	at Houston	21	14	254	66.7	2	0	54	139.8	W, 27-
11/2/14	BALTIMORE	37	25	340	67.6	6	0	54t	136.3	W, 43-2
10/24/10	at Miami	27	19	302	70.4	2	0	53t	132.0	W, 23-2
12/8/11	Cleveland	21	16	280	76.2	2	1	79t	129.6	W, 14-
10/4/09	San Diego	33	26	333	79.0	2	0	35	128.9	W, 38-2
1/3/10	at Miami	27	18	220	66.6	3	0	54t	128.6	W, 30-2
11/21/10	0akland	29	18	275	62.1	3	0	52t	127.8	W, 35-
11/12/06	New Orleans	28	17	264	60.7	3	0	46	127.7	W, 38-3
12/6/15	INDIANAPOLIS	39	24	364	61.5	4	0	68t	126.4	W, 45-1
10/31/04	New England	24	18	196	75.0	2	0	47t	126.4	W, 34-2
10/17/04	at Dallas	25	21	193	84.0	2	0	32	125.5	W, 24-2
9/16/12	N.Y. JETS	31	24	275	77.4	2	0	37t	125.1	W. 27-1
12/26/04	Baltimore	19	14	221	73.7	2	1	36t	125.1	W, 20-
10/11/09	at Detroit	30	23	277	76.6	3	1	47t	123.9	W, 28-2
12/6/09	0akland	24	18	278	75.0	2	1	57	123.3	L, 27-2
11/15/15*		33	22	379	66.7	3	1	64	123.2	W, 30-
9/23/12	at Oakland	49	36	384	73.5	4	0	22	123.2	L, 34-3
12/20/09	Green Bay	46	29	503	63.0	3	0	60t	121.9	W, 37-3
10/23/11	at Arizona	39	26	361	66.7	3	0	95t	121.8	W, 32-2
10/28/12	WASHINGTON	33	24	222	72.7	3	0	27	121.0	W, 27-1
10/7/07	Seattle	22	18	206	81.8	1	0	25	120.8	W, 21-
12/30/12	CLEVELAND	23	15	134	65.2	3	0	16	120.3	W, 24-1
9/28/14	TAMPA BAY	40	29	314	72.5	3	0	31	120.2	L, 27-2
12/24/05	at Cleveland	20	13	226	65.0	1	0	46	120.0	W, 41-
11/17/13	DETROIT	45	29	367	64.4	4	_	47t	119.4	W, 37-2
12/7/14 12/4/11	at Cincinnati Cincinnati	39 23	25 15	350 176	64.1 65.2	3 2	0	94t 45	118.5 117.3	W, 42-2 W, 35-
10/9/11	Tennessee	34	24	228	70.6	5	1	45 40t	116.2	W, 38-1
11/9/09	at Denver	29	24	233	72.4	3	1	35	116.2	W, 38-1 W, 28-1
9/18/11	Seattle	30	22	298	73.3	1	0	53	115.7	W, 28-1 W, 24-
9/9/07	at Cleveland	23	12	161	52.2	4	0	40	114.3	W, 24-
12/8/13	MIAMI	39	23	349	58.9	3	0	62	114.2	L, 34-2
10/20/14	HOUSTON	33	23	265	69.7	2	0	43	113.8	W, 30-2
10/13/13	at N.Y. Jets	30	23	264	76.7	1	0	55t	113.8	W, 19-
10/18/09	Cleveland	35	23	417	65.7	2	1	52t	113.6	W, 28-1
10/17/10	Cleveland	27	16	257	59.3	3	1	50	112.7	W, 28-1
9/21/14	at Carolina	30	22	196	73.3	2	0	30	112.6	W, 37-1
12/21/14	KANSAS CITY	25	18	220	72.0	1	0	44	112.1	W, 20-1
12/23/10	Carolina	32	22	320	68.8	1	0	43t	111.5	W, 27-
9/14/08	at Cleveland	20	13	179	65.0	1	0	48	110.2	W, 10-
10/28/07	at Cincinnati	26	19	230	73.1	2	1	42	109.5	W, 24-1
11/7/04	Philadelphia	18	11	183	61.1	2	1	47	109.3	W, 27
12/14/14	at Atlanta	35	27	360	77.1	0	0	44	109.2	W, 27-2
12/11/05	Chicago	20	13	173	65.0	1	0	45	109.0	W, 21
11/22/09	at Kansas City	42	32	398	76.2	3	2	41	109.0	L, 27-2
10/19/08	at Cincinnati	28	17	216	60.7	2	0	50t	108.6	W, 38-1
10/21/07	at Denver	35	24	290	68.6	4	2	40	108.0	L, 31-2
10/10/04	Cleveland	21	16	231	76.2	1	1	48	107.4	W, 34-2
10/20/13	BALTIMORE	23	17	160	73.9	1	0	19	107.2	W, 19-1
9/23/07	San Francisco	20	13	160	65.0	1	0	29	106.2	W, 37-1

BEN ROETHLISBERGER

REGULAR	SEASON - 70 (62	!-7 as a star	ter)								
Date	Opponent	Att	Comp	Yds	Pct	TD	Int	LG	Rating		Resu
2/7/06	Cleveland	21	11	225	52.0	1	0	49t	106.2		W, 27
.0/2/05	at San Diego	26	17	225	65.4	1	0	33	105.4		W, 24-2
1/21/04	at Cincinnati	21	15	138	71.4	1	0	26	104.9		W, 19-
.0/5/14	at Jacksonville	36	26	273	72.2	1	0	30	103.1		W, 17
./3/16	at Cleveland	36	24	349	66.7	3	2	66	102.7		W, 28-
1/24/13	at Cleveland	34	22	217	64.7	2	0	41t	102.2		W, 27-
2/17/06	at Carolina	17	10	125	58.8	1	0	21	101.3		W, 3
0/3/04	Cincinnati	25	17	174	68.0	1	0	30	101.1		W, 28-
/7/14	CLEVELAND	34	23	365	67.6	1	1	41	100.7		W, 30-
0/5/08	at Jacksonville	41	26	309	63.4	3	1	48t	100.6		W, 26-
	t vs. Cleveland										
	SON - 3 (3-0)										
/8/06	at Cincinnati	19	14	208	73.7	3	0	54	148.7		W, 31-
/22/06	at Denver	29	21	275	72.4	2	0	30	124.9		W, 34
/15/11	Baltimore	32	19	226	59.4	2	0	58	101.8		W, 31
ROETH	LISBERGER IN	CLOSE GAMES	(Including Pos	stseason)							
ate	Opponent	Score	Result	Margin	11/8/10	at Cin	cinnati	27	-21	W	
0/17/04	at Dallas	24-20	W	+4	11/28/10	at But	falo 🎈	19-1	6 (OT)	W	
L/21/04	at Cincinnati	19-14	W	+5	12/5/10	at Bal	timore	13	3-10	W	
2/5/04	at Jacksonville	17-16	W	+1	12/19/10	N.Y. JE	TS	22-17		L	
2/18/05	at N.Y. Giants	33-30	W	+3	1/23/11	N.Y. JE	TS#	24-19		W	
15/05	N.Y. JETS • •	20-17	W	+3	2/5/11	vs. Gr	een Bay 🎈	31	-25	L	
25/05	NEW ENGLAND	23-20	L	-3	9/25/11	at Ind	ianapolis	23	3-20	W	
0/10/05	at San Diego	24-22	W	+2	10/16/11	JACKS	SONVILLE	17	² -13	W	
)/31/05	BALTIMORE	20-19	W	+1	11/6/11	BALTI	MORE	23	3-20	L	
15/06	at Indianapolis 🍨	21-18	W	+3	11/27/11	at Kar	nsas City	1	3-9	W	
0/22/06	at Atlanta	41-38 (OT)	L	-3	1/1/12	at Cle	veland	1	3-9	W	
/19/06	at Cleveland	24-20	W	+4	1/8/12	at Der	nver 🌕	29-2	3 (OT)	L	
/31/06	at Cincinnati	23-17 (OT)	W	+6	9/23/12	at Oal	kland	34	l-31	L	
/21/07	at Denver	31-28	L	-3	10/7/12	PHILA	DELPHIA	16	5-14	W	
/11/07	CLEVELAND	31-28	W	+3	10/11/12	at Ten	nessee	26	5-23	L	
/18/07	at N.Y. Jets	19-16 (OT)	L	-3	11/4/12	at N.Y.	Giants	24	l-20	W	
/26/07	MIAMI	3-0	W	+3	11/12/12	KANS	AS CITY •	16-1	3 (OT)	W	
5/08	JACKSONVILLE •	31-29	L	-2	12/16/12	at Dal	las 🎈	27-2	4 (OT)	L	
14/08	at Cleveland	10-6	W	+4	12/23/12	CINCI	NNATI	13	3-10	L	
29/08	BALTIMORE •	23-20 (OT)	W	+3	10/20/13	BALTI	MORE	19	9-16	W	
)/5/08	at Jacksonville	26-21	W	+5	10/27/13	at Oal	kland	21	l-18	L	
/9/08	INDIANAPOLIS	24-20	L	-4	11/28/13	at Bal	timore	22	2-20	L	
/16/08	SAN DIEGO	11-10	W	+1	12/8/13	MIAM		34	I-28	L	
2/14/08	at Baltimore	13-9	W	+4	9/7/14	CLEVE	LAND	30)-27	W	
1/08	vs. Arizona 🍨	27-23	W	+4	9/28/14	TAMPA	A BAY	27	-24	L	
10/09	TENNESSEE	13-10 (OT)	W	+3	11/17/14	at Ten	nessee	27	-24	W	
20/09	at Chicago	17-14	L	-3	11/30/14	NEW (ORLEANS	35	5-32	L	
27/09	at Cincinnati	23-20	L	-3	9/27/15	at St.	Louis	1	2-6	W	
1/22/09	at Kansas City	27-24	L	-3	11/1/15	CINCI	NNATI	16	5-10	L	
2/6/09	OAKLAND	27-24	L	-3	11/8/15	OAKL			3-35	W	
2/20/09	GREEN BAY	27-26	W	+1	12/27/15		timore)-17	L	
2/27/09	BALTIMORE	23-20	W	+3	1/9/16		cinnati •		3-16	W	
/24/10	at Miami	23-22	W	+1			•				

Overtime Postseason

Overall Record in Games Decided By Six Points or Less: 39-25

ROETHLISBERGER'S MISCELLANEOUS CAREER STATISTICS

Roethlisberger's Career Touchdown Passes (By Target): (294 Total)

Heath Miller [41]; Hines Ward [40]; Antonio Brown [38]; Mike Wallace [29]; Santonio Holmes [18]; Jerricho Cotchery [12]; Martavis Bryant (11); Emmanuel Sanders (11); Nate Washington (11); Matt Spaeth (7); Plaxico Burress (6); Markus Wheaton (6); Mewelde Moore (4); Willie Parker (4); Jerame Tuman (4); Le'Veon Bell (3); Najeh Davenport (3); Antwaan Randle El (3); Will Johnson (2); Rashard Mendenhall (2); Leonard Pope (2); Isaac Redman (2); Jay Riemersma (2); Verron Haynes (1); Darrius Heyward-Bey (1); Jesse James (1); David Johnson (1); Dan Kreider (1); Lance Moore (1); Quincy Morgan (1); Derek Moye (1); Michael Palmer (1); Weslye Saunders (1); Cedrick Wilson (1).

Hines Ward (6); Heath Miller (4); Santonio Holmes (3); Martavis Bryant (2); Cedrick Wilson (2); Plaxico Burress (1); Jerricho Cotchery [1]; Willie Parker [1]; Antwaan Randle El [1]; Mike Wallace [1].

Roethlisberger's Career Rushing Touchdowns: (18 Total)

REGIII AR SEASON - 15

Date	Opponent	Play	Result
10/10/04	CLEVELAND	Roethlisberger 6-yd. run	W, 34-23
10/10/05	at San Diego	Roethlisberger 7-yd. run	W, 24-22
12/18/05	at Minnesota	Roethlisberger 3-yd. run	W, 18-3
1/1/06	DETROIT	Roethlisberger 7-yd. run	W, 35-21
12/7/06	CLEVELAND	Roethlisberger 2-yd. run	W, 27-7
12/17/06	at Carolina	Roethlisberger 1-yd. run	W, 37-3
11/11/07	CLEVELAND	Roethlisberger 30-yd. run	W, 31-28
12/2/07	CINCINNATI	Roethlisberger 6-yd. run	W, 24-10
11/3/08	at Washington	Roethlisberger 1-yd. run	W, 23-6
11/20/08	CINCINNATI	Roethlisberger 8-yd. run	W, 27-10
9/20/09	at Chicago	Roethlisberger 2-yd. run	L, 17-14
9/27/09	at Cincinnati	Roethlisberger 1-yd. run	L, 23-20
11/21/10	OAKLAND	Roethlisberger 16-yd. run	W, 35-3
12/23/10	CAROLINA	Roethlisberger 1-yd. run	W, 27-3
12/22/13	at Green Bay	Roethlisberger 13-yd. run	W, 38-31

POSTSEASON - 3

Date	Opponent	Play	Result
1/2/06	at Denver	Roethlisberger 4-yd. run	W, 34-17
2/5/06	vs. Seattle	Roethlisberger 1-yd. run	W, 21-10
1/23/11	N.Y. JETS	Roethlisberger 2-yd. run	W, 24-19



ELI ROGERS WR

HEIGHT: 5-10 WEIGHT: 187 COLLEGE: Louisville BORN: Dec. 23, 1992 BIRTHPLACE: Miami, Fla. HOW ACQUIRED: RFA - '15 NFL EXPERIENCE: 2nd year

(0-0/0-0): Placed on the Steelers' Reserve/ PRO Injured List due to a foot injury on August 6, 2015...waived/Injured by the Steelers on August 5, 2015...originally signed with the Steelers as an undrafted rookie free agent on May 2, 2015.

punt return yards on 29 returns...totaled a single-season career-high 536 receiving yards in 2013...in 2012, recorded a single-season career-best 46 receptions... totaled a single-season career-high four receiving touchdowns in 2011 and 2013...majored in communications.

(0-0/0-0): Spent the entire season on the Steelers' Reserve/Injured List.

COLLEGE

Saw action in 51 games at Louisville (2011-14)...totaled 176 receptions for

2,020 yards with 12 receiving touchdowns...added 248

Attended Northwestern High School PERSONAL (Miami, Fla)...played in the Under

Armour All-American Game...recorded 59 receptions for 691 yards with three touchdowns as a senior despite missing two games with an injury...son of Tranae Jackson...Full name: Eli Lamar Rogers.



AL-HAJJ SHABAZZ CB

HEIGHT: 6-2 WEIGHT: 200 COLLEGE: West Chester (Pa.) BORN: Aug. 2, 1992 BIRTHPLACE: Philadelphia, Pa.
HOWACQUIRED: FA - '16
NFLEXPERIENCE: 1st year

(0-0/0-0): Signed a Reserve/Future contract with the Steelers on February 4, 2016... released by the Tampa Bay Buccaneers on August 30, 2014...signed with the Buccaneers on July 29, 2015... released by the Indianapolis Colts on June 2, 2015... originally signed with the Colts as an undrafted rookie free agent on May 4, 2015.

season career-high with 15 pass breakups, and tied his single-season career high with four interceptions as a senior in 2014...as a senior, was named a Division II All-American, and he was selected to play in the National Football League Player's Association Collegiate Bowl...was one of just 11 non-Division I players selected to play in the game.

COLLEGE

Played in 47 games at West Chester (2010-14)...recorded 151 tackles, 5.0

TFLs, nine interceptions, 32 pass breakups, one forced fumble, one fumble recovery and one blocked kick... returned two interceptions for touchdowns in his career, including a 76-yarder as a junior in 2013...set a single-

PERSONAL

Attended John Bartram High School (Philadelphia, Pa.)...named all-city

and was named co-MVP of the city all-star football game as a senior...also participated in track, running the 400 meters, and he started on the basketball team.



RYAN SHAZIER LB

HEIGHT: 6-1 WEIGHT: 230 COLLEGE: Ohio State BORN: Sept. 6, 1992 BIRTHPLACE: Fort Lauderdale, Fla.
HOW ACQUIRED: D1 - '14 (#15)
NFLEXPERIENCE: 3rd year

PRO

(21-17/3-2): Drafted by the Steelers in the first round (15th overall) of the 2014 NFL Draft.

10/25 at Kansas City: Returned to the starting lineup after missing four games due to a right shoulder injury... recorded a half-sack.

2015

(12-12/2-2): Made 12 regular-season starts to go along with two postseason starts...

inactive Weeks 3-6 due to a right shoulder injury during the regular season...finished second on the team with a single-season career-high 87 tackles...also contributed career bests during the regular season in sacks (3.5), passes defensed (4) and forced fumbles (2)...led the team in tackles (20), forced fumbles (2) and pass breakups (2) in the postseason.

9/10 at New England: Led the linebackers with seven tackles.

9/20 vs. San Francisco: Set a single-game career-high with 15 tackles...added his first career sack, forced fumble and fumble recovery...left the game in the fourth quarter due to a right shoulder injury and did not return.

recorded a half-sack.

11/1 vs. Cincinnati: Split a half-sack with LB Jarvis

Jones...tied for the team lead with eight tackles.

11/8 vs. Oakland: Forced a fumble.

11/15 vs. Cleveland: Sacked QB Johnny Manziel in the third quarter.

11/29 at Seattle: Left the game in the second quarter due to a concussion and did not return.

12/20 vs. Denver: Recorded his first career interception in the fourth quarter.

12/27 at Baltimore: Led the team with 13 tackles.

1/3 at Cleveland: Split a half-sack with LB Lawrence Timmons.

RYAN SHAZIER

AFC Wild Card Game 1/9 at Cincinnati: Led the defense with a single-game playoff high 13 tackles...added his first career postseason forced fumble (finishing with two forced fumbles) and his first career postseason fumble recovery.

(9-5/1-0): Saw action in nine games with 2014 five starts during the regular season as a rookie...inactive due to a right knee injury Weeks 4-7... inactive due to a right ankle injury Weeks 10, 11 and 13...recorded one special teams tackle during the regular season 12/28 vs. Cincinnati...made his postseason debut in the AFC Wild Card Game vs. Baltimore.

9/7 vs. Cleveland: Became the first rookie LB to start on Kickoff Weekend for the Steelers since 2001 [Kendrell Bell)...became the first rookie to start a season opener under defensive coordinator Dick LeBeau since 2004... totaled six tackles and one pass breakup.

9/11 at Baltimore: Totaled a team-high 11 tackles.

9/21 at Carolina: Left the game in the third quarter with a right knee injury and did not return.

11/2 vs. Baltimore: Left the game in the second quarter due to a right ankle injury and did not return.

AFC Wild Card Game 1/3 vs. Baltimore: Totaled three tackles on defense and one on special teams.

COLLEGE

Played in 39 games, starting his final 29 contests at weak-side outside linebacker for Ohio State (2011-13)...recorded 316 tackles, 44.5 TFLs, 14.0 sacks and nine quarterback pressures...

returned his only interception 17 yards for a touchdown and deflected 15 other passes...also forced nine fumbles...at the time he left Ohio State, his nine forced fumbles were a school record and are tied for 10th all-time in Big Ten Conference history, and his 44.5 TFLs ranked sixth in school annals...in 2013, earned All-Big Ten Conference first team honors, to go along with being named first-team All-American bu The NFL Draft Report, Associated Press, ESPN, Sports Illustrated and the USA Today...earned All-Big Ten Conference first team honors and second-team All-American accolades from The NFL Draft Report and honorable mention from Sports Illustrated in 2012...as a freshman in 2011, totaled 57 tackles, the most in school history by a freshman since 1996...majored in psychology with a minor in business management.

PERSONAL

Attended Plantation High School (Pompano Beach, Fla.)...the all-state outside linebacker registered 87 tackles, 19.5 sacks with four forced fumbles and four blocked kicks as a senior... named Broward County's Most Outstanding Player as a senior...ended his career as the school's recordholder with 38.5 sacks...ended his prep career by suiting up once more for the Under Armor All-American Game...as a junior, recorded 87 tackles that included 28.5 TFLs and 19.0 sacks...also caused two fumbles, recovered two others, including one that he returned for a touchdown, and blocked one kick as a junior...that performance earned him second-team Class 6A all-state honors, along with being named All-Broward County first team by the Miami Herald...son of Vernon and Shawn Shazier...Full name: Ryan Dean Shazier.

Date	Opponent	GP	GS	T	AT	TOT	Sacks	Yds	Int/Yds	PD	FF	FR
9/10	at New England	1	1	5	2	7	0.0	0.0	0/0	0	0	0
9/20	SAN FRANCISCO	1	1	11	4	15	1.0	17.0	0/0	0	1	1
9/27	at St. Louis						INACTIVE					
10/1	BALTIMORE						INACTIVE					
10/12	at San Diego						INACTIVE					
10/18	ARIZONA						INACTIVE					
LO/25	at Kansas City	1	1	3	1	4	0.5	3.5	0/0	0	0	0
11/1	CINCINNATI	1	1	6	2	8	0.5	2.0	0/0	0	0	0
1/8	OAKLAND	1	1	6	1	7	0.0	0.0	0/0	0	1	0
1/15	CLEVELAND	1	1	5	1	6	1.0	9.0	0/0	0	0	0
1/29	at Seattle	1	1	0	1	1	0.0	0.0	0/0	0	0	0
12/6	INDIANAPOLIS	1	1	4	2	6	0.0	0.0	0/0	0	0	0
12/13	at Cincinnati	1	1	3	4	7	0.0	0.0	0/0	1	0	0
12/20	DENVER	1	1	3	3	6	0.0	0.0	1/0	3	0	0
12/27	at Baltimore	1	1	6	7	13	0.0	0.0	0/0	0	0	0
L/3	at Cleveland	1	1	3	4	7	0.5	3.0	0/0	0	0	0
EASON	N TOTALS	12	12	55	32	87	3.5	34.5	1/0	4	2	1

RYAN SHAZIER

PUSTS	EASON											
Date	Opponent	GP	GS	T	AT	TOT	Sacks	Yds	Int/Yds	PD	FF	FR
1/9	at Cincinnati	1	1	9	4	13	0.0	0.0	0/0	2	2	1
1/17	at Denver	1	1	6	1	7	0.0	0.0	0/0	0	0	0
POSTSI	EASON TOTALS	2	2	15	5	20	0.0	0.0	0/0	2	2	1
SHA	ZIER'S 2014 G	AME-BY-	GAME STA	TISTICS								
Date	Opponent	GP	GS	T	AT	TOT	Sacks	Yds	Int/Yds	PD	FF	FR
9/7	CLEVELAND	1	1	4	2	6	0.0	0.0	0/0	1	0	0
9/11	at Baltimore	1	1	8	3	11	0.0	0.0	0/0	0	0	0
9/21	at Carolina	1	1	2	0	2	0.0	0.0	0/0	0	0	0
9/28	TAMPA BAY						INACTIVE					
10/5	at Jacksonville						INACTIVE					
10/12	at Cleveland						INACTIVE					
10/20	HOUSTON						INACTIVE					
10/26	INDIANAPOLIS	1	1	2	2	4	0.0	0.0	0/0	0	0	C
11/2	BALTIMORE	1	1	0	2	2	0.0	0.0	0/0	0	0	0
11/9	at N.Y. Jets						INACTIVE					
11/17	at Tennessee						INACTIVE					
11/30	NEW ORLEANS						INACTIVE					
12/7	at Cincinnati	1	0	0	0	0	0.0	0.0	0/0	0	0	0
12/14	at Atlanta	1	0	2	0	2	0.0	0.0	0/0	0	0	0
12/21	KANSAS CITY	1	0	2	0	2	0.0	0.0	0/0	0	0	0
12/28	CINCINNATI	1	0	3	2	5	0.0	0.0	0/0	0	0	0
SEASO	N TOTALS	9	5	23	11	34	0.0	0.0	0/0	1	0	0
POSTS	EASON											
1/3	BALTIMORE	1	0	3	0	3	0.0	0.0	0/0	0	0	0
POSTSI	EASON TOTALS	1	0	3	0	3	0.0	0.0	0/0	0	0	0
SHA	ZIER'S CAREE	R TOTAL	S									
	LAR SEASON											
Year	Team	GP	GS	T	AT	TOT	Sacks	Yds	Int/Yds	PD	FF	FR
2014	Pittsburgh	9	5	23	11	34	0.0	0.0	0/0	1	0	0

Career Special Teams Tackles (1): 1 in '14.

12

21

12

17

55

78

32

43

2015 Pittsburgh

NFL TOTALS

REGULAR-SEASON SINGLE-GAME HIGHS:

Total Tackles: 15, vs. San Francisco, 9/20/15; Solo Tackles: 11, vs. San Francisco, 9/20/15; Sacks: 1.0, twice, last vs. Cleveland, 11/15/15; Sack Yards: 17.0, vs. San Francisco, 9/20/15; Interceptions: 1, vs. Denver, 12/20/15; Interception Yards: N/A; Passes Defensed: 3, vs. Denver, 12/20/15; Forced Fumbles: 1, twice, last vs. Oakland, 11/8/15; Fumble Recoveries: 1, vs. San Francisco, 9/20/15.

87

121

3.5

3.5

34.5

34.5

1/0

1/0

4

2

1

1

POSTS	SEASON											
Year	Team	GP	GS	T	ΑT	TOT	Sacks	Yds	Int/Yds	PD	FF	FR
2014	Pittsburgh	1	0	3	0	3	0.0	0.0	0/0	0	0	0
2015	Pittsburgh	2	2	15	5	20	0.0	0.0	0/0	2	2	1
NFL TO	ITALS	3	2	18	5	23	0.0	0.0	0/0	2	2	1

Career Postseason Special Teams Tackles (1): $1 \text{ in } {}^{\prime}14.$



MATT SPAETH TE

HEIGHT: 6-7
WEIGHT: 262
COLLEGE: Minnesota
BORN: Nov. 24, 1983
BIRTHPLACE: St. Michael, Minn.

HOW ACQUIRED: FA - '13 NFL EXPERIENCE: 10th year

William.

PRO (123-73/10-8): Re-signed a two-year contract with the Steelers on March 9, 2015...acti-

vated from the Steelers' Reserve/Injured; Designated for Return List on December 7, 2013...placed on the Steelers' Reserve/Injured; Designated for Return List due to a foot injury on September 3, 2013...signed a two-year contract with the Steelers on March 18, 2013... released by the Chicago Bears on March 13, 2013... signed a three-year contract as an unrestricted free agent (from Pittsburgh) with the Bears on July 29, 2011...signed his one-year restricted free agent tender with the Steelers on April 15, 2010...originally drafted by the Steelers in the third round (77th overall) of the 2007 NFL Draft.

(13-7/2-1) (PIT): Played in 13 regularseason games with seven starts...appeared in both playoff games, making a start in the AFC Divisional Playoff 1/17 at Denver...inactive due to a hand injury 10/1 vs. Baltimore...inactive due to a knee injury 11/8 vs. Oakland and 11/15 vs. Cleveland.

(15-8/1-1) (PIT): Saw action in 15 games with eight starts in the regular season... started the lone postseason contest...inactive Week 16 due to an elbow injury...recorded one special teams tackle 10/12 at Cleveland.

10/5 at Jacksonville: Saw action in his 100th career game.

11/2 vs. Baltimore: Caught his first pass of the season, a 33-yard touchdown late in the fourth quarter... marked his longest career reception...caught a two-point conversion...marked his first career two-point conversion and the team's first since 10/27/13 at Oakland [Emmanuel Sanders].

(4-2) (PIT): Played in four games with two starts...saw action in his first game of the season 12/8 vs. Miami...recorded one reception on the season, an 11-yard touchdown 12/22 at Green Bay... activated from the Steelers' Reserve/Injured; Designated for Return List on December 7...placed on the Steelers' Reserve/Injured; Designated for Return List due to a foot injury on September 3.

(16-8) (CHI): Saw action in all 16 games with eight starts...finished the season with six receptions for 28 yards with one touchdown.

11/11 vs. Houston: Recorded a season-high three receptions.

11/25 vs. Minnesota: Recorded a 13-yard receiving touchdown.

(15-8) (CHI): Played in 15 games, making eight starts...recorded seven receptions for 50 yards with two touchdowns.

9/11 vs. Atlanta: Recorded two receptions for seven yards in his Bears' debut, including a one-yard touchdown reception.

11/7 at Philadelphia: Recorded a five-yard touchdown reception.

(14-13/3-2) (PIT): Saw action in 14 regularseason games...tied his career-high with 13 starts...inactive two games because of a concussion (11/28 at Buffalo and 12/5 at Baltimore)...recorded nine receptions for 80 yards with one touchdown...added one special teams tackle 1/2 at Cleveland...started twoof-three postseason contests, one of those being Super Bowl XLV, where he recorded a nine-yard reception.

9/26 at Tampa Bay: Helped block for a Steelers' rushing attack that gained 201 yards.

10/31 at New Orleans: Caught his first two passes of the season for 21 yards.

11/21 vs. Oakland: Had two receptions for 16 yards... helped block for the Steelers' offense to gain a seasonhigh 431 yards of total offense.

12/19 vs. N.Y. Jets: Started at TE in place of the injured TE Heath Miller...had a season-high three catches for 27 yards with one receiving touchdown, a nine-yard strike from QB Ben Roethlisberger midway through the second quarter.

(16-8) (PIT): Saw action in all 16 games, making eight starts...recorded five receptions for 25 yards with one touchdown.

MATT SPAETH

9/20 at Chicago: Caught two passes for 10 yards with one touchdown, a one-yarder in the first quarter to give the Steelers a 7-0 lead.

2008

(16-13/3-3) (PIT): Played in all 16 games, making a career-high 13 starts...set career-

highs in receptions (17) and receiving yards (136)... recorded one special teams tackle 9/29 vs. Baltimore... started all three postseason contests.

11/9 vs. Indianapolis: Set a career-high in receptions (6) for 53 yards...added a season-long 13-yard reception.

11/16 vs. San Diego: Tied his career-high with six receptions...posted a career-high 55 receiving yards.

2007

(14-6/1-1) (PIT): Saw action in 14 games, making six starts as a rookie...inactive due to a thigh injury for two games (9/23 vs. San Francisco and 9/30 at Arizona)...recorded five receptions for 34 yards with a career-high three receiving touchdowns... started the lone postseason contest.

9/9 at Cleveland: Saw action in his first NFL game... his first career reception was a five-yard touchdown.

9/16 vs. Buffalo: Started his first career game...caught a one-yard touchdown.

10/21 at Denver: Saw extensive action at tight end... caught a 13-yard touchdown pass.

COLLEGE

Saw action in 47 games with 44 starts at Minnesota (2002-2006)...won the

2006 John Mackey Award, given annually to the nation's top tight end...held school records for tight ends with 109 receptions for 1,291 yards...added 12 receiving touchdowns...in 2006, was an All-Big Ten Conference first team selection and was honored by the league as the recipient of the Sportsmanship Award, in addition to earning the team's Bronko Nagurski MVP Award...was an All-Big Ten Conference first-team selection and the winner of the school's scholar athlete award in 2005...in 2003 and 2004, was named Academic All-Big Ten Conference and added honorable mention All-Big Ten accolades, and was tabbed Minnesota's Scholar-Athlete...earned All-Big Ten Conference Freshman Team honors from The Sporting News in 2003...majored in marketing.

PERSONAL

Attended St. Michael-Albertville High School (Albertville, Minn.)...was a first-

team all-metro pick by the Minnesota High School Coaches Association, the Minneapolis Star Tribune and KARE 11-TV as a senior...twice earned all-county and all-conference accolades...named the defensive MVP of the 1999 3-A state championship game and was also named defensive MVP of his conference...registered 203 tackles, eight interceptions and five forced fumbles on defense in his high school career...recorded 22 receptions for 294 yards with three touchdowns his senior season on offense...earned three letters as a center on the basketball team and was named allconference three times...averaged 30 points and 13 rebounds per game his senior season...son of Terri and Ken Spaeth...father was a tight end at Nebraska (1975-77) and was chosen in the fifth round of the 1978 NFL Draft by the Buffalo Bills...married to Becky and they have one daughter, Kenley...Full name: Matt Spaeth.

SPA	ETH'S 2015 GAN	ΛΕ-Β\	/-GA	ME ST	ATISTIC	CS		
Date	Opponent	GP	GS	Rec	Yds	Avg	Lg	TD
9/10	at New England	1	1	0	0	0.0	0	0
9/20	SAN FRANCISCO	1	1	0	0	0.0	0	0
9/27	at St. Louis	1	0	0	0	0.0	0	0
10/1	BALTIMORE			INA	CTIVE			
10/12	at San Diego	1	1	0	0	0.0	0	0
10/18	ARIZONA	1	0	0	0	0.0	0	0
10/25	at Kansas City	1	0	0	0	0.0	0	0
11/1	CINCINNATI	1	1	1	4	4.0	4	0
11/8	OAKLAND			INA	CTIVE			
11/15	CLEVELAND			INA	CTIVE			
11/29	at Seattle	1	1	1	6	6.0	6	0
12/6	INDIANAPOLIS	1	1	0	0	0.0	0	0
12/13	at Cincinnati	1	0	0	0	0.0	0	0
12/20	DENVER	1	1	0	0	0.0	0	0
12/27	at Baltimore	1	0	0	0	0.0	0	0
1/3	at Cleveland	1	0	0	0	0.0	0	0
SEASON	N TOTALS	13	7	2	10	5.0	6	0
POSTS	EASON							
1/9	at Cincinnati	1	0	0	0	0.0	0	0
1/17	at Denver	1	1	1	1	1.0	1	0
POSTSE	ASON TOTALS	2	1	1	1	1.0	1	0

<i></i>	- IIII O ZUI4 UAI	ME-D	UA	VIE 3 I	AIISII	63		
Date	Opponent	GP	GS	Rec	Yds	Avg	Lg	TD
9/7	CLEVELAND	1	1	0	0	0.0	0	0
9/11	at Baltimore	1	0	0	0	0.0	0	0
9/21	at Carolina	1	1	0	0	0.0	0	0
9/28	TAMPA BAY	1	1	0	0	0.0	0	0
10/5	at Jacksonville	1	0	0	0	0.0	0	0
10/12	at Cleveland	1	0	0	0	0.0	0	0
10/20	HOUSTON	1	0	0	0	0.0	0	0
10/26	INDIANAPOLIS	1	1	0	0	0.0	0	0
11/2	BALTIMORE	1	0	1	33	33.0	33t	1
11/9	at N.Y. Jets	1	0	0	0	0.0	0	0

SPAFTH'S 2014 GAME-RY-GAME STAT

MATT S	PAETH -																
SPA	ETH'S 2014 GAN	NE-B'	Y-GAI	ME ST	ATISTI	CS (Con	tinued)		SPA	<i>ETH'S</i> 2010 GAI	ME-B	Y-GA	ME ST	ATISTI	CS		
Date	Opponent	GP		Rec	Yds	Avg	Lg	TD	Date	Opponent	GP		Rec	Yds	Avg	Lg	TD
11/17	at Tennessee	1	1	0	0	0.0	0	0	9/12	ATLANTA	1	1	0	0	0.0	0	0
11/30	NEW ORLEANS	1	1	0	0	0.0	0	0	9/19	at Tennessee	1	1	0	0	0.0	0	0
12/7	at Cincinnati	1	1	2	13	6.5	11	0	9/26	at Tampa Bay	1	1	0	0	0.0	0	0
12/14	at Atlanta	1	1	0	0	0.0	0	0	10/3	BALTIMORE	1	1	0	0	0.0	0	0
12/21	KANSAS CITY			INA	CTIVE				10/17	CLEVELAND	1	1	0	0	0.0	0	0
12/28	CINCINNATI	1	0	0	0	0.0	0	0	10/24	at Miami	1	1	0	0	0.0	0	0
SEASO	N TOTALS	15	8	3	46	15.3	33t	1	10/31	at New Orleans	1	1	2	21	10.5	12	0
POSTS	EASON								11/8	at Cincinnati	1	1	1	12	12.0	12	0
1/3	BALTIMORE	1	1	0	0	0.0	0	0	11/14 11/21	NEW ENGLAND OAKLAND	1	1	0	0 16	0.0	0	0
POSTSE	ASON TOTALS	1	1	0	0	0.0	0	0	11/21	at Buffalo	1	1		CTIVE	0.0	٥	U
									12/5	at Baltimore				CTIVE			
SPA	<i>ETH'S</i> 2013 GAN	/IE-B	Y-GA	ME ST	ATISTI	CS			12/12	CINCINNATI	1	1	1	4	4.0	4	0
Date	Opponent	GP	GS	Rec	Yds	Avg	Lg	TD	12/19	N.Y. JETS	1	1	3	27	9.0	13	1
9/8-11	/28 RESERVE/II	NJUI	RED;	DES	IGNAT	ED FOR		URN	12/23	CAROLINA	1	1	0	0	0.0	0	0
12/8	MIAMI	1	0	0	0	0.0	0	0	1/2	at Cleveland	1	0	0	0	0.0	0	0
12/15	CINCINNATI	1	1	0	0	0.0	0	0	SEASO	N TOTALS	14	13	9	80	8.9	13	1
12/22	at Green Bay	1	1	1	11	11.0	11t	1	DOCTO	EASON							
12/29		1	0	0	0	0.0	0	0	1/15	BALTIMORE	1	0	0	0	0.0	0	0
SEASO	N TOTALS	4	2	1	11	11.0	11t	1	1/23	N.Y. JETS	1	1	0	0	0.0	0	0
CD/	ETH'S 2012 GAN	AE DY	V CAI	меет	ATICTI	ne			2/6	vs. Green Bay	1	1	1	9	9.0	9	0
OF A	ETH 3 ZUIZ GAN								POSTS	EASON TOTALS	3	2	1	9	9.0	9	0
Date	Opponent	GP		Rec	Yds	Avg	Lg	TD									
9/9	INDIANAPOLIS	1	0	0	0	0.0	0	0	SPA	<i>ETH'S</i> 2009 GA	ME-E	Y-GA	ME S	TATISTI	CS		
9/13	at Green Bay	1	1	1	4	4.0	4	0	Date	Opponent	GP	GS	Rec	Yds	Avg	Lg	TD
9/23	ST. LOUIS at Dallas	1	1	0	0	0.0	0	0	9/10	TENNESSEE	1	1	0	0	0.0	0	0
10/1 10/7	at Jacksonville	1	1	0	0	0.0	0	0	9/20	at Chicago	1	0	2	10	5.0	9	1
10/22	DETROIT	1	1	0	0	0.0	0	0	9/27	at Cincinnati	1	0	1	7	7.0	7	0
10/28	CAROLINA	1	1	0	0	0.0	0	0	10/4	SAN DIEGO	1	1	0	0	0.0	0	0
11/4	at Tennessee	1	0	0	0	0.0	0	0	10/11	at Detroit	1	1	0	0	0.0	0	0
11/11	HOUSTON	1	0	3	4	1.3	5	0	10/18	CLEVELAND	1	0	0	0	0.0	0	0
11/19	at San Francisco	1	0	0	0	0.0	0	0	10/25	MINNESOTA	1	0	0	0	0.0	0	0
11/25	MINNESOTA	1	0	1	13	13.0	13t	1	11/9	at Denver	1	1	0	0	0.0	0	0
12/2	SEATTLE	1	1	0	0	0.0	0	0	11/15	CINCINNATI	1	1	1	7	1.0 7.0	7	0
12/9	at Minnesota	1	0	0	0	0.0	0	0	11/22 11/29	at Kansas City at Baltimore	1	0	0	0	0.0	0	0
12/16	GREEN BAY	1	0	0	0	0.0	0	0	12/6	OAKLAND	1	1	0	0	0.0	0	0
12/23	at Arizona	1	0	0	0	0.0	0	0	12/10	at Cleveland	1	1	0	0	0.0	0	0
12/30	at Detroit	1 16	1	1 6	7 28	7.0 4.7	7	0	12/20	GREEN BAY	1	0	0	0	0.0	0	0
SEASUI	N TOTALS	16	8	ь	28	4.7	13t	1	12/27	BALTIMORE	1	0	0	0	0.0	0	0
SPA	ETH'S 2011 GAN	IF-RY	-GAI	ME ST	ATISTIC	25			1/3	at Miami	1	0	0	0	0.0	0	0
							_	TD	SEASO	N TOTALS	16	8	5	25	5.0	9	1
Date 9/11	Opponent ATLANTA	GP 1	1	Rec 3	Yds 7	Avg 3.5	Lg	TD 1	0.04	ETIUO							
9/18	at New Orleans	1	1	0	0	0.0	0	0	SPA	ETH'S 2008 GA	ME-E	Y-UA	IME S	IAIISII	US		
9/25	GREEN BAY	1	0	0	0	0.0	0	0	Date	Opponent	GP	GS	Rec	Yds	Avg	Lg	TD
10/2	CAROLINA				CTIVE				9/7	HOUSTON	1	0	1	6	6.0	6	0
10/10	at Detroit	1	0	1	8	8.0	8	0	9/14	at Cleveland	1	1	0	0	0.0	0	0
10/16	MINNESOTA	1	1	0	0	0.0	0	0	9/21	at Philadelphia	1	1	0	0	0.0	0	0
10/23	at Tampa Bay	1	0	0	0	0.0	0	0	9/29	BALTIMORE	1	1	0	0	0.0	0	0
11/7	at Philadelphia	1	0	2	13	6.5	8	1	10/5	at Jacksonville	1	1	0	0	0.0	0	0
	DETROIT	1	1	0	0	0.0	0	0		at Cincinnati N.Y. GIANTS	1	0	1	6 0	6.0	6 0	0
	SAN DIEGO	1	1	1	13	13.0	13	0	11/3	at Washington	1	0	1	6	6.0	6	0
	at Oakland	1	1	1	9	9.0	9	0	11/9	INDIANAPOLIS	1	1	6	53	8.8	13	0
12/4	KANSAS CITY	1	0	0	0	0.0	0	0		SAN DIEGO	1	1	6	55	9.2	11	0
	at Denver SEATTLE	1	0	0	0	0.0	0	0	11/20		1	1	0	0	0.0	0	0
	at Green Bay	1	1	0	0	0.0	0	0		at New England	1	1	1	4	4.0	4	0
1/1	at Minnesota	1	1	0	0	0.0	0	0	12/7	DALLAS	1	1	1	6	6.0	6	0
	N TOTALS	15	8	7	50	7.1	13	2	12/14	at Baltimore	1	1	0	0	0.0	0	0

MATT SPAETH

SPAETH'S 2008 GAME-BY-GAME STATISTICS (Continued) GS Rec TD Date Opponent GP Yds Avg Lg 12/21 at Tennessee 1 1 0 0 0.0 0 0 12/28 CLEVELAND 1 1 0 0 0.0 0 0 0 SEASON TOTALS 13 17 8.0 **POSTSEASON** 0 0 0

F 0313	EASUN							
1/11	SAN DIEGO	1	1	0	0	0.0	0	0
1/18	BALTIMORE	1	1	0	0	0.0	0	0
2/1	vs. Arizona	1	1	1	6	6.0	6	0
POSTSE	ASON TOTALS	3	3	1	6	6.0	6	0
SPA	ETH'S 2007 G AI	ME-B	Y-GAI	ME S1	ATISTI	CS		
Date	Opponent	GP	GS	Rec	Yds	Avg	Lg	TD
9/9	at Cleveland	1	0	1	5	5.0	5	1
9/16	BUFFALO	1	1	2	10	5.0	9	1
9/23	SAN FRANCISCO			INA	CTIVE			
9/30	at Arizona			INA	CTIVE			
10/7	SEATTLE	1	0	0	0	0.0	0	0
10/21	at Denver	1	0	1	13	13.0	13t	1
10/28	at Cincinnati	1	0	0	0	0.0	0	0
11/5	BALTIMORE	1	0	0	0	0.0	0	0
11/11	CLEVELAND	1	1	0	0	0.0	0	0
11/18	at N.Y. Jets	1	1	1	6	6.0	6	0
11/26	MIAMI	1	0	0	0	0.0	0	0
12/2	CINCINNATI	1	1	0	0	0.0	0	0
12/9	at New England	1	1	0	0	0.0	0	0
12/16	JACKSONVILLE	1	0	0	0	0.0	0	0
12/20	at St. Louis	1	0	0	0	0.0	0	0
12/30	at Baltimore	1	1	0	0	0.0	0	0
SEASON	N TOTALS	14	6	5	34	6.8	13t	3

SPAETH'S CAREER TOTALS

REGUI	LAR SEASON							
Year	Team	GP	GS	Rec	Yds	Avg	Lg	TD
2007	Pittsburgh	14	6	5	34	6.8	13t	3
2008	Pittsburgh	16	13	17	136	8.0	13	0
2009	Pittsburgh	16	8	5	25	5.0	9	1
2010	Pittsburgh	14	13	9	80	8.9	13	1
2011	Chicago	15	8	7	50	7.1	13	2
2012	Chicago	16	8	6	28	4.7	13t	1
2013	Pittsburgh	4	2	1	11	11.0	11t	1
2014	Pittsburgh	15	8	3	46	15.3	33t	1
2015	Pittsburgh	13	7	2	10	5.0	6	0
NFL TO	TALS	123	73	55	420	7.6	33t	10
STEELE	ERS TOTALS	92	57	42	342	8.1	33t	7

Career Special Teams Tackles (3): 1 in '08, 1 in '10 and 1 in '14.


Additional Statistics: Recovered one fumble on special teams 11/15/09 vs. Cincinnati and one 1/1/12 at Minnesota.

REGULAR-SEASON SINGLE-GAME HIGHS:

Receptions: 6, twice, last vs. San Diego, 11/16/08; Yards: 55, vs. San Diego, 11/16/08; Avg. (Min. 4 Rec.): 9.2, vs. San Diego, 11/16/08; Long: 33t, vs. Baltimore, 11/2/14; Touchdowns: 1, 10 times, last vs. Baltimore, 11/2/14.

POSTSEASON

Year	Team	GP	GS	Rec	Yds	Avg	Lg	TD
2007	Pittsburgh	1	1	1	7	7.0	7	0
2008	Pittsburgh	3	3	1	6	6.0	6	0
2010	Pittsburgh	3	2	1	9	9.0	9	0
2014	Pittsburgh	1	1	0	0	0.0	0	0
2015	Pittsburgh	2	1	1	1	1.0	1	0
NFL TO	TALS	10	8	4	23	5.8	9	0



CAMERON STINGILY RB

HEIGHT: 6-1 WEIGHT: 235 **COLLEGE:** Northern Illinois BORN: Oct. 5, 1991

BIRTHPLACE: Romeoville, III. HOW ACQUIRED: FA - '16 NFL EXPERIENCE: 1st year

(0-0/0-0): Signed by the Steelers on May 9, PRO 2016...Waived/Injured by the Steelers on August 12, 2015...signed with the Steelers as an undrafted rookie free agent on May 11, 2015.

Saw action in 35 games at Northern COLLEGE Illinois (2010-14)...totaled 2,095 rush-

ing yards on 397 carries with 23 rushing touchdowns... finished second in the MAC with 14 rushing touchdowns in 2014...in 2013, teamed up with QB Jordan Lynch to gain the second-most rushing yards in a single season by teammates in NCAA FBS history...also in 2013, was named MAC West Offensive Player of the Week after totaling a career-high 266 rushing yards at Kent State,

which were the most rushing yards in school history since 2006...majored in sociology.

PERSONAL

Attended Romeoville High School (Romeoville, III)...named honorable mention

IHSFCA 6A All-State at running back and linebacker as a senior...named second-team All-State by the Chicago Tribune, and earned first-team all-area and all-conference honors as a running back...named the Spartans' offensive MVP for 2009 and was named the defensive MVP in 2008...son of Sandra and Byron Stingily...his older brother, Byron, played on the offensive line at Louisville and currently plays for the New York Giants...Byron spent parts of the 2015 season with the Steelers...Full name: Cameron Alexander Stingily.



SHAUN SUISHAM K

HEIGHT: 6-0 **WEIGHT: 199 COLLEGE:** Bowling Green BORN: Dec. 29, 1981

BIRTHPLACE: Wallaceburg, Ontario, Canada HOW ACQUIRED: FA - '10 NFL EXPERIENCE: 12th year

Entering the 2016 season, he has made an NFLbest 30 consecutive field goals from 40-49 yards during the regular season.

Entering the 2016 season, he has converted 194 consecutive PATs during the regular season.

In 2013, his 93.8% conversion rate on field goals [30-of-32] set the Steelers' single-season field goal percentage record (min. 15 attempts).

Named AFC Special Teams Player of the Week three times (Week 17, 2013 and Weeks 5 and 13, 2012) and he was named NFC Special Teams Player of the Week once (Week 9, 2007).

[128-0/8-0]: Placed on the Steelers' Reserve/ PRO Injured List due to a knee injury on August 12, 2015...signed a four-year contract extension with the Steelers on August 1, 2014...re-signed a four-year contract with the Steelers on July 29, 2011...signed by the Steelers on November 16, 2010...released by the St. Louis Rams on August 17, 2010...signed by the Rams on August 13, 2010...released by the Cleveland Browns on June 17, 2010...signed by the Browns on May 18, 2010 ... signed by the Dallas Cowboys on December 21, 2009...released by the Washington Redskins on December 8, 2009...added to the Redskins' active roster from the Redskins' practice squad on December 2, 2006...signed to the Redskins' practice squad on November 26, 2006...released by the San Francisco 49ers on October 31, 2006...signed to the 49ers' practice squad on October 24, 2006...released from the Cowboys' practice squad on October 17, 2006...signed to the Cowboys' practice squad on October 14, 2006...released by the Cowboys on October 12, 2006...re-signed with the Cowboys on December 26, 2005...released by the Cowboys on November 19, 2005...promoted to the Cowboys' active roster from the Cowboys' practice squad on October 24, 2005... signed to the Cowboys' practice squad on October 18, 2005...released by the Cowboys on October 11, 2005...

signed to the Cowboys' practice squad on September 5, 2005...released by the Steelers on August 29, 2005... originally signed with the Steelers as an undrafted rookie free agent on April 28, 2005.

2015

(0-0/0-0) (PIT): Missed the entire season after being placed on the Steelers' Reserve/ Injured List due to a knee injury on August 12.

(16-0/1-0) (PIT): Named a special teams 2014 captain...kicked in all 16 regular-season games and the lone postseason contest...totaled a career-best 132 points in the regular season (29 FGs and a career-high 45 PATs), which at the time was the third-highest point total in team history in a single season...totaled one special teams tackle during the regular season 10/26 vs. Indianapolis.

9/7 vs. Cleveland: Connected on a 41-yard field goal as time expired in the fourth quarter to give the team a 30-27 victory...marked the ninth game-winning field goal of his career and his seventh as a member of the Steelers.

9/11 at Baltimore: Became the fifth player in Steelers' history to record 100 made field goals.

9/21 at Carolina: Connected on all three attempts (42, 24, 45)...set a franchise record for most consecutive field goals made in team history (23).

9/28 vs. Tampa Bay: Surpassed K Norm Johnson (137) for the fourth-most PATs made in team history...made his first field goal of the game to extend his franchise record of 24 straight field goals made before missing his second attempt.

10/12 at Cleveland: Moved into fourth place on the team's all-time field goals made chart.

10/26 vs. Indianapolis: Totaled a career-best seven extra points made.

11/9 vs. N.Y. Jets: Connected on a career-long 53-yard field goal.

11/17 at Tennessee: Recorded his 200th career made field goal.

SHAUN SUISHAM

11/30 vs. New Orleans: Totaled 10 points to give him 509 for his Steelers' career...became just the fourth kicker in team history to reach 500 points.

12/7 at Cincinnati: Recorded 100 points on the season for the sixth time in his career and for the fourth straight season.

AFC Wild Card Game 1/3 vs. Baltimore: Converted three first-half field goals (45, 22 and 47) to match his singlegame playoff high with three made field goals (2011 Wild Card Game at Denver)...became the first Steeler to record three made field goals in the first half of a postseason game since Johnson (1/6/96 vs. Buffalo).

2013

(16-0) (PIT): Saw action in all 16 games... made a single-season career-high 30 field

goals, which tied for the third-most field goals made in a single season in franchise history...set the Steelers' single-season field goal percentage record (min. 15 attempts)...recorded seven special teams tackles (two, 11/3 at New England, 12/22 at Green Bay, and one, 10/13 at N.Y. Jets, 11/17 vs. Detroit and 12/8 vs. Miami).

9/29 vs. Minnesota (London): Kicked in his 100th career game.

10/13 at N.Y. Jets: Connected on all four attempts [46, 33, 48, 32).

10/20 vs. Baltimore: Named AFC Special Teams Player of the Week...connected on a 42-yard field goal with no time remaining in the fourth quarter to give the Steelers a 19-16 win...marked the eighth game-winning field goal of his career and sixth as a Steeler.

10/27 at Oakland: Made the first field goal he attempted, which marked the 16th straight field goal he made (dating back to last season), which is tied for the longest streak of his career, including the postseason.

12/8 vs. Miami: Forced his first career fumble on special teams.

(16-0) (PIT): Kicked in all 16 contests... 2012 connected on 28-of-31 FGs and all 34 PATs for a total of 118 points...recorded one special teams tackle (11/12 vs. Kansas City).

10/7 vs. Philadelphia: Named AFC Special Teams Player of the Week...marked the first time he was named Special Teams Player of the Week since Week 9 of the 2007 season while playing for the Washington Redskins...made all three attempts (20, 34, 34)...nailed a 34-yarder as time expired to give the Steelers a 16-14 victory...marked his fifth game-winning field goal and third as a Steeler.

10/21 at Cincinnati: Made all three attempts [42, 47, 42), marking the first time that he made at least three field goals of 40+ yards in the same game since 11/28/10 at Buffalo [4-4].

11/12 vs. Kansas City: Connected on a 23-yard field goal with 14:05 remaining in overtime to give the Steelers a 16-13 victory...marked the sixth game-winning field goal of his career, second of this season and fourth as a member of the Steelers...connected on all three attempts [35, 31, 23]...surpassed 600 total career points.

12/2 at Baltimore: Named AFC Special Teams Player of the Week...marked the second time this season that he won the award, a career first...connected on a 42-yard field goal as time expired to give the Steelers a 23-20 win...marked the seventh game-winning field goal of his career, his third of the season and fifth as a Steeler.

(16-0/1-0) (PIT): Played in all 16 games 2011 and the lone postseason contest...finished 23-of-31 on FGs and was a perfect 36-for-36 on PATs for a total of 105 points...added five special teams tackles (one, 9/25 at Indianapolis, 10/9 vs. Tennessee, 10/16 vs. Jacksonville, 11/6 vs. Baltimore and 11/13 at Cincinnati).

9/25 at Indianapolis: Hit a game-winning field goal from 38 yards out with four seconds left in the game, marking his fourth career game-winning field goal and second with the Steelers...marked his first gamewinning field goal in regulation.

10/9 vs. Tennessee: Was a perfect 5-for-5 on PATs.

10/23 at Arizona: Was a perfect 3-for-3 on FGs and a perfect 3-for-3 on PATs for 12 points...made field goals of 39, 41 and 42 yards...surpassed 100 career points as a Steeler.

12/19 at San Francisco: Booted a 51-yard field goal.

AFC Wild Card Game 1/8 at Denver: Was a perfect 3-for-3 on FGs and 2-for-2 on PATs for a total of 11 points.

2010

(7-0/3-0) (PIT): Signed by the Steelers on November 16...kicked in the final seven

regular-season games and all three postseason contests...was 14-of-15 on FGs and a perfect 19-for-19 on PATs for 61 points in the regular season...connected on his first 10 field goal attempts after he joined the team in November...finished the postseason with 18 points.

SHAUN SUISHAM

11/21 vs. Oakland: Was a perfect 5-of-5 on PATs in his Steelers' debut.

11/28 at Buffalo: Connected on four FGs, all from 40+ yards (41, 45, 46 and 48 yards)...connected on a gamewinning 41-yard field goal in overtime, his third career game-winning kick and his first as a Steeler.

12/5 at Baltimore: Handled the punting duties the final three quarters after P Daniel Sepulveda suffered an ACL injury...punted three times, averaging 38.3 yards per punt.

12/19 vs. N.Y. Jets: Booted a 42-yard field goal late in the first half, marking his 15th straight field goal made between 40-49 yards.

12/23 vs. Carolina: Finished a perfect 3-for-3 on PATs and was 2-for-3 on FGs...missed from 41 yards out seconds before halftime, which snapped his streak of 15 consecutive field goals made between 40-49 yards.

AFC Divisional Game 1/15 vs. Baltimore: Was a perfect 4-for-4 on PATs, and he added one field goal for a total of seven points.

AFC Championship Game 1/23 vs. N.Y. Jets: Totaled six points.

Super Bowl XLV 2/6 vs. Green Bay: Totaled five points.

(14-0/2-0) (WAS/DAL): Kicked in 14 games during the regular season...in 12 games with Washington, he was 18-for-21 on FGs, before being released...played for the Cowboys in the final two regular-season games and both postseason contests... as a Cowboy, he went 2-for-3 on FGs in the regular season and 3-for-5 on FGs in the postseason.

(16-0) (WAS): Kicked in all 16 games for the Redskins...was 26-for-36 on FGs and 25-for-25 on PATs.

[16-0/1-0] (WAS): Kicked in all 16 games and in the lone postseason contest for the Redskins...was 29-for-35 on FGs and 29-for-30 on PATs.

9/9 vs. Miami: Connected on a game-winning 39-yard field goal in overtime...marked his first career gamewinning kick.

11/4 at N.Y. Jets: Named NFL Special Teams Player of the Week...made a game-winning 46-yard field goal in overtime...marked his second career gamewinning kick.

(8-0) (DAL/WAS): Kicked in three games for the Cowboys and five for the Redskins... was 1-for-2 on FGs and 2-for-2 on PATs for the Cowboys, and he was 8-for-9 on FGs and 12-for-12 on PATs for the Redskins.

(3-0) (DAL): Kicked in three games for the Cowboys...was 3-for-4 on FGs and 8-for-8 on PATs.

COLLEGE
Played for Bowling Green from (2001-04)...left Bowling Green as the school's all-time leading scorer (361 points), while also holding

the Falcons' record with 45 career field goals and notching 31 touchbacks on kickoffs...earned second team All-MAC honors as a senior in 2004...also in 2004, was a Lou Groza Award semifinalist after setting the all-time NCAA I-A record for extra points made (226-233).

PERSONAL
Attended Wallaceburg District Secondary School (Wallaceburg, Ontario,

Canada]...was named the 1999 Conference Offensive MVP, setting school and Ontario field goal records...in 1998, helped lead his team to a league championship for the first time since 1968...son of Wendy and Rick Suisham...married to Erin, with two daughters, Sienna and Stella...Full name: Shaun Christopher Suisham.

SUI	SHAM'S 20	15 GAME-BY	/-GAME	STATISTIC	S							
SCORII	NG											
Date	Opponent	G	FG	FGA	Pct.	Lg	Blk	XP	XPA	Pct.	Blk	Pts
2015 9	SEASON					RESER	RVE/INJUR	ED LIST				
SEASO	N TOTALS	0	0	0	0.0	0	0	0	0	0.0	0	0
FIELD	GOALS											
Date	Opponent	1-19	Pct.	20-29	Pct.	30-39	Pct.	40-49	Pct.	50+	Pct.	
2015 9	SEASON					RESER	RVE/INJUR	ED LIST				
SEASO	N TOTALS	0-0	0.0	0-0	0.0	0-0	0.0	0-0	0.0	0-0	0.0	

SHAUN SUISHAM

SCORII	SHAM'S 2014 G											
SCORII Date	NG Opponent	G	FG	FGA	Pct	Lg	Blk	ХP	XPA	Pct	Blk	Pt
9/7	CLEVELAND	1	3	3	100.0	41	0	3	3	100.0	0	1
9/11	at Baltimore	1	2	2	100.0	43	0	0	0	0.0	0	-
9/21	at Carolina	1	3	3	100.0	45	0	4	4	100.0	0	1
9/28	TAMPA BAY	1	1	2	50.0	25	0	3	3	100.0	0	
10/5	at Jacksonville	1	1	1	100.0	24	0	2	2	100.0	0	
10/12	at Cleveland	1	1	1	100.0	20	0	1	1	100.0	0	
10/20	HOUSTON	1	3	3	100.0	44	0	3	3	100.0	0	1
10/26	INDIANAPOLIS	1	0	0	0.0	0	0	7	7	100.0	0	
11/2	BALTIMORE	1	0	0	0.0	0	0	5	5	100.0	0	
11/9	at N.Y. Jets	1	2	3	66.7	53	0	1	1	100.0	0	
11/17	at Tennessee	1	2	2	100.0	49	0	3	3	100.0	0	
11/30	NEW ORLEANS	1	3	4	75.0	49	0	1	1	100.0	0	1
12/7	at Cincinnati	1	2	2	100.0	44	0	4	4	100.0	0	1
12/14	at Atlanta	1	2	2	100.0	38	0	3	3	100.0	0	
12/21	KANSAS CITY	1	2	2	100.0	23	0	2	2	100.0	0	
12/28	CINCINNATI	1	2	2	100.0	29	0	3	3	100.0	0	
SEASO	N TOTALS	16	29	32	90.6	53	0	45	45	100.0	0	13
POSTS	SEASON											
1/3	BALTIMORE	1	3	3	100.0	47	0	0	0	0.0	0	
POSTSI	EASON TOTALS	1	3	3	100.0	47	0	0	0	0.0	0	
FIELD	COALC											
Date	Opponent		1-19	Pct	20-29	Pct	30-39	Pct	40-49	Pct	50+	Po
9/7	CLEVELAND		0-0	0.0	0-0	0.0	2-2	100.0	1-1	100.0	0-0	0.0
9/11	at Baltimore		0-0	0.0	1-1	100.0	0-0	0.0	1-1	100.0	0-0	0.
9/21	at Carolina		0-0	0.0	1-1	100.0	0-0	0.0	2-2	100.0	0-0	0.0
9/28	TAMPA BAY		0-0	0.0	1-1	100.0	0-0	0.0	0-0	0.0	0-1	0.
10/5	at Jacksonville		0-0	0.0	1-1	100.0	0-0	0.0	0-0	0.0	0-0	0.
10/12	at Cleveland		0-0	0.0	1-1	100.0	0-0	0.0	0-0	0.0	0-0	0.0
10/20	HOUSTON		0-0	0.0	0-0	0.0	1-1	100.0	2-2	100.0	0-0	0.0
10/26	INDIANAPOLIS		0-0	0.0	0-0	0.0	0-0	0.0	0-0	0.0	0-0	0.0
11/2	BALTIMORE		0-0	0.0	0-0	0.0	0-0	0.0	0-0	0.0	0-0	0.0
11/9	at N.Y. Jets		0-0	0.0	1-2	50.0	0-0	0.0	0-0	0.0	1-1	100.
11/17	at Tennessee		0-0	0.0	1-1	100.0	0-0	0.0	1-1	100.0	0-0	0.
11/30	NEW ORLEANS		0-0	0.0	0-0	0.0	1-1	100.0	2-2	100.0	0-1	0.0
12/7	at Cincinnati		0-0	0.0	1-1	100.0	0-0	0.0	1-1	100.0	0-0	0.0
12/14	at Atlanta		0-0	0.0	0-0	0.0	2-2	100.0	0-0	0.0	0-0	0.0
12/21	KANSAS CITY		0-0	0.0	2-2	100.0	0-0	0.0	0-0	0.0	0-0	0.0
12/28	CINCINNATI		0-0	0.0	2-2	100.0	0-0	0.0	0-0	0.0	0-0	0.0
SEASO	N TOTALS		0-0	0.0	10-11	91.0	6-6	100.0	10-10	100.0	1-3	33.3
POSTS	EASON											
1/3	BALTIMORE		0-0	0.0	1-1	100.0	0-0	0.0	2-2	100.0	0-0	0.0
	EASON TOTALS		0-0	0.0	1-1	100.0	0-0	0.0	2-2	100.0	0-0	0.0
SUI	SHAM'S 2013 G	AME-B	Y-GAME S	TATISTIC	CS							
SCORII	NG											
Date	Opponent	G	FG	FGA	Pct	Lg	Blk	ХP	XPA	Pct	Blk	Pt
9/8	TENNESSEE	1	0	0	0.0	0	0	1	1	100.0	0	
9/16	at Cincinnati	1	1	1	100.0	44	0	1	1	100.0	0	
9/22	CHICAGO	1	3	3	100.0	44	0	2	2	100.0	0	1
9/29	vs. Minnesota	1	2	2	100.0	28	0	3	3	100.0	0	
10/13	at N.Y. Jets	1	4	4	100.0	48	0	1	1	100.0	0	1
10/20		1	4	4	100.0	42	0	1	1	100.0	0	1
10/27	at Oakland	1	1	3	33.3	47	0	1	1	100.0	0	_
	at New England	1	1	1	100.0	30	0	4	4	100.0	0	
11/3												
	BUFFALO	1	3	3	100.0	37	0	2	2	100.0	0	1
11/10	BUFFALO DETROIT	1	3	3	100.0 100.0	37 34	0	4	2	100.0 100.0	0	
11/3 11/10 11/17 11/24	DETROIT											1

SHAUN SUISHAM =

SCORII												
Date	Opponent	G	FG	FGA	Pct	Lg	Blk	XP	XPA	Pct	Blk	Pt
12/8	MIAMI	1	0	0	0.0	0	0	4	4	100.0	0	
12/15 12/22	CINCINNATI at Green Bay	1	3 1	3	100.0 100.0	45 31	0	3 5	3 5	100.0 100.0	0	1
12/29	Cleveland	1	2	2	100.0	32	0	2	2	100.0	0	
	N TOTALS	16	30	32	93.8	48	0	39	39	100.0	0	129
FIELD												
rield i Date	Opponent		1-19	Pct	20-29	Pct	30-39	Pct	40-49	Pct	50+	Pc
9/8	TENNESSEE		0-0	0.0	0-0	0.0	0-0	0.0	0-0	0.0	0-0	0.0
9/16	at Cincinnati		0-0	0.0	0-0	0.0	0-0	0.0	1-1	100.0	0-0	0.0
9/22	CHICAGO		0-0	0.0	1-1	100.0	1-1	100.0	1-1	100.0	0-0	0.0
9/29	vs. Minnesota		0-0	0.0	2-2	100.0	0-0	100.0	0-0	0.0	0-0	0.0
10/13	at N.Y. Jets		0-0	0.0	0-0	0.0	2-2	100.0	2-2	100.0	0-0	0.0
10/20	BALTIMORE		0-0	0.0	1-1	100.0	2-2	100.0	1-1	100.0	0-0	0.0
10/27	at Oakland		0-0	0.0	0-0	0.0	0-2	0.0	1-1	100.0	0-0	0.0
11/3	at New England		0-0	0.0	0-0	0.0	1-1	100.0	0-0	0.0	0-0	0.0
11/10	BUFFALO		0-0	0.0	1-1	100.0	2-2	100.0	0-0	0.0	0-0	0.0
11/17	DETROIT		0-0	0.0	2-2	100.0	1-1	100.0	0-0	0.0	0-0	0.0
11/24	at Cleveland		0-0	0.0	0-0	0.0	1-1	100.0	1-1	100.0	0-0	0.0
11/28	at Baltimore MIAMI		0-0	0.0	0-0	0.0	0-0	0.0	0-0	0.0	0-0	0.0
12/8 12/15	CINCINNATI		0-0 0-0	0.0	0-0 2-2	0.0 100.0	0-0 0-0	0.0 0.0	0-0 1-1	0.0 100.0	0-0 0-0	0.0
12/13	at Green Bay		0-0	0.0	0-0	0.0	1-1	100.0	0-0	0.0	0-0	0.0
12/29	Cleveland		0-0	0.0	0-0	0.0	2-2	100.0	0-0	0.0	0-0	0.0
	N TOTALS		0-0	0.0	9-9	100.0	13-15	86.7	8-8	100.0	0-0	0.0
	SHAM'S 2012 G NG	AME-BY	Y-GAME S	TATISTIC	CS							
SCORII Date	NG Opponent	G	FG	FGA	Pct	Lg	Bik	XP	XPA	Pct	Bik	
SCORII Date 9/9	NG Opponent at Denver	G 1	FG 2	FGA 2	Pct 100.0	35	0	1	1	100.0	0	7
SCORII Date 9/9 9/16	Opponent at Denver N.Y. JETS	G 1 1	FG 2 2	FGA 2 2	Pct 100.0 100.0	35 45	0 0	1	1 3	100.0 100.0	0	7
SCORII Date 9/9 9/16 9/23	Opponent at Denver N.Y. JETS at Oakland	G 1 1	FG 2 2 1	FGA 2 2 1	Pct 100.0 100.0 100.0	35 45 33	0 0 0	1 3 4	1 3 4	100.0 100.0 100.0	0 0 0	7 9 7
SCORII Date 9/9 9/16 9/23 10/7	Opponent at Denver N.Y. JETS	G 1 1	FG 2 2	FGA 2 2	Pct 100.0 100.0	35 45	0 0	1	1 3	100.0 100.0	0	7 9 7 10
SCORII Date 9/9 9/16 9/23 10/7 10/11	NG Opponent at Denver N.Y. JETS at Oakland PHILADELPHIA	G 1 1 1	FG 2 2 1 3	FGA 2 2 1 3	Pct 100.0 100.0 100.0 100.0	35 45 33 34	0 0 0 0	1 3 4 1	1 3 4 1	100.0 100.0 100.0 100.0	0 0 0 0	7 9 7 10
SCORII Date 9/9 9/16 9/23 10/7 10/11	Opponent at Denver N.Y. JETS at Oakland PHILADELPHIA at Tennessee	G 1 1 1 1 1	FG 2 2 1 3 3 3	FGA 2 2 1 3 4	Pct 100.0 100.0 100.0 100.0 75.0	35 45 33 34 52	0 0 0 0	1 3 4 1 2	1 3 4 1 2	100.0 100.0 100.0 100.0 100.0	0 0 0 0	7 9 7 10 11
SCORII Date 9/9 9/16 9/23 10/7 10/11 10/21 10/28	Opponent at Denver NY. JETS at Oakland PHILADELPHIA at Tennessee at Cincinnati	G 1 1 1 1 1	FG 2 2 1 3 3 3 3	FGA 2 2 1 3 4 3	Pct 100.0 100.0 100.0 100.0 75.0 100.0	35 45 33 34 52 47	0 0 0 0 0	1 3 4 1 2	1 3 4 1 2	100.0 100.0 100.0 100.0 100.0 100.0	0 0 0 0 0	7 9 7 10 11 10
SCORII Date 9/9 9/16 9/23 10/7 10/11 10/21 10/28 11/4 11/12	Opponent at Denver NY. JETS at Oakland PHILADELPHIA at Tennessee at Cincinnati WASHINGTON at NY. Giants KANSAS CITY	G 1 1 1 1 1 1 1 1 1	FG 2 2 1 3 3 3 2 1 3	FGA 2 2 1 3 4 3 2 1 3	Pct 100.0 100.0 100.0 100.0 75.0 100.0 100.0 100.0	35 45 33 34 52 47 48 30 35	0 0 0 0 0 0 0	1 3 4 1 2 1 3 3	1 3 4 1 2 1 3 3	100.0 100.0 100.0 100.0 100.0 100.0 100.0 100.0 100.0	0 0 0 0 0 0 0	7 9 7 10 11 10 9 6
SCORII Date 9/9 9/16 9/23 10/7 10/11 10/21 10/28 11/4 11/12 11/18	Opponent at Denver N.Y. JETS at Oakland PHILADEL.PHIA at Tennessee at Cincinnati WASHINGTON at N.Y. Giants KANSAS CITY BALTIMORE	G 1 1 1 1 1 1 1 1 1 1	FG 2 2 1 3 3 3 2 1 3 1	FGA 2 2 1 3 4 3 2 1 3 1	Pct 100.0 100.0 100.0 100.0 75.0 100.0 100.0 100.0 100.0	35 45 33 34 52 47 48 30 35 22	0 0 0 0 0 0 0	1 3 4 1 2 1 3 3	1 3 4 1 2 1 3 3 1	100.0 100.0 100.0 100.0 100.0 100.0 100.0 100.0 100.0 100.0	0 0 0 0 0 0 0	7 9 7 10 11 10 9 6
SCORII Date 9/9 9/16 9/23 10/7 10/11 10/21 10/28 11/4 11/12 11/18 11/25	Opponent at Denver NY. JETS at Oakland PHILADELPHIA at Tennessee at Cincinnati WASHINGTON at NY. Giants KANSAS CITY BALTIMORE at Cleveland	G 1 1 1 1 1 1 1 1 1 1 1 1 1	FG 2 2 1 3 3 2 1 3 1 0	FGA 2 2 1 3 4 3 2 1 3 1 0	Pct 100.0 100.0 100.0 100.0 75.0 100.0 100.0 100.0 100.0 100.0 0.0	35 45 33 34 52 47 48 30 35 22	0 0 0 0 0 0 0	1 3 4 1 2 1 3 3 1 1	1 3 4 1 2 1 3 3 1 1	100.0 100.0 100.0 100.0 100.0 100.0 100.0 100.0 100.0 100.0 100.0	0 0 0 0 0 0 0 0	7 9 7 10 11 10 9 6 10 4
SCORII Date 9/9 9/16 9/23 10/7 10/11 10/21 10/28 11/4 11/12 11/18 11/25 12/2	Opponent at Denver N.Y. JETS at Oakland PHILADELPHIA at Tennessee at Cincinnati WASHINGTON at N.Y. Giants KANSAS CITY BALTIMORE at Cleveland at Baltimore	G 1 1 1 1 1 1 1 1 1 1 1 1 1 1 1 1 1 1 1	FG 2 2 1 3 3 3 2 1 3 1 0 3	FGA 2 2 1 3 4 3 2 1 3 1 0 3	Pct 100.0 100.0 100.0 100.0 75.0 100.0 100.0 100.0 100.0 100.0 100.0	35 45 33 34 52 47 48 30 35 22 0 46	0 0 0 0 0 0 0 0	1 3 4 1 2 1 3 3 1 1 1 2	1 3 4 1 2 1 3 3 1 1 1 2	100.0 100.0 100.0 100.0 100.0 100.0 100.0 100.0 100.0 100.0 100.0 100.0	0 0 0 0 0 0 0 0 0	77 99 77 10 111 10 99 60 10 44 22
SCORII Date 9/9 9/16 9/23 10/7 10/11 10/21 10/28 11/4 11/12 11/18 11/25 12/2	Opponent at Denver NY. JETS at Oakland PHILADELPHIA at Tennessee at Cincinnati WASHINGTON at NY. Giants KANSAS CITY BALTIMORE at Cleveland at Baltimore SAN DIEGO	G 1 1 1 1 1 1 1 1 1 1 1 1 1 1 1 1 1 1 1	FG 2 2 1 3 3 3 2 1 3 1 0 3 1	FGA 2 2 1 3 4 3 2 1 3 1 0 3 1	Pct 100.0 100.0 100.0 100.0 75.0 100.0 100.0 100.0 100.0 100.0 100.0 100.0	35 45 33 34 52 47 48 30 35 22 0 46 49	0 0 0 0 0 0 0 0	1 3 4 1 2 1 3 3 1 1 1 2 2	1 3 4 1 2 1 3 3 1 1 1 2 2	100.0 100.0 100.0 100.0 100.0 100.0 100.0 100.0 100.0 100.0 100.0 100.0 100.0	0 0 0 0 0 0 0 0 0	77 99 77 100 111 100 99 100 44 22 111
SCORII Date 9/9 9/16 9/23 10/7 10/11 10/21 11/4 11/12 11/18 11/25 12/2 12/9	Opponent at Denver At Denver NY. JETS at Oakland PHILADELPHIA at Tennessee at Cincinnati WASHINGTON at NY. Giants KANSAS CITY BALTIMORE at Cleveland at Baltimore SAN DIEGO at Dallas	G 1 1 1 1 1 1 1 1 1 1 1 1 1 1 1 1 1 1 1	FG 2 2 1 3 3 3 2 1 3 1 0 3 1 1 1	FGA 2 2 1 3 4 3 2 1 3 1 0 3 1 1	Pct 100.0 100.0 100.0 100.0 75.0 100.0 100.0 100.0 100.0 100.0 100.0 100.0 100.0	35 45 33 34 52 47 48 30 35 22 0 46 49 32	0 0 0 0 0 0 0 0 0	1 3 4 1 2 1 3 3 1 1 2 2 2 3 3 3	1 3 4 1 2 1 3 3 1 1 1 2 2 3 3 3 3 3	100.0 100.0 100.0 100.0 100.0 100.0 100.0 100.0 100.0 100.0 100.0 100.0 100.0	0 0 0 0 0 0 0 0 0 0	77 99 77 100 111 100 99 100 44 22 111 66
SCORII Date 9/9 9/16 9/23 10/7 10/11 10/21 11/4 11/12 11/18 11/25 12/2 12/9 12/16 12/23	Opponent at Denver NY. JETS at Oakland PHILADELPHIA at Tennessee at Cincinnati WASHINGTON at NY. Giants KANSAS CITY BALTIMORE at Cleveland at Baltimore SAN DIEGO	G 1 1 1 1 1 1 1 1 1 1 1 1 1 1 1 1 1 1 1	FG 2 2 1 3 3 3 2 1 3 1 0 3 1	FGA 2 2 1 3 4 3 2 1 3 1 0 3 1	Pct 100.0 100.0 100.0 100.0 75.0 100.0 100.0 100.0 100.0 100.0 100.0 100.0 100.0 100.0 33.3	35 45 33 34 52 47 48 30 35 22 0 46 49 32 40	0 0 0 0 0 0 0 0	1 3 4 1 2 1 3 3 1 1 1 2 2	1 3 4 1 2 1 3 3 1 1 1 2 2	100.0 100.0 100.0 100.0 100.0 100.0 100.0 100.0 100.0 100.0 100.0 100.0 100.0 100.0	0 0 0 0 0 0 0 0 0	7 10 11 10 9 6 10 4 2 11 6
SCORII Date 9/9 99/16 99/23 10/7 10/11 10/21 11/4 11/12 11/18 11/25 12/2 12/9 12/16 12/23 12/30	Opponent at Denver NY. JETS at Oakland PHILADELPHIA at Tennessee at Cincinnati WASHINGTON at NY. Giants KANSAS CITY BALTIMORE at Cleveland at Baltimore SAN DIEGO at Dallas Cincinnati	G 1 1 1 1 1 1 1 1 1 1 1 1 1 1 1 1 1 1 1	FG 2 2 1 3 3 3 2 1 3 1 0 3 1 1 1 1	FGA 2 2 1 3 4 3 2 1 3 1 0 3 1 1 3	Pct 100.0 100.0 100.0 100.0 75.0 100.0 100.0 100.0 100.0 100.0 100.0 100.0 100.0	35 45 33 34 52 47 48 30 35 22 0 46 49 32	0 0 0 0 0 0 0 0 0 0	1 3 4 1 2 1 3 3 3 1 1 1 2 2 3 3 3 1 1	1 3 4 1 2 1 3 3 3 1 1 2 2 2 3 3 3 1	100.0 100.0 100.0 100.0 100.0 100.0 100.0 100.0 100.0 100.0 100.0 100.0 100.0	0 0 0 0 0 0 0 0 0 0 0	Pts 7 7 7 7 7 7 10 11 11 10 10 11 11 11 10 11 11 11 11
SCORII Date 9/9 9/16 9/23 10/7 10/11 10/21 11/4 11/12 11/25 12/2 12/16 12/30 SEASO	Opponent at Denver NY, JETS at Oakland PHILADELPHIA at Tennessee at Cincinnati WASHINGTON at NY, Giants KANSAS CITY BALTIMORE at Cleveland at Baltimore SAN DIEGO at Dallas Cincinnati Cleveland	G 1 1 1 1 1 1 1 1 1 1 1 1 1 1 1 1 1 1 1	FG 2 2 1 3 3 3 2 1 1 0 3 1 1 1 1 1 1	FGA 2 2 1 3 4 3 2 1 0 3 1 1 3 1	Pct 100.0 100.0 100.0 75.0 100.0 100.0 100.0 100.0 100.0 100.0 100.0 100.0 100.0 33.3	35 45 33 34 52 47 48 30 35 22 0 46 49 32 40 41	0 0 0 0 0 0 0 0 0 0 0	1 3 4 1 2 1 3 3 3 1 1 2 2 2 3 3 3 1 1 2 2 3 3 1 1 2 3 3 3 1 1 1 2 2 3 3 3 3	1 3 4 1 2 1 3 3 1 1 2 2 2 3 3 1 1 3 3 3 1 1 2 2 3 3 3 1 1 3 3 3 3	100.0 100.0 100.0 100.0 100.0 100.0 100.0 100.0 100.0 100.0 100.0 100.0 100.0 100.0 100.0	0 0 0 0 0 0 0 0 0 0 0	7 10 11 10 9 6 10 2 11 6 6
SCORIII Date 9/9 9/16 9/23 10/7 10/11 10/21 11/22 11/18 11/25 12/2 12/9 12/16 12/23	Opponent at Denver NY, JETS at Oakland PHILADELPHIA at Tennessee at Cincinnati WASHINGTON at NY, Giants KANSAS CITY BALTIMORE at Cleveland at Baltimore SAN DIEGO at Dallas Cincinnati Cleveland	G 1 1 1 1 1 1 1 1 1 1 1 1 1 1 1 1 1 1 1	FG 2 2 1 3 3 3 2 1 1 0 3 1 1 1 1 1 1	FGA 2 2 1 3 4 3 2 1 0 3 1 1 3 1	Pct 100.0 100.0 100.0 75.0 100.0 100.0 100.0 100.0 100.0 100.0 100.0 100.0 100.0 33.3	35 45 33 34 52 47 48 30 35 52 0 46 49 32 40 41 52	0 0 0 0 0 0 0 0 0 0 0	1 3 4 1 2 1 3 3 3 1 1 2 2 3 3 3 3 1 1 2 2 3 3 3 3	1 3 4 1 2 1 3 3 1 1 2 2 2 3 3 1 1 3 3 3 1 1 2 2 3 3 3 1 1 3 3 3 3	100.0 100.0 100.0 100.0 100.0 100.0 100.0 100.0 100.0 100.0 100.0 100.0 100.0 100.0 100.0	0 0 0 0 0 0 0 0 0 0 0 0 0 0 0 0	7
SCORII Date 9/9 9/16 9/23 10/7 10/11 10/21 110/28 111/4 111/12 112/9 112/16 112/23 12/30 SEASO FIELD Date 9/9	Opponent at Denver NY. JETS at Oakland PHILADELPHIA at Tennessee at Cincinnati WASHINGTON at NY. Giants KANSAS CITY BALTIMORE at Cleveland at Baltimore SAN DIEGO at Dallas Cincinnati Cleveland N TOTALS GOALS Opponent at Denver	G 1 1 1 1 1 1 1 1 1 1 1 1 1 1 1 1 1 1 1	FG 2 2 1 1 3 3 3 2 1 1 3 1 1 1 1 28 1-19 0-0	FGA 2 2 2 1 3 3 4 4 3 2 2 1 1 0 0 3 1 1 1 3 1 Pet 0.0	Pct 100.0 100.0 100.0 100.0 75.0 100	35 45 33 34 52 47 48 30 35 22 0 46 49 32 40 41 52	0 0 0 0 0 0 0 0 0 0 0 0 0 0 0 0 0 0 0	1 3 4 1 2 1 3 3 1 1 1 2 2 2 3 3 3 3 1 1 2 2 7 1 2 7 1 3 3 3 3 3 4 1 1 2 2 2 2 3 3 3 4 4 4 4 4 4 4 4 4 4 4 4 4	1 3 4 1 2 1 3 3 3 1 1 2 2 2 3 3 3 3 1 1 1 2 2 4 4 4 4 4 4 4 4 4 4 4 4 4 4 4	100.0 100.0 100.0 100.0 100.0 100.0 100.0 100.0 100.0 100.0 100.0 100.0 100.0 100.0 100.0 100.0 100.0 100.0	0 0 0 0 0 0 0 0 0 0 0 0 0 0 0 0 0 0 0	77 99 100 111 100 99 100 44 44 44 118 Pct
SCORII Date 9/9 9/16 9/23 10/7 10/11 10/21 110/21 11/4 11/12 11/18 11/25 12/2 12/9 SEASO FIELD Date 9/9 9/16	Opponent at Denver NY. JETS at Oakland PHILADELPHIA at Tennessee at Cincinnati WASHINGTON at NY. Giants KANSAS CITY BALTIMORE at Cleveland at Baltimore SAN DIEGO at Dallas Cincinnati Cleveland N TOTALS GOALS Opponent at Denver NY. JETS	G 1 1 1 1 1 1 1 1 1 1 1 1 1 1 1 1 1 1 1	FG 2 2 1 3 3 3 2 1 3 1 0 0 3 1 1 1 1 1 28 1-19 0-0 0-0 0-0	FGA 2 2 2 1 1 3 4 4 3 2 2 1 1 0 0 3 1 1 1 3 1 Pct 0.0 0.0	Pct 100.0 100.0 100.0 100.0 75.0 100.0	35 45 33 34 52 47 48 30 35 22 0 46 49 32 40 41 52 Pct 100.0	0 0 0 0 0 0 0 0 0 0 0 0 0 0 0 0 0 0 0	1 3 4 1 2 1 3 3 1 1 1 2 2 2 3 3 3 3 1 1 3 3 3 3	1 3 4 1 2 1 3 3 1 1 1 2 2 2 3 3 3 1 1 3 3 3 3	100.0 100.0	0 0 0 0 0 0 0 0 0 0 0 0 0 0 0 0 0 0 0	100 0.0.0
SCORII Date 9/9 9/16 9/23 10/7 10/11 10/21 110/21 11/4 11/12 11/25 12/2 12/9 12/16 SEASO Date 9/9 9/16 9/23	Opponent at Denver NY. JETS at Oakland PHILADELPHIA at Tennessee at Cincinnati WASHINGTON at NY. Giants KANSAS CITY BALTIMORE at Cleveland at Baltimore SAN DIEGO at Dallas Cincinnati Cleveland N TOTALS GOALS Opponent at Denver NY. JETS at Oakland	G 1 1 1 1 1 1 1 1 1 1 1 1 1 1 1 1 1 1 1	FG 2 2 1 3 3 3 2 1 1 0 3 1 1 1 1 28 1-19 0-0 0-0 0-0 0-0	FGA 2 2 1 3 4 3 2 1 0 3 1 1 1 3 1 Pet 0.0 0.0 0.0	Pct 100.0 100.0 100.0 100.0 75.0 100.0 100.0 100.0 100.0 100.0 100.0 100.0 100.0 100.0 33.3 100.0 90.3	35 45 33 34 52 47 48 30 35 22 0 46 49 32 40 41 52 Pct 100.0 0.0	0 0 0 0 0 0 0 0 0 0 0 0 0 0 0 0 0 0 0	1 3 4 1 2 1 3 3 1 1 2 2 2 3 3 3 1 1 3 3 3 3 4 1 1 2 2 2 3 3 3 3 3 4 1 1 3 1 3 1 1 3 1 1 1 1 1 1	1 3 4 1 2 1 3 3 3 1 1 1 2 2 2 3 3 3 1 1 3 3 3 3	100.0 100.0	0 0 0 0 0 0 0 0 0 0 0 0 0 0 0 0 0 0 0	77 10 111 10 10 10 10 10 10 10 10 10 10 10
SCORII Date 99/9 9/16 99/23 10/7 10/11 110/28 111/4 111/12 11/12 12/2 12/9 12/16 5EASO Date 99/9 99/16 99/16 10/7	Opponent at Denver NY. JETS at Oakland PHILADELPHIA at Tennessee at Cincinnati WASHINGTON at N.Y. Giants KANSAS CITY BALTIMORE at Cleveland at Baltimore SAN DIEGO at Dallas Cincinnati Cleveland N TOTALS GOALS Opponent at Denver N.Y. JETS at Oakland PHILADELPHIA	G 1 1 1 1 1 1 1 1 1 1 1 1 1 1 1 1 1 1 1	FG 2 2 1 1 3 3 3 2 1 1 3 1 1 1 1 28 1 1 1 1 28 1 1 1 1 28 1 1 1 1	FGA 2 2 2 1 3 3 4 4 3 3 2 2 1 1 3 3 1 1 1 1 3 1 1 1 3 1 1 1 1	Pct 100.0 10	35 45 33 34 52 47 48 30 35 22 0 46 49 32 40 41 52 Pct 100.0 0.0 0.0	0 0 0 0 0 0 0 0 0 0 0 0 0 0 0 0 0 0 0	1 3 4 1 2 1 3 3 1 1 2 2 2 3 3 3 1 1 3 3 3 1 1 2 2 2 3 3 3 3	1 3 4 1 2 1 3 3 1 1 2 2 2 3 3 3 1 3 3 4 4 4 4 4 4 4 4 4 4 4 4 4 4	100.0 100.0	0 0 0 0 0 0 0 0 0 0 0 0 0 0 0 0 0 0 0	77 77 77 77 77 71 10 10 10 11 11 11 11 11 11 11 11 11 11
SCORII Date 9/9 9/16 9/23 110/7 110/21 110/21 11/12 11/18 11/12 11/2 11/2 11/2 11/	Opponent at Denver NY. JETS at Oakland PHILADELPHIA at Tennessee at Cincinnati WASHINGTON at NY. Giants KANSAS CITY BALTIMORE at Cleveland at Baltimore SAN DIEGO at Dallas Cincinnati Cleveland N TOTALS GOALS Opponent at Denver NY. JETS at Oakland PHILADELPHIA at Tennessee	G 1 1 1 1 1 1 1 1 1 1 1 1 1 1 1 1 1 1 1	FG 2 2 1 1 3 3 3 2 1 1 3 1 1 1 1 28 1 1 1 28 1 1 1 28 1 1 1 2 1 2	FGA 2 2 2 1 1 3 4 4 3 2 2 1 1 3 1 1 1 3 1 1 1 3 1 1 1 1 3 1 1 1 1 3 1	Pct 100.0 10	35 45 33 34 52 47 48 30 35 22 0 46 49 32 40 41 52 Pct 100.0 0.0 0.0 100.0	0 0 0 0 0 0 0 0 0 0 0 0 0 0 0 0 0 0 0	1 3 4 1 1 2 1 3 3 3 1 1 1 2 2 3 3 3 1 1 1 0 0 0 0 100.0 0 0 0 0 0 0	1 3 4 1 2 1 3 3 3 1 1 1 2 2 2 3 3 3 1 1 3 3 3 4 4 4 4 4 4 4 4 4 4 4 4	100.0 100.0	0 0 0 0 0 0 0 0 0 0 0 0 0 0 0 0 0 0 0	77 77 77 10 11 11 10 10 11 11 11 11 11 11 11 11
SCORII Date 9/9 9/16 9/29 9/16 10/7 110/21 110/28 111/4 111/25 11/29 112/16 112/30 SEASO FIELD Date 9/9 9/16 9/23 110/7 110/21	Opponent at Denver NY. JETS at Oakland PHILADELPHIA at Tennessee at Cincinnati WASHINGTON at NY. Giants KANSAS CITY BALTIMORE at Cleveland at Baltimore SAN DIEGO at Dallas Cincinnati Cleveland N TOTALS GOALS Opponent at Denver N.Y. JETS at Oakland PHILADELPHIA at Tennessee at Cincinnati	G 1 1 1 1 1 1 1 1 1 1 1 1 1 1 1 1 1 1 1	FG 2 2 1 1 3 3 3 2 1 1 3 1 1 1 1 1 28 1-19 0-0 0-0 0-0 0-0 0-0 0-0 0-0 0-0 0-0 0-	FGA 2 2 1 3 4 4 3 3 2 1 1 0 3 1 1 1 3 1 Pet 0.0 0.0 0.0 0.0 0.0 0.0 0.0 0.0 0.0 0.	Pct 100.0 100.0 100.0 100.0 75.0 100	35 45 33 34 52 47 48 30 35 22 0 46 49 32 40 41 52 Pct 100.0 0.0 0.0 100.0	0 0 0 0 0 0 0 0 0 0 0 0 0 0 0 0 0 0 0	1 3 4 1 1 2 1 3 3 1 1 1 2 2 3 3 1 1 3 4 Pet 100.0 0.0 100.0 100.0 0.0 0.0	1 3 4 1 2 1 3 3 3 1 1 2 2 2 3 3 3 1 3 3 3 3 4 4 4 4 4 0 0 0 0 0 0 0 0 0 0 0	100.0 100.0	0 0 0 0 0 0 0 0 0 0 0 0 0 0 0 0 0 0 0	77 101 111 101 101 101 112 113 118 Pcc 0.0.0 0.0.0 0.0.0 0.0.0 0.0.0
SCORII Date 9/9 9/16 9/23 10/7 10/11 10/21 11/02 11/12 11/12 11/12 12/12 12/13 12/16 11/25 12/26 12/16 11/27 11/10	Opponent at Denver NY, JETS at Oakland PHILADELPHIA at Tennessee at Cincinnati WASHINGTON at NY, Giants KANSAS CITY BALTIMORE at Cleveland at Baltimore SAN DIEGO at Dallas Cincinnati Cleveland N TOTALS GOALS Opponent at Denver NY, JETS at Oakland PHILADELPHIA at Tennessee at Cincinnati WASHINGTON	G 1 1 1 1 1 1 1 1 1 1 1 1 1 1 1 1 1 1 1	FG 2 2 1 3 3 3 2 1 3 1 0 3 1 1 1 1 1 28 1-19 0-0 0-0 0-0 0-0 0-0 0-0 0-0 0-0 0-0 0-	FGA 2 2 1 3 4 3 2 1 0 3 1 1 0 3 1 1 7 Pet 0.0 0.0 0.0 0.0 0.0 0.0 0.0 0.0 0.0 0.	Pct 100.0 100.0 100.0 100.0 75.0 100	35 45 33 34 52 47 48 30 35 22 0 46 49 32 40 41 52 Pct 100.0 0.0 100.0 100.0	0 0 0 0 0 0 0 0 0 0 0 0 0 0 0 0 0 0 0	1 3 4 1 1 2 1 3 3 3 1 1 2 2 2 3 3 1 3 3 4 Pet 100.0 0.0 100.0 100.0 0.0 0.0 0.0 0.0	1 3 4 1 2 1 3 3 1 1 2 2 2 3 3 1 3 3 4 4 40-49 0-0 0-0 0-0 0-0 0-0 0-0 0-0 0-0 0-0 0-	100.0 100.0	0 0 0 0 0 0 0 0 0 0 0 0 0 0 0 0 0 0 0	77 \$ \$ \$ 77 100 111 100 \$ \$ 6 6 6 6 6 6 6 6 6 6 6 6 6 6 6 6 6 6
SCORII Date 9/9 9/16 9/23 10/7 10/11 10/21 11/02 11/4 11/12 11/18 11/25 12/2 12/16 12/23 12/30 SEASO	Opponent at Denver NY. JETS at Oakland PHILADELPHIA at Tennessee at Cincinnati WASHINGTON at NY. Giants KANSAS CITY BALTIMORE at Cleveland at Baltimore SAN DIEGO at Dallas Cincinnati Cleveland N TOTALS GOALS Opponent at Denver N.Y. JETS at Oakland PHILADELPHIA at Tennessee at Cincinnati	G 1 1 1 1 1 1 1 1 1 1 1 1 1 1 1 1 1 1 1	FG 2 2 1 1 3 3 3 2 1 1 3 1 1 1 1 1 28 1-19 0-0 0-0 0-0 0-0 0-0 0-0 0-0 0-0 0-0 0-	FGA 2 2 1 3 4 4 3 3 2 1 1 0 3 1 1 1 3 1 Pet 0.0 0.0 0.0 0.0 0.0 0.0 0.0 0.0 0.0 0.	Pct 100.0 100.0 100.0 100.0 75.0 100	35 45 33 34 52 47 48 30 35 22 0 46 49 32 40 41 52 Pct 100.0 0.0 0.0 100.0	0 0 0 0 0 0 0 0 0 0 0 0 0 0 0 0 0 0 0	1 3 4 1 1 2 1 3 3 1 1 1 2 2 3 3 1 1 3 4 Pet 100.0 0.0 100.0 100.0 0.0 0.0	1 3 4 1 2 1 3 3 3 1 1 2 2 2 3 3 3 1 3 3 3 3 4 4 4 4 4 0 0 0 0 0 0 0 0 0 0 0	100.0 100.0	0 0 0 0 0 0 0 0 0 0 0 0 0 0 0 0 0 0 0	77 5 5 7 7 7 7 10 10 11 11 10 10 10 10 10 10 10 10 10

SHAUN SUISHAM

SUL	SHAM'S 2012 G/	ME-B	Y-GAME	STATISTI	CS (Continu	ied)						
FIELD	GOALS											
Date	Opponent		1-19	Pct	20-29	Pct	30-39	Pct	40-49	Pct	50+	Po
11/25	at Cleveland		0-0	0.0	0-0	0.0	0-0	0.0	0-0	0.0	0-0	0.
12/2	at Baltimore		0-0	0.0	0-0	0.0	0-0	0.0	3-3	100.0	0-0	0.
12/9	SAN DIEGO		0-0	0.0	0-0	0.0	0-0	0.0	1-1	100.0	0-0	0.
12/16	at Dallas		0-0	0.0	0-0	0.0	1-1	100.0	0-0	0.0	0-0	0.
12/23	Cincinnati		0-0	0.0	0-1	0.0	0-0	0.0	1-1	100.0	0-1	0.
12/30	Cleveland		0-0	0.0	0-0	0.0	0-0	0.0	1-1	100.0	0-0	0.
SEASO	N TOTALS		0-0	0.0	7-8	87.5	8-8	100.0	12-12	100.0	1-3	33.
SUI	SHAM'S 2011 GA	ME-BY	/-GAME	STATISTIC	S							
SCORII	NG											
Date	Opponent	G	FG	FGA	Pct	Lg	Blk	XP	XPA	Pct	Blk	Pt
9/11	at Baltimore	1	0	0	0.0	0	0	1	1	100.0	0	
9/18	SEATTLE	1	1	2	0.0	20	0	3	3	100.0	0	
9/25	at Indianapolis	1	3	4	75.0	48	0	2	2	100.0	0	1
10/2	at Houston	1	1	2	50.0	26	1	1	1	100.0	0	
10/9	TENNESSEE	1	1	1	100.0	19	0	5	5	100.0	0	
10/16	JACKSONVILLE	1	1	2	50.0	21	0	2	2	100.0	0	
10/23	at Arizona	1	3	3	100.0	42	0	3	3	100.0	0	1
10/30	NEW ENGLAND	1	3	4	75.0	33	0	2	2	100.0	0	1
11/6	BALTIMORE	1	2	2	100.0	36	0	2	2	100.0	0	
11/13	at Cincinnati	1	1	1	100.0	39	0	3	3	100.0	0	
11/27	at Kansas City	1	2	2	100.0	49	0	1	1	100.0	0	
12/4	CINCINNATI	1	0	1	0.0	0	0	5	5	100.0	0	
12/8	CLEVELAND	1	0	0	0.0	0	0	2	2	100.0	0	
12/19	at San Francisco	1	1	2	50.0	51	0	0	0	0.0	0	
12/24	ST. LOUIS	1	2	2	100.0	49	0	3	3	100.0	0	
1/1	at Cleveland	1	2	3	66.7	29	0	1	1	100.0	0	
SEASO	N TOTALS	16	23	31	74.2	51	1	36	36	100.0	0	10
POSTS	EASON											
1/8	at Denver	1	3	3	100.0	45	0	2	2	100.0	0	1
POSTSI	EASON TOTALS	1	3	3	100.0	45	0	2	2	100.0	0	1
FIELD	GOALS											
Date	Opponent		1-19	Pct	20-29	Pct	30-39	Pct	40-49	Pct	50+	Po
9/11	at Baltimore		0-0	0.0	0-0	0.0	0-0	0.0	0-0	0.0	0-0	0.
9/18	SEATTLE		0-0	0.0	1-1	100.0	0-0	0.0	0-1	0.0	0-0	0.
9/25	at Indianapolis		0-0	0.0	0-0	0.0	1-2	50.0	2-2	100.0	0-0	0.
10/2	at Houston		0-0	0.0	1-1	100.0	0-1	0.0	0-0	0.0	0-0	0
10/9	TENNESSEE		1-1	100.0	0-0	0.0	0-0	0.0	0-0	0.0	0-0	0.
10/16	JACKSONVILLE		0-0	0.0	1-1	100.0	0-0	0.0	0-1	0.0	0-0	0.
10/23	at Arizona		0-0	0.0	0-0	0.0	1-1	100.0	2-2	100.0	0-0	0.
10/30	NEW ENGLAND		0-0	0.0	2-2	100.0	1-1	100.0	0-1	0.0	0-0	0.
11/6	BALTIMORE		0-0	0.0	0-0	0.0	2-2	100.0	0-0	0.0	0-0	0.
11/13	at Cincinnati		0-0	0.0	0-0	0.0	1-1	100.0	0-0	0.0	0-0	0.
11/27	at Kansas City		0-0	0.0	1-1	100.0	0-0	0.0	1-1	100.0	0-0	0.
12/4	CINCINNATI		0-0	0.0	0-0	0.0	0-0	0.0	0-0	0.0	0-1	0.
12/8	CLEVELAND		0-0	0.0	0-0	0.0	0-0	0.0	0-0	0.0	0-0	0.
12/19	at San Francisco		0-0	0.0	0-0	0.0	0-0	0.0	0-1	0.0	1-1	100.
12/24	ST. LOUIS		0-0	0.0	1-1	100.0	0-0	0.0	1-1	100.0	0-0	0.
12/24	at Cleveland		1-1	100.0	1-1	100.0	0-0	0.0	0-1	0.0	0-0	0.
1/1			2-2	0.0	8-8	100.0	6-8	75.0	6-11	54.5	1-2	50.
1/1	N TOTALS		2-2	0.0	0.0	100.0				00		
	N TOTALS Eason			0.0								
1/1 Seaso			0-0	0.0	0-0	0.0	2-2	100.0	1-1	100.0	0-0	0.

SHAUN SUISHAM -

	NG											
)ate	Opponent	G	FG	FGA	Pct	Lg	Blk	XP	XPA	Pct	Blk	P
1/21	OAKLAND	1	0	0	0.0	0	0	5	5	100.0	0	
1/28		1	4	4	100.0	48	0	1	1	100.0	0	
2/5	at Baltimore	1	2	2	100.0	45	0	1	1	100.0	0	
2/12		1	3	3	100.0	41	0	2	2	100.0	0	
2/19		1	1	1	100.0	42	0	2	2	100.0	0	
2/23		1	2	3	66.7	29	0	3	3	100.0	0	
/2	at Cleveland	1	2	2	100.0	41	0	5	5	100.0	0	
EASO	IN TOTALS	7	14	15	93.3	48	0	19	19	100.0	0	
	SEASON											
/15	BALTIMORE	1	1	2	50.0	35	0	4	4	100.0	0	
/23	N.Y. JETS	1	1	1	100.0	20	0	3	3	100.0	0	
/6	vs. Green Bay	1	1	2	50.0	33	0	2	2	100.0	0	
DSTS	EASON TOTALS	3	3	5	60.0	35	0	9	9	100.0	0	
ELD	GOALS											
ate	Opponent		1-19	Pct	20-29	Pct	30-39	Pct	40-49	Pct	50+	- 1
1/21			0-0	0.0	0-0	0.0	0-0	0.0	0-0	0.0	0-0	- 1
1/28			0-0	0.0	0-0	0.0	0-0	0.0	4-4	100.0	0-0	-
2/5	at Baltimore		1-1	100.0	0-0	0.0	0-0	0.0	1-1	100.0	0-0	-
2/12			0-0	0.0	1-1	100.0	1-1	100.0	1-1	100.0	0-0	-
2/19			0-0	0.0	0-0	0.0	0-0	0.0	1-1	100.0	0-0	-
2/23			0-0	0.0	2-2	100.0	0-0	0.0	0-1	0.0	0-0	
2	at Cleveland		0-0	0.0	1-1	100.0	0-0	0.0	1-1	100.0	0-0	
:ASU	IN TOTALS		1-1	100.0	4-4	100.0	1-1	100.0	8-9	88.9	0-0	- 1
	SEASON											
15	BALTIMORE		0-0	0.0	0-0	0.0	1-1	100.0	0-1	0.0	0-0	-
/23	N.Y. JETS		0-0	0.0	1-1	100.0	0-0	0.0	0-0	0.0	0-0	
/6	vs. Green Bay		0-0	0.0	0-0	0.0	1-1	100.0	0-0	0.0	0-1	-
7212	EASON TOTALS		0-0	0.0	1-1	100.0	2-2	100.0	0-1	0.0	0-1	(
SUI	SHAM'S 2009 0	GAME-E	BY-GAME	STATISTI	CS							
Vith	Washington from 9					7 – Postse	ason)					
Vith CORI	Washington from 9 NG	/13 – :	12/6, wit	h Dallas	from 12/2			ΥP	YPA	Pet	Rik	
Vith CORI ate	Washington from 9 NG Opponent	/13 – : G	12/6, wit	h Dallas FGA	from 12/2 Pct	Lg	Blk	XP	XPA 2	Pct	Bik O	
Vith CORI ate '13	Washington from 9 NG Opponent at N.Y. Giants	/13 – : G 1	12/6, wit FG 1	h Dallas FGA 1	from 12/2 Pct 100.0	Lg 27	Bik 0	2	2	100.0	0	
Vith CORI ate /13 /20	Washington from 9 NG Opponent at N.Y. Giants ST. LOUIS	/13 – : G	12/6, wit FG 1 3	FGA 1	Pct 100.0 100.0	Lg 27 28	Blk		2 0	100.0 0.0	0	
Vith (CORI ate (13) (20) (27)	Washington from 9 NG Opponent at N.Y. Giants	G 1 1	12/6, wit FG 1	h Dallas FGA 1	from 12/2 Pct 100.0	Lg 27	Bik 0 0	2 0	2	100.0	0	
Vith (CORI cate (13) (20) (27) (27)	Washington from 9 NG Opponent at N.Y. Giants ST. LOUIS at Detroit TAMPA BAY	G 1 1 1	FG 1 3	FGA 1 3 0	Pct 100.0 100.0 0.0	Lg 27 28 0	Bik 0 0	2 0 2	2 0 2	100.0 0.0 100.0	0 0 0	
Vith (CORI ate (13 (20 (27 (27 (27 (27)	Washington from 9 NG Opponent at N.Y. Giants ST. LOUIS at Detroit TAMPA BAY at Carolina	G 1 1 1	12/6, with FG 1 3 0 1	FGA 1 3 0	Pct 100.0 100.0 0.0 0.0	Lg 27 28 0 42	Bik 0 0 0 0 0	2 0 2 1	2 0 2 2	100.0 0.0 100.0 50.0	0 0 0 1	
Vith (CORI ate (13) (20) (27) (27) (27) (27) (27) (27) (27) (3) (4) (4) (4) (4) (4) (4) (4) (4) (4) (4	Washington from 9 NG Opponent at N.Y. Giants ST. LOUIS at Detroit TAMPA BAY at Carolina KANSAS CITY	G 1 1 1 1	FG 1 3 0 1	FGA 1 3 0 1	Pct 100.0 100.0 0.0 100.0 100.0	Lg 27 28 0 42 38	Bik 0 0 0 0	2 0 2 1 2	2 0 2 2 2	100.0 0.0 100.0 50.0 100.0	0 0 0 1	
Vith (CORI) ate (13) (20) (27) (27) (27) (27) (2) (11) (2) (18) (2) (2) (2) (3) (4) (6) (18) (7) (7) (8) (8) (8) (9) (9) (9) (9) (9) (9) (9) (9) (9) (9	Washington from 9 NG Opponent at N.Y. Giants ST. LOUIS at Detroit TAMPA BAY at Carolina KANSAS CITY	G 1 1 1 1 1	FG 1 3 0 1 1 2	FGA 1 3 0 1 1 2	Pct 100.0 100.0 0.0 100.0 100.0 100.0	Lg 27 28 0 42 38 40	Bik 0 0 0 0 0	2 0 2 1 2	2 0 2 2 2 0	100.0 0.0 100.0 50.0 100.0 0.0	0 0 0 1 0	
Vith (CORI) ate (13) (20) (27) (27) (27) (2) (11) (2) (1) (1) (1) (1) (1) (1) (1) (1) (1) (1	Washington from 9 NG Opponent at N.Y. Giants ST. LOUIS at Detroit TAMPA BAY at Carolina KANSAS CITY PHILADELPHIA at Atlanta	G 1 1 1 1 1 1	FG 1 3 0 1 1 1 2 1 1	FGA 1 3 0 1 1 2 1	Pct 100.0 100.0 0.0 100.0 100.0 100.0 100.0	Lg 27 28 0 42 38 40 47	Blk 0 0 0 0 0 0 0 0 0 0 0 0 0 0 0 0 0 0 0	2 0 2 1 2 0	2 0 2 2 2 0 2	100.0 0.0 100.0 50.0 100.0 0.0	0 0 0 1 0 0	
Vith (CORI) ate (13 / 20 / 27 / 20 / 11 / 12 / 13 / 20 / 14 / 20 / 14 / 20 / 14 / 20 / 14 / 20 / 14 / 20 / 14 / 20 / 14 / 20 / 26 / 20 / 26 / 20 / 26 / 20 / 26 / 20 / 26 / 20 / 20	Washington from 9 NG Opponent at N.Y. Giants ST. LOUIS at Detroit TAMPA BAY at Carolina KANSAS CITY PHILADELPHIA at Atlanta DENVER	G 1 1 1 1 1 1 1	FG 1 3 0 1 1 2 1 1 1 1 2 1 1 1	FGA 1 3 0 1 1 2 1	Pct 100.0 100.0 0.0 100.0 100.0 100.0 100.0 100.0 100.0 100.0 100.0 100.0 100.0	Lg 27 28 0 42 38 40 47 48	Blk 0 0 0 0 0 0 0 0 0 0 0 0 0 0 0 0 0 0 0	2 0 2 1 2 0 2	2 0 2 2 2 2 0 2 2	100.0 0.0 100.0 50.0 100.0 0.0 100.0 100.0	0 0 0 1 0 0 0 0	
Vith (13 / 20 / 27 / 27 / 27 / 27 / 27 / 27 / 27	Washington from 9 NG Opponent at NY. Giants ST. LOUIS at Detroit TAMPA BAY at Carolina KANSAS CITY PHILADELPHIA at Atlanta DENVER at Dallas	G 1 1 1 1 1 1 1 1	FG 1 3 0 1 1 2 1 1 2 2 1 1	FGA 1 3 0 1 1 2 1 1 2 1 1 2	Pct 100.0 100.0 0.0 100.0 100.0 100.0 100.0 100.0 100.0 100.0 100.0 100.0 100.0 100.0 100.0 100.0 100.0	Lg 27 28 0 42 38 40 47 48 35	Bik 0 0 0 0 0 0 0 0	2 0 2 1 2 0 2 2 2 3 0 3	2 0 2 2 2 0 2 2 3	100.0 0.0 100.0 50.0 100.0 0.0 100.0 100.0 100.0	0 0 0 1 0 0 0	
Vith (CORI) ate (13 / 20 / 27 / 20 / 4 / 20 / 14 / 20 / 14 / 20 / 14 / 20 / 14 / 20 / 14 / 20 / 20 / 20 / 20 / 20 / 20 / 20 / 2	Washington from 9 NG Opponent at N.Y. Giants ST. LOUIS at Detroit TAMPA BAY at Carolina KANSAS CITY PHILADELPHIA at Atlanta DENVER at DHIAGBELA at Philadelphia NEW ORLEANS	G 1 1 1 1 1 1 1 1 1 1 1 1 1 1 1 1 1 1 1	FG 1 3 0 1 1 2 1 1 2 2 1 3	FGA 1 3 0 1 1 2 1 1 2 4 1 1 4	Pct 100.0 100.0 0.0 100.0 100.0 100.0 100.0 100.0 100.0 100.0 100.0 100.0 50.0 100.0 75.0	Lg 27 28 0 42 38 40 47 48 35 45 25 32	Bik 0 0 0 0 0 0 0 0	2 0 2 1 2 0 2 2 2 3 0 3 3	2 0 2 2 2 0 2 2 2 3 0 3 3	100.0 0.0 100.0 50.0 100.0 0.0 100.0 100.0 100.0 100.0 100.0 100.0	0 0 0 1 0 0 0 0 0	
With CORI ate /13 /20 /27 0/4 0/11 0/18 0/26 1/8 1/15 1/22 /6 2/27	Washington from 9 NG Opponent at N.Y. Giants ST. LOUIS at Detroit TAMPA BAY at Carolina KANSAS CITY PHILADELPHIA at Atlanta DENVER at Dallas at Philadelphia NEW ORLEANS at Washington	G 1 1 1 1 1 1 1 1 1 1 1 1 1 1 1 1 1 1 1	FG 1 3 0 1 1 2 1 1 2 2 1 3 1 1	FGA 1 3 0 1 1 2 1 1 2 4 1 4	Pct 100.0 100.0 0.0 100.0 100.0 100.0 100.0 100.0 100.0 100.0 100.0 100.0 75.0 100.0 75.0 100.0	Lg 27 28 0 42 38 40 47 48 35 45 25 32 23	Bik 0 0 0 0 0 0 0 0 0 0 0 0 0 0 0 0 0 0 0	2 0 2 1 2 0 2 2 2 3 0 3 3 3	2 0 2 2 2 0 2 2 3 0 3 3 3	100.0 0.0 100.0 50.0 100.0 0.0 100.0 100.0 100.0 100.0 100.0 100.0 100.0	0 0 0 1 0 0 0 0 0 0	
Vith (13 / 22 / 27 / 27 / 27 / 27 / 27 / 27 / 2	Washington from 9 NG Opponent at N.Y. Giants ST. LOUIS at Detroit TAMPA BAY at Carolina KANSAS CITY PHILADELPHIA at Atlanta DENVER at Dallas at Philadelphia NEW ORLEANS at Washington at Philadelphia	G 1 1 1 1 1 1 1 1 1 1 1 1 1 1 1 1 1 1 1	12/6, with FG	FGA 1 3 0 1 1 2 1 1 2 4 1 4 1 2	Pct 100.0 100.0 0.0 100.0 100.0 100.0 100.0 100.0 100.0 100.0 100.0 50.0 100.0 50.0 5	Lg 27 28 0 42 38 40 47 48 35 45 25 32 23 44	Blk 0 0 0 0 0 0 0 0 0 0 0 0 0 0 0 0 0 0 0	2 0 2 1 2 0 2 2 3 0 3 3 3 2 3	2 0 2 2 2 2 0 2 2 3 0 3 3 3 2 3	100.0 0.0 100.0 50.0 100.0 0.0 100.0 100.0 100.0 100.0 100.0 100.0 100.0 100.0 100.0	0 0 0 1 0 0 0 0 0 0	
Vith CORI ate (13 /20 /27) /4 (27) /11 (27) /16 (27) /16 (27) /17 (27)	Washington from 9 NG Opponent at N.Y. Giants ST. LOUIS at Detroit TAMPA BAY at Carolina KANSAS CITY PHILADELPHIA at Atlanta DENVER at Dallas at Philadelphia NEW ORLEANS at Washington	G 1 1 1 1 1 1 1 1 1 1 1 1 1 1 1 1 1 1 1	FG 1 3 0 1 1 2 1 1 2 2 1 3 1 1	FGA 1 3 0 1 1 2 1 1 2 4 1 4	Pct 100.0 100.0 0.0 100.0 100.0 100.0 100.0 100.0 100.0 100.0 100.0 100.0 75.0 100.0 75.0 100.0	Lg 27 28 0 42 38 40 47 48 35 45 25 32 23	Bik 0 0 0 0 0 0 0 0 0 0 0 0 0 0 0 0 0 0 0	2 0 2 1 2 0 2 2 2 3 0 3 3 3	2 0 2 2 2 0 2 2 3 0 3 3 3	100.0 0.0 100.0 50.0 100.0 0.0 100.0 100.0 100.0 100.0 100.0 100.0 100.0	0 0 0 1 0 0 0 0 0 0	
Vith CORI ate /13 /20 /27 /27 /27 /27 /27 /27 /27 /27 /27 /27	Washington from 9 NG Opponent at N.Y. Giants ST. LOUIS at Detroit TAMPA BAY at Carolina KANSAS CITY PHILADELPHIA at Atlanta DENVER at Dallas at Philadelphia NEW ORLEANS at Washington at Philadelphia	G 1 1 1 1 1 1 1 1 1 1 1 1 1 1 1 1 1 1 1	12/6, with FG	FGA 1 3 0 1 1 2 1 1 2 4 1 4 1 2	Pct 100.0 100.0 0.0 100.0 100.0 100.0 100.0 100.0 100.0 100.0 100.0 50.0 100.0 50.0 5	Lg 27 28 0 42 38 40 47 48 35 45 25 32 23 44	Blk 0 0 0 0 0 0 0 0 0 0 0 0 0 0 0 0 0 0 0	2 0 2 1 2 0 2 2 3 0 3 3 3 2 3	2 0 2 2 2 2 0 2 2 3 0 3 3 3 2 3	100.0 0.0 100.0 50.0 100.0 0.0 100.0 100.0 100.0 100.0 100.0 100.0 100.0 100.0 100.0	0 0 0 1 0 0 0 0 0 0	
Vith (CORI) ate (13 (20 (27 CO) (14 CO) (15 CO) (16 CO	Washington from 9 NG Opponent at N.Y. Giants ST. LOUIS at Detroit TAMPA BAY at Carolina KANSAS CITY PHILADELPHIA at Atlanta DENVER at Dellas at Philadelphia NEW ORLEANS at Washington at Philadelphia	G 1 1 1 1 1 1 1 1 1 1 1 1 1 1 1 1 1 1 1	12/6, with FG	FGA 1 3 0 1 1 2 1 1 2 4 1 4 1 2	Pct 100.0 100.0 0.0 100.0 100.0 100.0 100.0 100.0 100.0 100.0 100.0 50.0 100.0 50.0 5	Lg 27 28 0 42 38 40 47 48 35 45 25 32 23 44	Blk 0 0 0 0 0 0 0 0 0 0 0 0 0 0 0 0 0 0 0	2 0 2 1 2 0 2 2 3 0 3 3 3 2 3	2 0 2 2 2 2 0 2 2 3 0 3 3 3 2 3	100.0 0.0 100.0 50.0 100.0 0.0 100.0 100.0 100.0 100.0 100.0 100.0 100.0 100.0 100.0	0 0 0 1 0 0 0 0 0 0	
Vith (CORI) ate (13 (27) (27	Washington from 9 NG Opponent at N.Y. Giants ST. LOUIS at Detroit TAMPA BAY at Carolina KANSAS CITY PHILADELPHIA at Atlanta DENVER at Dallas at Philadelphia NEW ORLEANS at Washington at Philadelphia IN TOTALS	G 1 1 1 1 1 1 1 1 1 1 1 1 1 1 1 1 1 1 1	12/6, with FG	FGA 1 3 0 1 1 2 1 1 2 4 1 4 1 2 24	From 12/2 Pct 100.0 100.0 100.0 100.0 100.0 100.0 100.0 100.0 100.0 100.0 50.0 100.0 75.0 100.0 50.0 83.3	Lg 27 28 0 42 38 40 47 48 35 45 25 32 23 44 48	Blk	2 0 2 1 2 0 2 2 2 3 0 3 3 3 2 3 2 5 2 5 2 5 2 5 3 6 7 8 7 8 7 8 7 8 7 8 7 8 7 8 7 8 7 8 7	2 0 2 2 2 0 2 2 2 3 0 3 3 3 2 3 2	100.0 0.0 100.0 50.0 100.0 100.0 100.0 100.0 100.0 100.0 100.0 100.0 100.0 100.0 100.0 100.0	0 0 0 1 0 0 0 0 0 0 0 0 0	
Vith (CORI) ate (13 (20 (27 (27 (27 (27 (27 (27 (27 (27 (27 (27	Washington from 9 NG Opponent at N.Y. Giants ST. LOUIS at Detroit TAMPA BAY at Carolina KANSAS CITY PHILADELPHIA at Atlanta DENVER at Dallas at Philadelphia NEW ORLEANS at Washington at Philadelphia IN TOTALS SEASON PHILDADELPHIA	6 1 1 1 1 1 1 1 1 1 1 1 1 1 1 1 1 1 1 1	12/6, with FG	FGA 1 3 0 1 1 1 2 1 1 1 2 4 1 1 2 2 4 1 2 2 2 4 1 2 2 2 4	Pct 100.0 100.0 100.0 100.0 100.0 100.0 100.0 100.0 100.0 100.0 100.0 50.0 100.0 75.0 83.3	Lg 27 28 0 42 38 40 47 48 35 45 25 22 23 44 48	Blk	2 0 2 1 1 2 0 2 2 3 0 3 3 3 2 2 3 2	2 0 2 2 2 2 0 2 2 3 0 3 3 3 2 2 3	100.0 0.0 100.0 50.0 100.0 100.0 100.0 100.0 100.0 100.0 100.0 100.0 100.0 100.0	0 0 0 1 0 0 0 0 0 0 0 0 0	
Vith (CORI ate (13 / 22 / 27 / 27 / 27 / 27 / 27 / 27 / 2	Washington from 9 NG Opponent at N.Y. Giants ST. LOUIS at Detroit TAMPA BAY at Carolina KANSAS CITY PHILADELPHIA at Atlanta DENVER at Dallas at Philadelphia NEW ORLEANS at Washington at Philadelphia N TOTALS SEASON PHILDADELPHIA at Minnesota	6 1 1 1 1 1 1 1 1 1 1 1 1 1 1 1 1 1 1 1	12/6, with FG	FGA 1 3 0 1 1 2 1 1 1 2 4 1 1 4 1 1 2 2 4 4 1 2 2 4 3	From 12/2 Pct 100.0 100.0 0.0 100.0 100.0 100.0 100.0 100.0 100.0 100.0 50.0 75.0 100.0 83.3	Lg 27 28 0 42 38 40 47 48 35 45 25 32 23 44 48 33	Bik 0 0 0 0 0 0 0 0 0 0 0 0 0 0 0 0 0 0 0	2 0 2 1 1 2 0 2 2 2 3 3 0 3 3 2 3 2 5 4 4 0 4 4 0 4 4 4 4 4 4 4 4 4 4 4 4 4	2 0 2 2 2 0 2 2 3 3 3 3 2 3 2 4 0	100.0 0.0 100.0 50.0 100.0 100.0 100.0 100.0 100.0 100.0 100.0 100.0 100.0 100.0 100.0 100.0 100.0	0 0 0 1 0 0 0 0 0 0 0 0 0 0 0 0 0	
With CORI ate //13 //20 //27 0/4 0/11 0/18 0/26 11/8 11/15 11/29 2/6 2/27 //3 EASO 0STS //9 //17 0STS	Washington from 9 NG Opponent at N.Y. Giants ST. LOUIS at Detroit TAMPA BAY at Carolina KANSAS CITY PHILADELPHIA at Atlanta DENVER at Dallas at Philadelphia NEW ORLEANS at Washington at Washington N TOTALS SEASON PHILDADELPHIA at Minnesota EASON TOTALS GOALS	6 1 1 1 1 1 1 1 1 1 1 1 1 1 1 1 1 1 1 1	FG 1 3 0 1 1 2 2 2 1 3 3 3 3	FGA 1 3 0 1 1 1 2 1 1 1 2 2 4 1 1 2 2 4 1 2 2 3 5	From 12/2 Pct 100.0 100.0 100.0 100.0 100.0 100.0 100.0 100.0 100.0 100.0 50.0 100.0 75.0 100.0 83.3 100.0 33.3 60.0	Lg 27 28 0 42 38 40 47 48 35 45 25 32 23 44 48 33 48	Bik 0 0 0 0 0 0 0 0 0 0 0 0 0 0 0 0 0 0 0	2 0 2 1 1 2 0 2 2 2 3 3 0 3 3 2 3 2 5 4 0 4 4 0 4 4 4 0 4 4 4 0 4 4 4 4 4 4	2 0 2 2 2 2 0 2 2 3 3 3 3 2 6	100.0 0.0 100.0 50.0 100.0 100.0 100.0 100.0 100.0 100.0 100.0 100.0 100.0 100.0 100.0 100.0 100.0 100.0	0 0 0 0 1 0 0 0 0 0 0 0 0 0 0 0 0 0 0 0	
With 1 CORI ate //13 //20 //27 //27 //27 //27 //27 //27 //27	Washington from 9 NG Opponent at N.Y. Giants ST. LOUIS at Detroit TAMPA BAY at Carolina KANSAS CITY PHILADELPHIA at Atlanta DENVER at Dallas at Philadelphia NEW ORLEANS at Washington at Philadelphia N TOTALS SEASON PHILDADELPHIA at Minnesota	6 1 1 1 1 1 1 1 1 1 1 1 1 1 1 1 1 1 1 1	12/6, with FG	FGA 1 3 0 1 1 2 1 1 1 2 4 1 1 4 1 1 2 2 4 4 1 2 2 4 3	From 12/2 Pct 100.0 100.0 0.0 100.0 100.0 100.0 100.0 100.0 100.0 100.0 50.0 75.0 100.0 83.3	Lg 27 28 0 42 38 40 47 48 35 45 25 32 23 44 48 33	Bik 0 0 0 0 0 0 0 0 0 0 0 0 0 0 0 0 0 0 0	2 0 2 1 1 2 0 2 2 2 3 3 0 3 3 2 3 2 5 4 4 0 4 4 0 4 4 4 4 4 4 4 4 4 4 4 4 4	2 0 2 2 2 0 2 2 3 3 3 3 2 3 2 4 0	100.0 0.0 100.0 50.0 100.0 100.0 100.0 100.0 100.0 100.0 100.0 100.0 100.0 100.0 100.0 100.0 100.0	0 0 0 1 0 0 0 0 0 0 0 0 0 0 0 0 0	

— SHAUN SUISHAM

(With V	Vashington from 9	/13 _ 1	2/6. with	n Dallae	from 12/2	7 – Postse	ason)					
FIELD (15 – 1	.2/0, WIG	i Dallas	110111 12/2	1 03(30	43011)					
Date	Opponent		1-19	Pct	20-29	Pct	30-39	Pct	40-49	Pct	50+	Pc
9/27	at Detroit		0-0	0.0	0-0	0.0	0-0	0.0	0-0	0.0	0-0	0.0
10/4	TAMPA BAY		0-0	0.0	0-0	0.0	0-0	0.0	1-1	100.0	0-0	0.
10/11	at Carolina		0-0	0.0	0-0	0.0	1-1	100.0	0-0	0.0	0-0	0.0
10/18	KANSAS CITY		0-0	0.0	1-1	100.0	0-0	0.0	1-1	100.0	0-0	0.0
10/26	PHILADELPHIA		0-0	0.0	0-0	0.0	0-0	0.0	1-1	100.0	0-0	0.0
11/8	at Atlanta		0-0	0.0	0-0	0.0	0-0	0.0	1-1	100.0	0-0	0.0
11/15			0-0	0.0	0-0	0.0	2-2	100.0	0-0	0.0	0-0	0.0
11/22	at Dallas		0-0	0.0	0-0	0.0	1-2	50.0	1-1	100.0	0-1	0.0
11/29	at Philadelphia		0-0	0.0	1-1	100.0	0-0	0.0	0-0	0.0	0-0	0.0
12/6	NEW ORLEANS		0-0	0.0	2-3	66.7	1-1	100.0	0-0	0.0	0-0	0.0
12/27	at Washington		0-0	0.0	1-1	100.0	0-0	0.0	0-0	0.0	0-0	0.0
1/3	at Philadelphia		0-0	0.0	0-0	0.0	0-1	0.0	1-1	100.0	0-0	0.0
SEASUI	N TOTALS		0-0	0.0	9-10	90.0	5-7	71.4	6-6	100.0	0-1	0.0
POSTS	EASON											
1/9	PHILDADELPHIA		0-0	0.0	1-1	100.0	0-0	0.0	1-1	100.0	0-0	0.0
1/17	at Minnesota		0-0	0.0	0-0	0.0	1-1	100.0	0-2	0.0	0-0	0.0
POSTSE	EASON TOTALS		0-0	0.0	1-1	100.0	1-1	100.0	1-3	33.3	0-0	0.0
CUT	CUANC		v 01115									
	SHAM'S 2008 G	AMF-R	Y-GAME S	STATIST	US							
SCORIN	NG											
Date	Opponent	G	FG	FGA	Pct	Lg	Blk	XP	XPA	Pct	Blk	Pt
9/4	at N.Y. Giants	1	0	0	0.0	0	0	1	1	100.0	0	
9/14	NEW ORLEANS	1	3	5	60.0	36	0	2	2	100.0	0	1
9/21	ARIZONA	1	1	2	50.0	48	1	3	3	100.0	0	
9/28	at Dallas	1	4	4	100.0	33	0	2	2	100.0	0	14
10/5	at Philadelphia	1	3	3	100.0	50	0	2	2	100.0	0	1:
10/12	ST. LOUIS	1	1	1	100.0	38	0	2	2	100.0	0	
10/19	CLEVELAND	1	0	1	0.0	0	0	2	2	100.0	0	
10/26	at Detroit	1	4	5	80.0	47	0	1	1	100.0	0	13
11/3 11/16	PITTSBURGH DALLAS	1	2	2	100.0 50.0	44 41	0	0 1	0	100.0 100.0	0	
11/16		1	2	3	66.7	26	0	2	2	100.0	0	
11/23	at Seattle N.Y. GIANTS	1	0	1	0.0	26 0	0	1	1	100.0	0	
12/7	at Baltimore	1	1	2	50.0	43	0	1	1	100.0	0	
12/14		1	2	2	100.0	36	0	1	1	100.0	0	
12/21	PHILADELPHIA	1	1	2	50.0	33	0	1	1	100.0	0	
12/28	at San Francisco	1	1	1	100.0	41	0	3	3	100.0	0	
	N TOTALS	16	26	36	72.2	50	0	25	25	100.0	0	10:
FIELD (4.40	ъ.,	20.20	ъ.,	20.20		40-49	ъ.,	50+	
Date 9/4	Opponent		1-19	Pct	20-29	Pct	30-39	Pct		Pct		Pc
	at N.Y. Giants		0-0	0.0	0-0	0.0	0-0	0.0	0-0	0.0	0-0	0.0
9/14 9/21	NEW ORLEANS ARIZONA		0-0 0-0	0.0	1-1 0-0	100.0	2-3 0-0	66.7 0.0	0-1 1-1	0.0 100.0	0-0 0-1	0.0
9/28	at Dallas		0-0	0.0	2-2	100.0	2-2	100.0	0-0	0.0	0-0	0.
10/5	at Philadelphia		0-0	0.0	0-0	0.0	0-0	0.0	2-2	100.0	1-1	100.0
10/12	ST. LOUIS		0-0	0.0	0-0	0.0	1-1	100.0	0-0	0.0	0-0	0.0
10/12	CLEVELAND		0-0	0.0	0-0	0.0	0-1	0.0	0-0	0.0	0-0	0.0
10/26	at Detroit		0-0	0.0	1-1	100.0	0-1	0.0	3-3	100.0	0-0	0.0
11/3	PITTSBURGH		0-0	0.0	0-0	0.0	0-0	0.0	2-2	100.0	0-0	0.0
11/16			0-0	0.0	0-0	0.0	0-0	0.0	1-2	50.0	0-0	0.0
11/23	at Seattle		0-0	0.0	2-2	100.0	0-0	0.0	0-1	0.0	0-0	0.0
11/30	N.Y. GIANTS		0-0	0.0	0-0	0.0	0-0	0.0	0-1	0.0	0-0	0.0
12/7	at Baltimore		0-0	0.0	0-0	0.0	0-0	0.0	1-2	50.0	0-0	0.0
12/14			0-0	0.0	1-1	100.0	1-1	100.0	0-0	0.0	0-0	0.0
12/21	PHILADELPHIA		0-0	0.0	0-0	0.0	1-1	100.0	0-0	0.0	0-1	0.0
12/28	at San Francisco		0-0	0.0	0-0	0.0	0-0	0.0	1-1	100.0	0-0	0.0
			0-0	0.0	7-7	100.0	7-9	77.8	11-16		1-4	25.0

FOOTBALL STAFF

SHAUN SUISHAM -

SUI	SHAM'S 2007 (GAME-B	Y-GAME	STATISTI	CS							
SCORII												
Date	Opponent	G	FG	FGA	Pct	Lg	Blk	XP	XPA	Pct	Blk	Pts
9/9	MIAMI	1	3	3	100.0	44	0	1	1	100.0	0	10
9/17	at Philadelphia	1	2	2	100.0	37	0	2	2	100.0	0	8
9/23	N.Y. GIANTS	1	1	2	50.0	47	0	2	2	100.0	0	5
10/7	DETROIT	1	1	2	50.0	28	0	3	3	100.0	0	6
10/14	at Green Bay	1	0	0	0.0	0	0	2	2	100.0	0	2
10/21	ARIZONA	1	0	1	0.0	0	0	3	3	100.0	0	3
10/28	at New England	1	0	0	0.0	0	0	1	1	100.0	0	1 15
11/4 11/11	at N.Y. Jets PHILADELPHIA	1	5 2	5 2	100.0 100.0	46 23	0	0 1	0	100.0 50.0	0	7
11/11	at Dallas	1	3	4	75.0	45	0	2	2	100.0	0	11
11/25	at Tampa Bay	1	2	2	100.0	43	0	1	1	100.0	0	5
12/2	BUFFALO	1	3	3	100.0	33	0	1	1	100.0	0	10
12/6	CHICAGO	1	1	3	33.3	23	0	3	3	100.0	0	6
12/16	at N.Y. Giants	1	3	3	100.0	50	0	1	1	100.0	0	10
12/23	at Minnesota	1	1	1	100.0	23	0	3	3	100.0	0	4
12/30	DALLAS	1	2	2	100.0	46	0	3	3	100.0	0	9
SEASO	N TOTALS	16	29	35	82.9	50	0	29	30	96.7	0	116
PUSTS	EASON											
1/5	at Seattle	1	0	1	0.0	0	0	2	2	100.0	0	2
POSTSI	EASON TOTALS	1	0	1	0.0	0	0	2	2	100.0	0	2
FIELD	CUVI &											
Date	Opponent		1-19	Pct	20-29	Pct	30-39	Pct	40-49	Pct	50+	Pct
9/9	MIAMI		0-0	0.0	0-0	0.0	2-2	100.0	1-1	100.0	0-0	0.0
9/17	at Philadelphia		0-0	0.0	0-0	0.0	2-2	100.0	0-0	0.0	0-0	0.0
9/23	N.Y. GIANTS		0-0	0.0	0-0	0.0	0-1	0.0	1-1	100.0	0-0	0.0
10/7	DETROIT		0-0	0.0	1-1	100.0	0-0	0.0	0-1	0.0	0-0	0.0
10/14	at Green Bay		0-0	0.0	0-0	0.0	0-0	0.0	0-0	0.0	0-0	0.0
10/21	ARIZONA		0-0	0.0	0-0	0.0	0-0	0.0	0-1	0.0	0-0	0.0
10/28	at New England		0-0	0.0	0-0	0.0	0-0	0.0	0-0	0.0	0-0	0.0
11/4	at N.Y. Jets		0-0	0.0	1-1	100.0	0-0	0.0	4-4	100.0	0-0	0.0
11/11	PHILADELPHIA		0-0	0.0	2-2	100.0	0-0	0.0	0-0	0.0	0-0	0.0
11/18	at Dallas		0-0	0.0	0-0	0.0	1-1	100.0	2-2	100.0	0-1	0.0
11/25	at Tampa Bay		0-0	0.0	0-0	0.0	1-1	100.0	1-1	100.0	0-0	0.0
12/2	BUFFALO		0-0	0.0	2-2	100.0	1-1	100.0	0-0	0.0	0-0	0.0
12/6	CHICAGO		0-0	0.0	1-1	100.0	0-1	0.0	0-1	0.0	0-0	0.0
12/16	at N.Y. Giants		0-0	0.0	1-1	100.0	1-1	100.0	0-0	0.0	1-1	100.0
12/23	at Minnesota		0-0	0.0	1-1	100.0	0-0	0.0	0-0	0.0	0-0	0.0
	DALLAS		0-0	0.0	1-1	100.0	0-0	0.0	1-1	100.0	0-0	0.0
SEASU	N TOTALS		0-0	0.0	10-10	100.0	8-10	80.0	10-13	76.9	1-2	50.0
	EASON											
1/5	at Seattle		0-0	0.0	0-0	0.0	0-1	0.0	0-0	0.0	0-0	0.0
POSTSI	EASON TOTALS		0-0	0.0	0-0	0.0	0-1	0.0	0-0	0.0	0-0	0.0
SUI	SHAM'S 2006 (GAME-B	Y-GAME	STATIST	ICS							
	Dallas from 9/10-1					Remainde	r of Season)					
SCORII				6	J 22/ J		,					
Date	Opponent	G	FG	FGA	Pct	Lg	Blk	XP	XPA	Pct	Blk	Pts
9/10	at Jacksonville	1	1	2	50.0	32	0	2	2	100.0	0	5
9/17	WASHINGTON	1	0	0	0.0	0	0	0	0	100.0	0	0
10/8	at Philadelphia	1	0	0	0.0	0	0	0	0	100.0	0	0
12/3	ATLANTA	1	0	1	0.0	0	0	2	2	100.0	0	2
12/10	PHILADELPHIA	1	4	4	100.0	45	0	1	1	100.0	0	13
12/17	at New Orleans	1	3	3	100.0	37	0	1	1	100.0	0	10
12/24		1	1	1	100.0	52	0	4	4	100.0	0	7
12/30		1	0	0	0.0	0	0	4	4	100.0	0	4
SEASO	N TOTALS	8	9	11	81.8	52	0	14	14	100.0	0	41

										s	HAUN S	UISHAI
SUI	SHAM'S 2006	GAME-I	BY-GAME	STATIST	ICS (Contin	ued)						
	Oallas from 9/10-						r of Season)				
Date	Opponent		1-19	Pct	20-29	Pct	30-39	Pct	40-49	Pct	50+	Pc
9/10	at Jacksonville		0-0	0.0	0-0	0.0	1-2	50.0	0-0	0.0	0-0	0.0
9/17	WASHINGTON		0-0	0.0	0-0	0.0	0-0	0.0	0-0	0.0	0-0	0.0
10/8	at Philadelphia		0-0	0.0	0-0	0.0	0-0	0.0	0-0	0.0	0-0	0.0
12/3	ATLANTA		0-0	0.0	0-0	0.0	0-0	0.0	0-0	0.0	0-1	0.
12/10	PHILADELPHIA		0-0	0.0	0-0	0.0	3-3	100.0	1-1	100.0	0-0	0.
12/17	at New Orleans		0-0	0.0	1-1	100.0	2-2	100.0	0-0	0.0	0-0	0.
12/24	at St. Louis N.Y. GIANTS		0-0	0.0	0-0 0-0	0.0	0-0 0-0	0.0	0-0	0.0	1-1	100.
	N.I. GIANTS N TOTALS		0-0	0.0 0.0	1-1	0.0 100.0	6-7	0.0 85.7	0-0 1-1	0.0 100.0	0-0 1-2	0. 50.
		OANE				100.0	01	05.1		100.0		50.
SCORIN	SHAM'S 2005	GAME-I	BY-GAME	STATIST	IUS							
SCURIN Date	Opponent	G	FG	FGA	Pct	Lg	Blk	XP	XPA	Pct	Blk	Pts
10/30	ARIZONA	1	2	2 2	100.0	21	0	4	4	100.0	0	10
11/14	at Philadelphia	1	0	0	0.0	0	0	3	3	100.0	0	-
1/1	ST. LOUIS	1	1	2	50.0	22	0	1	1	100.0	0	
	N TOTALS	3	3	4	75.0	22	0	8	8	100.0	0	1
FIELD (
Date	Opponent		1-19	Pct	20-29	Pct	30-39	Pct	40-49	Pct	50+	Po
	ARIZONA		0-0	0.0	2-2	100.0	0-0	0.0	0-0	0.0	0-0	0.
11/14	at Philadelphia		0-0	0.0	0-0	0.0	0-0	0.0	0-0	0.0	0-0	0.
1/1	ST. LOUIS N TOTALS		0-0 0-0	0.0	1-1 3-3	100.0 100.0	0-0	0.0 0.0	0-1 0-1	0.0 0.0	0-0 0-0	0. 0 .
				0.0	3-3	100.0	0-0	0.0	0-1	0.0	0-0	0.
	SHAM'S CARE	ER TOTA	ALS									
SCORIN	LAR SEASON IG											
Year	Team	G	FG	FGA	Pct	Lg	Blk	XP	XPA	Pct	Blk	Pt
2005	Dallas	3	3	4	75.0	22	0	8	8	100.0	0	17
2006	Dallas/Washingt		9	11	81.8	52	0	14	14	100.0	0	4
2007	Washington	16	29	35	82.9	50	0	29	30	96.7	0	11
2008	Washington	16	26	36	72.2	50	1	25	25	100.0	0	10
2009	Washington/Dall		20	24	83.3	48	0	25	26	96.2	1	8
2010 2011	Pittsburgh Pittsburgh	7 16	14 23	15 31	93.3 74.2	48 51	0 1	19 36	19 36	100.0 100.0	0	6 10
2011	Pittsburgh	16	28	31	90.3	52	0	34	34	100.0	0	11
2012	Pittsburgh	16	30	32	93.8	48	0	39	39	100.0	0	12
2014	Pittsburgh	16	29	32	90.6	53	0	45	45	100.0	0	13
2015	Pittsburgh			02	00.0		RVE/INJUR			100.0		
NFL TO	TALS	128	211	251	84.1	53	2	274	276	99.3	1	90
STEELE	ERS TOTALS	71	124	141	87.9	53	1	173	173	100.0	0	54
FIELD (
Year	Team		1-19	Pct	20-29	Pct	30-39	Pct	40-49	Pct	50+	Po
2005	Dallas		0-0	0.0	3-3	100.0	0-0	0.0	0-1	0.0	0-0	0.
2006	Dallas/Washing	ton	0-0	0.0	1-1	100.0	6-7	85.7	1-1	100.0	1-2	50.
2007	Washington		0-0	0.0	10-10	100.0	8-10	80.0	10-13	76.9	1-2	50.
2008		llaa	0-0	0.0	7-7	100.0	7-9	77.8	11-16	68.8	1-4	25.
2009 2010	Washington/Dal Pittsburgh	IIdS	0-0 1-1	0.0	9-10 4-4	90.0 100.0	5-7 1-1	71.4 100.0	6-6 8-9	100.0 88.9	0-1 0-0	0. 0.
2010	Pittsburgh		2-2	100.0	8-8	100.0	6-8	75.0	6-11	54.5	1-2	50.
2011	Pittsburgh		0-0	0.0	8-8 7-8	87.5	8-8	100.0	12-12	100.0	1-2	33.
2012	Pittsburgh		0-0	0.0	9-9	100.0	13-15	86.7	8-8	100.0	0-0	0.
2013	Pittsburgh		0-0	0.0	12-13	92.3	6-6	100.0	10-10	100.0	1-3	33.
	Pittsburgh		0-0	0.0	16-13		RVE/INJUR		10-10	100.0	1-3	JJ.
2015												
2015 NFL TO			3-3	100.0	70-73	95.9	60-71	84.5	72-87	82.8	6-17	35.

MAHRIUR NUAHR

SUISHAM'S CAREER TOTALS (Continued)

Career Special Teams Tackles (27): 1 in '06, 5 in '07, 4 in '08, 1 in '09, 2 in '10, 5 in '11, 1 in '12, 7 in '13 and 1 in '14.

Additional Special Teams Statistics: Forced a fumble on special teams 12/8/13 vs. Miami.

Additional Kicking Statistics: Has nine career game-winning field goals: a 41-yarder as time expired 9/7/14 vs. Cleveland, a 42-yarder as time expired 10/20/13 vs. Baltimore, a 42-yarder as time expired 12/2/12 at Baltimore, a 23-yarder in 0T 11/12/12 vs. Kansas City, a 34-yarder as time expired 10/7/12 vs. Philadelphia, a 38-yarder with four seconds remaining 9/25/11 at Indianapolis, a 41-yarder in OT 11/28/10 at Buffalo, a 46-yarder in OT 11/4/07 at N.Y. Jets and a 39-yarder in OT 9/9/07 vs. Miami.

REGULAR-SEASON SINGLE-GAME HIGHS:

Field Goal Attempts: 5, three times, last at Detroit, 10/16/08; Field Goals Made: 5, at N.Y. Jets, 11/4/07; Long Outdoors: 53, at N.Y. Jets, 11/9/14; Long Indoors: 52, at St. Louis, 12/24/06; Long Grass: 52, at Tennessee, 10/11/12; Long Turf: 53, at N.Y. Jets, 11/9/14; Extra Point Attempts: 7, vs. Indianapolis, 10/26/14; Extra Points Made: 7, vs. Indianapolis, 10/26/14; Points: 15, at N.Y. Jets, 11/4/07; FGs Made 1-19: 1, three times, last at Cleveland, 1/1/12; FGs Made 20-29: 3, vs. St. Louis, 9/20/09; FGs Made 30-39: 3, vs. Philadelphia, 12/10/06; FGs Made 40-49: 4, twice, last at Buffalo, 11/28/10; FGs Made 50-59: 1, six times, last at N.Y. Jets, 11/9/14.

DUCTOEVOUN

PU212	EASUN											
SCORII	NG											
Year	Team	G	FG	FGA	Pct	Lg	Blk	XP	XPA	Pct	Blk	Pts
2007	Washington	1	0	1	0.0	0	0	2	2	100.0	0	2
2009	Dallas	2	3	5	60.0	48	0	4	4	100.0	0	13
2010	Pittsburgh	3	3	5	60.0	35	0	9	9	100.0	0	18
2011	Pittsburgh	1	3	3	100.0	45	0	2	2	100.0	0	11
2014	Pittsburgh	1	3	3	100.0	47	0	0	0	0.0	0	9
2015	Pittsburgh					RESE	RVE/INJUR	ED LIST				
NFL TO	ITALS	8	12	17	70.6	48	0	17	17	100.0	0	53
STEELI	ERS TOTALS	5	9	11	81.8	47	0	11	11	100.0	0	38
FIELD	CUVI &											
Year	Team		1-19	Pct	20-29	Pct	30-39	Pct	40-49	Pct	50+	Pct
2007	Washington		0-0	0.0	0-0	0.0	0-1	0.0	0-0	0.0	0-0	0.0
2009	Dallas		0-0	0.0	1-1	100.0	1-1	100.0	1-3	33.3	0-0	0.0
2010	Pittsburgh		0-0	0.0	1-1	100.0	2-2	100.0	0-1	0.0	0-1	0.0
2011	Pittsburgh		0-0	0.0	0-0	0.0	2-2	100.0	1-1	100.0	0-0	0.0
2014	Pittsburgh		0-0	0.0	1-1	100.0	0-0	0.0	2-2	100.0	0-0	0.0
2015	Pittsburgh					RESE	RVE/INJUR	ED LIST				
NFL TO	ITALS		0-0	0.0	3-3	100.0	5-6	83.3	4-7	57.1	0-1	0.0
STEELI	ERS TOTALS		0-0	0.0	2-2	100.0	4-4	100.0	3-4	75.0	0-1	0.0



SHAMARKO THOMAS **s**

HEIGHT 5-9 WEIGHT: 205 **COLLEGE:** Syracuse BORN: Feb. 23, 1991 BIRTHPLACE: Virginia Beach, Va. HOW ACQUIRED: D4a - '13 (#111) NFL EXPERIENCE: 4th year

PRO

(40-2/3-0): Drafted by the Steelers with their first of two selections in the fourth round

(111th overall) of the 2013 NFL Draft.

2015

(15-0/2-0): Played in a career-high 15 regular-season games...made appearances

in both postseason contests...recorded 10 special teams tackles in the regular season (two, 11/8 vs. Oakland and 1/3 at Cleveland, and one, 9/27 at St.

Louis, 10/12 at San Diego, 10/18 vs. Arizona, 12/13 at Cincinnati, 12/20 vs. Denver and 12/27 at Baltimore), and two in the postseason 1/17 at Denver...inactive due to a knee injury 11/15 vs. Cleveland.

10/12 at San Diego: Saw action at safety in place of the injured Will Allen...recorded his first career fumble recovery on defense on a fumble forced by LB Jarvis Jones.

SHAMARKO THOMAS

2014

(11-0/1-0): Saw action on special teams in 11 games during the regular season...also saw action in his postseason debut vs. Baltimore in the AFC Wild Card Game...inactive Weeks 6-8 due to a left hamstring injury...inactive Weeks 10-11 due to a right hamstring injury...totaled five special teams tackles in the regular season (two, 12/14 at Atlanta, and one, 9/21 at Carolina, 12/7 at Cincinnati and 12/28 vs. Cin-

9/21 at Carolina: Forced his first career fumble on special teams that was recovered in the end zone for a touchdown by S Robert Golden.

cinnati), and two in the postseason 1/3 vs. Baltimore.

AFC Wild Card Game 1/3 vs. Baltimore: Blocked a punt in the fourth quarter, the first blocked punt in Steelers' postseason history since December 31, 1989 (Jerry Olsavsky at Houston).

[14-2]: Saw action in 14 games, making two 2013 starts in his rookie season...inactive due to an ankle injury 11/17 vs. Detroit and 11/24 at Cleveland...totaled 22 tackles on defense and seven on special teams (two, 12/22 at Green Bay, and one, 9/8 vs. Tennessee, 9/29 vs. Minnesota, 10/20 vs. Baltimore, 11/3 at New England and 12/15 vs. Cincinnati).

9/8 vs. Tennessee: Made his NFL debut...recorded his first career tackle on defense and on special teams.

9/22 vs. Chicago: Made his first career NFL start.

11/3 at New England: Totaled a career-high eight tackles.

COLLEGE

Started 39-of-48 games at strong safety for Suracuse (2009-12)...posted 263 tackles, 16.5 TFLs and 4.0 sacks...gained 27 yards on two interception returns and deflected four other passes...forced four fumbles and recovered three others...in 2012, was named All-American third-team by The NFL Draft Report and was a consensus All-Big East Conference first-team selection, in addition to earning Eastern College Athletic Conference Division I All-Star recognition... was named All-Big East second-team by The NFL Draft Report in 2011...as a freshman in 2009, was named to ESPN.com's All-Big East Conference freshman team... majored in child and family studies and was enrolled in the David B. Falk College of Sport and Human Dynamics.

PERSONAL

Attended Ocean Lakes High School (Virginia Beach, Va.)...was a two-sport

standout, excelling in track and football...as a senior, was named all-state, all-region and all-tidewater firstteam, as the two-time all-district selection would go on to set school records in career tackles, interceptions and defensive touchdowns...in his final season, recorded a team-high 102 tackles, six interceptions, 11 pass deflections and one blocked field goal...helped lead his squad to a 12-1 record on the way to garnering team defensive MVP honors...led the team with 77 tackles and five interceptions as a junior...concluded his gridiron prep career by playing for the United States team that won the 2009 IFAF Junior World Championship in track...earned All-State honors competing in the 100-meter dash and as the anchor of the 4X100 relay that placed seventh in Virginia...son of Abdul Shabazz and Ebeth Shabazz...married to Estephania...the couple has three children, daughters Chrissy and Mikki, and son, Shamarko, Jr...has two adopted brothers, Walik and Altariq...Full name: Shamarko Lanell Thomas.

THO	MAS' 2015 GAM		AME STATIS	-								
Date	Opponent	GP	GS	T	AT	TOT	Sacks	Yds	Int/Yds	PD	FF	FR
9/10	at New England	1	0	0	1	1	0.0	0.0	0/0	0	0	0
9/20	SAN FRANCISCO	1	0	0	0	0	0.0	0.0	0/0	0	0	0
9/27	at St. Louis	1	0	0	0	0	0.0	0.0	0/0	0	0	0
10/1	BALTIMORE	1	0	0	0	0	0.0	0.0	0/0	0	0	0
10/12	at San Diego	1	0	0	0	0	0.0	0.0	0/0	0	0	1
10/18	ARIZONA	1	0	0	0	0	0.0	0.0	0/0	0	0	0
10/25	at Kansas City	1	0	0	0	0	0.0	0.0	0/0	0	0	0
11/1	CINCINNATI	1	0	1	0	1	0.0	0.0	0/0	0	0	0
11/8	OAKLAND	1	0	0	0	0	0.0	0.0	0/0	0	0	0
11/15	CLEVELAND						INACTIVE					
11/29	at Seattle	1	0	0	0	0	0.0	0.0	0/0	0	0	0
12/6	INDIANAPOLIS	1	0	0	0	0	0.0	0.0	0/0	0	0	0
12/13	at Cincinnati	1	0	0	0	0	0.0	0.0	0/0	0	0	0
12/20	DENVER	1	0	0	0	0	0.0	0.0	0/0	0	0	0
12/27	at Baltimore	1	0	0	0	0	0.0	0.0	0/0	0	0	0
1/3	at Cleveland	1	0	0	0	0	0.0	0.0	0/0	0	0	0
SEASON	I TOTALS	15	0	1	1	2	0.0	0.0	0/0	0	0	1
SEASON	I TOTALS	15	0	1	1	2	0.0	0.0	0/0	0	0	

SHAMARKO THOMAS =

rusia	SEASON											
Date	Opponent	GP	GS	T	AT	TOT	Sacks	Yds	Int/Yds	PD	FF	F
L/9	at Cincinnati	1	0	0	0	0	0.0	0.0	0/0	0	0	
L/17	at Denver	1	0	0	0	0	0.0	0.0	0/0	0	0	
POSTS	EASON TOTALS	2	0	0	0	0	0.0	0.0	0/0	0	0	
THO	MAS' 2014 GAM	E-BY-GA	ME STATI	STICS								
Date	Opponent	GP	GS	T	AT	TOT	Sacks	Yds	Int/Yds	PD	FF	F
9/7	CLEVELAND	1	0	0	0	0	0.0	0.0	0/0	0	0	
9/11	at Baltimore	1	0	0	0	0	0.0	0.0	0/0	0	0	
9/21 9/28	at Carolina TAMPA BAY	1	0	0	0	0	0.0	0.0	0/0 0/0	0	0	
10/5	at Jacksonville	1	0	0	0	0	0.0	0.0	0/0	0	0	
LO/3 LO/12		1	U	U	U	U	INACTIVE	0.0	0/0	U	U	
10/20	HOUSTON						INACTIVE					
10/26	INDIANAPOLIS						INACTIVE					
11/2	BALTIMORE	1	0	0	0	0	0.0	0.0	0/0	0	0	
1/9	at N.Y. Jets						INACTIVE					
1/17	at Tennessee						INACTIVE					
L1/30	NEW ORLEANS	1	0	0	0	0	0.0	0.0	0/0	0	0	
12/7	at Cincinnati	1	0	0	0	0	0.0	0.0	0/0	0	0	
12/14	at Atlanta	1	0	0	0	0	0.0	0.0	0/0	0	0	
12/21	KANSAS CITY	1	0	0	0	0	0.0	0.0	0/0	0	0	
2/28	CINCINNATI N TOTALS	1	0	0	0	0	0.0 0.0	0.0 0.0	0/0 0/0	0 0	0	
	EASON	11	U	U	U	U	0.0	0.0	0/0	U	U	
L/3	BALTIMORE	1	0	0	0	0	0.0	0.0	0/0	0	0	
POSTS	EASON TOTALS	1	0	0	0	0	0.0	0.0	0/0	0	0	
THO	MAS' 2013 GAM	E-BY-GA	ME STATI	STICS								
i /// Date	MAS' 2013 GAM Opponent	E-BY-GA GP	ME STATI GS	STICS T	AT	TOT	Sacks	Yds	Int/Yds	PD	FF	F
					AT 0	TOT 1	Sacks 0.0	Yds 0.0	Int/Yds 0/0	PD 0	FF 0	F
Date 9/8	Opponent	GP	GS	T								
Date 9/8 9/16	Opponent TENNESSEE	GP 1	GS 0 0 1	T 1 2	0 1 1	1 3 2	0.0	0.0 0.0 0.0	0/0	0 0 0	0 0 0	
Date 9/8 9/16 9/22 9/29	Opponent TENNESSEE at Cincinnati CHICAGO vs. Minnesota	GP 1 1 1	GS 0 0 1	T 1 2 1	0 1 1 0	1 3 2 0	0.0 0.0 0.0 0.0	0.0 0.0 0.0 0.0	0/0 0/0 0/0 0/0 0/0	0 0 0 0	0 0 0 0	
Date 9/8 9/16 9/22 9/29 10/13	Opponent TENNESSEE at Cincinnati CHICAGO vs. Minnesota at N.Y. Jets	GP 1 1 1 1	0 0 0 1 0	T 1 2 1 0	0 1 1 0	1 3 2 0 2	0.0 0.0 0.0 0.0 0.0	0.0 0.0 0.0 0.0 0.0	0/0 0/0 0/0 0/0 0/0 0/0	0 0 0 0	0 0 0 0	
Date 9/8 9/16 9/22 9/29 10/13 10/20	Opponent TENNESSEE at Cincinnati CHICAGO vs. Minnesota at N.Y. Jets BALTIMORE	GP 1 1 1 1 1	6S 0 0 1 0 1	T 1 2 1 0 1 5	0 1 1 0 1	1 3 2 0 2 6	0.0 0.0 0.0 0.0 0.0 0.0	0.0 0.0 0.0 0.0 0.0 0.0	0/0 0/0 0/0 0/0 0/0 0/0 0/0	0 0 0 0 0	0 0 0 0 0	
Date 9/8 9/16 9/22 9/29 10/13 10/20 10/27	Opponent TENNESSEE at Cincinnati CHICAGO vs. Minnesota at N.Y. Jets BALTIMORE at Oakland	GP 1 1 1 1 1 1	6S 0 0 1 0 1 0	T 1 2 1 0 1 5	0 1 1 0 1 1	1 3 2 0 2 6	0.0 0.0 0.0 0.0 0.0 0.0 0.0	0.0 0.0 0.0 0.0 0.0 0.0 0.0	0/0 0/0 0/0 0/0 0/0 0/0 0/0	0 0 0 0 0	0 0 0 0 0	
Date 3/8 3/16 3/22 3/29 10/13 10/20 10/27	Opponent TENNESSEE at Cincinnati CHICAGO vs. Minnesota at N.Y. Jets BALTIMORE at Oakland at New England	GP 1 1 1 1 1 1 1 1 1 1 1 1 1 1 1 1 1 1 1	GS 0 0 1 0 1 0 0 0 0 0	T 1 2 1 0 1 5 0	0 1 1 0 1 1 0 2	1 3 2 0 2 6 0 8	0.0 0.0 0.0 0.0 0.0 0.0 0.0	0.0 0.0 0.0 0.0 0.0 0.0 0.0	0/0 0/0 0/0 0/0 0/0 0/0 0/0 0/0	0 0 0 0 0 0	0 0 0 0 0 0	
Date 9/8 9/16 9/22 9/29 10/13 10/20 10/27 11/3 11/10	Opponent TENNESSEE at Cincinnati CHICAGO vs. Minnesota at N.Y. Jets BALTIMORE at Oakland at New England BUFFALO	GP 1 1 1 1 1 1	6S 0 0 1 0 1 0	T 1 2 1 0 1 5	0 1 1 0 1 1	1 3 2 0 2 6	0.0 0.0 0.0 0.0 0.0 0.0 0.0 0.0	0.0 0.0 0.0 0.0 0.0 0.0 0.0	0/0 0/0 0/0 0/0 0/0 0/0 0/0	0 0 0 0 0	0 0 0 0 0	
Date 3/8 3/16 3/22 3/29 10/13 10/20 10/27 11/3 11/10	Opponent TENNESSEE at Cincinnati CHICAGO vs. Minnesota at N.Y. Jets BALTIMORE at Oakland at New England BUFFALO DETROIT	GP 1 1 1 1 1 1 1 1 1 1 1 1 1 1 1 1 1 1 1	6S 0 0 1 0 1 0 0	T 1 2 1 0 1 5 0	0 1 1 0 1 1 0 2	1 3 2 0 2 6 0 8	0.0 0.0 0.0 0.0 0.0 0.0 0.0 0.0 0.0	0.0 0.0 0.0 0.0 0.0 0.0 0.0	0/0 0/0 0/0 0/0 0/0 0/0 0/0 0/0	0 0 0 0 0 0	0 0 0 0 0 0	F
Date 3/8 3/16 3/29 10/13 10/20 10/27 11/3 11/10 11/17	Opponent TENNESSEE at Cincinnati CHICAGO vs. Minnesota at NY. Jets BALTIMORE at Oakland at New England BUFFALO DETROIT at Cleveland	GP 1 1 1 1 1 1 1 1 1 1 1 1 1 1 1 1 1 1 1	6S 0 0 1 0 1 0 0	T 1 2 1 0 1 5 0 6 0	0 1 1 0 1 1 0 2	1 3 2 0 2 6 0 8	0.0 0.0 0.0 0.0 0.0 0.0 0.0 0.0 0.0 1NACTIVE	0.0 0.0 0.0 0.0 0.0 0.0 0.0	0/0 0/0 0/0 0/0 0/0 0/0 0/0 0/0 0/0	0 0 0 0 0 0 0	0 0 0 0 0 0	
Date 3/8 3/16 3/22 3/29 10/20 10/27 11/3 11/10 11/17 11/24 11/28	Opponent TENNESSEE at Cincinnati CHICAGO vs. Minnesota at N.Y. Jets BALTIMORE at Oakland at New England BUFFALO DETROIT	GP 1 1 1 1 1 1 1 1 1 1 1 1 1 1 1 1 1 1 1	GS 0 0 1 0 1 0 0 0 0 0 0 0	T 1 2 1 0 1 5 0	0 1 1 0 1 1 0 2	1 3 2 0 2 6 0 8	0.0 0.0 0.0 0.0 0.0 0.0 0.0 0.0 0.0	0.0 0.0 0.0 0.0 0.0 0.0 0.0 0.0	0/0 0/0 0/0 0/0 0/0 0/0 0/0 0/0	0 0 0 0 0 0	0 0 0 0 0 0	F
Date 3/8 3/16 3/22 3/29 10/20 10/27 11/3 11/10 11/17 11/24 11/28	Opponent TENNESSEE at Cincinnati CHICAGO vs. Minnesota at N.Y. Jets BALTIMORE at Oakland at New England BUFFALO DETROIT at Cleveland at Baltimore MIAMI	GP 1 1 1 1 1 1 1 1 1 1 1 1 1 1 1 1 1	GS 0 0 1 0 1 0 0 0 0 0 0 0 0	T 1 2 1 0 1 5 0 6 0	0 1 1 0 1 1 0 2 0	1 3 2 0 2 6 0 8 0	0.0 0.0 0.0 0.0 0.0 0.0 0.0 0.0 0.0 0.0	0.0 0.0 0.0 0.0 0.0 0.0 0.0 0.0 0.0	0/0 0/0 0/0 0/0 0/0 0/0 0/0 0/0 0/0	0 0 0 0 0 0 0 0 0 0	0 0 0 0 0 0 0 0 0 0 0 0 0 0 0 0 0 0 0 0	F
Date 0/8 3/16 3/22 0/29 10/13 10/20 11/3 11/10 11/17 11/24 11/28 12/8 12/15	Opponent TENNESSEE at Cincinnati CHICAGO vs. Minnesota at N.Y. Jets BALTIMORE at Oakland at New England BUFFALO DETROIT at Cleveland at Baltimore MIAMI	GP 1 1 1 1 1 1 1 1 1 1 1 1 1 1 1 1 1 1	GS 0 0 1 0 1 0 0 0 0 0 0 0 0 0 0 0 0 0 0	T 1 2 1 0 1 5 0 6 0	0 1 1 0 1 1 0 2 0	1 3 2 0 2 6 0 8 0	0.0 0.0 0.0 0.0 0.0 0.0 0.0 0.0 0.0 0.0	0.0 0.0 0.0 0.0 0.0 0.0 0.0 0.0 0.0	0/0 0/0 0/0 0/0 0/0 0/0 0/0 0/0 0/0 0/0	0 0 0 0 0 0 0 0 0 0 0 0 0 0 0 0 0 0 0 0	0 0 0 0 0 0 0 0	F
Oate 0/16 0/22 0/29 0/13 0/20 0/27 1/3 1/10 1/17 1/24 1/28 2/8 2/15	Opponent TENNESSEE at Cincinnati CHICAGO vs. Minnesota at N.Y. Jets BALTIMORE at Oakland at New England BUFFALO DETROIT at Cleveland at Baltimore MIAMI cINCINNATI at Green Bay	GP 1 1 1 1 1 1 1 1 1 1 1 1 1 1 1 1 1 1	6S 0 0 1 0 1 0 0 0 0 0	T 1 2 1 0 1 5 0 6 0	0 1 1 0 1 1 0 2 0	1 3 2 0 2 6 0 8 0	0.0 0.0 0.0 0.0 0.0 0.0 0.0 0.0 0.0 0.0	0.0 0.0 0.0 0.0 0.0 0.0 0.0 0.0 0.0	0/0 0/0 0/0 0/0 0/0 0/0 0/0 0/0 0/0 0/0	0 0 0 0 0 0 0 0 0 0 0 0 0 0 0 0 0 0 0 0	0 0 0 0 0 0 0 0	F
Date 9/8 9/16 9/22 9/29 10/13 10/20 10/27 11/3 11/10 11/17 11/24 11/28 12/8 12/25 12/29	Opponent TENNESSEE at Cincinnati CHICAGO vs. Minnesota at N.Y. Jets BALTIMORE at Oakland at New England BUFFALO DETROIT at Cleveland at Baltimore MIAMI cINCINNATI at Green Bay	GP 1 1 1 1 1 1 1 1 1 1 1 1 1 1 1 1 1 1 1	6S 0 0 1 0 1 0 0 0 0 0 0 0 0 0 0 0 0 0 0	T 1 2 1 0 1 5 0 6 0 0 0 0	0 1 1 0 1 1 0 2 0	1 3 2 0 2 6 0 8 0	0.0 0.0 0.0 0.0 0.0 0.0 0.0 0.0 0.0 0.0	0.0 0.0 0.0 0.0 0.0 0.0 0.0 0.0 0.0 0.0	0/0 0/0 0/0 0/0 0/0 0/0 0/0 0/0 0/0 0/0	0 0 0 0 0 0 0 0 0 0 0 0 0 0 0 0 0 0 0 0	0 0 0 0 0 0 0 0 0	
0/8 / 0/8 / 0/16 / 0/29 / 0/13 / 0/20 / 0/27 / 1/3 / 1/10 / 1/17 / 1/24 / 1/28 / 2/15 / 2/22 / 2/29	Opponent TENNESSEE at Cincinnati CHICAGO vs. Minnesota at NY. Jets BALTIMORE at Oakland at New England BUFFALO DETROIT at Cleveland at Baltimore MIAMI CINCINNATI at Green Bay Cleveland	GP 1 1 1 1 1 1 1 1 1 1 1 1 1 1 1 1 1 1 1	6S 0 0 1 0 1 0 0 0 0 0	T 1 2 1 0 1 5 0 6 0 0 0 0 0 0	0 1 1 0 1 1 0 2 0	1 3 2 0 2 6 0 8 0	0.0 0.0 0.0 0.0 0.0 0.0 0.0 0.0 0.0 0.0	0.0 0.0 0.0 0.0 0.0 0.0 0.0 0.0 0.0 0.0	0/0 0/0 0/0 0/0 0/0 0/0 0/0 0/0 0/0 0/0	0 0 0 0 0 0 0 0 0 0 0 0 0 0 0 0 0 0 0 0	0 0 0 0 0 0 0 0	F
0/8	Opponent TENNESSEE at Cincinnati CHICAGO vs. Minnesota at N.Y. Jets BALTIMORE at Oakland at New England BUFFALO DETROIT at Cleveland at Baltimore MIAMI CINCINNATI at Green Bay Cleveland	GP 1 1 1 1 1 1 1 1 1 1 1 1 1 1 1 1 1 1 1	6S 0 0 1 1 0 0 0 0 0 0 0 0 0 0 0 0 0 0 0	T 1 2 1 0 1 5 0 6 0 0 0 0 16	0 1 1 0 1 1 1 0 2 0	1 3 2 0 2 6 0 8 0	0.0 0.0 0.0 0.0 0.0 0.0 0.0 0.0 0.0 0.0	0.0 0.0 0.0 0.0 0.0 0.0 0.0 0.0 0.0 0.0	0/0 0/0 0/0 0/0 0/0 0/0 0/0 0/0 0/0 0/0	0 0 0 0 0 0 0 0 0 0 0 0 0 0 0 0 0 0 0 0	0 0 0 0 0 0 0 0	
0ate 0/8 0/16 0/22 0/29 0/13 1/10 1/17 1/24 1/28 2/15 2/22 2/29 THU (ear	Opponent TENNESSEE at Cincinnati CHICAGO vs. Minnesota at N.Y. Jets BALTIMORE at Oakland at New England BUFFALO DETROIT at Cleveland at Baltimore MIAMI CINCINNATI at Green Bay Cleveland N TOTALS DIMAS' GAREER T LAR SEASON Team	GP 1 1 1 1 1 1 1 1 1 1 1 1 1 1 1 1 1 1 1	GS 0 0 1 1 0 0 0 0 0 0 0 0 0 0 2 GS	T 1 2 1 0 0 1 1 5 0 0 0 0 0 0 0 16 T	0 1 1 0 1 1 1 0 2 0	1 3 2 0 2 6 0 8 0 0 0 0 0 0 0 0 0 0 0 0 0 0 0 0 0	0.0 0.0 0.0 0.0 0.0 0.0 0.0 0.0 0.0 0.0	0.0 0.0 0.0 0.0 0.0 0.0 0.0 0.0 0.0 0.0	0/0 0/0 0/0 0/0 0/0 0/0 0/0 0/0 0/0 0/0	0 0 0 0 0 0 0 0 0	0 0 0 0 0 0 0 0 0	
Date Date Date Date Date Date Date Date	Opponent TENNESSEE at Cincinnati CHICAGO vs. Minnesota at N.Y. Jets BALTIMORE at Oakland at New England BUFFALO DETROIT at Cleveland at Baltimore MIAMI CINCINNATI at Green Bay Cleveland N TOTALS IMAS' CAREER T LAR SEASON Team Pittsburgh	GP 1 1 1 1 1 1 1 1 1 1 1 1 1 1 1 1 1 1 1	GS 0 0 1 1 0 0 0 0 0 0 0 0 0 0 2 C C C C C C C C C	T 1 2 1 0 0 1 1 5 0 6 0 0 0 0 0 16 T 16	0 1 1 0 1 1 1 0 2 0 0 0 0 0 0 0 0 6	1 3 2 0 2 6 0 8 0 0 0 0 0 0 0 2 2 7	0.0 0.0 0.0 0.0 0.0 0.0 0.0 0.0 0.0 0.0	0.0 0.0 0.0 0.0 0.0 0.0 0.0 0.0 0.0 0.0	0/0 0/0 0/0 0/0 0/0 0/0 0/0 0/0 0/0 0/0	0 0 0 0 0 0 0 0 0 0 0 0	0 0 0 0 0 0 0 0 0 0 0 0 0	F
Date Date 3/8 3/16 3/22 3/29 10/13 10/20 10/27 11/3 11/10 11/17 11/24 11/28 12/15 12/29 EEASO	Opponent TENNESSEE at Cincinnati CHICAGO vs. Minnesota at N.Y. Jets BALTIMORE at Oakland at New England BUFFALO DETROIT at Cleveland at Baltimore MIAMI CINCINNATI at Green Bay Cleveland N TOTALS DIMAS' GAREER T LAR SEASON Team	GP 1 1 1 1 1 1 1 1 1 1 1 1 1 1 1 1 1 1 1	GS 0 0 1 1 0 0 0 0 0 0 0 0 0 0 2 GS	T 1 2 1 0 0 1 1 5 0 0 0 0 0 0 0 16 T	0 1 1 0 1 1 1 0 2 0	1 3 2 0 2 6 0 8 0 0 0 0 0 0 0 0 0 0 0 0 0 0 0 0 0	0.0 0.0 0.0 0.0 0.0 0.0 0.0 0.0 0.0 0.0	0.0 0.0 0.0 0.0 0.0 0.0 0.0 0.0 0.0 0.0	0/0 0/0 0/0 0/0 0/0 0/0 0/0 0/0 0/0 0/0	0 0 0 0 0 0 0 0 0	0 0 0 0 0 0 0 0 0	

Career Special Teams Tackles (22): 7 in '13, 5 in '14 and 10 in '15.

 $\textbf{Additional Statistics:} \ Forced \ his \ first \ career \ fumble \ on \ special \ teams \ 9/21/14 \ at \ Carolina.$

SHAMARKO THOMAS

THO	MAS' CAREEI	R TOTALS (Continued)									
POSTS	EASON											
Year	Team	GP	GS	T	AT	TOT	Sacks	Yds	Int/Yds	PD	FF	FR
2014	Pittsburgh	1	0	0	0	0	0.0	0.0	0/0	0	0	0
2015	Pittsburgh	2	0	0	0	0	0.0	0.0	0/0	0	0	0
NFLTO	TALS	3	0	0	0	0	0.0	0.0	0/0	0	0	0

Career Postseason Special Teams Tackles (4): 2 in '14 and 2 in '15.

Additional Statistics: Blocked a punt in the AFC Wild Card Game 1/3/15 vs. Baltimore.



LAWRENCE TIMMONS LB

HEIGHT: 6-1 WEIGHT: 234 **COLLEGE:** Florida State BORN: May 14, 1986 BIRTHPLACE: Florence, S.C. HOW ACQUIRED: D1 - '07 (#15) NFL EXPERIENCE: 10th year



CAREER HIGHLIGHTS

Has only missed two games in his entire career, and he enters the 2016 season having played in 104 consecutive regular-season games with 85 consecutive regular-season starts.

In 2015, he became the fourth Steelers' linebacker to record 30.0 sacks and 10 interceptions since 1982.

In 2015, he became the ninth Steelers' linebacker since 1970 to record 10 career interceptions as a Steeler.

Named to his first Pro Bowl in 2014.

Named second-team Associated Press All-Pro in 2014.

Has recorded over 100 tackles in four of the last five seasons, including a team-leading 119 in 2015 (a career-high 155 in 2013, 149 in 2010, 141 in 2014 and 134 in 2012).

Has registered at least 10 tackles in 39 career games during the regular season, including four times in 2015.

In 2012, he became the first linebacker since Joey Porter (2002) to lead the team or tie for the team lead in tackles, interceptions and sacks in the same season.

Named a Sports Illustrated All-Pro twice (2010) and 2012).

Named to Pro Football Weekly's Midseason All-Pro Team in 2010.

Earned AFC Defensive Player of the Week honors (Week 6) in 2010.

(142-110/11-7): Signed a six-year contract extension on August 23, 2011, to keep him

with the team through the 2016 season...originally drafted by the Steelers in the first round (15th overall) of the 2007 NFL Draft.

2015

(16-16/2-2): Started all 16 games in the regular season for the fifth consecutive

season and started both playoff games...had a teambest 119 tackles in the regular season...tallied 5.0 sacks during the regular season, his fourth season with at least 5.0 sacks in his career.

10/1 vs. Baltimore: Recorded a sack...led the defense with 11 tackles

10/18 vs. Arizona: Started his 100th career game... picked off his 10th career pass.

10/25 at Kansas City: Led the defense with 10 tackles...added a half-sack.

11/1 vs. Cincinnati: Recovered a blocked kick that was tipped by DE Cameron Heyward in the fourth quarter.

LAWRENCE TIMMONS

11/15 vs. Cleveland: Recorded a sack on QB Johnny Manziel.

12/20 vs. Denver: Sacked OB Brock Osweiler...moved into 10th place on the team's all-time sack list since sacks became an official statistic in 1982.

1/3 at Cleveland: Totaled 1.5 sacks and one forced fumble...moved into ninth place on the team's all-time sacks list since sacks became an official statistic in 1982...marked his 11th career forced fumble...totaled 10 tackles, his 39th career game with at least 10 tackles during the regular season.

[16-16/1-1]: Started all 16 games in the 2014 regular season, and started the lone postseason contest...led the team with 141 tackles, which was good for second-best in the AFC and seventh-best in the NFL during the regular season...recorded at least 10 tackles in eight games.

10/20 vs. Houston: Led the team with 12 tackles... recorded one sack on QB Ryan Fitzpatrick.

11/2 vs. Baltimore: Recorded a sack of QB Joe Flacco.

11/9 at N.Y. Jets: Led the defense with a season-high 13 tackles.

12/21 vs. Kansas City: Tied his season-high with 13 tackles.

(16-16): Started all 16 games...totaled a 2013 single-season career-high 155 tackles...led the linebackers in tackles or finished second among linebackers in tackles in every game...led the team or

tied for the team lead in tackles six times.

10/13 at N.Y. Jets: On a play where LB Jarvis Jones pressured QB Geno Smith, he picked off Smith's pass at the Steelers' three-yard line and returned it 26 yards... led the linebackers with 10 tackles.

10/20 vs. Baltimore: Recorded a career-high 20 tackles, breaking his previous mark of 17 set in 2012 [12/9/12 vs. San Diego).

10/27 at Oakland: Forced a fumble of WR Jacoby Ford in the fourth quarter that was recovered by DE Brett Keisel...the Steelers scored a touchdown on the ensuing drive...became the 10th player in team history with at least 10 career forced fumbles...had a team-high 12 tackles.

11/10 vs. Buffalo: Sacked QB E.J. Manuel for a loss of four yards in the third quarter.

12/29 vs. Cleveland: Led the team with 12 tackles... picked off QB Jason Campbell with one minute remaining in the fourth quarter.

2012

[16-16]: Started all 16 contests...led the team in tackles (134), interceptions (3) and

tied for the team lead in sacks (6.0)...his three interceptions are a single-season career-high...led or tied for the team lead in tackles in nine games, including five of the final seven...recorded the first defensive touchdown of his career, a 53-yard interception return at Cleveland in Week 12...registered at least one sack in three straight games for the first time in his career, and registered two sacks in each of the final two games for the first time in his career.

10/7 vs. Philadelphia: Forced a fumble on QB Michael Vick that was recovered by LB Larry Foote at the Eagles' 34-yard line.

10/11 at Tennessee: Intercepted QB Matt Hasselbeck in the fourth quarter and returned it four yards to the Tennessee 48-yard line, which set up a Steelers field goal.

11/4 at N.Y. Giants: Registered an 11-yard sack on QB Eli Manning on third down to force a punt early in the fourth quarter.

11/12 vs. Kansas City: Intercepted QB Matt Cassel and returned it 23 yards to the Chiefs' five-yard line on the Chiefs' second play in overtime to set up K Shaun Suisham's game-winning field goal.

11/25 at Cleveland: On the first drive of the game, intercepted QB Brandon Weeden's pass off DE Brett Keisel's deflection and returned it 53 yards for a touchdown... tied for the team-high with 13 tackles with S Ryan Clark.

12/9 vs. San Diego: Recorded 17 tackles...marked the most tackles by a Steelers player since LB James Farrior had 17 on December 3, 2006 vs. Tampa Bay.

12/16 at Dallas: Registered a sack on QB Tony Romo for a 13-yard loss in the third quarter.

12/23 vs. Cincinnati: Led the team with 10 tackles... registered 2.0 sacks on QB Andy Dalton...marked his second career two-sack game against the Bengals [10/19/08 at Cincinnati].

LAWRENCE TIMMONS

12/30 vs. Cleveland: Recorded 2.0 sacks on consecutive plays with less than two minutes remaining in the game...the first was an eight-yard loss, and the second was a sack and forced fumble...registered 2.0 or more sacks in back-to-back games for the first time in his career...marked his sixth career 2.0 sack game.

[16-16/1-1]: Started all 16 games for the first time in his career...four of those starts were at ROLB in place of injured LB James Harrison (Weeks 5-8)...he also started the lone postseason contest...recorded 91 tackles during the regular season, adding five tackles on special teams (one, 11/13 at

Cincinnati, 11/27 at Kansas City, 12/4 vs. Cincinnati,

9/11 at Baltimore: Had a team-high 10 tackles.

12/24 vs. St. Louis and 1/1 at Cleveland).

11/13 at Cincinnati: Recorded his first interception of the season early in the fourth quarter.

12/24 vs. St. Louis: Recorded a team-high nine tackles, to go along with one QB pressure and one pass breakup...recorded one sack for minus-11 yards.

1/1 at Cleveland: Recorded a sack for minus-two yards...marked the third time in his career he registered at least one sack in back-to-back games...he also forced his first career fumble on special teams.

AFC Wild Card Game 1/8 at Denver: Totaled six tackles and one QB pressure.

(16-15/3-3): Saw action in all 16 regular-season games, starting 15 of them...led the team with 149 tackles...had 3.0 sacks, two interceptions, two forced fumbles, two fumble recoveries and seven pass breakups...added four special teams tackles (two, 10/3 vs. Baltimore, and one, 9/12 vs. Atlanta and 11/14 vs. New England)...was part of a defense that held its opponents to an NFL-best and Steelers' team-record 62.8 rushing yards per game...started all three postseason contests...tied for the team lead with 21 tackles in the postseason, and one on special teams (1/15 vs. Baltimore).

9/19 at Tennessee: Totaled a game-high 15 tackles... also forced one fumble.

9/26 at Tampa Bay: Posted a sack in the second quarter.

10/3 vs. Baltimore: Recovered one fumble.

10/17 vs. Cleveland: Named AFC Defensive Player of the Week...tied for a team-high with 14 tackles...had 2.0 sacks and one interception.

11/8 at Cincinnati: Recorded his second interception of the season.

11/21 vs. Oakland: Recovered a fumble in the second quarter.

AFC Divisional Playoff 1/15 vs. Baltimore: Made his first postseason start at ILB...had a team-high nine tackles, to go along with two QB pressures.

AFC Championship Game 1/23 vs. N.Y. Jets: Recorded nine tackles, one QB pressure and two pass breakups.

(14-13): Played in 14 games, starting 13... inactive due to a hamstring injury 9/10 vs.

Tennessee and was inactive due to an ankle injury 11/9 at Denver...registered a single-season career-high 7.0 sacks...forced a single-season career-high four fumbles...added two special teams tackles (one, 9/27 at Cincinnati and 10/11 at Detroit).

10/11 at Detroit: Recorded seven tackles and one sack.

10/18 vs. Cleveland: Registered 2.0 sacks and two forced fumbles.

11/22 at Kansas City: Tallied four tackles, three QB pressures, one sack and one forced fumble.

11/29 at Baltimore: Registered 2.0 sacks and one forced fumble.

12/10 at Cleveland: Registered a season-high 13 tackles.

1/3 at Miami: Recorded seven tackles, one pass breakup and one sack.

[16-2/3-0]: Played in all 16 regular-season games, making his first two starts...recorded his first career interception 11/30 at New England and returned it 89 yards, the third-longest interception return in team history during the regular season...made eight tackles on special teams (one, 9/7 vs. Houston, 9/14 at Cleveland, 9/29 vs. Baltimore, 10/19 at Cincinnati, 10/26 vs. N.Y. Giants, 11/20 vs. Cincinnati, 12/14 at Baltimore, 12/28 vs. Cleveland)...played in all three postseason games...made three postseason tackles on special teams (one, 1/11 vs. San Diego, 1/18 vs. Baltimore and 2/1 vs. Arizona).

LAWRENCE TIMMONS

9/29 vs. Baltimore: Recorded his first career sack, taking down QB Joe Flacco in overtime.

10/19 at Cincinnati: Registered 2.0 sacks, the first game in his career with 2.0 sacks.

11/3 at Washington: Finished with four tackles and a sack.

11/30 at New England: Registered his first career interception, which he returned 89 yards to the Patriots' one-yard line in the fourth quarter.

12/7 vs. Dallas: Recovered a fumble on special teams.

12/14 at Baltimore: Forced the first fumble of his career when he sacked QB Joe Flacco on the Ravens' next-tolast-possession, knocking them out of field goal range.

AFC Championship Game 1/18 vs. Baltimore: Recovered the first fumble of his postseason career late in the fourth quarter.

2007

(16-0/1-0): Appeared in all 16 games and the lone postseason contest...tied for second on team with 12 special teams tackles (three, 9/16

vs. Buffalo, two, 9/23 vs. San Francisco and 12/2 vs. Cincinnati, and one, 9/9 at Cleveland, 10/7 vs. Seattle, 11/18 at N.Y. Jets. 12/16 vs. Jacksonville and 12/20 at St. Louis).

11/5 vs. Baltimore: Saw extensive action on special teams and recovered his first career fumble on special teams on a fumble forced by LB James Harrison.

11/26 vs. Miami: Recovered the first defensive fumble of his career.

Played in 38 games with 13 starts at COLLEGE Florida State (2004-06)...finished his career with 126 tackles, 22.5 TFLs and 8.0 sacks...was credited with eight quarterback pressures and recovered two fumbles, returning one 36 yards for a touchdown... recorded a 22-yard interception return for a touchdown and seven pass deflections...caused two fumbles, blocked four kicks and gained 94 yards with one touchdown on three blocked punt returns...blocked four total kicks (punts and field goals) during his career...added two blocked extra point attempts (vs. Duke and Clemson) in 2006 that were both returned for defensive scores, marking the first time in ACC history that a team did that twice in the same season...in 2006, was named All-American third-team and was an All-Atlantic Coast Conference first-team selection by The NFL Draft Report...majored in social sciences.

PERSONAL

Attended Wilson High School (Florence, S.C.), where he was named to Prep Star's Top 100 team, in addition to picking up Super Prep Elite 50 honors as a senior...earned Defensive Player of the Year honors and was the top prep prospect in the state of South Carolina his final campaign...played in the 2003 Shrine Bowl of the Carolinas that pitted the high school all-stars from North Carolina and the all-stars from South Carolina...earned all-state first team accolades in 2004 after amassing over 150 tackles and 2.0 sacks on defense, while recording 47 receptions for more than 800 yards with five touchdowns as a senior tight end...added all-state honors as a junior tight end with 42 receptions for 680 yards with 14 touchdowns, as he also recorded 95 tackles and 4.0 sacks on defense...son of Audrey and Lindsey Timmons...Full name: Lawrence Olajuwon Timmons.

Date	Opponent	GP	GS	T	AT	TOT	Sacks	Yds	Int/Yds	PD	FF	FR
9/10	at New England	1	1	2	1	3	0.0	0.0	0/0	1	0	0
9/20	SAN FRANCISCO	1	1	6	3	9	0.0	0.0	0/0	1	0	0
9/27	at St. Louis	1	1	2	5	7	0.0	0.0	0/0	0	0	0
10/1	BALTIMORE	1	1	10	1	11	1.0	0.0	0/0	0	0	0
10/12	at San Diego	1	1	4	4	8	0.0	0.0	0/0	1	0	0
10/18	ARIZONA	1	1	4	2	6	0.0	0.0	1/0	1	0	0
10/25	at Kansas City	1	1	7	3	10	0.5	3.5	0/0	0	0	0
11/1	CINCINNATI	1	1	2	2	4	0.0	0.0	0/0	1	0	0
11/8	OAKLAND	1	1	4	1	5	0.0	0.0	0/0	1	0	0
11/15	CLEVELAND	1	1	7	3	10	1.0	10.0	0/0	0	0	0
11/29	at Seattle	1	1	6	1	7	0.0	0.0	0/0	0	0	0
12/6	INDIANAPOLIS	1	1	7	1	8	0.0	0.0	0/0	0	0	0
12/13	at Cincinnati	1	1	4	4	8	0.0	0.0	0/0	0	0	0
12/20	DENVER	1	1	4	2	6	1.0	7.0	0/0	0	0	0
12/27	at Baltimore	1	1	1	6	7	0.0	0.0	0/0	0	0	0
1/3	at Cleveland	1	1	7	3	10	1.5	16.0	0/0	0	1	0
SEASON	N TOTALS	16	16	77	42	119	5.0	36.5	1/0	6	1	0

TIMMONS' 2015 GAME-BY-GAME STATISTICS (Continued) POSTSEASON Date Opponent GP GS T AT TOT Sacks Yds Int/Yds PD	FF 0 0 0 FF 0 0 0	
Nate Opponent GP GS T AT TOT Sacks Yds Int/Yds PD	0 0 0 FF 0	
/9 at Cincinnati 1 1 2 2 4 4 0.0 0.0 0/0 0/0 0 0/1/17 at Denver 1 1 5 1 6 0.0 0.0 0/0 0/0 0 0 0/0 0 0/0 0 0/0 0 0/0 0 0 0/0 0 0 0/0 0/0 0 0/0 0 0/0 0 0/0 0 0/0 0 0/0 0 0/0 0 0/0 0 0/0 0 0/0 0 0/0 0 0/0 0 0/	0 0 0 FF 0	
/17 at Denver 1 1 5 1 6 0.0 0.0 0.0 0/0 0 **OSTSEASON TOTALS** 2 2 7 3 10 0.0 0.0 0.0 0/0 0 **TIMMONS' 2014 GAME-BY-GAME STATISTICS** **Date Opponent GP GS T AT TOT Sacks Yds Int/Yds PD 1/7 CLEYELAND 1 1 6 2 8 0.0 0.0 0.0 0/0 1 //11 at Baltimore 1 1 10 2 12 0.0 0.0 0.0 0/0 0 //21 at Carolina 1 1 5 3 8 0.0 0.0 0.0 0/0 0 //28 TAMPA BAY 1 1 7 3 10 0.0 0.0 0.0 0/0 0 //28 TAMPA BAY 1 1 8 3 11 0.0 0.0 0.0 0/0 0	0 0 FF 0	
OSTSEASON TOTALS 2 2 7 3 10 0.0 0.0 0/0 0 TIMMONS' 2014 GAME-BY-GAME STATISTIOS ate Opponent GP GS T AT TOT Sacks Yds Int/Yds PD 7/7 CLEVELAND 1 1 6 2 8 0.0 0.0 0/0 1 1/1 at Baltimore 1 1 10 2 12 0.0 0.0 0/0 0 1/21 at Carolina 1 1 5 3 8 0.0 0.0 0/0 0 1/28 TAMPA BAY 1 1 7 3 10 0.0 0.0 0/0 0 0/5 at Jacksonville 1 1 8 3 11 0.0 0.0 0/0 0	O FF 0	
TILIMMONS' 2014 GAME-BY-GAME STATISTICS late Opponent GP GS T AT TOT Sacks Yds Int/Yds PD 1/7 CLEVELAND 1 1 6 2 8 0.0 0.0 0.0 0/0 1 1/11 at Baltimore 1 1 10 2 12 0.0 0.0 0.0 0/0 0 1/21 at Carolina 1 1 5 3 8 0.0 0.0 0.0 0/0 0 1/28 TAMPA BAY 1 1 7 3 10 0.0 0.0 0.0 0/0 0 1/28 TAMPA BAY 1 1 8 3 11 0.0 0.0 0.0 0/0 0	FF 0	
late Opponent GP GS T AT TOT Sacks Yds Int/Yds PD //7 CLEVELAND 1 1 6 2 8 0.0 0.0 0/0 1 //11 at Baltimore 1 1 10 2 12 0.0 0.0 0/0 0 //21 at Carolina 1 1 5 3 8 0.0 0.0 0/0 0/0 0 //28 TAMPA BAY 1 1 7 3 10 0.0 0.0 0/0 0 0/5 at Jacksonville 1 1 8 3 11 0.0 0.0 0/0 0/0	0	
//7 CLEVELAND 1 1 6 2 8 0.0 0.0 0/0 1 //11 at Baltimore 1 1 10 2 12 0.0 0.0 0/0 0 //21 at Carolina 1 1 5 3 8 0.0 0.0 0/0 0/0 0 //28 TAMPA BAY 1 1 7 3 10 0.0 0.0 0/0 0 //28 TAMPA BAY 1 1 8 3 11 0.0 0.0 0.0 0/0 0	0	
/11 at Baltimore 1 1 10 2 12 0.0 0.0 0/0 0/0 0/0 /21 at Carolina 1 1 5 3 8 0.0 0.0 0.0 0/0 0/0 /28 TAMPA BAY 1 1 7 3 10 0.0 0.0 0/0 0/0 0/5 at Jacksonville 1 1 8 3 11 0.0 0.0 0.0 0/0 0/0		
//21 at Carolina 1 1 5 3 8 0.0 0.0 0/0 0/0 0/0 //28 TAMPA BAY 1 1 7 3 10 0.0 0.0 0/0 0/0 0/5 at Jacksonville 1 1 8 3 11 0.0 0.0 0/0 0/0 0		
1/28 TAMPA BAY 1 1 7 3 10 0.0 0.0 0/0 0 0/5 at Jacksonville 1 1 8 3 11 0.0 0.0 0/0 0	0	
	0	
	0	
.0/12 at Cleveland 1 1 5 5 10 0.0 0.0 0/0 0	0	
.0/20 HOUSTON 1 1 11 1 12 1.0 1.0 0/0 0	0	
.0/26 INDIANAPOLIS 1 1 3 1 4 0.0 0.0 0/0 0	0	
.1/2 BALTIMORE 1 1 7 4 11 1.0 10.0 0/0 0	0	
1/9 at N.Y. Jets 1 1 7 6 13 0.0 0.0 0/0 0	0	
.1/17 atTennessee 1 1 3 0 3 0.0 0.0 0/0 0	0	
.1/30 NEW ORLEANS 1 1 3 2 5 0.0 0.0 0/0 0	0	
.2/7 at Cincinnati 1 1 2 3 5 0.0 0.0 0/0 1 .2/14 at Atlanta 1 1 2 3 5 0.0 0.0 0/0 0/0	0	
.2/14 at Atlanta 1 1 2 3 5 0.0 0.0 0/0 0 .2/21 KANSAS CITY 1 1 9 4 13 0.0 0.0 0/0 0	0	
.2/28 CINCINNATI 1 1 7 4 11 0.0 0.0 0/0 0	0	
EASON TOTALS 16 16 95 46 141 2.0 11.0 0/0 2	0	
OSTSEASON		
/3 BALTIMORE 1 1 3 4 7 0.0 0.0 0/0 0	0	
OSTSEASON TOTALS 1 1 3 4 7 0.0 0.0 0/0 0	0	
TIMMONS' 2013 GAME-BY-GAME STATISTICS		
late Opponent GP GS T AT TOT Sacks Yds Int/Yds PD	FF	
1/8 TENNESSEE 1 1 6 5 11 0.0 0.0 0/0 0	0	
0/16 at Cincinnati 1 1 7 1 8 0.0 0.0 0/0 0	0	
0/22 CHICAGO 1 1 7 3 10 0.0 0.0 0/0 1	0	
0/29 vs. Minnesota 1 1 3 4 7 0.0 0.0 0/0 1	0	
	0	
.0/20 BALTIMORE 1 1 17 3 20 0.0 0.0 0/0 0	0	
.0/20 BALTIMORE 1 1 17 3 20 0.0 0.0 0/0 0 .0/27 at Oakland 1 1 5 7 12 0.0 0.0 0/0 0	0 1	
.0/20 BALTIMORE 1 1 17 3 20 0.0 0.0 0/0 0 .0/27 at Oakland 1 1 5 7 12 0.0 0.0 0/0 0 .1/3 at New England 1 1 4 4 8 0.0 0.0 0/0 0	0 1 0	
.0/20 BALTIMORE 1 1 17 3 20 0.0 0.0 0/0 0 .0/27 at Oakland 1 1 5 7 12 0.0 0.0 0/0 0 .1/3 at New England 1 1 4 4 8 0.0 0.0 0/0 0 .1/10 BUFFALO 1 1 8 1 9 1.0 5.0 0/0 0	0 1 0	
0/20 BALTIMORE 1 1 17 3 20 0.0 0.0 0/0 0 0/27 at Oakland 1 1 5 7 12 0.0 0.0 0/0 0 1/3 at New England 1 1 4 4 8 0.0 0.0 0/0 0 1/10 BUFFALO 1 1 8 1 9 1.0 5.0 0/0 0 1/17 DETROIT 1 1 5 1 6 0.0 0.0 0/0 0/0	0 1 0 0	
1.0/20 BALTIMORE 1 1 17 3 20 0.0 0.0 0/0 0 1.0/27 at Oakland 1 1 5 7 12 0.0 0.0 0/0 0 1.1/3 at New England 1 1 4 4 8 0.0 0.0 0/0 0 1.1/10 BUFFALD 1 1 8 1 9 1.0 5.0 0/0 0 1.1/17 DETROIT 1 1 5 1 6 0.0 0.0 0/0 0 1.1/24 at Cleveland 1 1 5 2 7 0.0 0.0 0/0 0	0 1 0 0 0	
1.0/20 BALTIMORE 1 1 17 3 20 0.0 0.0 0/0 0/0 0.0/27 at Oakland 1 1 5 7 12 0.0 0.0 0/0 0 1.1/3 at New England 1 1 4 4 8 0.0 0.0 0/0 0 1.1/10 BUFFALO 1 1 8 1 9 1.0 5.0 0/0 0 1.1/17 DETROIT 1 1 5 1 6 0.0 0.0 0/0 0 1.1/24 at Cleveland 1 1 5 2 7 0.0 0.0 0/0 0 1.1/28 at Baltimore 1 1 6 3 9 0.0 0.0 0/0 0	0 1 0 0	
1.0/20 BALTIMORE 1 1 17 3 20 0.0 0.0 0/0 0/0 0/27 at Oakland 1 1 5 7 12 0.0 0.0 0/0 0 1.1/3 at New England 1 1 4 4 8 0.0 0.0 0/0 0 1.1/10 BUFFALO 1 1 8 1 9 1.0 5.0 0/0 0 1.1/17 DETROIT 1 1 5 1 6 0.0 0.0 0/0 0 1.1/24 at Cleveland 1 1 5 2 7 0.0 0.0 0/0 0 1.1/28 at Baltimore 1 1 6 3 9 0.0 0.0 0/0 0 2/8 MIAMI 1 1 4 2 6 0.0 0.0 0/0 0	0 1 0 0 0 0	
0/20 BALTIMORE 1 1 17 3 20 0.0 0.0 0/0 0 0/27 at Oakland 1 1 5 7 12 0.0 0.0 0/0 0 1/3 at New England 1 1 4 4 8 0.0 0.0 0/0 0 1/10 BUFFALO 1 1 8 1 9 1.0 5.0 0/0 0 1/17 DETROIT 1 1 5 1 6 0.0 0.0 0/0 0 1/24 at Cleveland 1 1 5 2 7 0.0 0.0 0/0 0 1/28 at Baltimore 1 1 6 3 9 0.0 0.0 0/0 0 2/8 MIAMI 1 1 4 2 6 0.0 0.0 0/0 0 2/15 CINCINNATI 1	0 1 0 0 0 0	
0/20 BALTIMORE 1 1 17 3 20 0.0 0.0 0/0 0 0/27 at Oakland 1 1 5 7 12 0.0 0.0 0/0 0 1/3 at New England 1 1 4 4 8 0.0 0.0 0/0 0 1/10 BUFFALO 1 1 8 1 9 1.0 5.0 0/0 0 1/17 DETROIT 1 1 5 1 6 0.0 0.0 0/0 0 1/24 at Cleveland 1 1 5 2 7 0.0 0.0 0/0 0 1/28 at Baltimore 1 1 4 2 6 0.0 0.0 0/0 0 2/8 MIAMI 1 1 4 2 6 0.0 0.0 0/0 0 2/15 CINCINNATI 1 1 8 2 10 1.0 7.0 0/0 0	0 1 0 0 0 0 0	
0/20 BALTIMORE 1 1 17 3 20 0.0 0.0 0/0 0 0/27 at Oakland 1 1 5 7 12 0.0 0.0 0/0 0 1/3 at New England 1 1 4 4 8 0.0 0.0 0/0 0 1/10 BUFFALO 1 1 8 1 9 1.0 5.0 0/0 0 1/17 DETROIT 1 1 5 1 6 0.0 0.0 0/0 0 1/24 at Cleveland 1 1 5 2 7 0.0 0.0 0/0 0 1/28 at Baltimore 1 1 6 3 9 0.0 0.0 0/0 0 2/8 MIAMI 1 1 4 2 6 0.0 0.0 0/0 0 2/15 CINCINNATI 1 1 8 2 10 1.0 7.0 0/0 0 2/29 CLEVELAND 1 1 9 3 12 1.0 12.0 1/3 0	0 1 0 0 0 0 0 0	
0/20 BALTIMORE 1 1 17 3 20 0.0 0.0 0/0 0 0/27 at Oakland 1 1 5 7 12 0.0 0.0 0/0 0 1/3 at New England 1 1 4 4 8 0.0 0.0 0/0 0 1/10 BUFFALO 1 1 8 1 9 1.0 5.0 0/0 0 1/17 DETROIT 1 1 5 1 6 0.0 0.0 0/0 0 1/24 at Cleveland 1 1 5 2 7 0.0 0.0 0/0 0 1/28 at Baltimore 1 1 6 3 9 0.0 0.0 0/0 0 2/8 MIAMI 1 1 4 2 6 0.0 0.0 0/0 0 2/15 CINCINNATI 1	0 1 0 0 0 0 0 0	
0/20 BALTIMORE 1 1 17 3 20 0.0 0.0 0/0 0 0/27 at Oakland 1 1 5 7 12 0.0 0.0 0/0 0 1/3 at New England 1 1 4 4 8 0.0 0.0 0/0 0 1/10 BUFFALO 1 1 8 1 9 1.0 5.0 0/0 0 1/17 DETROIT 1 1 5 1 6 0.0 0.0 0/0 0 1/28 at Cleveland 1 1 5 2 7 0.0 0.0 0/0 0 1/28 at Baltimore 1 1 6 3 9 0.0 0.0 0/0 0 2/15 CIKCININATI 1 1 4 2 6 0.0 0.0 0/0 0 2/22 at Green Bay <td< td=""><td>0 1 0 0 0 0 0 0 0 0 0</td><td></td></td<>	0 1 0 0 0 0 0 0 0 0 0	
0/20 BALTIMORE 1 1 17 3 20 0.0 0.0 0/0 0 0/27 at Oakland 1 1 5 7 12 0.0 0.0 0/0 0 1/3 at New England 1 1 4 4 8 0.0 0.0 0/0 0 1/10 BUFFALO 1 1 8 1 9 1.0 5.0 0/0 0 1/17 DETROIT 1 1 5 1 6 0.0 0.0 0/0 0 1/24 at Cleveland 1 1 5 2 7 0.0 0.0 0/0 0 2/8 MIAMI 1 1 4 2 6 0.0 0.0 0/0 0 2/15 CINCINNATI 1 1 5 5 10 0.0 0.0 0/0 0 2/22 at Geen Bay 1	0 1 0 0 0 0 0 0 0 0 0 0	
0/20 BALTIMORE 1 1 17 3 20 0.0 0.0 0/0 0 0/27 at Oakland 1 1 5 7 12 0.0 0.0 0/0 0 1/3 at New England 1 1 4 4 8 0.0 0.0 0/0 0 1/10 BUFFALO 1 1 8 1 9 1.0 5.0 0/0 0 1/17 DETROIT 1 1 5 1 6 0.0 0.0 0/0 0 1/24 at Cleveland 1 1 6 3 9 0.0 0.0 0/0 0 2/8 MIAMI 1 1 4 2 6 0.0 0.0 0/0 0 2/15 CINCINNATI 1 1 5 5 10 0.0 0.0 0/0 0 0 0/0 0 0	0 1 0 0 0 0 0 0 0 0 0 0 0 1 1	
0/20 BALTIMORE 1 1 17 3 20 0.0 0.0 0/0 0/0 0/27 at Oakland 1 1 5 7 12 0.0 0.0 0/0 0 1/3 at New England 1 1 4 4 8 0.0 0.0 0/0 0 1/10 BUFFALO 1 1 8 1 9 1.0 5.0 0/0 0 1/12 DETROIT 1 1 5 1 6 0.0 0.0 0/0 0 1/24 at Cleveland 1 1 5 2 7 0.0 0.0 0/0 0 2/8 MIAMI 1 1 4 2 6 0.0 0.0 0/0 0 2/15 CINCINNATI 1 1 5 5 10 0.0 0.0 0/0 0 2/229 CLEVELAND 1	0 1 0 0 0 0 0 0 0 0 0 0 0 0 1	
0/20 BALTIMORE 1 1 17 3 20 0.0 0.0 0/0 0 0/227 at Oakland 1 1 5 7 12 0.0 0.0 0/0 0 1/3 at New England 1 1 4 4 8 0.0 0.0 0/0 0 1/10 BUFFALO 1 1 8 1 9 1.0 5.0 0/0 0 1/17 DETROIT 1 1 5 1 6 0.0 0.0 0/0 0 1/24 at Cleveland 1 1 5 2 7 0.0 0.0 0/0 0 2/8 MIAMI 1 1 4 2 6 0.0 0.0 0/0 0 2/15 CIKCININATI 1 1 5 5 10 0.0 0.0 0/0 0 2/22 at Geen Bay 1	0 1 0 0 0 0 0 0 0 0 0 1	
0/20 BALTIMORE 1 1 17 3 20 0.0 0.0 0/0 0 0/27 at Oakland 1 1 5 7 12 0.0 0.0 0/0 0 1/3 at New England 1 1 4 4 8 0.0 0.0 0/0 0 1/10 BUFFALO 1 1 8 1 9 1.0 5.0 0/0 0 1/17 DETROIT 1 1 5 1 6 0.0 0.0 0/0 0 1/24 at Cleveland 1 1 5 2 7 0.0 0.0 0/0 0 2/8 MIAMI 1 1 4 2 6 0.0 0.0 0/0 0 2/15 CINCINNATI 1 1 5 5 10 0.0 0.0 0/0 0 2/22 CLEVELAND 1	0 1 0 0 0 0 0 0 0 0 0 1 1	
1	0 1 0 0 0 0 0 0 0 0 0 1	

11/4 at N.Y. Giants

1.0

11.0

0/0

LAWRENCE TIMMONS =

	Opponent	GP	GS	T	AT	TOT	Sacks	Yds	Int/Yds	PD	FF	FR
11/12	KANSAS CITY	1	1	4	3	7	0.0	0.0	1/23	2	0	(
11/18	BALTIMORE	1	1	5	5	10	0.0	0.0	0/0	0	0	(
11/25	at Cleveland	1	1	9	4	13	0.0	0.0	1/53t	0	0	(
12/2	at Baltimore	1	1	4	4	8	0.0	0.0	0/0	0	0	(
12/9	SAN DIEGO	1	1	14	3	17	0.0	0.0	0/0	0	0	(
12/16	at Dallas	1	1	6	1	7	1.0	13.0	0/0	0	0	C
12/23	CINCINNATI	1	1	8	2	10	2.0	11.0	0/0	0	0	0
12/30 SEASOI	CLEVELAND N TOTALS	1 16	1 16	7 93	1 41	8 134	2.0 6.0	16.0 51.0	0/0 3/80	0 3	1 2	1
JEAJUI	N IUIAL3	10	10	33	41	134	6.0	31.0	3/60	J	L	
TΙΜ	IMONS' 2011 GAI											
Date	Opponent	GP	GS	T	AT	TOT	Sacks	Yds	Int/Yds	PD	FF	FR
9/11	at Baltimore	1	1	10	0	10	0.0	0.0	0/0	0	0	0
9/18	SEATTLE	1	1	5	2	7	0.0	0.0	0/0	0	0	0
9/25	at Indianapolis	1	1	3	1	4	0.0	0.0	0/0	2	0	0
10/2	at Houston	1	1	3	2	5	0.0	0.0	0/0	1	0	0
10/9	TENNESSEE	1	1	4	1	5	0.0	0.0	0/0	1	0	0
10/16	JACKSONVILLE	1	1	0	1	1	0.0	0.0	0/0	0	0	C
10/23	at Arizona	1	1	4	0	4	0.0	0.0	0/0	0	0	0
10/30	NEW ENGLAND	1	1	2	0	2	0.0	0.0	0/0	0	0	C
11/6	BALTIMORE	1	1	1	1	2	0.0	0.0	0/0	0	0	0
11/13	at Cincinnati	1	1	4	1	5	0.0	0.0	1/0	0	0	0
11/27	at Kansas City	1	1	9	1	10	0.0	0.0	0/0	0	0	0
12/4	CINCINNATI	1	1	4	2	6	0.0	0.0	0/0	0	0	0
12/8	CLEVELAND	1	1	7	3	10	0.0	0.0	0/0	0	0	0
12/19	at San Francisco	1	1	6	0	6	0.0	0.0	0/0	0	0	0
12/24	ST. LOUIS	1	1	7	2	9	1.0	11.0	0/0	1	0	0
1/1	at Cleveland	1	1	5	0	5	1.0	2.0	0/0	1	0	0
SEASON	N TOTALS	16	16	74	17	91	2.0	13.0	1/0	6	0	0
POSTS 1/8	at Denver	1	1	5	1		0.0	0.0	0/0	0	0	0
	EASON TOTALS	1	1	5	1	6 6	0.0	0.0	0/0	0	0	0
	IIIONO!											
	IMONS' 2010 GA -											
Date	Opponent	GP	GS	T	AT	TOT	Sacks	Yds	Int/Yds	PD	FF	FR
9/12	ATLANTA	1	1	7	4	11	0.0	0.0	0/0	0	0	
9/12 9/19	at Tennessee	1	1	13	2	15	0.0	0.0	0/0	0	1	0
9/12 9/19 9/26	at Tennessee at Tampa Bay	1 1	1 1	13 5	2 7	15 12	0.0 1.0	0.0	0/0 0/0	0 1	1	0
9/12 9/19 9/26 10/3	at Tennessee at Tampa Bay BALTIMORE	1 1 1	1 1 1	13 5 10	2 7 5	15 12 15	0.0 1.0 0.0	0.0 0.0 0.0	0/0 0/0 0/0	0 1 0	1 0 0	0
9/12 9/19 9/26 10/3 10/17	at Tennessee at Tampa Bay BALTIMORE CLEVELAND	1 1 1	1 1 1	13 5 10 10	2 7 5 4	15 12 15 14	0.0 1.0 0.0 2.0	0.0 0.0 0.0 10.0	0/0 0/0 0/0 1/5	0 1 0	1 0 0	0 0 1
9/12 9/19 9/26 10/3 10/17 10/24	at Tennessee at Tampa Bay BALTIMORE CLEVELAND at Miami	1 1 1 1	1 1 1 1	13 5 10 10 4	2 7 5 4 1	15 12 15 14 5	0.0 1.0 0.0 2.0 0.0	0.0 0.0 0.0 10.0	0/0 0/0 0/0 1/5 0/0	0 1 0 0	1 0 0 0	0 0 1 0
9/12 9/19 9/26 10/3 10/17 10/24 10/31	at Tennessee at Tampa Bay BALTIMORE CLEVELAND at Miami at New Orleans	1 1 1 1 1	1 1 1 1 1	13 5 10 10 4 9	2 7 5 4 1 2	15 12 15 14 5	0.0 1.0 0.0 2.0 0.0	0.0 0.0 0.0 10.0 0.0	0/0 0/0 0/0 1/5 0/0 0/0	0 1 0 0 1	1 0 0 0 0	0 0 1 0 0
9/12 9/19 9/26 10/3 10/17 10/24 10/31 11/8	at Tennessee at Tampa Bay BALTIMORE CLEVELAND at Miami at New Orleans at Cincinnati	1 1 1 1 1	1 1 1 1 1 1	13 5 10 10 4 9	2 7 5 4 1 2 3	15 12 15 14 5 11	0.0 1.0 0.0 2.0 0.0 0.0	0.0 0.0 0.0 10.0 0.0 0.0	0/0 0/0 0/0 1/5 0/0 0/0 1/0	0 1 0 0 1 0	1 0 0 0 0 0	0 0 1 0 0 0
9/12 9/19 9/26 10/3 10/17 10/24 10/31 11/8 11/14	at Tennessee at Tampa Bay BALTIMORE CLEVELAND at Miami at New Orleans at Cincinnati NEW ENGLAND	1 1 1 1 1 1 1	1 1 1 1 1 1 1	13 5 10 10 4 9 4	2 7 5 4 1 2 3	15 12 15 14 5 11 7	0.0 1.0 0.0 2.0 0.0 0.0 0.0	0.0 0.0 0.0 10.0 0.0 0.0 0.0	0/0 0/0 0/0 1/5 0/0 0/0 1/0 0/0	0 1 0 0 1 0 2	1 0 0 0 0 0 0	0 0 1 0 0 0 0
9/12 9/19 9/26 10/3 10/17 10/24 10/31 11/8 11/14	at Tennessee at Tampa Bay BALTIMORE CLEVELAND at Miam at New Orleans at Cincinnati NEW ENGLAND OAKLAND	1 1 1 1 1 1 1 1	1 1 1 1 1 1 1 1	13 5 10 10 4 9 4 4 2	2 7 5 4 1 2 3 0	15 12 15 14 5 11 7 4	0.0 1.0 0.0 2.0 0.0 0.0 0.0 0.0	0.0 0.0 0.0 10.0 0.0 0.0 0.0 0.0	0/0 0/0 0/0 1/5 0/0 0/0 1/0 0/0	0 1 0 0 1 0 2 1	1 0 0 0 0 0 0 0	0 0 1 0 0 0 0 0
9/12 9/19 9/26 10/3 10/17 10/24 10/31 11/8 11/14 11/21 11/28	at Tennessee at Tampa Bay BALTIMORE CLEVELAND at Miami at New Orleans at Cincinnati NEW ENGLAND DAKLAND at Buffalo	1 1 1 1 1 1 1 1 1	1 1 1 1 1 1 1 1 1 0	13 5 10 10 4 9 4 4 2 7	2 7 5 4 1 2 3 0 2	15 12 15 14 5 11 7 4 4	0.0 1.0 0.0 2.0 0.0 0.0 0.0 0.0 0.0	0.0 0.0 0.0 10.0 0.0 0.0 0.0 0.0 0.0	0/0 0/0 0/0 1/5 0/0 0/0 1/0 0/0 0/0 0/0	0 1 0 0 1 0 2 1 1	1 0 0 0 0 0 0 0 0	000000000000000000000000000000000000000
9/12 9/19 9/26 10/3 10/17 10/24 10/31 11/8 11/14 11/21 11/28	at Tennessee at Tampa Bay BALTIMORE CLEVELAND at Miami at New Orleans at Cincinnati NEW ENGLAND OAKLAND at Buffalo at Baltimore	1 1 1 1 1 1 1 1 1 1	1 1 1 1 1 1 1 1 1 1 0	13 5 10 10 4 9 4 4 2 7 2	2 7 5 4 1 2 3 0 2 2 7	15 12 15 14 5 11 7 4 4 9	0.0 1.0 0.0 2.0 0.0 0.0 0.0 0.0 0.0 0.0	0.0 0.0 10.0 0.0 0.0 0.0 0.0 0.0 0.0 0.0	0/0 0/0 0/0 1/5 0/0 0/0 1/0 0/0 0/0 0/0 0/0	0 1 0 0 1 0 2 1 1 0	1 0 0 0 0 0 0 0	0 0 1 0 0 0 0 0
9/12 9/19 9/26 10/3 10/17 10/24 10/31 11/8 11/14 11/21 11/28 12/5 12/12	at Tennessee at Tampa Bay BALTIMORE CLEVELAND at Miami at New Orleans at Cincinnati NEW ENGLAND OAKLAND at Buffalo at Baltimore CINCINNATI	1 1 1 1 1 1 1 1 1 1 1 1	1 1 1 1 1 1 1 1 1 1 0 1	13 5 10 10 4 9 4 4 2 7 2	2 7 5 4 1 2 3 0 2 2 7 7	15 12 15 14 5 11 7 4 4 9 9	0.0 1.0 0.0 2.0 0.0 0.0 0.0 0.0 0.0 0.0 0.0	0.0 0.0 0.0 10.0 0.0 0.0 0.0 0.0 0.0 0.0	0/0 0/0 0/0 1/5 0/0 0/0 1/0 0/0 0/0 0/0 0/0 0/0	0 1 0 0 1 0 2 1 1 0 0	1 0 0 0 0 0 0 0 0	0 0 0 0 0 0 0 0 0
9/12 9/19 9/26 10/3 10/17 10/24 10/31 11/8 11/14 11/21 11/28 12/5 12/12	at Tennessee at Tampa Bay BALTIMORE CLEVELAND at Miami at New Orleans at Cincinnati NEW ENGLAND OAKLAND at Buffalo at Baltimore CINCINNATI N.Y. JETS	1 1 1 1 1 1 1 1 1 1 1 1 1 1	1 1 1 1 1 1 1 1 1 1 0 1	13 5 10 10 4 9 4 4 2 7 2 2 9	2 7 5 4 1 2 3 0 2 2 7 7	15 12 15 14 5 11 7 4 4 9 9	0.0 1.0 0.0 2.0 0.0 0.0 0.0 0.0 0.0 0.0 0.0 0	0.0 0.0 0.0 10.0 0.0 0.0 0.0 0.0 0.0 0.0	0/0 0/0 0/0 1/5 0/0 0/0 1/0 0/0 0/0 0/0 0/0 0/0	0 1 0 0 1 0 2 1 1 0 0 0	1 0 0 0 0 0 0 0 0 0	0 0 0 0 0 0 0 0 0 0 0 0 0 0 0 0 0 0 0
9/12 9/19 9/26 10/3 10/17 10/24 10/31 11/8 11/14 11/21 11/28 12/5 12/12 12/19 12/23	at Tennessee at Tampa Bay BALTIMORE CLEVELAND at Miami at New Orleans at Cincinnati NEW ENGLAND OAKLAND at Buffalo at Baltimore CINCINNATI NY. JETS CAROLINA	1 1 1 1 1 1 1 1 1 1 1 1 1 1 1 1 1	1 1 1 1 1 1 1 1 1 1 0 1 1 1	13 5 10 10 4 9 4 4 2 7 2 2 9	2 7 5 4 1 2 3 0 2 2 7 7 0 2	15 12 15 14 5 11 7 4 4 9 9 9	0.0 1.0 0.0 2.0 0.0 0.0 0.0 0.0 0.0 0.0 0.0 0	0.0 0.0 10.0 0.0 0.0 0.0 0.0 0.0 0.0 0.0	0/0 0/0 0/0 1/5 0/0 0/0 1/5 0/0 0/0 0/0 0/0 0/0 0/0 0/0 0/0 0/0 0	0 1 0 0 1 0 2 1 1 0 0 0 0	1 0 0 0 0 0 0 0 0 0 0	0 0 0 0 0 0 0 0 0 0 0 0 0 0 0 0 0 0 0
9/12 9/19 9/26 10/3 10/17 10/24 10/31 11/14 11/21 11/28 12/5 12/12 12/19 12/23 1/2	at Tennessee at Tampa Bay BALTIMORE CLEVELAND at Miami at New Orleans at Cincinnati NEW ENGLAND OAKLAND at Buffalo at Baltimore CINCINNATI N, JETS CAROLINA at Cleveland	1 1 1 1 1 1 1 1 1 1 1 1 1 1 1 1 1 1 1	1 1 1 1 1 1 1 1 1 0 1 1 1 1	13 5 10 10 4 9 4 4 2 7 2 2 9 3	2 7 5 4 1 2 3 0 2 2 7 0 2 1	15 12 15 14 5 11 7 4 4 9 9 9 9	0.0 1.0 0.0 2.0 0.0 0.0 0.0 0.0 0.0 0.0 0.0 0	0.0 0.0 10.0 0.0 10.0 0.0 0.0 0.0 0.0 0.	0/0 0/0 0/0 1/5 0/0 0/0 1/0 0/0 0/0 0/0 0/0 0/0 0/0 0/0	0 1 0 0 1 0 2 1 1 0 0 0 0 0	1 0 0 0 0 0 0 0 0 0 0 0	0 0 0 0 0 0 0 0 0 0 0 0 0 0 0 0 0 0 0
9/12 9/19 9/26 10/3 10/17 10/24 10/31 11/8 11/14 11/21 11/28 12/5 12/12 12/19 12/23 1/2	at Tennessee at Tampa Bay BALTIMORE CLEVELAND at Miami at New Orleans at Cincinnati NEW ENGLAND OAKLAND at Buffalo at Baltimore CINCINNATI NY. JETS CAROLINA at Cleveland	1 1 1 1 1 1 1 1 1 1 1 1 1 1 1 1 1	1 1 1 1 1 1 1 1 1 1 0 1 1 1	13 5 10 10 4 9 4 4 2 7 2 2 9	2 7 5 4 1 2 3 0 2 2 7 7 0 2	15 12 15 14 5 11 7 4 4 9 9 9	0.0 1.0 0.0 2.0 0.0 0.0 0.0 0.0 0.0 0.0 0.0 0	0.0 0.0 10.0 0.0 0.0 0.0 0.0 0.0 0.0 0.0	0/0 0/0 0/0 1/5 0/0 0/0 1/5 0/0 0/0 0/0 0/0 0/0 0/0 0/0 0/0 0/0 0	0 1 0 0 1 0 2 1 1 0 0 0 0	1 0 0 0 0 0 0 0 0 0 0	
99/12 99/19 99/19 99/26 10/3 10/17 110/24 110/31 111/4 111/21 111/28 12/5 12/12 12/19 12/23 1/2 SEASOI	at Tennessee at Tampa Bay BALTIMORE CLEVELAND at Miami at New Orleans at Cincinnati NEW ENGLAND OAKLAND at Buffalo at Baltimore CINCINNATI NY, JETS CAROLINA at Cleveland N TOTALS	1 1 1 1 1 1 1 1 1 1 1 1 1 1 1 1 1 1 1	1 1 1 1 1 1 1 1 0 1 1 1 1 1 1 1 1 1 1 1	13 5 10 10 4 9 4 4 2 7 2 2 9 3 9	2 7 5 4 1 2 3 0 2 2 7 7 0 2 1 4 4 4 1 4 4 4 7 7 8 8 8 9 9 1 1 1 1 1 1 1 1 1 1 1 1 1	15 12 15 14 5 11 7 4 4 9 9 9 9 5 10	0.0 1.0 0.0 2.0 0.0 0.0 0.0 0.0 0.0 0.0 0.0 0	0.0 0.0 0.0 10.0 0.0 0.0 0.0 0.0 0.0 0.0	0/0 0/0 0/0 1/5 0/0 0/0 1/5 0/0 0/0 1/0 0/0 0/0 0/0 0/0 0/0 0/0 0/0	0 1 0 0 1 1 0 2 1 1 0 0 0 0 1 1 0 0 0 0	1 0 0 0 0 0 0 0 0 0 0 0 0 0 0 0 0 0 0 0	0 0 0 1 1 0 0 0 0 0 0 0 0 0 0 0 0 0 0 0
9/12 9/19 9/19 9/26 10/3 10/17 10/24 11/03 11/18 11/14 11/21 11/28 12/5 12/12 12/19 12/23 1/2 SEASON 1/15	at Tennessee at Tampa Bay BALTIMORE CLEVELAND at Miami at New Orleans at Cincinnati NEW ENGLAND OAKLAND at Buffalo at Baltimore CINCINNATI N.Y. JETS CAROLINA at Cleveland N TOTALS EASON BALTIMORE	1 1 1 1 1 1 1 1 1 1 1 1 1 1 1 1 1 1 1	1 1 1 1 1 1 1 1 1 0 1 1 1 1 1 1 1 1 1 1	13 5 10 10 4 9 4 4 2 7 2 2 9 3 9	2 7 5 4 1 2 3 0 2 2 7 7 0 2 2 1 4 4 1 4 1 1 4 1 1 1 1 1 1 1 1 1 1	15 12 15 14 5 11 7 4 4 9 9 9 9 5 10 149	0.0 1.0 0.0 0.0 0.0 0.0 0.0 0.0 0.0 0.0	0.0 0.0 0.0 10.0 0.0 0.0 0.0 0.0 0.0 0.0	0/0 0/0 0/0 1/5 0/0 0/0 1/0 0/0 0/0 0/0 0/0 0/0 0/0 0/0	0 1 0 0 1 0 2 1 1 0 0 0 0 0 1 1 0 0 0 1 1 0 0 0 0	1 0 0 0 0 0 0 0 0 0 0 0 0 0 0 0 0	000000000000000000000000000000000000000
9/12 9/19 9/26 10/3 10/17 10/24 10/31 11/8 11/14 11/21 11/28 12/5 12/12 12/19 12/23 1/2	at Tennessee at Tampa Bay BALTIMORE CLEVELAND at Miami at New Orleans at Cincinnati NEW ENGLAND OAKLAND at Buffalo at Baltimore CINCINNATI NY, JETS CAROLINA at Cleveland N TOTALS	1 1 1 1 1 1 1 1 1 1 1 1 1 1 1 1 1 1 1	1 1 1 1 1 1 1 1 0 1 1 1 1 1 1 1 1 1 1 1	13 5 10 10 4 9 4 4 2 7 2 2 9 3 9	2 7 5 4 1 2 3 0 2 2 7 7 0 2 1 4 4 4 1 4 4 4 7 7 8 8 8 9 9 1 1 1 1 1 1 1 1 1 1 1 1 1	15 12 15 14 5 11 7 4 4 9 9 9 9 5 10	0.0 1.0 0.0 2.0 0.0 0.0 0.0 0.0 0.0 0.0 0.0 0	0.0 0.0 0.0 10.0 0.0 0.0 0.0 0.0 0.0 0.0	0/0 0/0 0/0 1/5 0/0 0/0 1/5 0/0 0/0 1/0 0/0 0/0 0/0 0/0 0/0 0/0 0/0	0 1 0 0 1 1 0 2 1 1 0 0 0 0 1 1 0 0 0 0	1 0 0 0 0 0 0 0 0 0 0 0 0 0 0 0 0 0 0 0	0 0 0 1 0 0 0 0 0 0 0 0 0 0 0 0 0 0 0 0

LAWRENCE TIMMONS

Date 9/10 9/20 9/27 10/4 10/11	OONS' 2009 GA Opponent TENNESSEE at Chicago	GP	GS	Т	AT	TOT	Sacks	Yds	Int/Yds	PD	FF	ED
9/10 9/20 9/27 10/4 10/11	TENNESSEE at Chicago			•								FR
9/20 9/27 10/4 10/11	at Chicago						INACTIVE					
9/27 10/4 10/11		1	0	2	0	2	0.0	0.0	0/0	2	0	0
10/4 10/11	at Cincinnati	1	1	3	2	5	0.0	0.0	0/0	1	0	0
	SAN DIEGO	1	1	2	0	2	0.0	0.0	0/0	2	0	0
10/18	at Detroit	1	1	6	1	7	1.0	13.0	0/0	0	0	0
	CLEVELAND	1	1	3	1	4	2.0	16.0	0/0	0	2	0
10/25	MINNESOTA	1	1	7	1	8	0.0	0.0	0/0	0	0	0
11/9	at Denver						INACTIVE					
11/15	CINCINNATI	1	1	5	6	11	0.0	0.0	0/0	0	0	0
11/22	at Kansas City	1	1	4	0	4	1.0	10.0	0/0	0	1	0
	at Baltimore	1	1	7	0	7	2.0	19.0	0/0	0	1	0
12/6	OAKLAND	1	1	3	5	8	0.0	0.0	0/0	2	0	0
12/10	at Cleveland	1	1	9	4	13	0.0	0.0	0/0	0	0	0
	GREEN BAY	1	1	4	0	4	0.0	0.0	0/0	0	0	0
	BALTIMORE	1	1	3	1	4	0.0	0.0	0/0	1	0	0
	at Miami	1	1	4	3	7	1.0	9.0	0/0	1	0	0
SEASON	TOTALS	14	13	62	24	86	7.0	67.0	0/0	6	4	0
TTMI	MONS' 2008 GA	MF-RV-	GAME ST	ATISTICS								
	Opponent	GP	GS	T	AT	TOT	Sacks	Yds	Int	PD	FF	FR
	HOUSTON	1	0	3	1	4	0.0	0.0	0/0	0	0	0
	at Cleveland	1	0	1	1	2	0.0	0.0	0/0	0	0	0
	at Philadelphia	1	0	3	0	3	0.0	0.0	0/0	0	0	0
	BALTIMORE	1	0	3	0	3	1.0	3.0	0/0	1	0	0
	at Jacksonville	1	0	2	1	3	0.0	0.0	0/0	0	0	0
	at Cincinnati	1	0	6	3	9	2.0	12.0	0/0	0	0	0
	N.Y. GIANTS	1	0	0	2	2	0.0	0.0	0/0	0	0	0
11/3	at Washington	1	0	3	1	4	1.0	14.0	0/0	0	0	0
11/9	INDIANAPOLIS	1	1	4	2	6	0.0	0.0	0/0	0	0	0
11/16	SAN DIEGO	1	0	2	1	3	0.0	0.0	0/0	0	0	0
11/20	CINCINNATI	1	0	2	1	3	0.0	0.0	0/0	0	0	0
11/30	at New England	1	0	3	2	5	0.0	0.0	1/89	0	0	0
12/7	DALLAS	1	0	2	1	3	0.0	0.0	0/0	0	0	1
12/14	at Baltimore	1	0	5	1	6	1.0	14.0	0/0	0	1	0
12/21	at Tennessee	1	0	3	0	3	0.0	0.0	0/0	0	0	0
12/28	CLEVELAND	1	1	7	5	12	0.0	0.0	0/0	0	0	0
SEASON	TOTALS	16	2	49	22	71	5.0	43.0	1/89	1	1	1
POSTSE												
	SAN DIEGO	1	0	2	0	2	0.0	0.0	0/0	0	0	0
	BALTIMORE	1	0	4	1	5	0.0	0.0	0/0	0	0	1
	vs. Arizona	1	0	4	0	4	0.0	0.0	0/0	0	0	0
POSTSEA	ASON TOTALS	3	0	10	1	11	0.0	0.0	0/0	0	0	1
TIMI	MONS' 2007 G/	ME-BY-	GAME ST	ATISTICS								
	Opponent	GP	GS	T	AT	TOT	Sacks	Yds	Int	PD	FF	FR
9/9	at Cleveland	1	0	0	0	0	0.0	0.0	0/0	0	0	0
	BUFFAL0	1	0	0	0	0	0.0	0.0	0/0	0	0	0
	SAN FRANCISCO	1	0	0	0	0	0.0	0.0	0/0	0	0	0
	at Arizona	1	0	0	0	0	0.0	0.0	0/0	0	0	0
	SEATTLE	1	0	0	0	0	0.0	0.0	0/0	0	0	0
	at Denver	1	0	0	0	0	0.0	0.0	0/0	0	0	0
	at Cincinnati	1	0	0	0	0	0.0	0.0	0/0	0	0	0
11/5	BALTIMORE	1	0	0	0	0	0.0	0.0	0/0	0	0	0
	CLEVELAND	1	0	0	0	0	0.0	0.0	0/0	0	0	0
	at N.Y. Jets	1	0	0	0	0	0.0	0.0	0/0	0	0	0
11/18												
11/18 11/26	MIAMI CINCINNATI	1	0	1 0	1 0	2	0.0 0.0	0.0	0/0 0/0	0	0	1

LAWRENCE TIMMONS =

TIN												
Date	Opponent	GP	GS	T	AT	TOT	Sacks	Yds	Int	PD	FF	FR
12/9	at New England	1	0	0	0	0	0.0	0.0	0/0	0	0	0
12/16	JACKSONVILLE	1	0	0	0	0	0.0	0.0	0/0	0	0	0
12/20	at St. Louis	1	0	0	0	0	0.0	0.0	0/0	0	0	0
12/30	at Baltimore	1	0	0	0	0	0.0	0.0	0/0	0	0	0
SEASO	N TOTALS	16	0	1	1	2	0.0	0.0	0/0	0	0	1
POSTS	SEASON											
1/8	JACKSONVILLE	1	0	0	0	0	0.0	0.0	0/0	0	0	0
POTSE	ASON TOTALS	1	0	0	0	0	0.0	0.0	0/0	0	0	0
Year	IMONS' CAREER Team	GP GP	GS	-								
2007					AT	TOT	Sacks	Yds	Int/Yds	PD	FF	FR
	Pittshurgh			T 1	AT 1	TOT 2	Sacks n n	Yds n n	Int/Yds	PD N	FF N	FR 1
	Pittsburgh Pittsburgh	16	0	1	1	2	0.0	0.0	0/0	0	0	1
2008	Pittsburgh	16 16	0	1 49	1 22	2 71	0.0 5.0	0.0 43.0	0/0 1/89	0 1	0 1	1 0
2008 2009	Pittsburgh Pittsburgh	16 16 14	0 2 13	1 49 62	1 22 24	2 71 86	0.0 5.0 7.0	0.0 43.0 67.0	0/0 1/89 0/0	0 1 6	0 1 4	1 0 0
2008 2009 2010	Pittsburgh Pittsburgh Pittsburgh	16 16 14 16	0 2 13 15	1 49 62 100	1 22 24 49	2 71 86 149	0.0 5.0 7.0 3.0	0.0 43.0 67.0 10.0	0/0 1/89 0/0 2/5	0 1 6 7	0 1 4 2	1 0 0 2
2008 2009 2010 2011	Pittsburgh Pittsburgh Pittsburgh Pittsburgh	16 16 14 16 16	0 2 13 15	1 49 62 100 74	1 22 24 49 17	2 71 86 149 91	0.0 5.0 7.0 3.0 2.0	0.0 43.0 67.0 10.0 13.0	0/0 1/89 0/0 2/5 1/0	0 1 6 7 6	0 1 4 2	1 0 0 2 0
2008 2009 2010 2011 2012	Pittsburgh Pittsburgh Pittsburgh Pittsburgh Pittsburgh	16 16 14 16 16 16	0 2 13 15 16	1 49 62 100 74 93	1 22 24 49 17 41	2 71 86 149 91 134	0.0 5.0 7.0 3.0 2.0 6.0	0.0 43.0 67.0 10.0 13.0 51.0	0/0 1/89 0/0 2/5 1/0 3/80	0 1 6 7 6 3	0 1 4 2 0 2	1 0 0 2 0
2008 2009 2010 2011 2012 2013	Pittsburgh Pittsburgh Pittsburgh Pittsburgh Pittsburgh Pittsburgh	16 16 14 16 16 16	0 2 13 15 16 16	1 49 62 100 74 93 105	1 22 24 49 17 41 50	2 71 86 149 91 134 155	0.0 5.0 7.0 3.0 2.0 6.0 3.0	0.0 43.0 67.0 10.0 13.0 51.0 24.0	0/0 1/89 0/0 2/5 1/0 3/80 2/26	0 1 6 7 6 3 2	0 1 4 2 0 2	1 0 0 2 0 1
2008 2009 2010 2011 2012	Pittsburgh Pittsburgh Pittsburgh Pittsburgh Pittsburgh	16 16 14 16 16 16	0 2 13 15 16	1 49 62 100 74 93	1 22 24 49 17 41	2 71 86 149 91 134	0.0 5.0 7.0 3.0 2.0 6.0	0.0 43.0 67.0 10.0 13.0 51.0	0/0 1/89 0/0 2/5 1/0 3/80	0 1 6 7 6 3	0 1 4 2 0 2	1 0 0 2 0

Career Special Teams Tackles (31): 12 in '07, 8 in '08, 2 in '09, 4 in '10 and 5 in '11.

656

292

110

Additional Statistics: Returned an interception 53 yards for his first career touchdown 11/25/13 at Cleveland...forced a fumble on special teams 1/1/12 at Cleveland...recovered a fumble on special teams 12/7/08 vs. Dallas and 11/5/07 vs. Baltimore.

948

33.0

255.5

10/200

33

REGULAR-SEASON SINGLE-GAME HIGHS:

142

Total Tackles: 20, vs. Baltimore, 10/20/13; Solo Tackles: 17, vs. Baltimore, 10/20/13; Sacks: 2.0, six times, last vs. Cleveland, 12/30/12; Sack Yards: 19.0, at Baltimore, 11/29/09; Interceptions: 1, 10 times, last vs. Arizona, 10/18/15; Interception Yards: 89, at New England, 11/30/08; Passes Defensed: 2, six times, last vs. Kansas City, 11/12/12; Forced Fumbles: 2, at Cleveland, 10/18/09; Fumble Recoveries: 1, five times, last vs. Detroit, 11/17/13.

POSTSEASON

NFL TOTALS

Year	Team	GP	GS	Т	AT	TOT	Sacks	Yds	Int/Yds	PD	FF	FR
2007	Pittsburgh	1	0	0	0	0	0.0	0.0	0/0	0	0	0
2008	Pittsburgh	3	0	10	1	11	0.0	0.0	0/0	0	0	1
2010	Pittsburgh	3	3	16	5	21	0.0	0.0	0/0	2	0	0
2011	Pittsburgh	1	1	5	1	6	0.0	0.0	0/0	0	0	0
2014	Pittsburgh	1	1	3	4	7	0.0	0.0	0/0	0	0	0
2015	Pittsburgh	2	2	7	3	10	0.0	0.0	0/0	0	0	0
NFL TO	ITALS	11	7	41	14	55	0.0	0.0	0/0	2	0	1

Career Postseason Special Teams Tackles (4): 3 in '08 and 1 in '10.



FITZGERALD TOUSSAINT **rb**

HEIGHT: 5-9 WEIGHT: 204 COLLEGE: Michigan BORN: May 4, 1990 BIRTHPLACE: Youngstown, Ohio HOWACQUIRED: FA – '15 NFLEXPERIENCE: 3rd year

PRO (9-0/4-1): Promoted to the Steelers' active roster on November 27, 2015...signed to the

Steelers' practice squad on September 7, 2015... released by the Baltimore Ravens on September 5, 2015...re-signed with the Ravens as an exclusive rights free agent on April 29, 2015...added to the Ravens' active roster from the Ravens' practice squad on December 13, 2014,...added to the Ravens' practice squad on September 25, 2014...released by the Ravens on September 23, 2014...added to the Ravens' active roster from the Ravens' practice squad on September 20, 2014...added to the Ravens' practice squad on September 9, 2014...released by the Ravens on September 8, 2014...added to the Ravens' active roster from the Ravens' practice squad on September 6, 2014...added to the Ravens' practice squad on August 31, 2014...released by the Ravens on August 30, 2014... originally signed with the Ravens as an undrafted rookie free agent on May 29, 2014.

[5-0/2-1] (PIT): Played in five regularseason games...made appearances in both postseason games, starting his first-ever playoff game 1/17 at Denver...tallied regular-season single-game career highs in rushes (12) and rushing yards (24) at Cleveland on 1/3...recorded his first career tackle on special teams 12/27 at Baltimore...promoted to the Steelers' active roster from the Steelers' practice squad on November 27, 2015...inactive 11/29 at Seattle.

12/6 vs. Indianapolis: Made his Steelers' debut.

AFC Wild Card Game 1/9 at Cincinnati: Made his Steelers' postseason debut, recording 118 scrimmage yards [60 receiving and 58 rushing]...became the third Steel-

ers' running back to record 50 rushing yards and 50 receiving yards in a single postseason game.

AFC Divisional Playoff 1/17 at Denver: Recorded a one-yard touchdown run, his first career postseason touchdown.

[4-0/2-0] (BAL): Saw action in four games during the regular season and both post-season contests...also spent time on the Ravens' practice squad...rushed six times for 12 yards, and recorded three receptions for 27 yards in the regular season.

COLLEGE

A four-year letterman at Michigan... appeared in 40 agmes with 31 starts

(2009-13)...totaled 2,290 yards on 510 carries with 28 rushing touchdowns...added 31 receptions for 298 yards with two receiving touchdowns...totaled a careerhigh 13 rushing touchdowns in 2013...in 2011, earned All-Big Ten honorable mention honors as he rushed for a career-high 1,041 yards...majored in general studies.

PERSONAL

Attended Liberty High School (Youngstown, Ohio)... was a three-time

all-conference selection in his career, as he carried 455 times for 4,690 yards with 65 touchdowns during his career...rushed for 2,239 yards on 241 carries and scored 28 touchdowns as a senior...named all-conference, all-county and all-district as a senior...named Division III all-state his senior year...the 2008 Trumbull County Player of the Year...named Ohio Division III Co-Offensive Player of the Year and the Youngstown Vindicator Offensive Player of the Year his senior season...named all-Ohio first team during his senior year...also lettered in track and field...Full name: Fitzgerald DAndre Toussaint.

TOU	SSAINT'S 20	15 GAM	E-BY-GAM	IE STATIS	STICS								
				RUS	SHING					REC	CEIVING		
Date	Opponent	GP	GS	Att	Yds	Avg	Lg	TD	No	Yds	Avg	Lg	TD
9/10	at New England						PRACTI	CE SQUAD					
9/20	SAN FRANCISCO						PRACTI	CE SQUAD					
9/27	at St. Louis						PRACTI	CE SQUAD					
10/1	BALTIMORE						PRACTI	CE SQUAD					
10/12	at San Diego						PRACTI	CE SQUAD					
10/18	ARIZONA						PRACTI	CE SQUAD					

FITZGERALD TOUSSAIN

ITZGE	RALD TOUSSAIN	T —											
TOU	SSAINT'S 201	5 GAN	IE-BY-G <i>A</i>	ME STAT	ISTICS (C	ontinued)							
										DE	CEIVING		
n-4-	0	CD	cc		JSHING	A		TD	N-		CEIVING		
Date	Opponent	GP	GS	Att	Yds	Avg	Lg	TD	No	Yds	Avg	Lg	
10/25	at Kansas City							ICE SQUAD					
1/1	CINCINNATI							ICE SQUAD					
1/8	OAKLAND							ICE SQUAD					
	CLEVELAND							ICE SQUAD					
1/29	at Seattle							ACTIVE		_		_	
2/6	INDIANAPOLIS	1	0	4	12	3.0	7	0	0	0	0.0	0	
2/13		1	0	0	0	0.0	0	0	0	0	0.0	0	
	DENVER	1	0	0	0	0.0	0	0	0	0	0.0	0	
	at Baltimore	1	0	2	6	3.0	5	0	0	0	0.0	0	
/3	at Cleveland	1	0	12	24	2.0	5	0	0	0	0.0	0	
EASO!	N TOTALS	5	0	18	42	2.3	7	0	0	0	0.0	0	
	EASON												
/9	at Cincinnati	1	0	17	58	3.4	9	0	4	60	15.0	27	
/17	at Denver	1	1	12	39	3.3	15	1	3	2	0.7	2	
OSTSI	EASON TOTALS	2	1	29	97	3.3	15	1	7	62	8.9	27	
TNII	SSAINT'S 201	A GAN	IF-RV-G/	MF STAT	POLICE								ı
	OUNTIVI O LO	TUAN	IL DI GA		ISHING					DE	CEIVING		
ate	Opponent	GP	GS	Att	Yds	Avg	Lg	TD	No	Yds	Avg	Lg	
/7	CINCINNATI	•		,,,,				ACTIVE				-6	
/11	PITTSBURGH							ICE SOUAD					
/21	at Cleveland	1	0	0	0	0.0	0	0	0	0	0.0	0	
/28	CAROLINA	-	Ū	U	Ū	0.0		ICE SOUAD	U	Ū	0.0	U	
0/5	at Indianapolis							ICE SQUAD					
0/12								ICE SOUAD					
0/12	1 3							ICE SOUAD					
	at Cincinnati							ICE SOUAD					
1/2	at Pittsburgh							ICE SQUAD					
1/9	TENNESSEE							ICE SOUAD					
1/24								ICE SQUAD					
1/30	SAN DIEGO							ICE SQUAD					
2/7	at Miami							ICE SQUAD					
	JACKSONVILLE	1	0	0	0	0.0	0	0	0	0	0.0	0	
	at Houston	1	0	4	11	2.8	12	0	2	20	10.0	15	
	CLEVELAND	1	0	2	1	0.5	1	0	1	7	7.0	7	
	N TOTALS	4	0	6	12	2.0	12	0	3	27	9.0	15	
		•						<u> </u>			0.0		
/3	at Pittsburgh	1	0	0	0	0.0	0	0	0	0	0.0	0	_
/10	at New England	1	0	2	5	2.5	3	0	1	-7	-7.0	-7	
	EASON TOTALS	2	0	2	5	2.5	3	0	1	-7	-7.0	-7	
				_									
(I)I	SSAINT'S CAI	REERI	TOTALS										
EGUI	LAR SEASON												
ear	Team	GP	GS	RL Att	JSHING Yds	A	1	TD	No	RE Yds	CEIVING	1	
014	Baltimore	4	0	6	12	Avg 2.0	Lg 12	0	3	27	Avg 9.0	Lg 15	
014	Pittsburgh	5	0	18	42	2.3	7	0	0	0	0.0	13	
013 FL TO		9	0	24	54	2.3	12	0	3	27	9.0	15	
	ERS TOTALS					2.3	7		0			0	
	Special Teams Tac						•				0.0		
	•		,										
0515	EASON			RI	JSHING					RF	CEIVING		-
ear	Team	GP	GS	Att	Yds	Avg	Lg	TD	No	Yds	Avg	Lg	
014		2	0	2	5	2.5	3	0	1	-7	-7.0	-7	
015		2	1	29	97	3.3	15	1	7	62	8.9	27	
FL TO		4	1	31	102	3.3	15	1	8	55	6.9	27	
	ERS TOTALS	2	1	29	97	3.3	15	1	7	62	8.9	27	
_													-



STEPHON TUITT DE

HEIGHT: 6-6 WEIGHT: 303 **COLLEGE:** Notre Dame BORN: May 23, 1993 BIRTHPLACE: Miami, Fla. HOW ACQUIRED: D2 - '14 (#46) NFL EXPERIENCE: 3rd year

(30-18/3-3): Drafted by the Steelers in the PRO second round (46th overall) of the 2014

NFL Draft.

[14-14/2-2]: Started 14 regular-season 2015 games and both postseason contests...inactive due to a right knee injury 10/25 at Kansas City and 11/1 vs. Cincinnati...set single-season career-highs in tackles (54) and sacks (6.5) during the regular season.

9/20 vs. San Francisco: Recorded his first career multisack game (1.5).

9/27 at St. Louis: Recorded a sack...marked the first time he recorded a sack in back-to-back games in his career.

10/1 vs. Baltimore: Sacked QB Joe Flacco in the first quarter, extending his sack streak to three games... added a career-high 10 tackles.

11/15 vs. Cleveland: Sacked QB Johnny Manziel for an eight-yard loss.

12/13 at Cincinnati: Picked off QB Andy Dalton on the Bengals' first drive...marked his first career interception and the first interception by a Steelers' defensive end since Brett Keisel in 2014...became the fifth Steelers' defensive end to record an interception against Cincinnati.

1/3 at Cleveland: Recorded his second career multisack game, taking down QB Austin Davis twice.

(16-4/1-1): Saw action in all 16 games with four starts (Weeks 14-17) during the regular season...started in his postseason debut in the AFC

Wild Card Game vs. Baltimore. 9/7 vs. Cleveland: Made his NFL debut.

12/7 at Cincinnati: Made his first career start.

12/21 vs. Kansas City: Recorded his first career forced fumble on RB Jamaal Charles that was recovered by LB Vince Williams...also registered his first career sack at the two-minute warning in the fourth quarter.

AFC Wild Card Game 1/3 vs. Baltimore: Recovered his first career fumble in the postseason.

COLLEGE

Started 29-of-35 games at Notre Dame (2011-13)...finished with 127 tackles,

25.0 TFLs, 21.5 sacks and 27 quarterback pressures... caused four fumbles and recovered another that he advanced 77 yards for a touchdown...deflected four passes, intercepted another in the end zone for a score and blocked one kick...his 21.5 sacks ranked fourth in school history at the time of his departure...his 77-yard fumble return for a touchdown vs. Navy in 2012 was the second-longest in school history at the time of his departure...recipient of the Notre Dame Moose Krause Lineman of the Year in 2013...in 2012, was named All-American first-team by ESPN.com, Athlon Sports, Sports Illustrated and CBS Sports, adding second-team accolades from the Walter Camp Foundation, the Associated Press and The Sporting News, along with honorable mention honors from Pro Football Weekly...majored in anthropology.

PERSONAL

Attended Monroe Area High School (Monroe, Ga.)...named Georgia Class

3A all-state first team by the Atlanta Journal-Constitution in 2010...was one of four Georgia players to be named to All-Southern team by the Orlando Sentinel as a defensive end...led Monroe High to an 11-2 record and a third-round appearance in the Georgia Class AAA state playoffs during his senior season, after the team had finished a combined 0-20 the previous two seasons...received first-team all-Georgia Region 8-AAA accolades after he posted 56 tackles, 24.0 TFLs, 10.0 sacks, four forced fumbles and two fumble recoveries... closed out his career by playing in U.S. Army All-American Bowl in San Antonio and in the Team USA vs. The World All-Star Game in Austin, Texas...son of Tamara Tuitt...Full name: Stephon Jakiel Tuitt.

STEPHON TUITT -

Date	Opponent	GP	GS	T	AT	TOT	Sacks	Yds	Int/Yds	PD	FF	FF
9/10	at New England	1	1	0	1	1	0.0	0.0	0/0	0	0	- 1
9/20	SAN FRANCISCO	1	1	2	2	4	1.5	7.0	0/0	0	0	
9/27	at St. Louis	1	1	5	2	7	1.0	2.0	0/0	0	0	
10/1	BALTIMORE	1	1	10	0	10	1.0	5.0	0/0	0	0	- 1
10/12		1	1	3	1	4	0.0	0.0	0/0	0	0	- 1
10/18		1	1	1	0	1	0.0	0.0	0/0	0	0	(
10/25	3						INACTIVE					
11/1	CINCINNATI						INACTIVE					
11/8	OAKLAND	1	1	2	1	3	0.0	0.0	0/0	0	0	- 1
11/15		1	1	2	0	2	1.0	8.0	0/0	0	0	- 1
11/29		1	1	2	2	4	0.0	0.0	0/0	0	0	(
12/6	INDIANAPOLIS	1	1	0	1	1	0.0	0.0	0/0	0	0	(
12/13		1	1	1	1	2	0.0	0.0	1/3	1	0	(
12/20		1	1	5	0	5	0.0	0.0	0/0	0	0	(
12/27		1	1	3	3	6	0.0	0.0	0/0	0	0	(
1/3	at Cleveland	1	1	3	1	4	2.0	16.0	0/0	0	0	- 1
SEASO	N TOTALS	14	14	39	15	54	6.5	38.0	1/3	1	0	(
POSTS	SEASON											
1/9	at Cincinnati	1	1	2	1	3	0.0	0.0	0/0	0	0	(
1/17	at Denver	1	1	2	2	4	0.0	0.0	0/0	0	0	(
POSTS	EASON TOTALS	2	2	4	3	7	0.0	0.0	0/0	0	0	(
TUI	TT'S 2014 GAME-	BY-GAM	E STATIS	TICS								
Date	Opponent	GP	GS	T	AT	TOT	Sacks	Yds	Int/Yds	PD	FF	FI
9/7	CLEVELAND	1	0	0	1	1	0.0	0.0	0/0	0	0	(
9/11	at Baltimore	1	0	0	0	0	0.0	0.0	0/0	0	0	1
9/21	at Carolina	1	0	0	0	0	0.0	0.0	0/0	0	0	- 1
9/28	TAMPA BAY	1	0	0	0	0	0.0	0.0	0/0	0	0	1
10/5	at Jacksonville	1	0	0	0	0	0.0	0.0	0/0	0	0	- 1
10/12		1	0	0	1	1	0.0	0.0	0/0	0	0	- 1
10/20		1	0	0	0	0	0.0	0.0	0/0	0	0	- 1
10/26		1	0	0	0	0	0.0	0.0	0/0	0	0	- 1
11/2	BALTIMORE	1	0	1	1	2	0.0	0.0	0/0	0	0	- (
11/9	at N.Y. Jets	1	0	0	1	1	0.0	0.0	0/0	0	0	- (
11/17	at Tennessee	1	0	0	0	0	0.0	0.0	0/0	0	0	- (
11/30		1	0	1	0	1	0.0	0.0	0/0	0	0	- (
12/7	at Cincinnati	1	1	1	1	2	0.0	0.0	0/0	0	0	- (
12/14		1	1	2	1	3	0.0	0.0	0/0	0	0	- 1
12/21		1	1	3	0	3	1.0	4.0	0/0	0	1	- (
	CINCINNATI	1	1	3	0	3	0.0	0.0	0/0	0	0	- 1
	N TOTALS	16	4	11	6	17	1.0	4.0	0/0	0	1	- 1
POSTS	BALTIMORE	1	1	2	0	2	0.0	0.0	0/0	0	0	
1/2	EASON TOTALS	1	1	2	0	2	0.0	0.0	0/0	0	0	
1/3 POSTS		-			·	_	0.0	0.0	0,0			
POSTS TUI	TT'S CAREER TOT	ALS										
TUI REGU	TT'S CAREER TOT Lar Season		GS	т	ΔΤ	TOT	Sanks	Yde	Int/Yds	PN	FF	FI
TUI REGU Year	TT'S CAREER TOT Lar Season Team	GP	GS 4	T 11	AT 6	TOT 17	Sacks	Yds 4 N	Int/Yds	PD n	FF 1	FF
TUI REGU	TT'S CAREER TOT Lar Season		GS 4 14	T 11 39	AT 6 15	TOT 17 54	Sacks 1.0 6.5	Yds 4.0 38.0	Int/Yds 0/0 1/3	PD 0 1	FF 1 0	

REGULAR-SEASON SINGLE-GAME HIGHS:

Total Tackles: 10, vs. Baltimore, 10/1/15; Solo Tackles: 10, vs. Baltimore, 10/1/15; Sacks: 2.0, at Cleveland, 1/3/16; Sack Yards: 16.0, at Cleveland, 1/3/16; Passes Defensed: 1, at Cincinnati, 12/13/15; Forced Fumbles: 1, vs. Kansas City, 12/21/14; Fumble Recoveries: N/A.

POSTS	EASON											
Year	Team	GP	GS	T	AT	TOT	Sacks	Yds	Int/Yds	PD	FF	FR
2014	Pittsburgh	1	1	2	0	2	0.0	0.0	0/0	0	0	1
2015	Pittsburgh	2	2	4	3	7	0.0	0.0	0/0	0	0	0
NFL TO	TALS	3	3	6	3	9	0.0	0.0	0/0	0	0	1



DUSTIN VAUGHAN QB

HEIGHT: 6-5 WEIGHT: 220 COLLEGE: West Texas A&M BORN: Jan. 27, 1991 BIRTHPLACE: Corpus Christi, Texas HOWACQUIRED: FA – '16 NFLEXPERIENCE: 2nd Year

(0-0/0-0): Signed a Reserve/Future Contract with the Steelers on January 22, 2016... released from the Buffalo Bills' practice squad on October 19, 2015...signed to the Bills' practice squad on September 23, 2015...released by the Dallas Cowboys on September 5, 2015...originally signed with the Cowboys as an undrafted rookie free agent on May 12, 2014.

2015

(0-0) (BUF): Spent time on the Bills' practice squad.

(0-0/0-0) (DAL): Was inactive for 15 regular-season games (dressed but did not play for one regular-season game) and was inactive for both postseason games.

COLLEGE

Set West Texas A&M records with 10,525 passing yards and 123 passing touchdowns during his three-year career (2011-13)...set the

all-time Division II single-season record with 5,401 passing yards as a senior in 2013...as a junior in 2012, helped lead his team to the NCAA Semifinal for the first time in school history, while being named Lone Star Conference Offensive Player of the Year, first team all-conference, LSC Academic Player of the Year and earned Capital One/CoSIDA Academic Player of the Year for Division II Football...graduated with a degree in biology and pre-med.

PERSONAL

Attended Calallen High School (Corpus Christi, Texas)...earned first team all-

District 31-4A honors as both a quarterback and punter...earned all-Metro and all-South Texas honors... an all-State academic selection, graduated in the top 10 of his class and was a member of the National Honor Society...also played basketball and baseball in high school, being named a basketball newcomer of the year and helping his baseball team to a class 4A state championship...son of Scott and Gina Vaughan.



ROSS VENTRONE **s**

HEIGHT: 5-8
WEIGHT: 198
COLLEGE: Villanova
BORN: Sept. 27, 1986

BIRTHPLACE: Bridgeville, Pa. HOWACQUIRED: FA – '15 NFLEXPERIENCE: 4th year

(23-0/3-0): Activated to the Steelers' active roster from the Steelers' practice squad on January 1, 2016...signed to the Steelers' practice squad on December 29, 2015...released from the New England Patriots' practice squad on November 18, 2015... added to the Patriots' practice squad on November 18, 2015...released by the Steelers on October 13, 2015... promoted to the Steelers' active roster from the Steelers' practice squad on October 11, 2014...signed to the Steelers' practice squad on August 31, 2014... released by the Steelers on August 30, 2014...signed a Reserve/Future contract with the Steelers on December 31, 2013...signed to the Steelers' practice squad on December 13, 2013...released by the Steelers on

August 31, 2013...signed a Reserve/Future contract with the Steelers on January 2, 2013...released by the Patriots on August 27, 2012...signed by the Patriots to a Reserve/Future contract on February 7, 2012... added to the Patriots' practice squad on December 28, 2011...released by the Patriots on December 26, 2011... signed to the Patriots' active roster from the Patriots' practice squad on December 17, 2011...added to the Patriots' practice squad on November 24, 2011... released by the Patriots on November 22, 2011...promoted to the Patriots' active roster from the Patriots' practice squad on November 21, 2011...signed to the Patriots' practice squad on November 17, 2011... released by the Patriots on November 17, 2011... released by the Patriots on November 15, 2011...pro-

ROSS VENTRONE =

moted to the Patriots' active roster from the Patriots' practice squad on November 12, 2011...added to the Patriots' practice squad on November 9, 2011...released by the Patriots on November 3, 2011...signed by the Patriots on October 19, 2011...released by the Patriots on October 17, 2011...promoted to the Patriots' active roster from the Patriots' practice squad on October 8, 2011...added to the Patriots' practice squad on October 4, 2011...released by the Patriots on October 1, 2011... promoted to the Patriots' active roster from the Patriots' practice squad on September 24, 2011...added to the Patriots' practice squad on September 5, 2011... released by the Patriots on September 3, 2011...signed by the Patriots on August 29, 2011...released by the Patriots on August 9, 2011...signed by the Patriots on January 17, 2011...signed to the Patriots' practice squad on October 19, 2010 ... released by the Patriots on September 4, 2010 ... signed by the Patriots on August 23, 2010...released by the Patriots on August 15, 2010...originally signed with the Patriots as an undrafted rookie free agent on April 29, 2010.

(6-0/2-0) (PIT/NE): Saw action in six reg-2015 ular-season games, and appeared in both

postseason contests...recorded three special teams tackles during the regular season (two, 9/27 at St. Louis, and one, 10/1 vs. Baltimore) and one in the postseason 1/9 at Cincinnati...added to the Steelers' active roster from the Steelers' practice squad on January 1, 2016...added to the Steelers' practice squad on December 29, 2015...released from the New England Patriots' practice squad on November 18, 2015... added to the Patriots' practice squad on October 28, 2015...released by the Steelers on October 13, 2015.

(9-0/1-0) (PIT): Saw action on special teams in nine games during the regular season... inactive Weeks 9-10 due to a hamstring injury...saw action in his postseason debut in the AFC Wild Card Game vs. Baltimore...totaled seven special teams tackles during the regular season (two, 10/12 at Cleveland, 10/20 vs. Houston, and one, 10/26 vs. Indianapolis, 12/21 vs. Kansas City and 12/28 vs. Cincinnati), and two in the postseason 1/3 vs. Baltimore...promoted to the Steelers' active roster from the Steelers' practice squad on October 11, 2014.

2013

(0-0) (PIT): Spent time on the Steelers' practice squad.

2012

(0-0): Not on an NFL Roster.

2011

(8-0) (NE): Spent time on the Patriots' practice squad and active roster...recorded one special teams tackle 10/9 vs. N.Y. Jets.

2010 squad.

(0-0) (NE): Spent the final 11 weeks of the regular season on the Patriots' practice

COLLEGE

Enjoyed a successful career as a threeyear starter at Villanova (2007-09) after

transferring from the University of Pittsburgh (2005-06)...finished his career with 198 tackles, 11 passes defensed and seven interceptions...also had 3.0 sacks and 9.0 TFLs...was a member of the 2009 Villanova FCS National Championship team...returned a fumble 59 yards for a touchdown in a season-opening win at Temple in 2009...led the squad with four interceptions in 2008...majored in communications.

PERSONAL

Attended Chartiers Valley High School (Bridgeville, Pa.)...did not play football

until his senior year of high school...also lettered in wrestling and golf...his brother, Ray, is a former NFL safety and a current assistant special teams coach for the New England Patriots...his sister, Dana, ran track at the University of Buffalo...son of Ray and Denise Ventrone...Full name: Ross Anthony Ventrone.

Date	Opponent	GP	GS	T	AT	TOT	Sacks	Yds	Int/Yds	PD	FF	FR
9/10	at New England	1	0	0	0	0	0.0	0.0	0/0	0	0	0
9/20	SAN FRANCISCO	1	0	0	0	0	0.0	0.0	0/0	0	0	0
9/27	at St. Louis	1	0	0	0	0	0.0	0.0	0/0	0	0	0
10/1	BALTIMORE	1	0	0	0	0	0.0	0.0	0/0	0	0	0
10/12	at San Diego	1	0	0	0	0	0.0	0.0	0/0	0	0	0
10/18	ARIZONA					NC	T WITH A TI	EAM				
10/25	at Kansas City					NC	T WITH A TI	EAM				
11/1	CINCINNATI				PR	ACTICE	SQUAD (NEV	V ENGLAN	D)			
11/8	OAKLAND				PR	ACTICE S	SQUAD (NEV	V ENGLAN	D)			
11/15	CLEVELAND				PR	ACTICE S	SQUAD (NEV	V ENGLAN	ום			

ROSS VENTRONE

Date	TRONE'S 2015 Opponent	GP	GS	Т	AT	TOT	Sacks	Yds	Int/Yds	PD	FF	FR
11/29	at Seattle	GP	63	٠.	AI		Sacks WITH A TE		int/ fas	PU	FF	FR
12/6	INDIANAPOLIS						WITH A TE					
12/13	at Cincinnati						WITHATE					
12/20	DENVER						WITHATE					
12/27	at Baltimore						WITH A TE					
1/3	at Cleveland	1	0	0	0	0	0.0	0.0	0/0	0	0	0
	N TOTALS	6	0	0	0	0	0.0	0.0	0/0	0	0	0
POSTSE		0	U	U	U	U	0.0	0.0	0/0	U	U	U
1/9	at Cincinnati	1	0	0	0	0	0.0	0.0	0/0	0	0	0
1/17	at Denver	1	0	0	0	0	0.0	0.0	0/0	0	0	0
	EASON TOTALS	2	0	0	0	0	0.0	0.0	0/0	0	0	0
rusisi	EASUN TUTALS	۷.	U	U	U	U	0.0	0.0	0/0	U	U	U
VEN	TRONE'S 2014	GAME-BY	Y-GAME S	TATISTIC	S							
Date	Opponent	GP	GS	Ţ	AT	TOT	Sacks	Yds	Int/Yds	PD	FF	FR
9/7	CLEVELAND					PR/	CTICE SQL	JAD				
9/11	at Baltimore					PR/	CTICE SQL	JAD				
9/21	at Carolina					PR/	ACTICE SQL	JAD				
9/28	TAMPA BAY					PR/	CTICE SQL	JAD				
10/5	at Jacksonville					PR/	CTICE SQL	JAD				
10/12	at Cleveland	1	0	0	0	0	0.0	0.0	0/0	0	0	0
10/20	HOUSTON	1	0	0	0	0	0.0	0.0	0/0	0	0	0
10/26	INDIANAPOLIS	1	0	0	0	0	0.0	0.0	0/0	0	0	0
11/2	BALTIMORE						INACTIVE					
11/9	at N.Y. Jets						INACTIVE					
11/17	at Tennessee	1	0	0	0	0	0.0	0.0	0/0	0	0	0
11/30	NEW ORLEANS	1	0	0	0	0	0.0	0.0	0/0	0	0	0
12/7	at Cincinnati	1	0	0	0	0	0.0	0.0	0/0	0	0	0
12/14	at Atlanta	1	0	0	0	0	0.0	0.0	0/0	0	0	0
12/21	KANSAS CITY	1	0	0	0	0	0.0	0.0	0/0	0	0	0
12/28	CINCINNATI	1	0	0	0	0	0.0	0.0	0/0	0	0	0
SEASOI	N TOTALS	9	0	0	0	0	0.0	0.0	0/0	0	0	0
POSTS	EASON											
1/3	BALTIMORE	1	0	0	0	0	0.0	0.0	0/0	0	0	0
POSTSE	EASON TOTALS	1	0	0	0	0	0.0	0.0	0/0	0	0	0
WEN	TDONE!C oou	0.115 PV										
	TRONE'S 2011											
Date 9/12	Opponent at Miami	GP	GS	T	AT	TOT	Sacks ACTICE SOL	Yds	Int/Yds	PD	FF	FR
9/18	SAN DIEGO						CTICE SOL					
9/25	at Buffalo	1	0	0	0	0	0.0	0.0	0/0	0	0	0
10/2	at Dallaio at Oakland	1	U	U	U		T WITH TE		0/0	U	U	U
10/2	N.Y. JETS	1	0	0	0	0	0.0	0.0	0/0	0	0	0
10/9	DALLAS	1	0	0	0	0	0.0	0.0	0/0	0	0	0
10/30	at Pittsburgh	1	0	0	0	0	0.0	0.0	0/0	0	0	0
11/6	N.Y. GIANTS	1	U	U	U	-	U.U T WITH TE		0/0	U	U	U
11/13	at N.Y. Jets	1	0	0	0	0	0.0	АМ 0.0	0/0	0	0	0
	KANSAS CITY	1	0	0	0	0	0.0	0.0	0/0	0	0	0
11/21	at Philadelphia	1	U	U	U		U.U ACTICE SQL		U/U	U	U	U
11/21	at i illiautivilla						ACTICE SOL					
11/27												
11/27 12/4	INDIANAPOLIS					DD.						
11/27 12/4 12/11	INDIANAPOLIS at Washington	1	n	n	n		ACTICE SQL		0/0	n	n	n
11/27 12/4 12/11 12/18	INDIANAPOLIS at Washington at Denver	1	0	0	0	0	0.0	0.0	0/0	0	0	0
11/27 12/4 12/11	INDIANAPOLIS at Washington	1	0	0	0	0 1		0.0	0/0 0/0	0	0	0

ROSS VENTRONE =

VEN	TRONE'S CAR	EER TOT	ALS									
REGUI	LAR SEASON											
Year	Team	GP	GS	T	AT	TOT	Sacks	Yds	Int/Yds	PD	FF	FR
2011	New England	8	0	1	0	1	0.0	0.0	0/0	0	0	0
2014	Pittsburgh	9	0	0	0	0	0.0	0.0	0/0	0	0	0
2015	Pittsburgh	6	0	0	0	0	0.0	0.0	0/0	0	0	0
NFL TO	TALS	23	0	1	0	1	0.0	0.0	0/0	0	0	0
STEELI	ERS TOTALS	15	0	0	0	0	0.0	0.0	0/0	0	0	0

Career Special Teams Tackles (11): 1 in '11, 7 in '14 and 3 in '15.

POSTS	EASON											
Year	Team	GP	GS	T	AT	TOT	Sacks	Yds	Int/Yds	PD	FF	FR
2014	Pittsburgh	1	0	0	0	0	0.0	0.0	0/0	0	0	0
2015	Pittsburgh	2	0	0	0	0	0.0	0.0	0/0	0	0	0
NFL TO	ITALS	3	0	0	0	0	0.0	0.0	0/0	0	0	0

Career Postseason Special Teams Tackles (3): 2 in '14 and 1 in '15.



ALEJANDRO VILLANUEVA ot

HEIGHT: 6-9 WEIGHT: 320 COLLEGE: Army BORN: Sept. 22, 1988 BIRTHPLACE: Meridian, Miss. HOW ACQUIRED: FA - '14 NFL EXPERIENCE: 2nd year

[16-10/2-2]: Signed a Reserve/Future con-PRO tract with the Steelers on January 5, 2015...

signed to the Steelers' practice squad on August 31, 2014...released by the Philadelphia Eagles on August 23, 2014...originally signed with the Eagles as an undrafted rookie free agent on May 5, 2014.

(16-10/2-2): Played in all 16 games, mak-2015 ing 10 starts at LT during the regular season...made his NFL debut 9/10 at New England... started his first NFL contest 10/25 at Kansas City... was part of an offensive line that helped block for an offense that produced at least 450 net yards for four straight regular-season games, tying an NFL record... also started both postseason contests at LT.

2014

(0-0/0-0): Spent the entire season on the Steelers' practice squad.

A versatile player who started 24-of-28 COLLEGE games he played at Army (2006-2009)... saw action at wide receiver, left tackle and on the defensive line...as a wide receiver, led the team in receptions (34), receiving yards (522) and receiving touchdowns (5) in 2009...as a left tackle, started all 12 games in 2008...majored in systems engineering.

PERSONAL

Attended SHAPE American High School (Casteau, Belgium)...spent 2010-13

as an active member of the U.S. Army and served three tours in Afghanistan...was promoted to ranking of Captain in April of 2014...earned numerous honors for his service, including the Bronze Star Medal for Valor, the Ranger Tab, the Parachutist Badge, the Bronze Star Medal for overseas service, National Defense Service Medal, Afghanistan Campaign Medal with Campaign Star, Global War on Terrorism Service Ribbon, Army Service Ribbon, Overseas Service Ribbon, NATO Medal, Combat Infantryman's Badge and Expert Infantryman's Badge...son of Ignacio and Mati Villanueva...his father was a Lieutenant Commander in the Spanish Navy and also worked for NATO throughout Europe...is married to Maddy...Full name: Alejandro Villanueva.

VIL	LANUEVA'S CAREER TOTAL	S	
Year	Team	GP	GS
2015	Pittsburgh	16	10
NFL TO	ITALS	16	10

VIL	VILLANUEVA'S CAREER POSTSEASON TOTALS Year Team GP GS 2015 Pittsburgh 2 2									
Year	Team	GP	GS							
2015	Pittsburgh	2	2							
NFL TO	ITALS	2	2							



RAY VINOPAL S

HEIGHT: 5-10 **WEIGHT: 197** COLLEGE: Pittsburgh BORN: Nov. 5, 1991 BIRTHPLACE: Youngstown, Ohio HOW ACQUIRED: FA - '16 NFL EXPERIENCE: 1st Year

Steelers

(0-0/0-0): Signed a Reserve/Future Contract PRO with the Steelers on January 19, 2016 ... released by the Dallas Cowboys on August 31, 2015... originally signed with the Cowboys as an undrafted rookie free agent on May 9, 2015.

verines...earned his bachelor's degree in business finance from the University of Pittsburgh.

Played in 39 games with 27 starts for COLLEGE Pittsburgh (2012-14)...totaled 165 tackles, 6.5 TFLs, 3.0 sacks, 11 pass breakups and one fumble recovery for the Panthers....in 2014, was named a defensive captain, named to the Capital One Academic All-District 2 Football Team and he was named ACC All-Academic Football Team honoree...in 2013, was named an Honorable Mention All-ACC selection but he media and he earned ACC All-Academic Football Team honors...also played one year at Michigan in 2010, seeing action in 13 games with six starts...recorded 33 tackles, 1.5 TFLs and one interception for the Wol-

Was a three-year starter for Cardinal PERSONAL Mooney High School (Youngstown, Ohio)...selected first-team Associated Press Division III All-Ohio...named first-team Northeast Lakes All-District...named to the SuperPrep All-Midwest Team... posted 84 tackles, 16 pass breakups, four interceptions, four forced fumbles and two fumble recoveries as a senior...as a running back, rushed for 970 yards and scored 10 touchdowns...led team to the Ohio Division III State Championship and a 15-0 record as a senior...the Cardinals finished as the state runner-up his sophomore year...was also an all-state sprinter... ran on Mooney's two-time state champion 400-meter relay team...son of Chuck and Marianne Vinopal...Full name: Raymond Charles Vinopal.



CODY WALLACE C/G

HEIGHT: 6-4 WEIGHT 296 **COLLEGE:** Texas A&M BORN: Nov. 26, 1984 BIRTHPLACE: Cuero, Texas HOW ACQUIRED: FA - '13 NFL EXPERIENCE: 7th year

(49-22/3-2): Re-signed a three-year contract PRO with the Steelers on March 12, 2014...signed with the Steelers on September 1, 2013...released by the Tampa Bay Buccaneers on August 31, 2013... acquired by the Buccaneers off waivers (from Houston) on September 1, 2012...released by the Texans on August 31, 2012...signed with the Texans on January 18, 2012...added to the Texans' practice squad on September 22, 2011...released by the Texans on September 3, 2011...signed by the Texans on January 4, 2011...added to the Texans' practice squad on November 11, 2010 ... released by the Detroit Lions on November 9, 2010...signed to the Lions' active roster on October 20, 2010...added to the N.Y. Jets' practice squad on October 13, 2010...released from the Lions' practice

squad on October 3, 2010...added to the Lions' practice squad on September 21, 2010...released by the San Francisco 49ers on September 3, 2010...originally drafted by the 49ers in the fourth round (107th overall) of the 2008 NFL Draft.

(16-16/2-2) (PIT): Started all 16 regular-2015 season at C games for the first time in his

career...was part of an offensive line that helped block for the Steelers' offense to produce at least 450 net yards in four straight regular-season games, tying an NFL record...was part of an offensive line that allowed zero sacks in two games during the regular season [9/20 vs. San Francisco and 12/6 vs. Indianapolis]... also started both postseason contests at C.

CODY WALLACE

9/10 at New England: Started his first season-opening game as a Steeler at C...was part of an offensive line that helped block for the Steelers to have a 300-yard passer, 100-yard rusher and 100-yard receiver.

11/8 vs. Oakland: Blocked for an offense that totaled a season-high 597 yards.

(15-2/1-0) (PIT): Saw action in 15 games with two starts at LG during the regular season (9/21 at Carolina and 9/28 vs. Tampa Bay)...dressed but did not see action 9/7 vs. Cleveland...made his postseason debut vs. Baltimore in the AFC Wild Card Game.

9/21 at Carolina: Was part of an offensive line that helped block for Steelers' rushers to record 264 yards on the ground, the third-highest single-game total in Steelers' history since 2000.

(9-4) (PIT): Played in nine games, starting 2013 the final four games at C...inactive for the first five contests...dressed but did not see action 10/20 vs. Baltimore...made his Steelers debut 10/27 at Oakland...made his first career NFL start at C 12/8 vs. Miami.

(8-0) (TB): Saw action eight games...was 2012 inactive for six games...made his Buccaneers' debut 11/4 at Oakland and was part of an offensive line that helped block for a Buccaneers' offense that totaled 515 scrimmage yards, the second-highest total in team history at the time.

(0-0) (HOU): Spent the entire season on 2011 the Texans' practice squad.

(0-0) (DET/HOU/NYJ): Spent the season 2010 on the practice squads of the Lions, Texans and Jets.

(1-0) (SF): Was inactive for 15 contests... 2009 saw action in one game, his NFL debut 12/21 vs. Detroit.

(0-0) (SF): Was inactive for all 16 games. 2008

COLLEGE

Started 37-of-42 career games played at Texas A&M (2003-07)...in 2007, was named first-team All-Big 12 and Big 12 co-offensive lineman of the year, along with being a finalist for the Rimington Trophy...earned second-team All-Big 12 honors in 2006...in 2005, earned All-Big 12 honorable

PERSONAL

Attended Cuero High School (Cuero, Texas)...played center, guard and

tackle on the offensive line...also played on the defensive line his senior season, recording 45 tackles...was a two-time Class 3A All-State selection and consensus Texas Top 100 choice...registered more than 100 knockdown blocks in each of his junior and senior seasons... also was a standout power lifter, advancing to the state finals...son of Benny and Debbie Wallace...is married to Chely...the couple has two children, son Ryder, and daughter Everly...Full name: Cody Layne Wallace.

mention accolades...majored in sport management.

WAL	LACE'S CAREER TOTALS		
Year	Team	GP	GS
2008	San Francisco	0	0
2009	San Francisco	1	0
2010	Hou/NYJ/Det	0	0
2011	Houston	0	0
2012	Tampa Bay	8	0
2013	Pittsburgh	9	4
2014	Pittsburgh	15	2
2015	Pittsburgh	16	16
NFL TO	TALS	49	22

WAI	L LACE'S career postsea	SON TOTALS	
Year	Team	GP	GS
2014	Pittsburgh	1	0
2015	Pittsburgh	2	2
NFL TO	ITALS	3	2



T. WALTON DE

HEIGHT: 6-5 WEIGHT: 305 **COLLEGE:** Central Michigan BORN: March 31, 1992

BIRTHPLACE: Clinton Township, Mich. HOW ACQUIRED: D6a - '15 (#199) NFL EXPERIENCE: 2nd year

Steelers

PRO

(6-0/0-0): Drafted by the Steelers in the sixth round (199th overall) of the 2015 NFL Draft. 18.5 TFLs, 6.0 sacks, three pass breakups, two forced fumbles and one fumble recovery...earned First Team All-MAC honors in 2014majored in sport management.

2015

(6-0/0-0): Played in six regular-season games...inactive 9/10 at New England, 9/20

vs. San Francisco, 11/8 vs. Oakland, 11/29 at Seattle, 12/6 vs. Indianapolis, 12/13 at Cincinnati, 12/20 vs. Denver, 12/27 at Baltimore and 1/3 at Cleveland... dressed but did not play 11/15 vs. Cleveland.

COLLEGE

Appeared in 39 games at Central Michigan (2010-14), totaling 106 tackles,

PERSONAL

Attended Clintondale High School (Clinton, Mich)...earned all-county

first-team honors in 2009...credited with 21 tackles, one fumble recovery and two blocked kicks as a senior... also caught a pair of touchdown passes...in baseball, named to Macomb County's all-star first team as an infielder by the Macomb Daily as a sophomore in 2008...son of Sandra and Terry Walton...Full name: Leterrius "L.T." Deon Walton.

Date	Opponent	GP	GS	T	AT	TOT	Sacks	Yds	Int/Yds	PD	FF	FR
9/10	at New England						INACTIVE					
9/20	SAN FRANCISCO						INACTIVE					
9/27	at St. Louis	1	0	0	0	0	0.0	0.0	0/0	0	0	0
10/1	BALTIMORE	1	0	0	0	0	0.0	0.0	0/0	0	0	0
10/12	at San Diego	1	0	0	0	0	0.0	0.0	0/0	0	0	0
10/18	ARIZONA	1	0	0	0	0	0.0	0.0	0/0	0	0	0
10/25	at Kansas City	1	0	0	0	0	0.0	0.0	0/0	0	0	0
11/1	CINCINNATI	1	0	0	0	0	0.0	0.0	0/0	0	0	0
11/8 OAKLAND INACTIVE												
11/15	CLEVELAND					ID NOT PLA	Y					
11/29	at Seattle						INACTIVE					
12/6	INDIANAPOLIS						INACTIVE					
12/13	at Cincinnati						INACTIVE					
12/20	DENVER						INACTIVE					
12/27	at Baltimore						INACTIVE					
1/3	at Cleveland						INACTIVE					
NFL TO	TALS	6	0	0	0	0	0.0	0.0	0/0	0	0	0
POSTS	EASON											
1/9	at Cincinnati						INACTIVE					
1/17	at Denver						INACTIVE					
NFL TO	TALS	0	0	0	0	0	0.0	0.0	0/0	0	0	0



GREG WARREN LS

HEIGHT: 6-3
WEIGHT: 252
COLLEGE: North Carolina
BORN: Oct. 18, 1981
BIRTHPLACE: Goldsboro, N.C.

HOW ACQUIRED: RFA - '05 NFL EXPERIENCE: 12th year

XIII

(165-0/12-0): Re-signed a one-year contract with the Steelers on February 12, 2016...re-signed a one-year contract with the Steelers on February 4, 2015...re-signed a one-year contract with the Steelers on March 12, 2014...re-signed a one-year contract with the Steelers on March 13, 2013...signed a two-year contract with the Steelers on August 4, 2011...signed a three-year contract with the Steelers during the 2008 offseason...placed on the Steelers' Reserve/Injured List on December 21, 2009 due to a knee injury...placed on

the Steelers' Reserve/Injured List on October 28, 2008

due to a knee injury...originally signed with the Steelers

as an undrafted rookie free agent on April 25, 2005.

[16-0/2-0]: Played in all 16 regular-season contests at long-snapper for the sixth consecutive year...played in his 150th career game 9/10 at New England...appeared in both playoff games.

[16-0/1-0]: Served as the long-snapper in all 16 games during the regular season and the lone postseason contest...totaled three special teams tackles during the regular season (one, 9/28 vs. Tampa Bay, 10/12 at Cleveland and 12/7 at Cincinnati).

(16-0): Saw action at long-snapper for all 16 games...totaled one special teams tackle 9/8 vs. Tennessee.

(16-0): Served as the long-snapper for all 16 games...named to the 2012 USA Football All-Fundamentals Team...added two special teams tackles (one, 9/16 vs. N.Y. Jets and 12/23 vs. Cincinnati).

[16-0/1-0]: Played at long-snapper for all 16 regular-season games and the lone post-season contest...totaled one special teams tackle 10/9 vs. Tennessee during the regular season.

(16-0/3-0): Saw action at long-snapper for all 16 regular-season games and all three postseason contests...totaled two special teams stops in the regular season (one, 10/3 vs. Baltimore and 11/28 at Buffalo).

(14-0): Served as the long-snapper for 14 games...placed on the Steelers' Reserve/

Injured List on December 21 due to a knee injury and missed the remainder of the season.

[7-0/0-0]: Played at long-snapper for seven games during the regular season before suffering a season-ending knee injury...placed on the Steelers' Reserve/Injured List on October 28...recorded two special teams tackles 10/19 at Cincinnati during the regular season.

[16-0/1-0]: Saw action at long-snapper for all 16 regular-season games and the lone postseason contest...totaled two special teams tackles during the regular season (one, 11/11 vs. Cleveland and 12/16 vs. Jacksonville), and two in the postseason (1/5 vs. Jacksonville).

[16-0]: Served as the long-snapper for all 16 games...totaled three special teams tackles (one, 10/29 at 0akland, 12/17 at Carolina and 12/24 vs. Baltimore).

[16-0/4-0]: Saw action at long-snapper for all 16 regular-season games and all four postseason contests in his rookie season...totaled five special teams tackles during the regular season (one, 9/25 vs. New England, 10/16 vs. Jacksonville, 11/6 at Green Bay, 11/28 at Indianapolis and 12/11 vs. Chicago).

COLLEGE

Joined North Carolina as a walk-on in 2000...served as the long snapper in 49 games from 2000-2004...was named a team captain and won the Athletic Director's Scholar-Athlete Award as a senior in 2004...he still holds the record for squat (500), power clean (364) and bench press (360) for specialists...majored in exercise and sports science.

PERSONAL
Attended Southern Wayne High School [Dudley, N.C]...played four years of football and three years of track and field...started for two years at center and deep snapper in football... competed in the shot put in track and field...earned all-conference honorable mention honors in football and all-conference honorable mention honors in track and field as a senior...married to Ashley...son of Bob and Debra Warren...Full name: Gregory Robert Warren.


GREG WARREN

WAF	RREN'S CAREER TOTALS	
Year	Team	GP
2005	Pittsburgh	16
2006	Pittsburgh	16
2007	Pittsburgh	16
2008	Pittsburgh	7
2009	Pittsburgh	14
2010	Pittsburgh	16
2011	Pittsburgh	16
2012	Pittsburgh	16
2013	Pittsburgh	16
2014	Pittsburgh	16
2015	Pittsburgh	16
NFL TO	TALS	165

WARREN'S CAREER POSTSEASON TOTALS									
Year	Team	GP							
2005	Pittsburgh	4							
2007	Pittsburgh	1							
2010	Pittsburgh	3							
2011	Pittsburgh	1							
2014	Pittsburgh	1							
2015	Pittsburgh	2							
NFL TO	NFL TOTALS 12								

Career Special Teams Tackles (21): 5 in '05, 3 in '06, 2 in '07, 2 in '08, 2 in '10, 1 in '11, 2 in '12, 1 in '13 and 3 in '14.

Career Postseason Special Teams Tackles (2): 2 in '07.



DONALD WASHINGTON CB

HEIGHT: 6-1 **WEIGHT: 197 COLLEGE:** Ohio State BORN: July 28, 1986 BIRTHPLACE: Indianapolis, Ind. HOW ACQUIRED: FA - '16 NFL EXPERIENCE: 4th year

(32-5/0-0): Signed with the Steelers on May PRO 9, 2016...suspension lifted on November 6,

2012...suspended three games for violating the NFL Personal Conduct Policy on October 22, 2012...released by the Kansas City Chiefs on August 31, 2012...placed on the Chiefs' Reserve/Injured list due to an ankle injury on January 5, 2011...originally drafted by the Chiefs in the fourth round (102nd overall) of the 2009 NFL Draft.

(0-0): Not on an NFL roster...played for 2015 the Hamilton Tiger-Cats of the Canadian Football League.

(0-0): Not on an NFL roster...played for 2014 the Toronto Argonauts of the Canadian Football League.

2013 (0-0): Not on an NFL roster.

2012 (0-0): Not on an NFL roster.

(12-3) (KC): Saw action in 12 games with 2011 three starts...tallied 22 tackles, two pass breakups and one forced fumble (9/25 at San Diego)... added three special teams tackles (one, 9/25 at San Diego, 10/23 at Oakland and 11/6 vs. Miami).

[12-2/0-0] (KC): Played in 12 games with 2010 two starts on the season...totaled 17 tackles on defense...added five special teams tackles (one, 10/10 at Indianapolis, 10/24 vs. Jacksonville, 11/7 at Oakland, 11/21 vs. Arizona and 12/5 vs. Denver)... placed on the Reserve/Injured List on January 5, 2011, due to an ankle injury.

(8-0) (KC): Appeared in eight games on the 2009 season...totaled two special teams tackles (two, 1/3 at Denver).

Saw action in 37 games with 24 starts COLLEGE at Ohio State (2006-08)...recorded 102

tackles, a sack and two interceptions, one of which was returned for a touchdown...added six passes defensed, two forced fumbles and three fumble recoveries...was named Ohio State's Most Outstanding First-Year Defensive Player in 2006...majored in communications.

Attended Franklin Central High School PERSONAL (Indianapolis, Ind.), where he played both defensive back and wide receiver...posted 47 receptions with 10 receiving touchdowns as a senior... was also the state champion in the long jump as a junior

and senior...son of Donald and Cherry Washington... Full name: Donald David Washington III.

DONALD WASHINGTON

Date	Opponent	GP	GS	T	AT	TOT	Sacks	Yds	Int/Yds	PD	FF	F
9/11	BUFFALO						INACTIVE					
9/18	at Detroit	1	0	0	0	0	0.0	0	0/0	0	0	
9/25	at San Diego	1	0	6	1	7	0.0	0	0/0	0	1	
10/2	MINNESOTA	1	1	5	0	5	0.0	0	0/0	0	0	
10/9	at Indianapolis	0	0	0	0	0	0.0	0	0/0	0	0	
10/23	at Oakland	1	0	0	2	2	0.0	0	0/0	0	0	
10/31	SAN DIEGO	1	0	0	0	0	0.0	0	0/0	0	0	
1/6	MIAMI	1	1	0	0	0	0.0	0	0/0	1	0	
1/13	DENVER	1	0	0	0	0	0.0	0	0/0	0	0	
1/21	at New England	1	1	7	1	8	0.0	0	0/0	0	0	
1/27	PITTSBURGH						INACTIVE					
L2/4	at Chicago						INACTIVE					
12/11	at N.Y. Jets						INACTIVE					
12/18	GREEN BAY	1	0	0	0	0	0.0	0	0/0	0	0	
12/24	OAKLAND	1	0	0	0	0	0.0	0	0/0	0	0	
L/1	at Denver	1	0	0	0	0	0.0	0	0/0	1	0	
EASO	N TOTALS	12	3	18	4	22	0.0	0	0/0	2	1	
WΔ	SHINGTON'S	2010 GA	MF-RY-GA	ME STAT	STICS							
Date	Opponent	GP	GS	T	ΑT	TOT	Sacks	Yds	Int/Yds	PD	FF	
9/13	SAN DIEGO	1	0	1	0	1	0.0	0	0/0	0	0	
9/19	at Cleveland	1	0	0	2	2	0.0	0	0/0	0	0	
9/26	SAN FRANCISCO	1	0	0	0	0	0.0	0	0/0	0	0	
0/10	at Indianapolis	1	0	0	0	0	0.0	0	0/0	0	0	
10/17	at Houston	1	1	2	3	5	0.0	0	0/0	0	0	
0/24		1	0	0	0	0	0.0	0	0/0	0	0	
0/24		1	0	3	1	5	0.0	0	0/0	0	0	
10/31	at Oakland	1	0	2	1	3	0.0	0	0/0	0	0	
1/14		1	1	2	0	2	0.0	0	0/0	0	0	
1/21	ARIZONA	1	0	0	0	0	0.0	0	0/0	0	0	
1/21		1	U	U	U	U	INACTIVE	U	0/0	U	U	
12/5	DENVER	1	0	0	0	0	0.0	0	0/0	0	0	
12/5		1	U	U	U	U	INACTIVE	U	0/0	U	U	
12/12		1	0	0	0	0	0.0	0	0/0	0	0	
12/26			U	U	U	U		U	0/0	U	U	
1/2	OAKLAND						INACTIVE					
	N TOTALS	12	2	10	7	17	0.0	0	0/0	0	0	
nsts	SEASON											
./9	BALTIMORE					RESE	RVE/INJUREI	LIST				
POSTSI	EASON TOTALS	0	0	0	0	0	0.0	0	0/0	0	0	
WAS	SHINGTON'S	2009 G/	AME-BY-G	AME STAT	ISTICS							
ate	Opponent	GP	GS	T	AT	TOT	Sacks	Yds	Int/Yds	PD	FF	
/13	at Baltimore	1	0	0	0	0	0.0	0	0/0	0	0	
9/20	OAKLAND	1	0	0	0	0	0.0	0	0/0	0	0	
/27	at Philadelphia	1	0	0	0	0	0.0	0	0/0	0	0	
.0/4	N.Y. GIANTS	1	0	0	0	0	0.0	0	0/0	0	0	
0/11		1	0	3	0	3	0.0	0	0/0	0	0	
0/18	at Washington	•	Ū	3	U	3	INACTIVE	Ū	0,0	Ū	Ū	
0/25	SAN DIEGO						INACTIVE					
1/8	at Jacksonville						INACTIVE					
	at Oakland						INACTIVE					
	PITTSBURGH						INACTIVE					
	at San Diego						DID NOT PLAY	,				
	DENVER						INACTIVE					
1/29	DEMAEL	1	0	0	0	0	0.0	0	0/0	0	0	
1/29 2/6	BILEEVIO		U	U	U	U		U				
.1/29 .2/6 .2/13	BUFFALO CLEVELAND			0	n	0	0.0	0	0./0	0	0	
.1/29 .2/6 .2/13 .2/20	CLEVELAND	1	0	0	0	0	0.0	0	0/0	0	0	
1/29 2/6 2/13 2/20				0	0	0	0.0 INACTIVE 0.0	0	0/0	0	0	

DONALD WASHINGTON

WAS	SHINGTON'S	CAREER	TOTALS							WASHINGTON'S CAREER TOTALS													
Year	Team	GP	GS	T	AT	TOT	Sacks	Yds	Int/Yds	PD	FF	FR											
2009	Kansas City	8	0	3	0	3	0.0	0	0/0	0	0	0											
2010	Kansas City	12	2	10	7	17	0.0	0	0/0	0	0	0											
2011	Kansas City	12	3	18	4	22	0.0	0	0/0	2	1	0											
NFL TO	TALS	32	5	31	11	42	0.0	0	0/0	2	1	0											

Career Special Teams Tackles (10): 2 in '09, 3 in '10 and 5 in '11.

REGULAR-SEASON SINGLE-GAME HIGHS:

Total Tackles: 8, at New England, 11/21/11; Solo Tackles: 7, at New England, 11/21/11; Sacks: N/A; Sack Yards: N/A; Interceptions: N/A; Interception Yards: N/A; Passes Defensed: 1, twice, last time at Denver, 1/1/12; Forced Fumbles: 1, at San Diego, 9/25/11; Fumble Recoveries: N/A.



MARKUS WHEATON WR

HEIGHT: 5-11 WEIGHT: 189 COLLEGE: Oregon State BORN: Feb. 7, 1991 BIRTHPLACE: Chandler, Ariz. HOW ACQUIRED: D3 - '13 (#79) NFL EXPERIENCE: 4th year

PRO

(44-20/3-2): Drafted by the Steelers in the third round (79th overall) of the 2013

NFL Draft.

[16-8/2-2]: Saw action in all 16 regularseason games with eight starts, and started both postseason contests...set single-season career-highs in receiving yards (749) and receiving touchdowns [5] during the regular season...his 17.0 yards per catch average on the season ranked seventhbest in the NFL (minimum two catches per game).

10/12 at San Diego: Recorded a career-long 72-yard reception for a touchdown.

11/29 at Seattle: Set single-game career-highs in receptions [9] and receiving yards [201]...became the sixth player in team history to record at least 200 receiving yards in a single game...is the second player in NFL history to record at least 200 receiving yards against Seattle...set a CenturyLink Field opponent record with 201 receiving yards...scored on a 69-yard touchdown reception...caught five passes for 103 yards in the first half...the five receptions tie a career high for any half and the 103 yards are the most in any half in any game in his career.

12/6 vs. Indianapolis: Totaled three receptions for 50 yards with one receiving touchdown, a five-yarder... recorded a receiving touchdown in back-to-back games for the second time in his career.

12/20 vs. Denver: Caught a nine-yard touchdown in the fourth quarter.

1/3 at Cleveland: Hauled-in an eight-yard touchdown in the fourth quarter.

2014

(16-11/1-0): Saw action in all 16 games for the first time in his career, making a career-

high 11 starts during the regular season...became the team's primary kick returner in November and remained in that role for the remainder of the season...made his postseason debut in the AFC Wild Card Game vs. Baltimore.

9/7 vs. Cleveland: Started at WR in his first career season opener...recorded six receptions for 97 yards.

9/11 at Baltimore: Recorded his first career rushing yards (22 on two carries).

10/26 vs. Indianapolis: Scored his first career touchdown on an 18-yard reception in the first quarter.

11/2 vs. Baltimore: Registered a 47-yard touchdown reception...marked the first time in his career that he recorded touchdowns in back-to-back games.

11/30 vs. New Orleans: Recorded a career-long 41-yard kickoff return.

2013

(12-1): Saw action in 12 games, making one start...inactive Weeks 6-9 due to a finger

injury...totaled six special teams tackles [two, 12/15 vs. Cincinnati, and one, 9/29 vs. Minnesota [London], 11/24 at Cleveland, 11/28 at Baltimore and 12/8 vs. Miami].

MARKUS WHEATON

9/8 vs. Tennessee: Made his NFL debut.

9/29 vs. Minnesota (London): Recorded the first three receptions of his career for 26 yards.

11/17 vs. Detroit: Tied his season-high with three receptions.

Appeared in 49 games at Oregon State COLLEGE (2009-12), starting 30 consecutive contests at split end...at the time he left Oregon State, he had the school's all-time record with 227 receptions, he ranked third on the school's career chart with 2,994 receiving yards and ranked sixth with 16 touchdown receptions...added 631 rushing yards with five touchdowns on 83 carries...also tallied 3,774 all-purpose yards on 346 touches...became one of only three players in team history to record 200+ receptions...gained at least 100 yards receiving 11 times, which tied him for third in team history at the time he left...was one of only 10 players in school history to record at least 10 receptions in a game more than once, and is only one of three players with at least four 100-yard receiving games...also was a standout track athlete, excelling in the 60, 100 and 200-meter runs...named first-team All-Pac 12 Conference, and received All-American second-team accolades from The NFL Draft Report, in addition to being named third-team by CBS Sports and honorable mention by Sports Illustrated in 2012...also in 2012, led the team with 1,402 all-purpose yards...

received All-Pac 12 Conference honorable mention honors in 2011...was a long-time member of the university's "Beavers Without Bordors" group, which consists of current and former Oregon State studentathletes who have taken trips to Guatemala (Spring Break 2011), Macedonia (Summer 2011) and Ethiopia (Summer 2012)...the group assisted in building homes for needy families...majored in public health.

PERSONAL

As a senior, attended Chandler High School (Chandler, Ariz.), where he was

named All-Fiesta League and All-Division V...before Chandler High School, he and his brother, Marquese, attended Mountain Pointe High School (Phoenix, Ariz.), playing wide receiver and defensive back...earned All-Region and All-Class 5A Central League selection honors as a junior...earned All-Region honors as a sophomore...son of Katrina and Odis Wheaton...father played basketball for NAIA Division II Howard Payne University...brother, Marquese, went to Phoenix Community College, earning All-Arizona Community College Athletic Conference honors after recording 39 tackles with three interceptions in 2009...transferred to Southern Mississippi for the 2010-11 seasons, earning All-Conference USA honors as a senior...their cousin is former University of Oregon standout defensive back, Kenny Wheaton (1994-96)...he was selected in the third round of the 1997 NFL Draft by the Dallas Cowboys, and played for them from 1997-99...has one son, Kayo...Full name: Markus Levont'e Wheaton.

				RE	CEIVING					RI	JSHING		
Date	Opponent	GP	GS	Rec	Yds	Avg	Lg	TD	No	Yds	Avg	Lg	TD
9/10	at New England	1	1	3	55	18.3	26	0	0	0	0.0	0	0
9/20	SAN FRANCISCO	1	0	2	67	33.5	48	0	0	0	0.0	0	0
9/27	at St. Louis	1	1	2	16	8.0	12	0	0	0	0.0	0	0
10/1	BALTIMORE	1	1	1	18	18.0	18	0	0	0	0.0	0	0
10/12	at San Diego	1	0	1	72	72.0	72t	1	0	0	0.0	0	0
10/18	ARIZONA	1	1	1	8	8.0	8	0	0	0	0.0	0	0
10/25	at Kansas City	1	1	2	16	8.0	11	0	0	0	0.0	0	0
11/1	CINCINNATI	1	0	1	5	5.0	5	0	0	0	0.0	0	0
11/8	OAKLAND	1	1	1	-2	-2.0	-2	0	0	0	0.0	0	0
11/15	CLEVELAND	1	0	2	18	9.0	11	0	0	0	0.0	0	0
11/29	at Seattle	1	0	9	201	22.3	69t	1	0	0	0.0	0	0
12/6	INDIANAPOLIS	1	0	3	50	16.7	27	1	0	0	0.0	0	0
12/13	at Cincinnati	1	1	4	65	16.3	31	0	0	0	0.0	0	0
12/20	DENVER	1	0	6	62	10.3	14	1	0	0	0.0	0	0
12/27	at Baltimore	1	0	3	41	13.7	19	0	0	0	0.0	0	0
1/3	at Cleveland	1	1	3	57	19.0	40	1	0	0	0.0	0	0
SEASO	N TOTALS	16	8	44	749	17.0	72t	5	0	0	0.0	0	0
POSTS	EASON												
1/9	at Cincinnati	1	1	2	23	11.5	24	0	0	0	0.0	0	С
1/17	at Denver	1	1	5	30	6.0	13	0	0	0	0.0	0	0
1/11		_											

MARKUS WHEATON

	EATON'S 2014									_			
_	_				CEIVING	_	_				USHING		
Date	Opponent	GP	GS	Rec	Yds	Avg	Lg	TD	No	Yds	Avg	Lg	
9/7	CLEVELAND	1	1	6	97	16.2	40	0	0	0	0.0	0	
9/11	at Baltimore	1	1	5	38	7.6	14	0	2	22	11.0	12	
9/21	at Carolina	1	1	4	35	8.8	15	0	0	0	0.0	0	
9/28	TAMPA BAY	1	0	4	57	14.3	31	0	1	-7	-7.0	-7	
10/5	at Jacksonville	1	1	1	17	17.0	17	0	0	0	0.0	0	
10/12	at Cleveland	1	1	4	33	8.3	9	0	0	0	0.0	0	
10/20	HOUSTON	1	1	0	0	0.0	0	0	0	0	0.0	0	
10/26	INDIANAPOLIS	1	1	5	56	11.2	18t	1	0	0	0.0	0	
11/2	BALTIMORE	1	1	2	62	31.0	47t	1	1	4	4.0	4	
11/9	at N.Y. Jets	1	0	4	41	10.3	12	0	0	0	0.0	0	
11/17	at Tennessee	1	1	1	6	6.0	6	0	0	0	0.0	0	
11/30	NEW ORLEANS	1	1	5	61	12.2	16	0	0	0	0.0	0	
12/7	at Cincinnati	1	0	2	31	15.5	16	0	0	0	0.0	0	
L2/14		1	0	5	66	13.2	30	0	0	0	0.0	0	
12/21	KANSAS CITY	1	0	2	27	13.5	14	0	0	0	0.0	0	
12/28		1	1	3	17	5.7	13	0	0	0	0.0	0	
SEA5U	N TOTALS	16	11	53	644	12.2	47t	2	4	19	4.8	12	
POSTS	EASON												
1/3	BALTIMORE	1	0	5	66	13.2	17	0	0	0	0.0	0	
POSTS	EASON TOTALS	1	0	5	66	13.2	17	0	0	0	0.0	0	
					NT RETU						CKOFF RE		
Date	Opponent	No	FC	Yds	Avg	Lg	TD		No	Yds	Avg	Lg	
9/7	CLEVELAND	0	0	0	0.0	0	0		0	0	0.0	0	
9/11	at Baltimore	0	0	0	0.0	0	0		1	11	11.0	11	
9/21	at Carolina	0	0	0	0.0	0	0		0	0	0.0	0	
9/28	TAMPA BAY	0	0	0	0.0	0	0		0	0	0.0	0	
10/5	at Jacksonville	0	0	0	0.0	0	0		0	0	0.0	0	
10/12	at Cleveland	0	0	0	0.0	0	0		0	0	0.0	0	
10/20	HOUSTON	0	0	0	0.0	0	0		0	0	0.0	0	
10/26	INDIANAPOLIS	0	0	0	0.0	0	0		0	0	0.0	0	
11/2	BALTIMORE	0	0	0	0.0	0	0		0	0	0.0	0	
11/9	at N.Y. Jets	0	0	0	0.0	0	0		3	82	27.3	34	
11/17	at Tennessee	0	0	0	0.0	0	0		5	123	24.6	32	
11/30	NEW ORLEANS	0	0	0	0.0	0	0		3	87		41	
		0	0	0		0	0		1	87 19	29.0		
12/7	at Cincinnati				0.0						19.0	19	
12/14	at Atlanta	0	0	0	0.0	0	0		2	50	25.0	32	
12/21	KANSAS CITY	0	0	0	0.0	0	0		3	70	23.3	29	
12/28	CINCINNATI	0	0	0	0.0	0	0		2	52	26.0	31	
SEASO	N TOTALS	0	0	0	0.0	0	0		20	494	24.7	41	
опсто	EASON												
1/3	BALTIMORE	0	0	0	0.0	0	0		3	62	20.7	26	
	EASON TOTALS	0	0	0	0.0	0	0		3	62	20.7	26	
0313	EASON TOTALS	U	U	U	0.0	U	U		3	02	20.1	20	
МП	EATON'S 20131	CAME	DV-CAM	E OTATIO	rine								
11111	TATOM O ZOIS	JAWIL	DI UAM										
					CEIVING						USHING		
Date	Opponent	GP	GS	Rec	Yds	Avg	Lg	TD	No	Yds	Avg	Lg	
9/8	TENNESSEE	1	0	0	0	0.0	0	0	0	0	0.0	0	
9/16	at Cincinnati	1	0	0	0	0.0	0	0	0	0	0.0	0	
3/22	CHICAGO	1	0	0	0	0.0	0	0	0	0	0.0	0	
/29	vs. Minnesota	1	1	3	26	8.7	15	0	0	0	0.0	0	
0/13	at N.Y. Jets						IN.	ACTIVE					
0/20	BALTIMORE							ACTIVE					
10/27	at Oakland							ACTIVE					
11/3	at New Engl							ACTIVE					
11/3 11/10	BUFFALO	1	0	0	0	0.0	0	0	0	0	0.0	0	
	DETROIT						-						
	HEIKIIII	1	0	3	38	12.7	21	0	0	0	0.0	0	
			^	^	^		_	0		^	_	0.0	
11/17 11/24 11/28	at Cleveland at Baltimore	1	0	0	0	0.0	0	0	0	0	0.0	0.0	

MARKUS WHEATON =

WHE	WHEATON'S 2013 GAME-BY-GAME STATISTICS (Continued)												
					RU	JSHING							
Date	Opponent	GP	GS	Rec	Yds	Avg	Lg	TD	No	Yds	Avg	Lg	TD
12/8	MIAMI	1	0	0	0	0.0	0	0	0	0	0.0	0	0
12/15	CINCINNATI	1	0	0	0	0.0	0	0	0	0	0.0	0	0
12/22	at Green Bay	1	0	0	0	0.0	0	0	0	0	0.0	0	0
12/29	Cleveland	1	0	0	0	0.0	0	0	0	0	0.0	0	0
SEASON	N TOTALS	1	6	64	10.7	21	0	0	0	0.0	0	0	

WHEATON'S CAREER TOTALS														
		RECEIVING								RUSHING				
Year	Team	GP	GS	Rec	Yds	Avg	Lg	TD	No	Yds	Avg	Lg	TD	
2013	Pittsburgh	12	1	6	64	10.7	21	0	0	0	0.0	0	0	
2014	Pittsburgh	16	11	53	644	12.2	47t	2	4	19	4.8	12	0	
2015	Pittsburgh	16	8	44	749	17.0	72t	5	0	0	0.0	0	0	
NFL TOTALS		44	20	103	1,457	14.1	72t	7	4	19	4.8	12	0	
PUNT RETURNS								KICKOFF RETURNS						
Year	Team	No	FC	Yds	Avg	Lg	TD		No	Yds	Avg	Lg	TD	
2013	Pittsburgh	0	0	0	0.0	0	0		2	37	18.5	25	0	
2014	Pittsburgh	0	0	0	0.0	0	0		20	494	24.7	41	0	
2015	Pittsburgh	0	0	0	0.0	0	0		5	105	21.0	28	0	
NFL TOTALS		0	0	0	0.0	0	0		27	636	23.6	41	0	

Career Special Teams Tackles (6): 6 in '13.

REGULAR-SEASON SINGLE-GAME HIGHS:

Receptions: 9, at Seattle, 11/29/15; Receiving Yards: 201, at Seattle, 11/29/15; Receiving Avg. (Min. 4 Rec.): 22.3, at Seattle, 11/29/15; Receiving Long: 72t, at San Diego, 10/12/15; Receiving Touchdowns: 1, seven times, last at Cleveland, 1/3/16; Rushing Attempts: 2, at Baltimore, 9/11/14; Rushing Yards: 2, at Baltimore, 9/11/14; Rushing Long: 12, at Baltimore, 9/11/14.

POSTSEASON

RUSHING						
	RUSHING					
Avg	Lg	TD				
0.0	0	0				
0.0	0	0				
0.0	0	0				
KICKOFF RETURNS						
Avg	Lg	TD				
20.7	26	0				
16.0	16	0				
19.5	26	0				
	0.0 0.0 0.0 ICKOFF RE Avg 20.7 16.0	0.0 0 0.0 0 0.0 0 0.0 0 0.0 CKOFF RETURNS Avg Lg 20.7 26 16.0 16				



DEANGELO WILLIAMS RB

HEIGHT: 5-9
WEIGHT: 207
COLLEGE: Memphis
BORN: April 25, 1983
BIRTHPLACE: Wynne, Ark.

HOW ACQUIRED: FA - '15
NFL EXPERIENCE: 11th year



CAREER HIGHLIGHTS

Named FedEx Ground Player of the Week twice in 2015 (Weeks 9 and 13).

Left Carolina as the Panthers' all-time leader in rushing attempts (1,432), rushing yards (6,846), rushing touchdowns (46) and 100-yard games (18), and he was second in team history with a 4.8 rushing average.

Ended his Panthers' tenure holding numerous team records, including single-game rushing yards (210, at New Orleans, 12/30/12), single-season rushing yards (1,515 in 2008), single-season rushing touchdowns (18 in 2008), single-game rushing touchdowns (4, at Green Bay, 11/30/08 and at N.Y. Giants, 12/21/08), consecutive games with a rushing touchdown (8), most 100-yard games in a single season (8 in 2008), single-season total touchdowns (20 in 2008), longest rush (77 yards, at Arizona, 11/1/09) and longest touchdown run (74 yards, vs. Atlanta, 12/11/11).

In 2013, he became just the third player in NFL history (Tony Dorsett and Ricky Williams) to record at least 6,000 career rushing yards in both college and the NFL.

Was part of the Panthers' rushing attack that became the first in NFL history to have three players with at least 700 rushing yards in the same season in 2011.

In 2011, he became the first player in Carolina history to record 1,000 career rushing yards and 1,000 career receiving yards in their tenure with the Panthers.

In 2009, he and Jonathan Stewart became the first set of teammates in NFL history to each rush for at least 1,100 yards in the same season.

Selected to his first and only Pro Bowl at the end of the 2009 season.

Became the first player in Panthers' history to record back-to-back 1,000-yard seasons (2008-09).

Tied an NFL record (Jim Brown, 1963) with six touchdown runs of at least 30 yards in 2008.

Led the NFL in scoring (non-kickers) with 122 points in 2008.

In 2008, he and Stewart combined for 2,351 rushing yards, which at the time were the most rushing yards in a single-season by a running back duo in the NFL since 1984.

PRO
[133-92/4-2]: Signed a two-year contract with the Steelers on March 13, 2015... released by the Carolina Panthers on March 10, 2015... re-signed a five-year contract with the Panthers on July 29, 2011...placed on the Panthers' Reserve/Injured List due to a right foot injury on November 17, 2010... originally drafted by the Panthers in the first round [27th overall] of the 2006 NFL Draft.

[16-10/0-0] (PIT): Saw action in all 16 regular-season games with 10 starts...led the team with 907 rushing yards and 11 rushing touchdowns...his 11 rushing touchdowns tied for tops in the NFL...added single-season career-highs in receptions (40) and receiving yards (367)...totaled 1,274 scrimmage yards, the ninth-most by a running back in the NFL...was the only AFC player and fourth player in the NFL to record 1,000 scrimmage yards and 10 or more rushing touchdowns...injured his right foot in the season finale 1/3 at Cleveland, and he was inactive for both postseason games.

9/10 at New England: Made his first start as a Steeler, rushing for 127 yards on 21 carries...totaled 132 scrimmage yards, his first game with at least 100 scrimmage yards since 12/29/13.

9/20 vs. San Francisco: Tied a Steelers' single-game record for rushing touchdowns (3), the first to do so since Willie Parker in 2008.

DEANGELO WILLIAMS

11/1 vs. Cincinnati: Saw increased action due to injured RB Le'Veon Bell...led all players with 110 scrimmage yards (71 rushing and 39 receiving)...recorded a season-long 55-yard rush in the third quarter, his longest run since 12/30/12.

11/8 vs. Oakland: Named FedEx Ground Player of the Week...recorded game-highs in carries (27), rushing yards (170) and rushing touchdowns (2)...added 55 receiving yards for a career-high 225 yards from scrimmage...marked his 20th career 100-yard game...scored the 50th rushing touchdown of his career, becoming the sixth active rusher to reach 50 rushing touchdowns... marked his second straight game with 100 scrimmage yards, the first time he totaled 100 scrimmage yards in back-to-back games since (2012-13)...registered 9,000 career yards from scrimmage.

11/29 at Seattle: Registered 117 yards from scrimmage with one rushing touchdown...his 88 receiving yards marked his 10th career game with at least 50 receiving yards in the regular season, and are the second-most receiving yards in a single game in his NFL career...tied a single-game career-high with seven receptions.

12/6 vs. Indianapolis: Named FedEx Ground Player of the Week...totaled a game-high 165 yards from scrimmage, including 134 on the ground.

12/13 at Cincinnati: Recorded a game-high 76 rushing yards with two rushing touchdowns...became the eighth active running back to reach 60 total touchdowns.

12/20 vs. Denver: Scored on a two-yard run in the first quarter.

12/27 at Baltimore: Rushed for 100 yards and added 53 receiving yards...scored two rushing touchdowns... marked his 22nd career 100-yard game...marked his fourth-multi rushing touchdown game of the season and 15th of his career...became the seventh player in Steelers' history to record at least 10 rushing touchdowns in a season and the first since 2010 (Rashard Mendenhall, 13)...recorded at least 100 scrimmage yards in a game this season, his third NFL season with at least six 100-yard scrimmage games.

(6-6/2-0) (CAR): Started six games...was 2014 inactive for 10 games due to various injuries during the regular season...gained 219 yards on 62 carries...posted five receptions for 44 yards...saw action in both postseason games.

9/7 at Tampa Bay: Totaled a season-high 72 rushing yards on 14 carries.

[15-15/1-1] [CAR]: Started 15 games and 2013 the lone postseason contest...led the team with 843 rushing yards with three touchdowns on 201 carries...posted 26 receptions for 333 yards with one touchdown...inactive due to a guad injury 12/1 vs. Tampa Bay.

9/22 vs. N.Y. Giants: Recorded a season-high 120 rushing yards.

10/24 at Tampa Bay: Scored on a 12-yard run.

11/10 at San Francisco: Registered a 27-yard rushing touchdown.

12/15 vs. N.Y. Jets: Recorded a career-long 72-yard reception for a score...totaled a season-best 87 receiving yards.

12/22 vs. New Orleans: Recorded his longest rush of the season, a 43-yarder that went for a score.

(16-10) (CAR): Played in 16 games with 10 2012 starts...finished second on the team with

737 rushing yards with five touchdowns on 173 carries...notched 13 receptions for 187 yards with two touchdowns.

9/16 vs. New Orleans: Totaled 69 rushing yards with one rushing touchdown.

9/30 at Atlanta: Scored on a 13-yard run.

11/4 at Washington: Registered a 30-yard touchdown

12/9 vs. Atlanta: Recorded a 53-yard receiving touchdown.

12/16 at San Diego: Registered a 45-yard receiving score.

12/30 at New Orleans: Set the Panthers' single-game rushing record with 210 yards on 21 carries...added two rushing touchdowns and a season-long 65-yard rush.

(16-14) (CAR): Played in 16 games with 14 2011 starts...led the team with 836 rushing yards and seven touchdowns on 155 attempts...became the first player in franchise history to reach 5,000 career rushing yards...registered 16 catches for 135 yards.

10/9 vs. New Orleans: Totaled a season-best 115 rushing yards with one rushing touchdown, a 69-yarder.

Steelers

DEANGELO WILLIAMS

11/27 at Indianapolis: Registered a season-high two rushing touchdowns, scoring on runs of 25 and two yards.

12/11 vs. Atlanta: Recorded a season-long rush of 74 yards that went for a touchdown.

12/18 at Houston: Sealed the victory with a 24-yard touchdown run in the fourth quarter.

12/24 vs. Tampa Bay: Tied his season-high of two rushing touchdowns.

1/1 at New Orleans: Eclipsed 5,000 career rushing yards, achieving the milestone on a two-yard rush in the first quarter.

(6-6) (CAR): Started the first six games...
was inactive for the next three before being
placed on the Panthers' Reserve/Injured List on November 17...produced 361 rushing yards with one touchdown on 87 carries...recorded 11 catches for 61 yards.

10/3 at New Orleans: Scored on a change-of-direction 39-yard run.

10/24 vs. San Francisco: Suffered a right foot injury in the fourth quarter that caused him to miss the next three games and eventually be placed on the team's Reserve/Injured List.

(13-13) (CAR): Started 13 games...was inactive for three games, including the last two, due to a sprained ankle...ranked second on the team with 1,117 rushing yards with seven touchdowns on 216 carries...registered 29 catches for 252 yards.

10/18 at Tampa Bay: Carried a career-high 30 times for 152 yards with two touchdowns, scoring on runs of 20 yards and one yard.

11/1 at Arizona: Gained a season-best 158 yards on 23 attempts to become the Panthers' all-time leading rusher...set a team record for the longest run from scrimmage with a 77-yard gallop in the first quarter.

11/8 at New Orleans: Generated 149 rushing yards with two touchdowns on 21 carries...scampered 66 yards for a touchdown on the Panthers' second play from scrimmage...added a seven-yard touchdown run later in first quarter.

11/19 vs. Miami: Totaled 122 rushing yards on 13 attempts...scored on a two-point conversion run following a fourth-quarter touchdown.

(16-16/1-1) (CAR): Started all 16 games for first time in career, and started the lone

postseason contest...rushed for a single-season careerhigh 1,515 yards with a single-season career-best 18 touchdowns on 273 carries...collected 22 receptions for 121 yards with two touchdowns...ranked third in the NFL in rushing yards and led all rushers with at least 100 attempts in average yards per carry...set a single-season career-high with eight 100-yard games.

10/5 vs. Kansas City: Totaled 123 yards with two touchdowns on 20 attempts, scoring on runs of 10 and 32 yards...also caught a 25-yard touchdown pass.

10/19 vs. New Orleans: Caught a four-yard touchdown pass.

10/26 vs. Arizona: Posted 108 yards on 17 carries, including a 15-yard touchdown.

11/9 at Oakland: Tallied 140 yards on 19 attempts with a 69-yard touchdown.

11/16 vs. Detroit: Accumulated 120 yards with two touchdowns on 14 carries, scoring on runs of 56 and four yards...combined with Jonathan Stewart (130 yards) to become the first backs in Panthers' history to both top 100 yards in the same contest.

11/23 at Atlanta: Registered 101 yards with a five-yard touchdown on 19 attempts.

11/30 at Green Bay: Scored a team-record and careerhigh four rushing touchdowns...all four scores came on one-yard runs, including the game-winner with 1:31 remaining in the fourth quarter.

12/8 vs. Tampa Bay: Amassed 186 yards with two touchdowns on 19 carries, scoring on runs of 16 and 36 yards...combined with Stewart to rush for a team-record 299 yards.

12/14 vs. Denver: Scampered 56 yards for a touchdown in the third quarter.

12/21 at N.Y. Giants: Registered 108 yards on 24 attempts...tied the team record and a career-high with four rushing touchdowns...scored on runs of 13, five, one and 30 yards.

12/28 at New Orleans: Produced 178 yards on 25 carries.

NFC Divisional Playoff 1/10 vs. Arizona: Rushed for 63 yards on 12 attempts and caught one pass for six yards.

DEANGELO WILLIAMS

2007

(16-0) (CAR): Played in all 16 games ... rushed for 717 yards with four touchdowns

on 144 attempts...notched 23 receptions for 175 yards with one touchdown.

9/30 vs. Tampa Bay: Scored on a 24-yard reception.

10/14 at Arizona: Rushed for 121 yards with one touchdown on 10 carries, with a long rush of 75 yards.

12/16 vs. Seattle: Sealed the victory with a 35-yard touchdown run with 1:17 remaining in the fourth quarter.

12/30 at Tampa Bay: Totaled 121 rushing yards with two touchdowns...scored on runs of one yard and 32 yards...became the first Panthers running back to score two rushing touchdowns in a single game since Stephen Davis (at Tampa Bay, 11/6/05).

(13-2) (CAR): Played in 13 games with two starts...inactive for three games due

to a right ankle injury...served as the Panthers' primary kick returner...rushed for 501 yards with one touchdown on 121 carries...notched 33 receptions for 313 yards with one touchdown...his rushing yards and rushing attempts then ranked as the secondhighest totals for a rookie in Panthers' history...his 33 receptions at the time stood third in team history among rookies.

9/17 at Minnesota: Scored his first NFL touchdown on a three-yard run.

10/1 vs. New Orleans: Galloped a season-long 31 yards to set up the team's first touchdown.

11/19 vs. St. Louis: Generated his first career 100-yard rushing effort on 20 carries.

11/26 at Washington: Made first career start in place of injured RB DeShaun Foster.

12/4 at Philadelphia: Generated 175 scrimmage yards on team highs of 74 rushing yards and 101 receiving yards...had a single-game career-high seven receptions...became the first running back in team history to produce a 100-yard receiving game...his performance also enabled him to become the first player in team history to record a 100-yard rushing game and 100yard receiving contest during their Panthers' career.

COLLEGE

Played in 44 contests with 35 starts at Memphis (2002-05)...was named Confer-

ence USA Offensive Player of the Year and earned firstteam All-Conference USA honors in three consecutive seasons (2003-05)...totaled 6,026 rushing yards on 969 attempts with 55 rushing touchdowns...added 70 receptions for 723 yards with five receiving touchdowns...added 824 kickoff return uards...left Memphis as the NCAA Division I-A all-time leader with 7,573 allpurpose yards (since broken)...became the fourth player in NCAA Division I-A history to compile more than 6,000 career rushing yards, joining Tony Dorsett, Ricky Williams and Ron Dayne...ended his career ranked fourth all-time with 6,026 yards rushing....is the NCAA record holder with 34 career 100-yard games...is the Conference USA's career leader with 6,026 rushing yards and 55 touchdowns...in 2005, was named to the Walter Camp All-America Team...also in 2005, was the inaugural winner of the ARA Sportsmanship Award, presented by the Awards and Recognition Association to the Division I football player who best exhibits sportsmanship both on and off the field...in 2004, he earned first-team All-America honors by Pro Football Weekly, second-team All-American honors by Sl.com and third-team All-America honors by the Associated Press...as a freshman in 2002, was named to the Conference-USA's All-Freshman Team by The Sporting News...majored in marketing.

PERSONAL

Attended Wynne High School (Wynne, Ark.)...named to SuperPrep Football

Magazine's All-America and All-Region Team...named the Arkansas Democrat-Gazette 2001 Offensive Player of the Year...named to the Associated Press Arkansas Super Team in 2001...rushed for a single-season record 2,204 yards with 34 touchdowns as a senior, and led squad to the state 4A championship...had 939 yards rushing in four playoff games, including 26 carries for 302 yards and six touchdowns against Greenwood High School... rushed for 194 yards on 24 attempts in the state championship game against Stuttgart...scored two rushing touchdowns, one receiving touchdown and one return touchdown in the state championship game...named to the Arkansas All-State team in 2000...also lettered in track, and holds the state 4A record in the 100 meters with an electronically-timed 10.81...helped team to a second-place finish in the 2001 state track championships...son of Odell and the late Sandra Hill...has two daughters, Rhiya and Reyna and one son, DeAngelo, Jr... Full name: DeAngelo C. Williams.

Steelers

DEANGELO WILLIAMS

MITI	I TAMC' ou se	A 3 4 5 - 5	W 0444	CTATION	100								
WILL	LIAMS' 2015 G	AME-E	Y-GAME		JSHING					-	CEIVING		
Date	Opponent	GP	GS	Att	Yds	Avg	Lg	TD	No	Yds	Avg	Lg	TI
9/10	at New England	1	1	21	127	6.0	28	0	1	5	5.0	- E	i
9/20	SAN FRANCISCO	1	1	20	77	3.9	16	3	4	15	3.8	11	
3/27	at St. Louis	1	1	1	2	2.0	2	0	0	0	0.0	0	
10/1	BALTIMORE	1	0	2	5	2.5	8	0	0	0	0.0	0	
10/12	at San Diego	1	0	5	20	4.0	7	0	0	0	0.0	0	
10/18	ARIZONA	1	0	1	-1	-1.0	-1	0	0	0	0.0	0	
10/25	at Kansas City	1	0	4	9	2.3	6	0	1	8	8.0	8	
11/1	CINCINNATI	1	0	9	71	7.9	55	0	4	39	9.8	14	
11/8	OAKLAND	1	0	27	170	6.3	53	2	2	55	27.5	33	
11/15	CLEVELAND	1	1	17	54	3.2	12	0	1	15	15.0	15	
11/29	at Seattle	1	1	8	29	3.6	7	1	7	88	12.6	34	
12/6	INDIANAPOLIS	1	1	26	134	5.2	21	0	5	31	6.2	15	
12/13	at Cincinnati	1	1	23	76	3.3	15	2	2	15	7.5	9	
12/20	DENVER	1	1	14	26	1.9	5	1	5	30	6.0	19	
12/27	at Baltimore	1	1	17	100	5.9	30	2	6	53	8.8	22	
1/3	at Cleveland	1	1	5	8	1.6	6	0	2	13	6.5	7	
SEASOI	N TOTALS	16	10	200	907	4.5	55	11	40	367	9.2	34	
	EASON												
1/9	at Cincinnati							ACTIVE					
1/17	at Denver							ACTIVE					
POSTSE	EASON TOTALS	0	0	0	0	0.0	0	0	0	0	0.0	0	
WTI	LIAMS' 2014 G	AME.E	V-CAME	CTATICT	ine								
771	LIAINIJ 2014 U	A IVI E-E	I-UAIVIE										
		-			JSHING						CEIVING		-
Date	Opponent	GP	GS 1	Att 14	Yds 72	Avg 5.1	Lg 17	TD 0	No 0	Yds O	Avg 0.0	Lg O	T
9/7 9/14	at Tampa Bay DETROIT	1	1	14	72	5.1		ACTIVE	U	U	0.0	U	
9/14	PITTSBURGH							ACTIVE					
9/28	at Baltimore	1	1	11	34	3.1	7	0	0	0	0.0	0	
10/5	CHICAGO	-	-	- 11	34	3.1		ACTIVE	U	· ·	0.0	Ü	
10/12	at Cincinnati							ACTIVE					
10/12	at Green Bay							ACTIVE					
10/26	SEATTLE							ACTIVE					
10/30	NEW ORLEANS	1	1	7	20	2.9	7	0	1	30	30.0	30	
11/10	at Philadelphia	1	1	13	31	2.4	8	0	3	17	5.7	7	
11/16	ATLANTA	1	1	10	41	4.1	8	0	1	-3	-3.0	-3	
11/30	at Minnesota	1	1	7	21	3.0	9	0	0	0	0.0	0	
12/7	at New Orleans			•				ACTIVE					
12/14	TAMPA BAY							ACTIVE					
12/21	CLEVELAND							ACTIVE					
12/28	at Atlanta							ACTIVE					
SEASO	N TOTALS	6	6	62	219	3.5	17	0	5	44	8.8	30	
рпете	EASON												
1/3	ARIZONA	1	0	4	16	4.0	12	0	0	0	0.0	0	
1/10	at Seattle	1	0	2	14	7.0	8	0	2	2	1.0	2	
POSTSE	EASON TOTALS	2	0	6	30	5.0	12	0	2	2	1.0	2	
11/17/	1 TABEOLOGO												
11///	LIAMS' 2013 G	AME-E	Y-GAME										
Data	Oppopent	GP	GS		JSHING Yds	Ava	l a	TD	N-	RE Yds	CEIVING	l a	Т
Date 9/8	Opponent SEATTLE	1	1	Att 17	7 as 86	Avg 5.1	Lg 16	0	No 3	ras 14	Avg 4.7	Lg 10	١
9/8 9/15	at Buffalo	1	1	22	85	3.9	21	0	0	0	0.0	0	
9/15	N.Y. GIANTS	1	1	23	120	5.2	27	0	1	-3	-3.0	-3	
10/6	at Arizona	1	1	12	39	3.3	9	0	2	-3 30	-3.0 15.0	-3 19	
10/13	at Minnesota	1	1	17	64	3.8	22	0	5	53	10.6	18	
10/20	ST. LOUIS	1	1	15	40	2.7	12	0	1	19	19.0	19	
10/24	at Tampa Bay	1	1	8	43	5.4	12t	1	1	8	8.0	8	
11/3	ATLANTA	1	1	13	43	3.2	9	0	2	12	6.0	9	
L 1/ J	ALLANIA	1	1	13	+4	J.L	J	U	۷	TC	0.0	5	

2016 PLAYERS

DEANGELO WILLIAMS =

				RU	SHING					RE	CEIVING		
Date	Opponent	GP	GS	Att	Yds	Avg	Lg	TD	No	Yds	Avg	Lg	TD
11/10	at San Francisco	1	1	8	46	5.8	27t	1	0	0	0.0	0	0
11/18	NEW ENGLAND	1	1	6	14	2.3	6	0	2	11	5.5	7	0
11/24	at Miami	1	1	10	31	3.1	9	0	2	16	8.0	13	0
12/1	at Tampa Bay						I N	ACTIVE					
12/8	at New Orleans	1	1	13	52	4.0	9	0	1	11	11.0	11	0
12/15	N.Y. JETS	1	1	15	81	5.4	18	0	3	87	29.0	72t	1
12/22	NEW ORLEANS	1	1	12	67	5.6	43t	1	1	0	0.0	0	0
12/29	at Atlanta	1	1	10	33	3.3	24	0	2	75	37.5	56	0
SEASO	N TOTALS	15	15	201	843	4.2	43t	3	26	333	12.8	72t	1
POSTS	EASON												
1/12	SAN FRANCISCO	1	1	5	13	2.6	7	0	0	0	0.0	0	0
POSTSE	EASON TOTALS	1	1	5	13	2.6	7	0	0	0	0.0	0	0

				RU	ISHING					RE	CEIVING		
Date	Opponent	GP	GS	Att	Yds	Avg	Lg	TD	No	Yds	Avg	Lg	TD
9/9	at Tampa Bay	1	1	6	-1	-0.2	7	0	1	5	5.0	5	0
9/16	NEW ORLEANS	1	1	14	69	4.9	27	1	0	0	0.0	0	0
9/20	N.Y. GIANTS	1	1	11	50	4.5	16	0	2	23	11.5	14	0
9/30	at Atlanta	1	1	11	49	4.5	13t	1	1	2	2.0	2	0
10/7	SEATTLE	1	1	6	6	1.0	4	0	0	0	0.0	0	0
10/21	DALLAS	1	0	2	4	2.0	3	0	0	0	0.0	0	0
10/28	at Chicago	1	0	11	33	3.0	17	0	0	0	0.0	0	0
11/4	at Washington	1	0	6	37	6.2	30t	1	0	0	0.0	0	0
11/11	DENVER	1	0	6	6	1.0	4	0	1	17	17.0	17	0
11/18	TAMPA BAY	1	0	7	18	2.6	5	0	0	0	0.0	0	0
11/26	at Philadelphia	1	0	11	21	1.9	4	0	0	0	0.0	0	0
12/2	at Kansas City	1	1	12	67	5.6	13	0	1	1	1.0	1	0
12/9	ATLANTA	1	1	17	56	3.3	13	0	2	56	28.0	53t	1
12/16	at San Diego	1	1	22	93	4.2	12	0	2	51	25.5	45t	1
12/23	OAKLAND	1	1	10	19	1.9	14	0	2	29	14.5	22	0
12/30	at New Orleans	1	1	21	210	10.0	65	2	1	3	3.0	3	0
SEASON	I TOTALS	16	10	173	737	4.3	65	5	13	187	14.4	53t	2

				RU	SHING					RE	CEIVING		
Date	Opponent	GP	GS	Att	Yds	Avg	Lg	TD	No	Yds	Avg	Lg	TD
9/11	at Arizona	1	1	12	30	2.5	8	0	1	6	6.0	6	0
9/18	GREEN BAY	1	1	5	13	2.6	6	0	4	23	5.8	10	0
9/25	JACKSONVILLE	1	1	10	18	1.8	5	0	2	17	8.5	11	0
10/2	at Chicago	1	1	10	82	8.2	26	0	0	0	0.0	0	0
10/9	NEW ORLEANS	1	1	9	115	12.8	69t	1	0	0	0.0	0	0
10/16	at Atlanta	1	1	12	44	3.7	18	0	1	2	2.0	2	0
10/23	WASHINGTON	1	1	10	35	3.5	8	0	0	0	0.0	0	0
10/30	MINNESOTA	1	1	7	26	3.7	12	0	2	13	6.5	7	0
11/13	TENNESSEE	1	1	8	35	4.4	21	0	0	0	0.0	0	0
11/20	at Detroit	1	1	10	73	7.3	29	0	1	32	32.0	32	0
11/27	at Indianapolis	1	1	15	69	4.6	25t	2	0	0	0.0	0	0
12/4	at Tampa Bay	1	1	11	29	2.6	9	0	0	0	0.0	0	0
12/1	ATLANTA	1		7	87	12.4	74t	1	1	4	4.0	4	0
12/18	at Houston	1	1	15	61	4.1	24t	1	0	0	0.0	0	0
12/24	TAMPA BAY	1		7	66	9.4	22t	2	2	18	9.0	10	0
1/1	at New Orleans	1	1	7	53	7.6	20	0	2	20	10.0	12	0
SEASOI	N TOTALS	16	14	155	836	5.4	74t	7	16	135	8.4	32	0

Steelers

) WILI	

Mist	I TABACI oo oo			071710									
WILL	LIAMS' 2010 G	AME-	BY-GAME										
D-4-	0	CD	cc		USHING	A		TD	N-		CEIVING		TD
Date 9/12	Opponent at N.Y. Giants	GP 1	GS 1	Att 16	Yds 62	Avg 3.9	Lg 29	TD 0	No 0	Yds 0	Avg 0.0	Lg 0	TD 0
9/19	TAMPA BAY	1	1	17	54	3.2	11	0	3	20	6.7	11	0
9/26	CINCINNATI	1	1	10	64	6.4	26	0	0	0	0.0	0	0
10/3	at New Orleans	1	1	13	86	6.6	39t	1	1	14	14.0	14	0
10/10	CHICAGO	1	1	12	51	4.3	23	0	3	8	2.7	5	0
10/24	SAN FRANCISCO	1	1	19	44	2.3	10	0	4	19	4.8	8	0
10/31	at St. Louis							ACTIVE					
11/7	NEW ORLEANS							ACTIVE					
11/14	at Tampa Bay							ACTIVE					
11/21	BALTIMORE							INJURED L					
11/28	at Cleveland							INJURED L					
12/5 12/12	at Seattle ATLANTA							'INJURED L 'Injured L					
12/12	ARIZONA							'INJURED L 'INJURED L					
12/23	at Pittsburgh							INJURED L					
1/2	at Atlanta							INJURED L					
	N TOTALS	6	6	87	361	4.1	39t	1	11	61	5.5	14	0
WIL	LIAMS' 2009 G	AME-	BY-GAMI	E STATIS	TICS								
					USHING						CEIVING		
Date	Opponent	GP	GS	Att	Yds	Avg	Lg	TD	No	Yds	Avg	Lg	TD
9/13	PHILADELPHIA	1	1	14	37	2.6	11t	1	4	42	10.5	20	0
9/20	at Atlanta	1	1	16	79	4.9	16	1	3	32	10.7	18	0
9/28	at Dallas	1	1	11	64	5.8	17	0	2	10	5.0	6	0
10/11 10/18	WASHINGTON	1	1	18 30	40 152	2.2 5.1	7 20t	0 2	2	19 20	9.5 10.0	10 16	0
10/18	at Tampa Bay BUFFALO	1	1	16	89	5.1	20t 17	1	5	50	10.0	12	0
11/1	at Arizona	1	1	23	158	6.9	77	0	0	0	0.0	0	0
11/1	at New Orleans	1	1	21	149	7.1	66t	2	2	12	6.0	7	0
11/15	ATLANTA	1	1	19	92	4.8	28	0	1	30	30.0	30	0
11/19	MIAMI	1	1	13	122	9.4	50	0	1	9	9.0	9	0
11/29	at N.Y. Jets	1	1	16	40	2.5	18	0	4	10	2.5	6	0
12/6	TAMPA BAY						IN	ACTIVE					
12/13	at New England	1	1	13	82	6.3	26	0	2	15	7.5	9	0
12/20	MINNESOTA	1	1	6	13	2.2	5	0	1	3	3.0	3	0
12/27	at N.Y. Giants							ACTIVE					
1/3	NEW ORLEANS							ACTIVE					
SEASO	N TOTALS	13	13	216	1,117	5.2	77	7	29	252	8.7	30	0
WIL	LIAMS' 2008 G	AMF-	RY-GAMI	E STATIS	TICS								
					USHING					DE	CEIVING		
Date	Opponent	GP	GS	Att	Yds	Avg	Lg	TD	No	Yds	Avg	Lg	TD
9/7	at San Diego	1	1	18	86	4.8	11	0	1	4	4.0	4	0
9/14	CHICAGO	1	1	11	31	2.8	8	0	1	-6	-6.0	-6	0
9/21	at Minnesota	1	1	10	27	2.7	8	0	2	17	8.5	12	0
9/28	ATLANTA	1	1	15	54	3.6	21	0	2	9	4.5	7	0
10/5	KANSAS CITY	1	1	20	123	6.2	32t	2	1	25	25.0	25t	1
10/12	at Tampa Bay	1	1	11	27	2.5	7	0	2	8	4.0	6	0
10/19	NEW ORLEANS	1	1	18	66	3.7	17	0	1	4	4.0	4t	1
10/26	ARIZONA	1	1	17	108	6.4	15t	1	2	15	7.5	13	0
11/9	at Oakland	1	1	19	140	7.4	69t	1	1	3	3.0	3	0
11/16	DETROIT	1	1	14	120	8.6	56t	2	0	0	0.0	0	0
11/23	at Atlanta	1	1	19 21	101 72	5.3 3.4	21 27	1 4	2	19 14	9.5 4.7	11 6	0
11/30 12/8	at Green Bay TAMPA BAY	1	1	19	186	9.8	41	2	3 1	14 6	6.0	6	0
12/14	DENVER	1	1	19	186	7.3	56t	1	3	3	1.0	4	0
12/21	at N.Y. Giants	1	1	24	108	4.5	30t	4	0	0	0.0	0	0
	at New Orleans	1	1	25	178	7.1	30	0	0	0	0.0	0	0
	N TOTALS	16	16	273	1,515	5.5	69t	18	22	121	5.5	25t	2

2014 Carolina

NFL TOTALS

2015 Pittsburgh

STEELERS TOTALS

1,632

7,753

3.5

4.5

4.8

4.5

1,988

8.8

9.2

9.1

9.2

72t

DEANGELO WILLIAMS

	LIAMS' 2008 C	GAME-I	BY-GAME	STATIS	TICS (Cont	inued)								
2051	SEASON			R	USHING						RE	CEIVING		
Date	Opponent	GP	GS	Att	Yds	Avg	Lg	TD	ı	No	Yds	Avg	Lg	T
1/10	ARIZONA	1	1	12	63	5.3	31	0		1	6	6.0	6	
' 0515	EASON TOTALS	1	1	12	63	5.3	31	U		1	6	6.0	6	
11/1	LIAMS' 2007 G	AME-E	BY-GAME	STATIS	TICS									
				R	USHING						RE	CEIVING		
Date	Opponent	GP	GS	Att	Yds	Avg	Lg	TD	I	No	Yds	Avg	Lg	1
9/9	at St. Louis	1	0	15	62	4.1	12	0		1	11	11.0	11	
9/16	HOUSTON	1	0	8	31	3.9	16	0		4	20	5.0	7	
3/23	at Atlanta	1	0	11	47	4.3	13	0		0	0	0.0	0	
9/30	TAMPA BAY	1	0	2	5	2.5	5	0		3	37	12.3	24t	
10/7	at New Orleans	1	0	7	23	3.3	10	0		0	0	0.0	0	
10/14		1	0	10	121	12.1	75	1		0	0	0.0	0	
10/28		1	0	5	14	2.8	7	0		6	11	1.8	8	
11/4	at Tennessee	1	0	4	15	3.8	14	0		2	10	5.0	5	
11/11		1	0	7	27	3.9	12	0		0	0	0.0	0	
11/18	at Green Bay	1	0	6	22	3.7	9	0		1	18	18.0	18	
11/25		1	0	4	19	4.8	6	0		0	0	0.0	0	
12/2	SAN FRANCISCO	1	0	17	82	4.8	23	0		1	46	46.0	46	
12/9	at Jacksonville	1	0	3	7	2.3	7	0		2	5	2.5	5	
12/16	SEATTLE	1	0	15	61	4.1	35t	1		2	11	5.5	7	
12/22	DALLAS	1	0	10	60	6.0	39	0		1	6	6.0	6	
12/30	at Tampa Bay	1	0	20	121	6.1	32t	2		0	0	0.0	0	
SEASO	IN TOTALS	16	0	144	717	5.0	75	4		23	175	7.6	46	
WΙ	LIAMS' 2006 C	GAME-I	BY-GAME								DE	CEIVING		
				R	USHING	Ava	l a	ΤN		No.		CEIVING	l a	
Date	Opponent	GP	GS	R Att	USHING Yds	Avg	L g	TD O	ı	No 1	Yds	Avg	Lg R	
Date 9/10	Opponent ATLANTA	GP 1	GS 0	R Att O	USHING Yds 0	0.0	Ō	0		1	Yds 8	Avg 8.0	8	1
Date 9/10 9/17	Opponent ATLANTA at Minnesota	GP 1 1	GS 0 0	Att 0 13	VSHING Yds 0 74	0.0 5.7	0 23	0		1 5	Yds 8 24	Avg 8.0 4.8	8 16	
Date 9/10 9/17 9/24	Opponent ATLANTA at Minnesota at Tampa Bay	GP 1 1	GS 0 0	R Att 0 13 4	VSHING Yds 0 74 -1	0.0 5.7 -0.3	0 23 3	0 1 0	,	1 5 0	Yds 8 24 0	8.0 4.8 0.0	8 16 0	
Date 9/10 9/17 9/24 10/1	Opponent ATLANTA at Minnesota at Tampa Bay NEW ORLEANS	GP 1 1 1	GS 0 0 0 0	R Att 0 13 4 8	VSHING Yds 0 74 -1 62	0.0 5.7 -0.3 7.8	0 23 3 31	0 1 0 0	,	1 5 0 1	Yds 8 24 0 9	8.0 4.8 0.0 9.0	8 16 0 9	1
Date 9/10 9/17 9/24 10/1 10/8	Opponent ATLANTA at Minnesota at Tampa Bay NEW ORLEANS CLEVELAND	GP 1 1 1 1	GS 0 0 0 0 0 0 0	R Att 0 13 4 8 1	USHING Yds 0 74 -1 62 4	0.0 5.7 -0.3 7.8 4.0	0 23 3 31 4	0 1 0 0		1 5 0 1	Yds 8 24 0 9	8.0 4.8 0.0 9.0 0.0	8 16 0 9	1
Date 9/10 9/17 9/24 10/1 10/8	Opponent ATLANTA at Minnesota at Tampa Bay NEW ORLEANS CLEVELAND TAMPA BAY	GP 1 1 1 1 1	GS 0 0 0 0 0 0 0 0 0 0 0	R Att 0 13 4 8 1	USHING Yds 0 74 -1 62 4 19	0.0 5.7 -0.3 7.8 4.0 2.7	0 23 3 31 4 15	0 1 0 0 0		1 5 0 1 0	Yds 8 24 0 9 0	8.0 4.8 0.0 9.0 0.0	8 16 0 9 0	
Date 9/10 9/17 9/24 10/1 10/8 11/13	Opponent ATLANTA at Minnesota at Tampa Bay NEW ORLEANS CLEVELAND TAMPA BAY ST. LOUIS	GP 1 1 1 1 1 1	GS 0 0 0 0 0 0 0 0 0 0 0 0 0 0 0 0 0 0 0	R Att 0 13 4 8 1 7	USHING Yds 0 74 -1 62 4 19	0.0 5.7 -0.3 7.8 4.0 2.7 5.7	0 23 3 31 4 15 31	0 1 0 0 0 0		1 5 0 1 0 1 2	Yds 8 24 0 9 0 11 24	Avg 8.0 4.8 0.0 9.0 0.0 11.0	8 16 0 9 0 11 18	1
Date 9/10 9/17 9/24 10/1 10/8 11/13 11/19	Opponent ATLANTA at Minnesota at Tampa Bay NEW ORLEANS CLEVELAND TAMPA BAY ST. LOUIS at Washington	GP 1 1 1 1 1 1 1	6S 0 0 0 0 0 0	R Att 0 13 4 8 1 7 20 17	USHING Yds 0 74 -1 62 4 19 114	0.0 5.7 -0.3 7.8 4.0 2.7 5.7 3.7	0 23 3 31 4 15 31 28	0 1 0 0 0 0 0		1 5 0 1 0 1 2 3	Yds 8 24 0 9 0 11 24 23	8.0 4.8 0.0 9.0 0.0 11.0 12.0 7.7	8 16 0 9 0 11 18	
Date 9/10 9/17 9/24 10/1 10/8 11/13 11/19 11/26	Opponent ATLANTA at Minnesota at Tampa Bay NEW ORLEANS CLEVELAND TAMPA BAY ST. LOUIS at Washington at Philadelphia	GP 1 1 1 1 1 1 1 1	GS 0 0 0 0 0 0 0 0 1 1 1	R Att 0 13 4 8 1 7 20 17	USHING Yds 0 74 -1 62 4 19 114 63 74	0.0 5.7 -0.3 7.8 4.0 2.7 5.7 3.7 4.4	0 23 3 31 4 15 31 28 20	0 1 0 0 0 0 0 0		1 5 0 1 0 1 2 3	Yds 8 24 0 9 0 11 24 23 101	8.0 4.8 0.0 9.0 0.0 11.0 12.0 7.7	8 16 0 9 0 11 18 14	1
Date 9/10 9/17 9/24 10/1 10/8 11/13 11/19 11/26 12/4 12/10	Opponent ATLANTA at Minnesota at Tampa Bay NEW ORLEANS CLEVELAND TAMPA BAY ST. LOUIS at Washington at Philadelphia N.Y. GIANTS	GP 1 1 1 1 1 1 1 1 1	GS 0 0 0 0 0 0 0 0 1 1 0 0 0	R Att 0 13 4 8 1 7 20 17 17 2	USHING Yds 0 74 -1 62 4 19 114 63 74	0.0 5.7 -0.3 7.8 4.0 2.7 5.7 3.7 4.4 0.5	0 23 3 31 4 15 31 28 20 3	0 1 0 0 0 0 0 0		1 5 0 1 0 1 2 3 7	Yds 8 24 0 9 0 11 24 23 101 45	8.0 4.8 0.0 9.0 0.0 11.0 12.0 7.7 14.4 11.3	8 16 0 9 0 11 18 14 41 22	1
Date 9/10 9/17 9/24 10/1 10/8 11/13 11/19 11/26 12/4 12/10 12/17	Opponent ATLANTA at Minnesota at Tampa Bay NEW ORLEANS CLEVELAND TAMPA BAY ST. LOUIS at Washington at Philadelphia N.Y. GIANTS PITTSBURGH	GP 1 1 1 1 1 1 1 1 1 1 1 1 1 1 1 1 1	GS 0 0 0 0 0 0 0 0 1 1 0 0 0 0	R Att 0 13 4 8 1 7 20 17 17 2 2 2	VSHING Yds 0 74 -1 62 4 19 114 63 74 1 2	0.0 5.7 -0.3 7.8 4.0 2.7 5.7 3.7 4.4 0.5	0 23 3 31 4 15 31 28 20 3	0 1 0 0 0 0 0 0 0		1 5 0 1 0 1 2 3 7 4 2	Yds 8 24 0 9 0 11 24 23 101 45	8.0 4.8 0.0 9.0 0.0 11.0 12.0 7.7 14.4 11.3 5.5	8 16 0 9 0 11 18 14 41 22 8	
Date 9/10 9/17 9/24 10/1 10/8 11/13 11/19 11/26 12/4 12/10 12/17	Opponent ATLANTA at Minnesota at Tampa Bay NEW ORLEANS CLEVELAND TAMPA BAY ST. LOUIS at Washington at Philadelphia N.Y. GIANTS PITTSBURGH at Atlanta	GP 1 1 1 1 1 1 1 1 1 1 1 1 1 1 1 1	GS 0 0 0 0 0 0 0 1 1 0 0 0 0 0 0 0 0 0 0	R Att 0 13 4 8 1 7 20 17 17 2 2 21	USHING Yds 0 74 -1 62 4 19 114 63 74 1 2 82	0.0 5.7 -0.3 7.8 4.0 2.7 5.7 3.7 4.4 0.5 1.0	0 23 3 31 4 15 31 28 20 3 1	0 1 0 0 0 0 0 0 0 0		1 5 0 1 0 1 2 3 7 4 2	Yds 8 24 0 9 0 11 24 23 101 45 11 5	Avg 8.0 4.8 0.0 9.0 0.0 11.0 12.0 7.7 14.4 11.3 5.5	8 16 0 9 0 11 18 14 41 22 8 5	
Date 9/10 9/17 9/24 10/1 10/8 11/13 11/19 11/26 12/4 12/10 12/17 12/24	Opponent ATLANTA at Minnesota at Tampa Bay NEW ORLEANS CLEVELAND TAMPA BAY ST. LOUIS at Washington at Philadelphia N.Y. GIANTS PITTSBURGH at Atlanta at New Orleans	GP 1 1 1 1 1 1 1 1 1 1 1 1 1 1 1 1 1 1 1	6S 0 0 0 0 0 0 0 1 1 0 0 0 0 0 0 0 0 0 0	R Att 0 13 4 8 1 7 20 17 17 2 2 21 9	USHING Yds 0 74 -1 62 4 19 114 63 74 1 2 82	0.0 5.7 -0.3 7.8 4.0 2.7 5.7 3.7 4.4 0.5 1.0 3.9	0 23 3 31 4 15 31 28 20 3 1	0 1 0 0 0 0 0 0 0 0 0		1 5 0 1 0 1 2 3 7 4 2 1 6	Yds 8 24 0 9 0 11 24 23 101 45 11 5 52	Avg 8.0 4.8 0.0 9.0 0.0 11.0 12.0 7.7 14.4 11.3 5.5 5.0 8.7	8 16 0 9 0 11 18 14 41 22 8 5	
Date 9/10 9/17 9/24 10/1 10/8 11/13 11/19 11/26 12/4 12/10 12/17 12/24 12/31 SEASO	Opponent ATLANTA at Minnesota at Tampa Bay NEW ORLEANS CLEVELAND TAMPA BAY ST. LOUIS at Washington at Philadelphia N.Y. GIANTS PITTSBURGH at Atlanta at New Orleans IN TOTALS	GP 1 1 1 1 1 1 1 1 1 1 1 1 1 1 1 1 1 1 1	6S 0 0 0 0 0 0 1 1 0 0 0 0 0 2	R Att 0 13 4 8 1 7 20 17 17 2 2 21	USHING Yds 0 74 -1 62 4 19 114 63 74 1 2 82	0.0 5.7 -0.3 7.8 4.0 2.7 5.7 3.7 4.4 0.5 1.0	0 23 3 31 4 15 31 28 20 3 1	0 1 0 0 0 0 0 0 0 0		1 5 0 1 0 1 2 3 7 4 2	Yds 8 24 0 9 0 11 24 23 101 45 11 5	Avg 8.0 4.8 0.0 9.0 0.0 11.0 12.0 7.7 14.4 11.3 5.5	8 16 0 9 0 11 18 14 41 22 8 5	
Date 3/10 3/17 3/24 10/1 10/8 11/19 11/26 12/4 12/10 12/17 12/24 12/31 5EASO	Opponent ATLANTA at Minnesota at Tampa Bay NEW ORLEANS CLEVELAND TAMPA BAY ST. LOUIS at Washington at Philadelphia N.Y. GIANTS PITTSBURGH at Atlanta at New Orleans N TOTALS	GP 1 1 1 1 1 1 1 1 1 1 1 1 1 1 1 1 1 1 1	6S 0 0 0 0 0 0 1 1 0 0 0 0 0 2	R Att 0 13 4 8 1 7 20 17 17 2 2 21 9	USHING Yds 0 74 -1 62 4 19 114 63 74 1 2 82	0.0 5.7 -0.3 7.8 4.0 2.7 5.7 3.7 4.4 0.5 1.0 3.9	0 23 3 31 4 15 31 28 20 3 1	0 1 0 0 0 0 0 0 0 0 0		1 5 0 1 0 1 2 3 7 4 2 1 6	Yds 8 24 0 9 0 11 24 23 101 45 11 5 52	Avg 8.0 4.8 0.0 9.0 0.0 11.0 12.0 7.7 14.4 11.3 5.5 5.0 8.7	8 16 0 9 0 11 18 14 41 22 8 5	
Date 9/10 9/17 9/17 9/24 10/8 11/13 11/19 11/26 12/4 12/10 12/17 12/24 12/31 5EASO	Opponent ATLANTA at Minnesota at Tampa Bay NEW ORLEANS CLEVELAND TAMPA BAY ST. LOUIS at Washington at Philadelphia N.Y. GIANTS PITTSBURGH at Atlanta at New Orleans IN TOTALS	GP 1 1 1 1 1 1 1 1 1 1 1 1 1 1 1 1 1 1 1	6S 0 0 0 0 0 0 1 1 0 0 0 0 0 2	R Att 0 13 4 8 1 7 20 17 17 2 2 21 9 121	USHING Yds 0 74 -1 62 4 19 114 63 74 1 2 82 7 501	0.0 5.7 -0.3 7.8 4.0 2.7 5.7 3.7 4.4 0.5 1.0 3.9	0 23 3 31 4 15 31 28 20 3 1	0 1 0 0 0 0 0 0 0 0 0		1 5 0 1 0 1 2 3 7 4 2 1 6	Yds 8 24 0 9 11 24 23 101 45 11 5 52 313	Avg 8.0 4.8 0.0 9.0 11.0 12.0 7.7 14.4 11.3 5.5 5.0 8.7	8 16 0 9 0 11 18 14 41 22 8 5	
Date 9/10 9/17 9/17 10/1 110/8 111/13 111/19 11/26 12/4 12/10 12/17 12/24 12/31 SEASO WII	Opponent ATLANTA at Minnesota at Tampa Bay NEW ORLEANS CLEVELAND TAMPA BAY ST. LOUIS at Washington at Philadelphia N.Y. GIANTS PITTSBURGH at Atlanta at New Orleans N TOTALS LITAINS' CAREE LAR SEASON	GP 1 1 1 1 1 1 1 1 1 1 1 1 1 1 1 1 1 1 1	GS 0 0 0 0 0 0 0 1 1 0 0 0 0 0 2 2	R Att 0 13 4 8 1 7 20 17 17 2 2 21 19 121	USHING Yds 0 74 -1 62 4 19 114 63 74 1 2 82 7 501	0.0 5.7 -0.3 7.8 4.0 2.7 5.7 3.7 4.4 0.5 1.0 3.9 0.8	0 23 3 31 4 15 31 28 20 3 1 10 11	0 1 0 0 0 0 0 0 0 0 0 0 0 0		1 5 0 1 0 1 2 3 7 4 2 1 6	Yds 8 24 0 9 0 11 24 23 101 45 11 5 52 313	Avg 8.0 4.8 0.0 9.0 0.0 11.0 12.0 7.7 14.4 11.3 5.5 5.0 8.7 9.5	8 16 0 9 0 11 18 14 41 22 8 5 18	
Date 9/10 9/17 9/24 10/1 110/8 11/13 11/19 11/26 12/4 12/10 12/17 12/24 12/31 SEASO WIII	Opponent ATLANTA at Minnesota at Tampa Bay NEW ORLEANS CLEVELAND TAMPA BAY ST. LOUIS at Washington at Philadelphia NY. GIANTS PITTSBURGH at Atlanta at New Orleans IN TOTALS LAR SEASON Team	GP 1 1 1 1 1 1 1 1 1 1 1 1 1 1 1 1 1 1 1	GS 0 0 0 0 0 0 0 0 1 1 0 0 0 0 0 2 ALS	R Att 0 13 4 8 1 7 20 17 17 2 2 21 9 121	USHING Yds 0 74 -1 62 4 19 114 63 74 1 2 82 7 501 USHING Yds	0.0 5.7 -0.3 7.8 4.0 2.7 5.7 3.7 4.4 0.5 1.0 3.9 0.8 4.1	0 23 3 31 4 15 31 28 20 3 1 10 11 31	0 1 0 0 0 0 0 0 0 0 0 0 0 0 0 0 0 0		1 5 0 1 0 1 2 3 7 4 2 1 6	Yds 8 24 0 9 0 11 24 23 101 45 11 5 52 313	8.0 4.8 0.0 9.0 0.0 11.0 7.7 14.4 11.3 5.5 8.7 9.5	8 16 0 9 0 11 18 14 41 22 8 5 18 41	
Date 9/10 9/17 9/24 10/1 110/8 111/19 111/26 112/4 112/17 112/24 112/31 SEASO WIII REGU	Opponent ATLANTA at Minnesota at Tampa Bay NEW ORLEANS CLEVELAND TAMPA BAY ST. LOUIS at Washington at Philadelphia N.Y. GIANTS PITTSBURGH at Atlanta at New Orleans IN TOTALS LITAINS' CAREE LAR SEASON Team Carolina	GP 1 1 1 1 1 1 1 1 1 1 1 1 1 1 1 1 1 1 1	GS 0 0 0 0 0 0 0 0 0 1 1 1 0 0 0 0 0 2 2 ALS	R Att 0 13 4 8 1 7 20 17 17 2 2 21 9 121 R Att 121	USHING Yds 0 74 -1 62 4 19 114 63 74 1 2 82 7 501 USHING Yds 501	0.0 5.7 -0.3 7.8 4.0 2.7 5.7 3.7 4.4 0.5 1.0 3.9 0.8 4.1	0 23 3 3 1 4 15 31 28 20 3 1 10 11 31	0 1 0 0 0 0 0 0 0 0 0 0 0 0 0 0 0 0 0 0		1 5 0 1 0 1 2 3 7 4 2 1 6 3 3 7	Yds 8 24 0 9 0 11 24 23 101 45 11 5 52 313 RE Yds 313	Avg 8.0 4.8 0.0 0.0 11.0 12.0 7.7 14.4 11.3 5.5 5.0 8.7 9.5	8 16 0 9 0 11 18 14 41 22 8 5 18 41	
Date 9/10 9/17 9/17 10/1 110/8 111/19 111/26 112/1 112/24 112/31 12/24 12/31 12/24 12/31 12/24 12/31 12/24 12/31 12/24 12/31 12/24 12/31 12/24 12/31 12/24 12/31 12/	Opponent ATLANTA at Minnesota at Tampa Bay NEW ORLEANS CLEVELAND TAMPA BAY ST. LOUIS at Washington at Philadelphia N.Y. GIANTS PITTSBURGH at Atlanta at New Orleans N TOTALS LAR SEASON Team Carolina Carolina	GP 1 1 1 1 1 1 1 1 1 1 1 1 1 1 1 1 1 1 1	6S 0 0 0 0 0 0 0 0 0 1 1 1 0 0 0 0 0 0 0	R Att 0 13 4 8 1 1 7 20 17 17 2 2 21 21 121	USHING Yds 0 74 -1 62 4 19 114 63 74 -1 2 82 7 501 USHING Yds 501 717	0.0 5.7 -0.3 7.8 4.0 2.7 5.7 3.7 4.4 0.5 1.0 3.9 0.8 4.1	0 23 3 3 14 15 31 28 20 3 1 10 11 31	0 1 0 0 0 0 0 0 0 0 0 0 0 0 0 0 0 0 0 0		1 5 0 1 0 1 2 3 7 4 2 1 6 333 No 333 223	Yds 8 24 0 9 0 11 24 23 101 45 11 5 2 313 RE Yds 313 175	Avg 8.0 4.8 0.0 11.0 12.0 7.7 14.4 11.3 5.5 5.0 8.7 9.5	8 16 0 9 0 11 18 14 41 22 8 5 18 41	
Date 9/10 9/17 10/8 11/13 11/19 11/26 12/4 12/10 12/17 12/24 12/31 EEGU WII 2006 2007 2008	Opponent ATLANTA at Minnesota at Tampa Bay NEW ORLEANS CLEVELAND TAMPA BAY ST. LOUIS at Washington at Philadelphia N.Y. GIANTS PITTSBURGH at Atlanta at New Orleans N TOTALS LITAINS' CAREE LAR SEASON Team Carolina Carolina	GP 1 1 1 1 1 1 1 1 1 1 1 1 1 1 1 1 1 1 1	6S 0 0 0 0 0 0 0 0 0 0 1 1 1 0 0 0 0 0 2 2 2 4 4 L S	R Att 0 13 4 8 1 7 20 17 17 2 2 21 19 121 R R Att 121 144 273	USHING Yds 0 74 -1 62 4 19 114 63 74 1 2 82 7 501 USHING Yds 501 717	0.0 5.7 -0.3 7.8 4.0 2.7 5.7 3.7 4.4 0.5 1.0 3.9 0.8 4.1	0 23 3 31 4 15 31 28 20 3 1 10 11 31	0 1 0 0 0 0 0 0 0 0 0 0 0 0 0 0 0 0 0 0		1 5 0 1 0 1 2 3 7 4 2 1 6 333 No 333 223 222	Yds 8 24 0 9 0 11 24 23 101 45 11 5 52 313 RE Yds 313 175 121	Avg 8.0 4.8 0.0 11.0 12.0 7.7 14.4 11.3 5.5 5.0 8.7 9.5	8 16 0 9 0 11 18 14 41 22 8 5 18 41	
Date 3/10 3/17 3/24 10/1 10/8 11/13 11/19 11/26 12/4 12/10 12/17 12/24 12/31 EEGU WII REGU 2006 2007 2008	Opponent ATLANTA at Minnesota at Tampa Bay NEW ORLEANS CLEVELAND TAMPA BAY ST. LOUIS at Washington at Philadelphia NY. GIANTS PITTSBURGH at Atlanta at New Orleans IN TOTALS LITAMIS' CAREE LAR SEASON Team Carolina Carolina Carolina Carolina	GP 1 1 1 1 1 1 1 1 1 1 1 1 1 1 1 1 1 1 1	6S 0 0 0 0 0 0 0 0 0 1 1 1 0 0 0 0 2 2 0 16 13	R Att 0 13 4 8 1 1 7 20 17 17 2 2 11 9 121 121 144 273 216	USHING Yds 0 74 -1 62 4 19 114 63 74 1 2 82 7 501 USHING Yds 501 717 1,515	0.0 5.7 -0.3 7.8 4.0 2.7 5.7 3.7 4.4 0.5 1.0 9.8 4.1 5.5 5.5 5.5	0 23 3 3 14 15 31 28 20 3 1 10 11 31 28 20 7 7 7 7 7	0 1 0 0 0 0 0 0 0 0 0 0 0 0 0 0 0 0 0 0		1 5 0 1 0 1 2 3 7 4 2 1 6 6 333 No 33 22 22 22 9	Yds 8 24 0 9 0 11 24 23 101 45 11 5 52 313 REE Yds 313 175 121 252	Avg 8.0 4.8 0.0 9.0 0.0 11.0 7.7 14.4 11.3 5.5 5.0 8.7 9.5 CEIVING Avg 9.5 7.6 5.5 8.7	8 16 0 9 0 11 18 14 41 22 8 5 18 41 41 22 8 41 30 25t 30	
Date 9/10 9/17 9/24 10/1 10/8 11/13 11/126 12/4 12/17 12/24 12/31 FEGU Vear 2006 2007 2008 2009 2010	Opponent ATLANTA at Minnesota at Tampa Bay NEW ORLEANS CLEVELAND TAMPA BAY ST. LOUIS at Washington at Philadelphia NY. GIANTS PITTSBURGH at Atlanta at New Orleans IN TOTALS LITAMIS' CAREE LAR SEASON Team Carolina Carolina Carolina Carolina	GP 1 1 1 1 1 1 1 1 1 1 1 1 1 1 1 1 1 1 1	6S 0 0 0 0 0 0 0 0 0 1 1 1 0 0 0 0 0 2 ALS	R Att 0 13 4 8 1 7 20 17 2 2 2 11 9 121 R Att 121 144 273 216 87	USHING Yds 0 74 -1 62 4 19 114 63 74 1 2 82 7 501 USHING Yds 501 717 1,515 1,117 361	0.0 5.7 -0.3 7.8 4.0 2.7 5.7 4.4 0.5 1.0 3.9 0.8 4.1 5.0 5.5 5.2 4.1	0 23 3 3 1 4 15 31 28 20 3 1 10 11 31 28 27 77 77 39t	0 1 0 0 0 0 0 0 0 0 0 0 0 0 0 0 0 0 0 0		1 5 0 1 0 1 2 3 7 4 2 1 6 6 333 8 2 2 2 2 2 9 1 1 1	Yds 8 24 0 9 0 11 24 23 101 45 11 55 52 313 RE Yds 313 175 121 252 61	Avg 8.0 4.8 0.0 0.0 11.0 7.7 14.4 11.3 5.5 5.0 8.7 9.5 CEIVING Avg 9.5 7.6 5.5 8.7	8 16 0 9 0 11 18 14 41 22 8 5 18 41 41 20 25 30 14	
Date 9/10 9/17 9/24 10/1 10/8 11/19 11/19 11/26 12/4 12/10 12/17 12/24 12/31 FEGU VIII VYear 2006 2007 2008 2009 2010	Opponent ATLANTA at Minnesota at Tampa Bay NEW ORLEANS CLEVELAND TAMPA BAY ST. LOUIS at Washington at Philadelphia N.Y. GIANTS PITTSBURGH at Atlanta at New Orleans IN TOTALS LITAINS' CAREE LAR SEASON Team Carolina Carolina Carolina Carolina Carolina Carolina Carolina Carolina Carolina	GP 1 1 1 1 1 1 1 1 1 1 1 1 1 1 1 1 1 1 1	6S 0 0 0 0 0 0 0 0 1 1 1 0 0 0 0 0 2 2 0 16 13 6 14	R R R R R R R R R R R R R R R R R R R	USHING Yds 0 74 -1 62 4 19 114 63 74 1 2 82 7 501 USHING Yds 501 717 1,515 1,117 361 836	0.0 5.7 -0.3 7.8 4.0 2.7 5.7 3.7 4.4 0.5 1.0 3.9 4.1 5.0 5.5 5.2 4.1 5.4	0 23 3 3 1 4 15 31 28 20 3 1 10 11 31 25 31 75 69 77 79 79 74	0 1 0 0 0 0 0 0 0 0 0 0 0 0 0 0 0 0 0 0		1 5 0 1 0 1 2 3 7 4 2 1 6 6 333 SOLUTION TO 1 1 1 1 1 1 1 1 1 1 1 1 1 1 1 1 1 1	Yds 8 24 0 9 0 11 24 23 101 45 11 5 52 313 175 121 252 61 135	Avg 8.0 4.8 0.0 0.0 11.0 12.0 7.7 14.4 11.3 5.5 5.0 8.7 9.5 CEIVING Avg 9.5 7.6 5.5 8.7	8 16 0 9 0 11 18 14 41 22 8 5 18 41 30 25t 30 14 32	
Date 9/10 9/17 9/24 10/1 10/8 11/19 11/26 12/4 12/10 12/17 12/24 12/31 5EASO WII REGU Year 2006 2007 2008 2009 2010 2011	Opponent ATLANTA at Minnesota at Tampa Bay NEW ORLEANS CLEVELAND TAMPA BAY ST. LOUIS at Washington at Philadelphia N.Y. GIANTS PITTSBURGH at Atlanta at New Orleans N TOTALS LITAINS GARES LAR SEASON Team Carolina	GP 1 1 1 1 1 1 1 1 1 1 1 1 1 1 1 1 1 1 1	6S 0 0 0 0 0 0 0 0 0 1 1 1 0 0 0 0 0 0 0	R Att 0 13 4 8 1 7 20 17 17 2 2 21 19 121 R Att 121 144 273 216 87 155 173	USHING Yds 0 74 -1 62 4 19 114 63 74 -1 2 82 7 501 USHING Yds 501 717 1,515 1,117 361 636 737	0.0 5.7 -0.3 7.8 4.0 2.7 5.7 3.7 4.4 0.5 1.0 3.9 0.8 4.1 5.0 5.5 5.5 5.2 4.1	0 23 3 3 1 4 15 31 28 20 3 1 10 11 31 28 31 75 69t 77 39t 74t 65	0 1 0 0 0 0 0 0 0 0 0 0 0 0 0 0 0 0 0 0		1 5 0 1 0 1 2 3 7 4 2 1 6 6 333 222 229 111 116 113	Yds 8 24 0 9 0 11 24 23 101 45 11 5 2 313 RE Yds 313 175 121 252 6 135 187	Avg 8.0 4.8 0.0 11.0 12.0 7.7 14.4 11.3 5.5 5.0 8.7 9.5 CEIVING Avg 9.5 7.6 5.5 8.7 5.5 8.7	8 16 0 9 0 11 18 14 41 22 8 5 18 41 30 25t 30 14 32 53t	
Date 3/10 3/17 3/24 10/1 10/8 11/13 11/19 12/4 12/17 12/24 12/31 EEASO WIII 20006 2007 2008 2009 2011	Opponent ATLANTA at Minnesota at Tampa Bay NEW ORLEANS CLEVELAND TAMPA BAY ST. LOUIS at Washington at Philadelphia N.Y. GIANTS PITTSBURGH at Atlanta at New Orleans IN TOTALS LITAINS' CAREE LAR SEASON Team Carolina Carolina Carolina Carolina Carolina Carolina Carolina Carolina Carolina	GP 1 1 1 1 1 1 1 1 1 1 1 1 1 1 1 1 1 1 1	6S 0 0 0 0 0 0 0 0 1 1 1 0 0 0 0 0 2 2 0 16 13 6 14	R R R R R R R R R R R R R R R R R R R	USHING Yds 0 74 -1 62 4 19 114 63 74 1 2 82 7 501 USHING Yds 501 717 1,515 1,117 361 836	0.0 5.7 -0.3 7.8 4.0 2.7 5.7 3.7 4.4 0.5 1.0 3.9 4.1 5.0 5.5 5.2 4.1 5.4	0 23 3 3 1 4 15 31 28 20 3 1 10 11 31 25 31 75 69 77 79 79 74	0 1 0 0 0 0 0 0 0 0 0 0 0 0 0 0 0 0 0 0		1 5 0 1 0 1 2 3 7 4 2 1 6 6 333 SOLUTION TO THE PROPERTY OF TH	Yds 8 24 0 9 0 11 24 23 101 45 11 5 52 313 175 121 252 61 135	Avg 8.0 4.8 0.0 0.0 11.0 12.0 7.7 14.4 11.3 5.5 5.0 8.7 9.5 CEIVING Avg 9.5 7.6 5.5 8.7	8 16 0 9 0 11 18 14 41 22 8 5 18 41 30 25t 30 14 32	

WILLIAMS' CAREER TOTALS (Continued)

REGULAR-SEASON SINGLE-GAME HIGHS:

Attempts: 30, at Tampa Bay, 10/18/09; Yards: 210, at New Orleans, 12/30/12; Avg. (Min. 10 Att.): 12.1, at Arizona, 10/14/07; Long: 77, at Arizona, 11/1/09; Touchdowns: 4, twice, last at N.Y. Giants, 12/21/08; Receptions: 7, twice, last time at Seattle, 11/29/15; Receiving Yards: 101, at Philadelphia, 12/4/06; Receiving Long: 72t, vs. N.Y. Jets, 12/15/13; Receiving Touchdowns: 1, seven times, vs. N.Y. Jets, 12/15/13.

POSTSEASON

				RU	ISHING					RE	CEIVING		
Year	Team	GP	GS	Att	Yds	Avg	Lg	TD	No	Yds	Avg	Lg	TD
2008	Carolina	1	1	12	63	5.3	31	0	1	6	6.0	6	0
2013	Carolina	1	1	5	13	2.6	7	0	0	0	0.0	0	0
2014	Carolina	2	0	6	30	5.0	12	0	2	2	1.0	2	0
2015	Pittsburgh						IN	ACTIVE					
NFL TO	TALS	4	2	23	106	4.6	31	0	3	8	2.7	6	0



VINCE WILLIAMS LB

HEIGHT: 6-1
WEIGHT: 233
COLLEGE: Florida State
BORN: Dec. 27, 1989

BIRTHPLACE: Davenport, Fla. HOWACQUIRED: D6b - '13 (#206) NFLEXPERIENCE: 4th year

PRO (47-13/3-0): Originally drafted by the Steelers with their second of two selections in the sixth round (206th overall) of the 2013 NFL Draft.

(16-0/2-0): Played in all 16 regular-season contests...appeared in both postseason games...recorded 11 special teams tackles in the regular season (two 11/1 vs. Cincinnati and 12/13 at

games...recorded 11 special teams tackles in the regular season (two, 11/1 vs. Cincinnati and 12/13 at Cincinnati, and one, 9/10 at New England, 9/20 vs. San Francisco, 10/18 vs. Arizona, 11/8 vs. Oakland, 11/15 vs. Cleveland, 11/29 at Seattle and 1/3 at Cleveland) and one in the postseason 1/9 at Cincinnati.

10/18 vs. Arizona: Tallied the first pass breakup of his career.

11/8 vs. Oakland: Recovered his first career fumble on special teams on the final kickoff.

12/6 vs. Indianapolis: Recovered a fumble on defense that was forced by LB James Harrison.

12/13 at Cincinnati: Recorded his first career half-sack that he split with DT Daniel McCullers.

(16-2/1-0): Saw action in all 16 games with three starts during the regular season...made his postseason debut vs. Baltimore in the

AFC Wild Card Game...tied for the team lead with 15 special teams tackles during the regular season (four, 11/17 at Tennessee and 12/21 vs. Kansas City, three, 10/5 at Jacksonville, and one, 10/26 vs. Indianapolis, 11/2 vs. Baltimore, 11/9 at N.Y. Jets and 12/28 vs. Cincinnati).

12/21 vs. Kansas City: Recorded his first career fumble recovery that was forced by rookie DE Stephon Tuitt.

(15-11): Played in 15 games, making a career-high 11 starts...inactive 9/8 vs.

9/16 at Cincinnati: Made his NFL debut.

9/29 at Minnesota (London): Made his first career start...led the team with a career-high 10 tackles.

11/3 at New England: Made at least five tackles for the seventh straight game...left the game in the fourth quarter with a concussion and did not return.

COLLEGE

Played in 50 games at Florida State (2008-12), starting 26...recorded 140

tackles, 13.5 TFLs, 3.0 sacks, one fumble recovery, seven passes defensed and one interception...in 2012, earned All-ACC Honorable Mention, Phil Steele Post-

VINCE WILLIAMS

season All-ACC second-team honors and was an Under Armour Senior Bowl selection all as a senior...double majored in creative writing and sociology.

PERSONAL

Attended Ridge Community High School (Davenport, Fla.)...named Polk County Defensive Player of the Year as a junior and earned all-county honors as a sophomore...amassed almost 300 tackles with 48.0 TFLs and 25.0 sacks over three varsity seasons...earned 3A second-team All-State honors as a senior...co-MVP of the Scout.com combine in Jacksonville...son of Mark and Vel Williams...Full name: Vincenzo Jerard Williams.

Date	Opponent	GP	GS	Т	AT	TOT	Sacks	Yds	Int/Yds	PD	FF	F
9/10	at New England	1	0	0	0	0	0.0	0.0	0/0	0	0	
9/20	SAN FRANCISCO	1	0	0	0	0	0.0	0.0	0/0	0	0	
9/27	at St. Louis	1	0	0	2	2	0.0	0.0	0/0	0	0	
10/1	BALTIMORE	1	0	2	2	4	0.0	0.0	0/0	0	0	
10/12	at San Diego	1	0	4	2	6	0.0	0.0	0/0	0	0	
10/18		1	0	4	0	4	0.0	0.0	0/0	1	0	
10/25		1	0	1	0	1	0.0	0.0	0/0	0	0	
11/1	CINCINNATI	1	0	0	0	0	0.0	0.0	0/0	0	0	
11/8	OAKLAND	1	0	0	0	0	0.0	0.0	0/0	0	0	
11/15		1	0	0	0	0	0.0	0.0	0/0	0	0	
11/29		1	0	5	1	6	0.0	0.0	0/0	0	0	
12/6	INDIANAPOLIS	1	0	5	2	7	0.0	0.0	0/0	0	0	
12/13		1	0	2	1	3	0.5	3.0	0/0	0	0	
12/20		1	0	0	0	0	0.0	0.0	0/0	0	0	
12/27		1	0	0	0	0	0.0	0.0	0/0	0	0	
1/3	at Cleveland	1	0	2	0	2	0.0	0.0	0/0	0	0	
SEASO	N TOTALS	16	0	25	10	35	0.5	3.0	0/0	1	0	
POSTS	SEASON											
1/9	at Cincinnati	1	0	1	0	1	0.0	0.0	0/0	0	0	
1/17	at Denver	1	0	0	0	0	0.0	0.0	0/0	0	0	
POSTS	EASON TOTALS	2	0	1	0	1	0.0	0.0	0/0	0	0	
777.7												
7771	.LIAMS' 2014 G			ATISTICS								
Date	Opponent											
		GP	GS	T	AT	тот	Sacks	Yds	Int/Yds	PD	FF	
9/7	CLEVELAND	1	0	0	0	0	0.0	0.0	0/0	0	0	ı
9/11	at Baltimore	1	0	0	0 1	0	0.0	0.0	0/0 0/0	0	0	
9/11 9/21	at Baltimore at Carolina	1 1 1	0 0 0	0 0 0	0 1 0	0 1 0	0.0 0.0 0.0	0.0 0.0 0.0	0/0 0/0 0/0	0 0 0	0 0 0	
9/11 9/21 9/28	at Baltimore at Carolina TAMPA BAY	1 1 1	0 0 0 0	0 0 0 0	0 1 0 0	0 1 0 0	0.0 0.0 0.0 0.0	0.0 0.0 0.0 0.0	0/0 0/0 0/0 0/0 0/0	0 0 0 0	0 0 0 0	
9/11 9/21 9/28 10/5	at Baltimore at Carolina TAMPA BAY at Jacksonville	1 1 1 1	0 0 0 0	0 0 0 0	0 1 0 0	0 1 0 0	0.0 0.0 0.0 0.0 0.0	0.0 0.0 0.0 0.0 0.0	0/0 0/0 0/0 0/0 0/0 0/0	0 0 0 0	0 0 0 0	,
9/11 9/21 9/28 10/5 10/12	at Baltimore at Carolina TAMPA BAY at Jacksonville at Cleveland	1 1 1 1 1	0 0 0 0 0	0 0 0 0 0	0 1 0 0 0	0 1 0 0 0	0.0 0.0 0.0 0.0 0.0 0.0	0.0 0.0 0.0 0.0 0.0 0.0	0/0 0/0 0/0 0/0 0/0 0/0 0/0	0 0 0 0 0	0 0 0 0 0	
9/11 9/21 9/28 10/5 10/12 10/20	at Baltimore at Carolina TAMPA BAY at Jacksonville at Cleveland HOUSTON	1 1 1 1 1 1	0 0 0 0 0	0 0 0 0 0 0	0 1 0 0 0 0	0 1 0 0 0 0	0.0 0.0 0.0 0.0 0.0 0.0 0.0	0.0 0.0 0.0 0.0 0.0 0.0 0.0	0/0 0/0 0/0 0/0 0/0 0/0 0/0	0 0 0 0 0	0 0 0 0 0	
9/11 9/21 9/28 10/5 10/12 10/20	at Baltimore at Carolina TAMPA BAY at Jacksonville at Cleveland HOUSTON INDIANAPOLIS	1 1 1 1 1 1 1	0 0 0 0 0 0	0 0 0 0 0 0 0 1 5	0 1 0 0 0 0 0	0 1 0 0 0 0 0	0.0 0.0 0.0 0.0 0.0 0.0 0.0	0.0 0.0 0.0 0.0 0.0 0.0 0.0	0/0 0/0 0/0 0/0 0/0 0/0 0/0 0/0	0 0 0 0 0 0	0 0 0 0 0 0	
9/11 9/21 9/28 10/5 10/12 10/20 10/26 11/2	at Baltimore at Carolina TAMPA BAY at Jacksonville at Cleveland HOUSTON INDIANAPOLIS BALTIMORE	1 1 1 1 1 1 1 1 1	0 0 0 0 0 0 0 0 0 0 0 0 0	0 0 0 0 0 0 0 1 5	0 1 0 0 0 0 0 0	0 1 0 0 0 0 1 6	0.0 0.0 0.0 0.0 0.0 0.0 0.0 0.0 0.0	0.0 0.0 0.0 0.0 0.0 0.0 0.0 0.0	0/0 0/0 0/0 0/0 0/0 0/0 0/0 0/0 0/0	0 0 0 0 0 0 0	0 0 0 0 0 0	
9/11 9/21 9/28 10/5 10/12 10/20 10/26 11/2 11/9	at Baltimore at Carolina TAMPA BAY at Jacksonville at Cleveland HOUSTON INDIANAPOLIS BALTIMORE at N.Y. Jets	1 1 1 1 1 1 1 1 1 1	0 0 0 0 0 0 0 0	0 0 0 0 0 0 0 1 5	0 1 0 0 0 0 0 0	0 1 0 0 0 0 0 1 6 0 3	0.0 0.0 0.0 0.0 0.0 0.0 0.0 0.0 0.0	0.0 0.0 0.0 0.0 0.0 0.0 0.0 0.0 0.0	0/0 0/0 0/0 0/0 0/0 0/0 0/0 0/0 0/0 0/0	0 0 0 0 0 0 0	0 0 0 0 0 0 0	
9/11 9/21 9/28 10/5 10/12 10/20 10/26 11/2 11/9 11/17	at Baltimore at Carolina TAMPA BAY at Jacksonville at Cleveland HOUSTON INDIANAPOLIS BALTIMORE at N.Y. Jets at Tennessee	1 1 1 1 1 1 1 1 1 1 1	0 0 0 0 0 0 0 0	0 0 0 0 0 0 0 1 5 0	0 1 0 0 0 0 0 0 1 0 2 2	0 1 0 0 0 0 0 1 6 0 3	0.0 0.0 0.0 0.0 0.0 0.0 0.0 0.0 0.0 0.0	0.0 0.0 0.0 0.0 0.0 0.0 0.0 0.0 0.0 0.0	0/0 0/0 0/0 0/0 0/0 0/0 0/0 0/0 0/0 0/0	0 0 0 0 0 0 0 0	0 0 0 0 0 0 0	
9/11 9/21 9/28 10/5 10/12 10/20 10/26 11/2 11/9 11/17	at Baltimore at Carolina TAMPA BAY at Jacksonville at Cleveland HOUSTON INDIANAPOLIS BALTIMORE at NY. Jets at Tennessee NEW ORLEANS	1 1 1 1 1 1 1 1 1 1 1 1	0 0 0 0 0 0 0 0 0 0	0 0 0 0 0 0 0 1 5 0	0 1 0 0 0 0 0 0 1 0 2 2	0 1 0 0 0 0 0 1 6 0 3 3	0.0 0.0 0.0 0.0 0.0 0.0 0.0 0.0	0.0 0.0 0.0 0.0 0.0 0.0 0.0 0.0 0.0 0.0	0/0 0/0 0/0 0/0 0/0 0/0 0/0 0/0 0/0 0/0	0 0 0 0 0 0 0	0 0 0 0 0 0 0 0	
9/11 9/21 9/28 10/5 10/12 10/20 10/26 11/2 11/9 11/17 11/30 12/7	at Baltimore at Carolina TAMPA BAY at Jacksonville at Cleveland HOUSTON INDIANAPOLIS BALTIMORE at N.Y. Jets at Tennessee NEW ORLEANS at Cincinnati	1 1 1 1 1 1 1 1 1 1 1 1 1 1 1 1 1 1 1	0 0 0 0 0 0 0 0 0 0 0	0 0 0 0 0 0 0 1 5 0 1 1 1	0 1 0 0 0 0 0 0 1 0 2 2 2	0 1 0 0 0 0 0 1 6 0 3 3 2	0.0 0.0 0.0 0.0 0.0 0.0 0.0 0.0	0.0 0.0 0.0 0.0 0.0 0.0 0.0 0.0 0.0 0.0	0/0 0/0 0/0 0/0 0/0 0/0 0/0 0/0 0/0 0/0	0 0 0 0 0 0 0 0	0 0 0 0 0 0 0 0	
9/11 9/21 9/28 10/5 10/12 10/20 10/26 11/2 11/9 11/17 11/30 12/7	at Baltimore at Carolina TAMPA BAY at Jacksonville at Cleveland HOUSTON INDIANAPOLIS BALTIMORE at N.Y. Jets at Tennessee NEW ORLEANS at Cincinnati at Atlanta	1 1 1 1 1 1 1 1 1 1 1 1 1 1 1 1 1 1 1	0 0 0 0 0 0 0 0 0 0 1 1 1	0 0 0 0 0 0 0 1 5 0 1 1 1 1	0 1 0 0 0 0 0 1 0 2 2 1	0 1 0 0 0 0 0 1 6 0 3 3 2 3	0.0 0.0 0.0 0.0 0.0 0.0 0.0 0.0	0.0 0.0 0.0 0.0 0.0 0.0 0.0 0.0 0.0 0.0	0/0 0/0 0/0 0/0 0/0 0/0 0/0 0/0 0/0 0/0	0 0 0 0 0 0 0 0 0	0 0 0 0 0 0 0 0 0	
9/11 9/21 9/28 10/5 10/12 10/26 11/2 11/9 11/17 11/30 12/7 12/14	at Baltimore at Carolina TAMPA BAY at Jacksonville at Cleveland HOUSTON INDIANAPOLIS BATIMORE at N.Y. Jets at Tennessee NEW ORLEANS at Cincinnati at Atlanta KANSAS CITY	1 1 1 1 1 1 1 1 1 1 1 1 1 1 1 1 1 1 1	0 0 0 0 0 0 0 0 0 0 1 1 1 1 0 0	0 0 0 0 0 0 1 5 0 1 1 1 1 3 5	0 1 0 0 0 0 0 1 0 2 2 1 0 2 3	0 1 0 0 0 0 1 6 0 3 3 2 3 7	0.0 0.0 0.0 0.0 0.0 0.0 0.0 0.0	0.0 0.0 0.0 0.0 0.0 0.0 0.0 0.0	0/0 0/0 0/0 0/0 0/0 0/0 0/0 0/0 0/0 0/0	0 0 0 0 0 0 0 0 0	0 0 0 0 0 0 0 0 0 0	
9/11 9/21 9/28 10/5 10/12 10/26 11/2 11/9 11/17 11/30 12/7 12/14 12/21	at Baltimore at Carolina TAMPA BAY at Jacksonville at Cleveland HOUSTON INDIANAPOLIS BALTIMORE at N.Y. Jets at Tennessee NEW ORLEANS at Cincinnati at Adanta KANSAS CITY CINCINNATI	1 1 1 1 1 1 1 1 1 1 1 1 1 1 1 1 1 1 1	0 0 0 0 0 0 0 0 0 0 1 1 1 1 0 0	0 0 0 0 0 0 1 5 0 1 1 1 3 5	0 1 0 0 0 0 0 1 0 2 2 1 0 2 3	0 1 0 0 0 0 1 6 0 3 3 2 3 7	0.0 0.0 0.0 0.0 0.0 0.0 0.0 0.0	0.0 0.0 0.0 0.0 0.0 0.0 0.0 0.0 0.0 0.0	0/0 0/0 0/0 0/0 0/0 0/0 0/0 0/0 0/0 0/0	0 0 0 0 0 0 0 0 0	0 0 0 0 0 0 0 0 0	
9/11 9/21 9/28 10/5 10/12 10/26 11/2 11/9 11/17 11/30 12/7 12/14 12/21	at Baltimore at Carolina TAMPA BAY at Jacksonville at Cleveland HOUSTON INDIANAPOLIS BATIMORE at N.Y. Jets at Tennessee NEW ORLEANS at Cincinnati at Atlanta KANSAS CITY	1 1 1 1 1 1 1 1 1 1 1 1 1 1 1 1 1 1 1	0 0 0 0 0 0 0 0 0 0 1 1 1 1 0 0	0 0 0 0 0 0 1 5 0 1 1 1 1 3 5	0 1 0 0 0 0 0 1 0 2 2 1 0 2 3	0 1 0 0 0 0 1 6 0 3 3 2 3 7	0.0 0.0 0.0 0.0 0.0 0.0 0.0 0.0	0.0 0.0 0.0 0.0 0.0 0.0 0.0 0.0	0/0 0/0 0/0 0/0 0/0 0/0 0/0 0/0 0/0 0/0	0 0 0 0 0 0 0 0 0	0 0 0 0 0 0 0 0 0 0	
9/11 9/21 9/28 10/5 10/12 10/20 10/26 11/2 11/17 11/17 11/27 11/2/14 11/2/21 12/28 SEASO	at Baltimore at Carolina TAMPA BAY at Jacksonville at Cleveland HOUSTON INDIANAPOLIS BALTIMORE at N.Y. Jets at Tennessee NEW ORLEANS at Cincinnati at Adanta KANSAS CITY CINCINNATI	1 1 1 1 1 1 1 1 1 1 1 1 1 1 1 1 1 1 1	0 0 0 0 0 0 0 0 0 1 1 1 0 0 0	0 0 0 0 0 0 1 5 0 1 1 1 1 3 5 0	0 1 0 0 0 0 0 1 0 2 2 1 0 2 2 3 0	0 1 0 0 0 0 1 6 0 3 3 2 3 7 3 1	0.0 0.0 0.0 0.0 0.0 0.0 0.0 0.0	0.0 0.0 0.0 0.0 0.0 0.0 0.0 0.0 0.0 0.0	0/0 0/0 0/0 0/0 0/0 0/0 0/0 0/0 0/0 0/0	0 0 0 0 0 0 0 0 0 0 0 0 0 0 0 0 0 0 0 0	0 0 0 0 0 0 0 0 0 0 0 0 0 0 0 0 0 0 0 0	
9/11 9/21 9/28 10/5 10/12 10/20 10/26 11/2 11/17 11/17 11/27 11/21 11/24 11/221 12/28 SEASO POSTS 1/3	at Baltimore at Carolina TAMPA BAY at Jacksonville at Cleveland HOUSTON INDIANAPOLIS BALTIMORE at NY. Jets at Tennessee NEW ORLEANS at Cincinnati at Atlanta KANSAS CITY CINCINNATI N TOTALS	1 1 1 1 1 1 1 1 1 1 1 1 1 1 1 1 1 1 1	0 0 0 0 0 0 0 0 0 0 1 1 1 1 0 0	0 0 0 0 0 0 1 5 0 1 1 1 3 5	0 1 0 0 0 0 0 1 0 2 2 1 0 2 3	0 1 0 0 0 0 1 6 0 3 3 2 3 7	0.0 0.0 0.0 0.0 0.0 0.0 0.0 0.0	0.0 0.0 0.0 0.0 0.0 0.0 0.0 0.0 0.0 0.0	0/0 0/0 0/0 0/0 0/0 0/0 0/0 0/0 0/0 0/0	0 0 0 0 0 0 0 0 0	0 0 0 0 0 0 0 0 0	

VINCE WILLIAMS

Date	Opponent	GP	GS	T	AT	TOT	Sacks	Yds	Int/Yds	PD	FF	FR
9/8	TENNESSEE						INACTIVE					
9/16	at Cincinnati	1	0	5	0	5	0.0	0.0	0/0	0	0	0
9/22	CHICAGO	1	0	3	4	7	0.0	0.0	0/0	0	0	0
9/29	vs. Minnesota	1	1	6	4	10	0.0	0.0	0/0	0	0	0
10/13	at N.Y. Jets	1	0	3	2	5	0.0	0.0	0/0	0	0	0
10/20	BALTIMORE	1	1	3	2	5	0.0	0.0	0/0	0	0	0
10/27	at Oakland	1	1	3	2	5	0.0	0.0	0/0	0	0	0
11/3	at New England	1	1	4	1	5	0.0	0.0	0/0	0	0	0
11/10	BUFFALO	1	1	1	1	2	0.0	0.0	0/0	0	0	0
11/17	DETROIT	1	1	1	4	5	0.0	0.0	0/0	0	0	0
11/24	at Cleveland	1	1	4	1	5	0.0	0.0	0/0	0	0	0
11/28	at Baltimore	1	1	1	0	1	0.0	0.0	0/0	0	0	0
12/8	MIAMI	1	1	0	3	3	0.0	0.0	0/0	0	0	0
12/15	CINCINNATI	1	1	4	0	4	0.0	0.0	0/0	0	0	0
12/22	at Green Bay	1	0	2	0	2	0.0	0.0	0/0	0	0	0
12/29	Cleveland	1	1	2	0	2	0.0	0.0	0/0	0	0	0
SEASOI	N TOTALS	15	11	42	24	66	0.0	0.0	0/0	0	0	0

WILLIAMS' CAREER TOTALS **REGULAR SEASON** Year Team GP GS т ΑT TOT Sacks Yds Int/Yds PD FR 2013 Pittsburgh 15 11 42 24 66 0.0 0.0 0/0 0 0 0 2014 Pittsburgh 16 2 18 11 29 0.0 0.0 0/0 0 0 1 2015 Pittsburgh 16 0 25 10 35 0.5 3.0 0/0 0 1 1

130

0.5

3.0

0/0

0

2

47 Career Special Teams Tackles (26): 15 in '14 and 11 in '15.

13

Additional Statistics: Recovered his first career fumble on special teams 11/8/15 vs. Oakland.

85

45


REGULAR-SEASON SINGLE-GAME HIGHS:

Total Tackles: 10, at Minnesota, 9/29/13; Solo Tackles: 6, at Minnesota, 9/29/13; Sacks: 0.5, at Cincinnati, 12/13/15; Sack Yards: 3.0, at Cincinnati, 12/13/15; Passes Defensed: 1, vs. Arizona, 10/18/15; Forced Fumbles: N/A; Fumble Recoveries: 1, twice, last vs. Indianapolis, 12/6/15.

POSTSEASON

NFL TOTALS

Year	Team	GP	GS	Т	AT	TOT	Sacks	Yds	Int/Yds	PD	FF	FR
2014	Pittsburgh	1	0	1	1	2	0.0	0.0	0/0	0	0	0
2015	Pittsburgh	2	0	1	0	1	0.0	0.0	0/0	0	0	0
NFL TO	TALS	3	0	2	1	3	0.0	0.0	0/0	0	0	0



JORDAN ZUMWALT LB

HEIGHT: 6-4 WEIGHT: 235 COLLEGE: UCLA BORN: Oct. 13, 1991 BIRTHPLACE: La Habra, Calif. HOW ACQUIRED: D6a - '14 (#191) NFL EXPERIENCE: 3rd year

(0-0/0-0): Placed on the Steelers' Reserve/ PRO Injured List on August 20, 2015...Waived/ Injured by the Steelers on August 19, 2015...placed on the Steelers' Reserve/Injured List on August 29, 2014...originally drafted by the Steelers with the team's first of two sixth-round selections (191st overall) of the 2014 NFL Draft.

(0-0/0-0): Missed the entire season after 2015 being placed on the Steelers' Reserve/ Injured List on August 20, 2015.

(0-0/0-0): Missed the entire season after being placed on the Steelers' Reserve/ Injured List on August 29, 2014.

Started 30-of-50 contests at UCLA COLLEGE (2010-13)...finished with 256 tackles, 22.0 TFLs, 2.0 sacks, five forced fumbles, one fumble recovery and two blocked kicks...also advanced a blocked punt nine yards...deflected two passes and intercepted two others...also gained 12 yards on a reception...in 2013, he earned All-Pac 12 Conference second-team accolades from The NFL Draft Report and received honorable mention from the league's coaches...as a freshman in 2010, was named to the Freshman All-Pac 10 team...majored in general studies.

Attended Thomas Edison High School PERSONAL (Huntington Beach, Calif.)...lettered

four times on the gridiron...was an EA Sports All-American second-team selection and a Tacoma News Tribune Western 100 pick, and was also named as an honorable mention for the Long Beach Press-Telegram Best in the West team as a senior...during his final season, registered 164 tackles with 3.5 sacks and 10.0 TFLs...his performance got him selected as the GoldenStatePreps.com SoCal Defensive Player of the Year, adding MaxPreps All-California first team honors...chosen as the Orange County Register Defensive Plauer of the Year and CIF-SS Pac-5 Division Defensive Player of the Year following his senior year... the two-time Defensive MVP of the Sunset League also lettered two seasons in basketball and one year in wrestling...son of Nanette and Rick Zumwalt...father played football at Arizona State (1986-87)...mother was a three-sport athlete in high school...Full name: Jordan Dean Zumwalt.



ARTIE BURNS **CB**

HEIGHT: 6-0 **WEIGHT: 197** COLLEGE: Miami (Fla.) BORN: May 1, 1995 BIRTHPLACE: Miami, Fla. HOW ACQUIRED: D1 - '16 (#25) NEL EXPERIENCE: Rookie

2016 DRAFT PICK 1st Rd

PRO

(0-0/0-0): Drafted by the Steelers in the first round (25th overall) of the 2016 NFL Draft.

2014 season...as special teams player in 2013, averaged 26.1 yards per kickoff return on 10 returns... majored in liberal arts.

COLLEGE

Miami Hurricanes (2013-15)...recorded 93 tackles, seven interceptions, 14 pass breakups, 2.0 sacks, one forced fumble and one fumble recovery... as a senior in 2015, earned All-ACC second-team honors, as he led the conference with six interceptions, the most by a Hurricane since 2003 (Sean Taylor, 10)... his six interceptions tied as the 10th-most in a singleseason (2015) in school history...opened the 2015 season with an interception in three consecutive

Started 23-of-36 games played for the

PERSONAL

Attended Northwestern High School (Miami, Fla.)...totaled 72 tackles, 4.0

sacks, six pass breakups and two interceptions, in addition to returning two kickoffs for touchdowns...he was also one of the nation's top hurdlers, as he earned All-USA high school track and field honors from the USA Today in 2011 and 2012...son of Artie Tyrone Burns, Sr. and the late Dana Smith...is the legal guardian of his two younger brothers, Thomas and Jordan...he and his girlfriend, Ella, have one son, A.J....Full name: Artie Tyrone Burns, Jr.



games, to become the first Hurricane since Taylor to

record at least one interception in three straight

games...totaled a career-best 40 tackles during the

SEAN DAVIS 5

HEIGHT: 6-1 WEIGHT: 202 **COLLEGE:** Maryland BORN: Oct. 23, 1993 BIRTHPLACE: Washington, D.C. HOW ACCILIBED: D2 - '16 (#58) NEL EXPERIENCE: Rookie

2016 DRAFT PICK 2nd

(0-0/0-0): Drafted by the Steelers in the PRO

second round (58th overall) of the 2016

NFL Draft.

COLLEGE

Appeared in 50 games with 40 starts at Maryland (2012-15)...finished with 318

tackles, 10.0 TFLs, 2.5 sacks, five interceptions, seven forced fumbles and two fumble recoveries...earned 2015 honorable mention All-Big Ten honors, as he led the nation with five forced fumbles, which were the second-most in a single season in school history...in 2014, ranked fourth in the Big Ten overall and first in the Big Ten among defensive backs in tackles (115)...

led the team with 102 tackles in 2013...majored in communications.

PERSONAL

Attended the Maret School (Washington, D.C.]...totaled 87 tackles,

three forced fumbles and three interceptions as a senior, while rushing for 823 yards with seven rushing touchdowns, to go along with 601 receiving yards with five receiving touchdowns...also returned three kickoffs and two punts for scores in his high school career...son of Sean Sr. and Lisa Davis...Full name: Sean Eric Davis, Jr.



JAVON HARGRAVE DT

HEIGHT: 6-2 WEIGHT: 305 **COLLEGE:** South Carolina State BORN: Feb. 7, 1993 BIRTHPLACE: Salisbury, N.C.

HOW ACQUIRED: D3 - '16 (#89) NEL EXPERIENCE: Rookie

2016 DRAFT PICK 3rd Rd

PRO

(0-0/0-0): Drafted by the Steelers in the third round (89th overall) of the 2016 NFL Draft.

All-MEAC second-team honors in 2013...majored in sports communication.

COLLEGE

Started all 47 games played at South Carolina State (2012-15)...totaled 200

tackles, 62.0 TFLs, 37.0 sacks, five forced fumbles and two fumble recoveries...was a two-time SBN Sports Mel Blount Defensive Player of the Year and Defensive Player of the Year in the Mid-Eastern Athletic Conference [2014-15]...in 2015, ranked fifth in the FCS with 22.0 TFLs...lead the MEAC Conference and finished third in the ECS with 16.0 sacks in 2014, earned second-team

Attended North Roan High School PERSONAL

(Spencer, N.C.)...earned four letters in football and basketball, and one in track...garnered all-state and all-county accolades in football, and he was named Defensive Player of the Year twice...was all-state in basketball, and was named Player of the Year as a junior, and was a member of the 2011 basketball state championship team...son of Yvette and Tim Bates...Full name: Javon DeAndre Hargrave.



JERALD HAWKINS OT

HEIGHT: 6-6 WEIGHT: 305 COLLEGE: LSU BORN: Oct. 16, 1993 BIRTHPLACE: Baldwin, La. HOW ACQUIRED: D4 - '16 (#123) NFL EXPERIENCE: Rookie

116 DRAFT PICK 4th R

PRO

(0-0/0-0): Drafted by the Steelers in the fourth round (123rd overall) of the 2016 NFL Draft.

Started all 37 games played at LSU (25

COLLEGE at right tackle and 12 at left tackle), from 2013-15...in 2015, was a key member of the offensive line that paved the way for the SEC leading rushing offense (256.8 yards per game), and for LSU to generate a school bowl record 638 yards of total offense...in 2014, helped pave the way for 1,000-yard rusher Leonard Fournette, and totaled 43 knockdowns on the season...won the right tackle job during fall camp in 2013, as he went on to start 13 games during the season...majored in sports administration.

Attended West St. Marty High School PERSONAL (Baldwin, La.)...helped West St. Mary

reach the postseason for the first time in several years, finishing with a 6-5 record in 2011...didn't allow a sack as a senior in 2011 as he recorded over 20 pancake blocks...on defense as a senior, recorded 70 total tackles, 35.0 TFLs, six forced fumbles, one safety and one fumble recovery...earned 2011 LSWA 2A All-State Honorable Mention honors for his play on both offense and defense...also participated in basketball, baseball and track and field throughout his high school career...won the Louisiana 2A state title in the shot put in 2011 with a toss of 52-9 1/2...son of Theresa and the late Warren Hawkins...Full name: Jerald Lee Hawkins.



TRAVIS FEENEY *LB*

HEIGHT: 6-4 WEIGHT: 226 **COLLEGE:** Washington BORN: Nov. 18, 1992 BIRTHPLACE: Richmond, Calif. HOW ACQUIRED: D6 - '16 (#220) NEL EXPERIENCE: Rookie

2016 DRAFT PICK 6th Rd

PRO

(0-0/0-0): Drafted by the Steelers in the sixth round (220th overall) of the 2016 NFL Draft.

Special Teams Player at the postseason banquet...earned honorable mention All-Pac-12 honors as well as honorable mention Academic All-Pac-12 honors in 2012

Saw action in 52 games with 32 starts COLLEGE at Washington (2012-15)...totaled 248 tackles, 33.5 TFLs, 15.5 sacks, 11 pass breakups, four interceptions, four forced fumbles and two fumble recoveries...in 2015, was voted a team captain and he earned All-Pac-12 second-team honors, as he finished third in the Pac-12 in both sacks (8.0) and TFLs (17.5)...in addition, was named the Most Outstanding Defensive Player at the school's postseason awards ceremony after the 2015 season...in 2014, recorded his first and only defensive touchdown, as he returned an interception 30 yards for a touchdown...at the end of the 2014 season, was named the school's Most Outstanding

PERSONAL

Attended Pinole Valley High School (Pinole, Calif.)...earned first-team All-

East Bay and first-team All-Metro (Bay Area) honors as a senior...as a senior, was named MVP of the Alameda Contra Costa Athletic League, as he helped lead the Spartans to an 11-1-1, 6-0 record in league action, and to the CIF North Coast Section Division II semifinals...also played baseball in high school, and he was drafted by the Oakland Athletics in the 48th round of the 2011 MLB Draft, but he did not pursue a baseball career...Full name: Travis Tyler Feeney.



DEMARCUS AYERS WR

HEIGHT: 5-11 WEIGHT: 190 COLLEGE: Houston BORN: July 7, 1994 BIRTHPLACE: Lancaster, Texas HOW ACQUIRED: D7a-'16 (#229) NFL EXPERIENCE: Rookie

2016 DRAFT PICK 7th Rd

(0-0/0-0): Drafted by the Steelers as the PRO team's first of two seventh round selections

(229th overall) of the 2016 NFL Draft.

Played in 40 games with 22 starts at COLLEGE Houston (2013-15)...finished his career third in school history in career kickoff return yards [1,613]...totaled 141 receptions for 1,686 yards with nine receiving touchdowns, to go along with 152 rushing yards and one rushing touchdown...added 1,613 kickoff return yards with one kickoff return for a touchdown, to go along with 317 punt return yards with one punt return for a touchdown...in 2015, was named first team All-AAC as a wide receiver and as a return specialist...led the conference and finished sixth in the nation with 98 receptions in 2015, as well as totaling 290 yards with one touchdown (73-yarder) as a punt returner...in 2013, earned AAC Co-Special Teams Player of the Year honors, and was named first-team All-AAC as a kick returner...led the conference with a 27.6 kickoff return average, and his 1,021 kickoff return yards set a school record for a freshman.

Attended Lancaster High School (Lan-PERSONAL caster, Texas)...as a senior, totaled 1,337 rushing yards with 16 rushing touchdowns, to go along with 180 receiving yards with three receiving touchdowns...also threw for 1,823 yards with 22 passing touchdowns as a senior, as he helped lead his team to the state championship game...was named MVP of the 2012 IFAF U-19 World Championship, as he led Team USA with seven catches for 155 yards and a score in title game victory vs. American Samoa...was also the school's starting point guard in basketball...son of Mark Ayers and Bernice Edwards...Full name: Demarcus Anthony Ayers.



.ER MATAKEVICH **Lb**

HEIGHT: 6-1 WEIGHT: 235 **COLLEGE:** Temple BORN: Dec. 22, 1992 BIRTHPLACE: Stratford, Conn. HOW ACQUIRED: D7b - '16 (#246) NFL EXPERIENCE: Rookie

2016 DRAFT PICK 7th Rd

(0-0/0-0): Drafted by the Steelers as the PRO team's second of two seventh round selections (246th overall) of the 2016 NFL Draft.

Was a four-year letter winner at Temple COLLEGE (2012-15), where he became the program's all-time leading tackler with 493 takedowns... became the first Temple defensive player to earn firstteam All-America honors and the first Owl at any position since 1986 (Paul Palmer)...was the recipient of the Chuck Bednarik Award and Bronko Nargurski Trophy, given to the nation's most outstanding defensive player in 2015...was named first-team all-conference in three straight seasons (2013-15), and earned second-team all-conference honors as a freshman in 2012...in 2015, was the only player in FBS to lead his team in tackles in every game, eclipsing the 100-tackle plateau for the fourth season, just the seventh player in NCAA history to accomplish the feat...was only one of two players be a three-time captain in Temple history...led the AAC with 88 solo tackles in

2014...in 2013, led the NCAA with 8.8 solo tackles per game, and finished second in the NCAA with 11.4 total tackles per game...became the first freshman in program history to record 100 tackles in 2013, as he earned Big East Rookie of the Year honors...earned his degree in adult & organizational development.

PERSONAL

Attended St. Joseph's High School (Trumbull, Conn.)...was a 2011 all-

state honoree at linebacker, helping the Cadets to a 10-2 record in his senior season while capturing backto-back state championship titles...was named 2010 Connecticut Post Male Athlete of the Year...set the school record for touchdowns in a game with five vs. Trumball as a junior...also played baseball, leading the team as a junior with a .372 batting average, 32 RBIs and five homeruns...prepped one season at Milford Academy in 2011, where he earned all-state honors... son of Kim and David Matakevich...Full name: Tyler John Matakevich.



BRANDON BROWN-DUKES RB

HEIGHT: 5-8
WEIGHT: 200
COLLEGE: Mercyhurst
BORN: April 29, 1992
BIRTHPLACE: Orlando, Fla.

HOW ACQUIRED: RFA - '16
NFL EXPERIENCE: Rookie

2016 ROOKIE FREE AGENT

PRO

(0-0/0-0): Signed with the Steelers as an undrafted rookie free agent on May 1, 2016.

13]...was named the PSAC West Freshman of the Year in 2012, as he finished with 1,295 rushing yards on 244 carries with rushing 16 touchdowns...majored in sports business management.

Finished his four-year career (2012-15) at Mercyhurst as the school's all-time leading rusher with 3,803 yards...is second all-time in school history with 34 rushing touchdowns...was a four-time all-PSAC West first-team selection (2012-15)... named to the Don Hansen All-Super Region One third team for three consecutive seasons (2012-14)...

became the first running back in school history to reach 1,000 rushing yards in back-to-back seasons (2012-

PERSONAL

Attended Winter Park High School (Winter Park, Fla.)...his team advanced

to the playoffs three times, winning back-to-back district titles during his tenure...lost only one game during his last two seasons...during his senior campaign, rushed for 1,100 yards with 16 rushing touchdowns.



PAUL LANG TE

HEIGHT: 6-5 WEIGHT: 260 COLLEGE: Michigan State BORN: May 24, 1992 BIRTHPLACE: Pittsburgh, Pa. HOW ACQUIRED: RFA — '16
NFL EXPERIENCE: Rookie

Attended Mount Lebanon High School

2016 ROOKIE FREE AGENT

PRO

(0-0/0-0): Signed with the Steelers as an undrafted rookie free agent on June 7, 2016.

COLLEGE Was a four-year letterman (2012-15) at Michigan State...appeared in 50

games with 15 starts...totaled 15 receptions for 136 yards in career, serving primarily as a blocking tight end...as a senior in 2015, totaled single-season career highs in receptions (11) and receiving yards (129)... at the time he left Michigan State, he was one of 22 players in school history to earn Academic All-Big Ten honors four times...graduated in December of 2015 with a bachelor's degree in economics.

PERSONAL

(Pittsburgh, Pa.)...earned first-team all-state and first-team all-state and first-team all-conference honors as a senior...recorded 25 receptions for 341 yards with four receiving touchdowns as a senior...also recorded 51 tackles, 4.0 sacks and one fumble recovery in 2010... was a four-year starter and three-time captain for the Mount Lebanon basketball team...helped lead the Blue Devil basketball team to back-to-back appearances in the WPIAL Class AAAA finals...in his senior season, he became only the second two-sport athlete in school history to eclipse the 1,000-point career milestone...

son of Michael and Carolyn Lang.



JOHNNY MAXEY DE

HEIGHT: 6-5 WEIGHT: 283 COLLEGE: Mars Hill BORN: Oct. 19, 1993 BIRTHPLACE: Columbia, S.C. HOW ACQUIRED: RFA - '16 NEL EXPERIENCE: Rookie

2016 ROOKIE FREE AGENT

PRO

(0-0/0-0): Signed with the Steelers as an undrafted rookie free agent on May 1, 2016.

Played in 35 games at Mars Hill Univer-COLLEGE sity (2012-15), where he recorded 205 tackles, 23.0 TFLs and 14.0 sacks...led the defense with 3.0 sacks, and his 82 tackles and 7.5 TFLs were second-most on the team as a senior in 2015...earned All-SAC second team honors, as well as first team AllSuper Region II by Don Hansen's Gazette and third team defense for the 2015 Don Hansen NCAA Division II All-America Team as a senior in 2015...majored in broadcast journalism.

Attended Richland Northeast High PERSONAL School (Columbia, S.C.)...as a senior in 2011, totaled 54 tackles, 7.0 TFLs, one sack and one forced fumble.



MONDAY P

HEIGHT: 6-4 WEIGHT: 210 **COLLEGE:** Duke BORN: July 25, 1992 BIRTHPLACE: Flowery Branch, Ga HOW ACQUIRED: RFA - '16 NFL EXPERIENCE: Rookie

2016 ROOKIE FREE AGENT

PRO

(0-0/0-0): Signed with the Steelers as an undrafted rookie free agent on May 1, 2016.

Lettered four seasons at Duke (2012-COLLEGE 15), seeing action in 53 games...was a four-time All-ACC selection (first team, 2012, second team, 2013, and third team, 2014-15)...also was named Academic All-ACC four times (2012-15)...earned honorable mention All-America honors from Sports Illustrated in 2014...averaged 46.5 yards per punt on 260 punts, 88 of which were downed inside the opponent's 20-yard line...ended his career with the highest career punting average in school history...his 11,299 punting yards ranked 10th in ACC history, and his punting average of 46.5 yards placed him 10th in ACC history... ranked in the top-five in punting average in the ACC in four straight seasons (2012-15)...posted three of the

top-eight single season punting averages in school history...holds the school record for the longest punt in a bowl game (79 yards)...graduated in December, 2015, with a degree in sociology and a certificate in markets and management.

PERSONAL

Bedford and Judy Monday.

Attended Flowery Branch High School (Flowery Branch, Ga.)...was tabbed as the No. 1 punter in the nation by Scout.com...selected to play for the 2011 U.S. Under-19 National Team in the Team USA vs. The World game on February 2, 2011, in Austin, Texas...was a two-time first team allstate pick by the Atlanta Journal-Constitution in both 2009 and 2010...named Region 8-AAAA Special Teams Player of the Year in 2010...also played soccer...son of



GIORGIO NEWBERRY

HEIGHT: 6-6 WEIGHT: 295 **COLLEGE:** Florida State BORN: Nov. 26, 1991 BIRTHPLACE: Fort Pierce, Fla. HOW ACQUIRED: RFA - '16 NFL EXPERIENCE: Rookie

2016 ROOKIE FREE AGENT

PRO

COLLEGE

(0-0/0-0): Signed with the Steelers as an undrafted rookie free agent on May 1, 2016.

Saw action in 54 games at Florida State

(2012-15), as he played three different positions (defensive tackle, defensive end and tight end)...totaled 36 tackles, 3.0 TFLs, 2.0 sacks, eight pass breakups, two fumble recoveries and one forced fumble in his career...as a senior in 2015, recorded the most pass breakups in the ACC by a defensive lineman (6), and added single-season career-highs in tackles (21), TFLs (3.0) and sacks (2.0)...served as a backup tight end in 2013...majored in political science.

Attended Fort Pierce Central High PERSONAL School (Fort Pierce, Fla.)...enjoyed a

stellar senior season, recording 83 tackles, 14.0 TFLs and 8.0 sacks...named first team all-area at defensive end by TCPalm as a senior...was a member of the Florida Times-Union's Super 75...selected to the Under Armour All-American team...played right tackle, left tackle and even some center in high school and did the same in the Under Armour All-America Game despite being projected to play defense in college...finished his junior season with 40 tackles and 3.0 sacks, while also garnering first team all-area honors.



QUINTON SCHOOLEY C

HEIGHT: 6-4 WEIGHT: 298 **COLLEGE:** North Carolina State BORN: Dec. 4, 1993 BIRTHPLACE: Chanute, Kan.

HOW ACQUIRED: RFA - '16 NFL EXPERIENCE: Rookie

2016 ROOKIE FREE AGENT

PRO

(0-0/0-0): Signed with the Steelers as an undrafted rookie free agent on May 1, 2016. for Butler Community College in Kansas...majored in


Started all 36 games played at center COLLEGE for North Carolina State (2013-15)...

earned honorable mention All-ACC honors as a senior in 2015...also in 2015, earned the team's Al Michael's Award, for putting the team before himself...as a junior in 2014, earned the team's Bo Rein Award, given to the member of the team who provided a vital contribution in an unsung role...as a sophomore in 2013, played every offensive snap...spent the 2012 season playing

biological sciences at North Carolina State.

Attended Chanute High School (Cha-PERSONAL nute, Kan.)...helped lead the team to

an 8-4 record and the state quarterfinals as a senior in 2012...he was an All-SEK League selection at offensive line and linebacker as a senior...also earned first team All-Class 4A honors by the Topeka Capital Journal and the Wichita Eagle...was a three-sport athlete...he and his girlfriend, Darby, have one daughter, Laikyn.



CANAAN SEVERIN *WR*

HEIGHT: 6-2 WEIGHT: 205 COLLEGE: Virginia BORN: March 16, 1993 BIRTHPLACE: Marlborough, Mass HOW ACQUIRED: RFA - '16 NEL EXPERIENCE: Rookie

2016 ROOKIE FREE AGENT

PRO

(0-0/0-0): Signed with the Steelers as an undrafted rookie free agent on May 1, 2016.

Saw action in 45 games with 15 starts COLLEGE at Virginia (2012-15)...finished his career with 102 receptions with 1,383 receiving yards with 13 receiving touchdowns...earned All-ACC secondteam honors as a senior in 2015, as he set singleseason career highs in receptions (54), receiving yards (759) and receiving touchdowns.

Attended Worcester Academy (Worces-PERSONAL ter, Mass.)...played wide receiver and

defensive back...in 2011, participated in ESPN's third annual Champion Gridiron Kings event at the ESPN Wide World of Sports Complex in Orlando, Fla....caught 35 passes for 550 yards with five receiving touchdowns in 2010.



DEVAUNTE SIGLER DT

HEIGHT: 6-3 WEIGHT: 290 **COLLEGE:** Jacksonville State BORN: May 2, 1992 BIRTHPLACE: Mobile, Ala

HOW ACQUIRED: RFA - '16 NFL EXPERIENCE: Rookie

2016 ROOKIE FREE AGENT

PRO

(0-0/0-0): Signed with the Steelers as an undrafted rookie free agent on May 1, 2016. recording 10 tackles, 1.5 TFLs and one sack...majored in public administration at Jacksonville State.

Finished his collegiate career at Jack-COLLEGE sonville State (2014-15) after two campaigns at Auburn (2011-12)...earned Ohio Valley Defensive Player of the Year accolades, and was named first team All-OVC selection in 2014, as he recorded 37 tackles, 9.0 TFLs and two forced fumbles..saw action in 13 games in his first season at Auburn (2011),

Attended B.C. Rain High School (Mobile, PERSONAL Ala.]...amassed 80 tackles and one interception returned for a touchdown in his senior year, while earning Class 4A honorable mention all-state honors...posted 80 tackles and 7.0 sacks as a junior...

son of Rhonda Sigler and Bernard Jackson, Jr.



MARCUS TUCKER WR

HEIGHT: 5-10
WEIGHT: 190
COLLEGE: Northern Michigan
BORN: June 24, 1992
BIRTHPLACE: Flint, Mich.

HOW ACQUIRED: RFA - '16
NFL EXPERIENCE: Rookie

2016 ROOKIE FREE AGENT

PRO

(0-0/0-0): Signed with the Steelers as an undrafted rookie free agent on May 9, 2016.

COLLEGE Saw action in 32 games at Northern Michigan (2013-15)...totaled 2,330

receiving yards with 20 touchdown receptions during his three-year career...also totaled 1,618 kickoff return yards...led his team in receptions (79), tied for first on the team in receiving touchdowns (9) and ranked second in receiving yards on the team (813) as a senior in 2015...became the first player from Northern Michigan since 2013 to earn a spot on the all-GLIAC first team...had a career-high 843 receiving yards in 2014... named to the 2014 all-GLIAC second team...tallied 49

receptions for 674 yards with four receiving touchdowns in 2013, as he was named the team's Offensive Newcomer of the Year...attended Mott Community College and Lake Michigan College before transferring to Northern Michigan...majored in criminal justice.

PERSONAL

Attended Grand Blanc High School (Grand Blanc, Mich.)...earned honor-

able mention all-conference honors as a senior...was also a two-time letterman in basketball and he was named team MVP...was named first team all-state in track in 2010 for the 4x100 relay....son of Marcus and Cynthia Tucker.

2016 STEELERS ROSTER*

NO 82	NAME Ayers, Demarcus	POS WR	HT 5-11	WT 190	DOB 07/07/94	AGE 21	EXP R	COLLEGE Houston	HOMETOWN Lancaster, TX	HOW ACC
26	Bell, Le'Veon	RB	6-1	225	02/18/92	24	4	Michigan State	Reynoldsburg, OH	D2'13
4	Berry, Jordan	Р	6-5	195	03/18/91	25	2	Eastern Kentucky	Essendon, Victoria, Australia	FA '15
16	Blakeney, Issac	WR	6-6	225	11/18/92	23	1	Duke	Monroe, NC	FA '16
9 84	Boswell, Chris	K WR	6-2 5-10	185 181	03/16/91 07/10/88	25	2	Rice Control Michigan	Fort Worth, TX	FA '15 D6b '10
24-0	Brown, Antonio Brown-Dukes, Brandon	RB	5-10	200	04/29/92	27 24	7 R	Central Michigan Mercyhurst	Miami, FL Orlando, FL	RFA '16
25	Burns, Artie	CB	6-0	197	05/01/95	21	R	Miami (FL)	Miami, FL	D1 '16
56	Chickillo, Anthony	LB	6-3	255	12/10/92	23	2	Miami (FL)	Tampa, FL	D6b'15
14	Coates, Sammie	WR	6-1	212	03/31/93	23	2	Auburn	Leroy, AL	D3 '15
31 37	Cockrell, Ross	CB	6-0 5-11	191	08/06/91	24	3	Duke	Waxhaw, NC	FA '15
28	Dangerfield, Jordan Davis, Sean	S	6-1	199 202	12/25/90 10/23/93	25 22	1 R	Towson Maryland	Elmont, NY Washington, DC	FA '15 D2 '16
66	DeCastro, David	G	6-5	316	01/11/90	26	5	Stanford	Bellevue, WA	D1 '12
42-0	Dooley, Matt	LS	6-4	242	02/24/93	23	1	Indiana	Phoenix, AZ	FA '16
48	Dupree, Bud	LB	6-4	269	02/12/93	23	2	Kentucky	Macon, GA	D1 '15
41	Feeney, Travis	LB	6-4	226	11/18/92	23	R	Washington	Richmond, CA	D6 '16
71 67	Feiler, Matt Finney, B.J.	OT C/G	6-6 6-4	330 318	07/07/92 10/26/91	23 24	1	Bloomsburg Kansas State	Strasburg, PA Wichita, KS	FA '15 RFA '15
54	Fort, L.J.	LB	6-0	232	01/03/90	26	2	Northern Iowa	Granite City, IL	FA '15
73	Foster, Ramon	G	6-5	328	01/07/86	30	8	Tennessee	Henning, TN	RFA '09
40	Garner, Montell	CB	5-11	188	02/12/92	24	1	South Alabama	Dallas, TX	FA '16
22 77	Gay, William	CB OT	5-10	187	01/01/85	31	10	Louisville	Tallahassee, FL	FA '13
21	Gilbert, Marcus Golden, Robert	S	6-6 5-11	330 202	02/15/88 09/13/90	28 25	6 5	Florida Arizona	Fort Lauderdale, FL Fresno, CA	D2 '11 RFA '12
27	Golson, Senquez	CB	5-9	176	07/07/93	22	2	Mississippi	Pascagoula, MS	D2 '15
5	Gradkowski, Bruce	QB	6-1	217	01/27/83	33	11	Toledo	Pittsburgh, PA	UFA'13 (CIN)
24-D	Grant, Doran	CB	5-10	200	11/30/92	23	2	Ohio State	Akron, OH	D4 '15
80	Green, Ladarius	TE	6-6	240	05/29/90	26	5	Louisiana-Lafayette	Pensacola, FL	UFA '16 (SD)
85 42-D	Grimble, Xavier Hagen, Jacob	TE S	6-4 6-3	261 205	09/22/92 03/16/92	23 24	1	USC	Las Vegas, NV Orange Park, FL	FA '15 FA '16
79	Hargrave, Javon	DT	6-2	305	02/07/93	23	Ř	Liberty South Carolina State	Salisbury, NC	D3 '16
68	Harris, Ryan	OT	6-5	302	03/11/85	31	9	Notre Dame	Minneapolis, MN	UFA'16 (DEN)
92	Harrison, James	LB	6-0	242	05/04/78	38	14	Kent State	Akron, ÖH	FA '12
65-0	Hawkins, Jerald	OT	6-6	305	10/16/93	22	R	LSU	Baldwin, LA	D4 '16
97 88	Heyward, Cameron	DE WR	6-5 6-2	295	05/06/89 02/26/87	27 29	6 8	Ohio State	Pittsburgh, PA	D1 '11 UFA '14 (IND)
65-D	Heyward-Bey, Darrius Hooks, Lavon	DT	6-3	210 312	01/23/92	24	1	Maryland Mississippi	Silver Spring, MD Atlanta, GA	FA 14 (IND
74	Hubbard, Chris	C/G	6-4	295	04/23/91	25	3	UAB	Columbus, GA	RFA '13
81	James, Jesse	TE	6-7	261	06/04/94	22	2	Penn State	Glassport, PA	D5 '15
46-0	Johnson, David	TE	6-2	260	08/26/87	28	8	Arkansas State	Pine Bluff, AR	FA '16
51	Johnson, Steven	LB	6-1	237	03/28/88	28	5 4	Kansas	Media, PA Lumpkin, GA	UFA '16 (TEN)
95 3	Jones, Jarvis Jones, Landry	LB QB	6-3 6-4	248 225	10/13/89 04/04/89	26 27	4	Georgia Oklahoma	Artesia, NM	D1 '13 D4b '13
87	Lang, Paul	TE	6-5	260	05/24/92	24	R	Michigan State	Pittsburgh, PA	RFA '16
99	Lyons, Caushaud	DE	6-5	284	01/03/93	23	1	Tusculum	Atlanta, GA	FA '15
64-0		G	6-4	298	09/25/92	23	1	Nebraska-Kearney	Highlands Ranch, CO	FA '16
46-D	Matakevich, Tyler	LB	6-1	235	12/22/92	23	R	Temple	Stratford, CT	D7b '16
90 62	Mathews, Ricardo Maxey, Johnny	DE DE	6-3 6-5	300 283	07/30/87 10/19/93	28 22	7 R	Cincinnati Mars Hill	Jacksonville, FL Columbia, SC	UFA '16 (SD) RFA '16
93	McCullers, Daniel	DT	6-7	352	08/11/92	23	3	Tennessee	Raleigh, NC	D6b '14
69-0	Mihalik, Brian	OT	6-9	302	09/21/92	23	1	Boston College	Avon Lake, OH	FA '16
23	Mitchell, Mike	S	6-1	221	06/10/87	29	8	Ohio	Fort Thomas, KY	UFA '14 (CAR
55	Moats, Arthur	LB	6-0	246	03/14/88	28	7	James Madison	Portsmouth, VA	UFA '14 (BUF
2 64-D	Monday, Will	P DE	6-4 6-6	210 295	07/25/92 11/26/91	23 24	R R	Duke Florida State	Flowery Branch, GA Fort Pierce, FL	RFA '16 RFA '16
45	Newberry, Giorgio Nix, Roosevelt	FB	5-11	248	03/30/92	24	2	Kent State	Reynoldsburg, OH	FA 15
18	Norwood, Levi	WR	6-0	197	06/16/92	24	1	Baylor	Richmond, VA	FA '16
19	Phillips, Shakim	WR	6-2	204	03/19/92	24	1	Boston College	Paterson, NJ	RFA '15
69-D	Philon, Roy	DT	6-3	291	03/26/91	25	1	Louisville	Lexington, KY	FA '16
53 57	Pouncey, Maurkice Reilly, Mike	C LB	6-4 6-4	304 240	07/24/89 12/14/91	26 24	7	Florida	Lakeland, FL	D1 '10 FA '16
38	Richardson, Daryl	RB	5-11	196	04/12/90	26	3	William & Mary Abilene Christian	Old Tappan, NJ Jacksonville, FL	FA 16
7	Roethlisberger, Ben	QB	6-5	240	03/02/82	34	13	Miami (OH)	Cory Rawson, OH	D1 '04
17	Rogers, Eli	WR	5-10	187	12/23/92	23	2	Louisville	Miami, FL	RFA '15
61-0	Schooley, Quinton	С	6-4	298	12/04/93	22	R	North Carolina State	Chanute, KS	RFA '16
83 44	Severin, Canaan	WR	6-2	205	03/16/93	23	R	Virginia	Marlborough, MA	RFA '16
50	Shabazz, Al-Hajj Shazier, Ryan	CB LB	6-2 6-1	200 230	08/02/92 09/06/92	23 23	1	West Chester (PA) Ohio State	Philadelphia, PA Fort Lauderdale, FL	FA '16 D1 '14
61-D	Sigler, Devaunte	DT	6-3	290	05/02/92	24	R	Jacksonville State	Mobile, AL	RFA '16
89	Spaeth, Matt	TE	6-7	262	11/24/83	32	10	Minnesota	St. Michael, MN	FA '13
30-0	Stingily, Cameron	RB	6-1	235	10/05/91	24	1	Northern Illinois	Romeoville, IL	FA '16
6	Suisham, Shaun	K	6-0	199	12/29/81	34	12	Bowling Green	Wallaceburg, Ontario, Canada	FA '10
29	Thomas, Shamarko	S	5-9	205	02/23/91	25	4	Syracuse	Virginia Beach, VA	D4a '13
94 33	Timmons, Lawrence Toussaint, Fitzgerald	LB RB	6-1 5-9	234 204	05/14/86 05/04/90	30 26	10 3	Florida State Michigan	Florence, SC Youngstown, OH	D1 '07 FA '15
15	Tucker, Marcus	WR	5-10	190	06/24/92	23	R	Northern Michigan	Flint, MI	RFA '16
91	Tuitt, Stephon	DE	6-6	303	05/23/93	23	3	Notre Dame	Miami, FL	D2 '14
13	Vaughan, Dustin	QB	6-5	220	01/27/91	25	2	West Texas A&M	Corpus Christi, TX	FA '16
35	Ventrone, Ross	S	5-8	198	09/27/86	29	4	Villanova	Bridgeville, PA	FA '15
78 39	Villanueva, Alejandro Vinopal, Ray	OT S	6-9 5-10	320 197	09/22/88 11/05/91	27 24	2	Army Pittsburgh	Meridian, MS Youngstown, OH	FA '14 FA '16
72	Wallace, Cody	C/G	6-4	296	11/05/91	31	7	Texas A&M	Cuero, TX	FA 16
96	Walton, L.T.	DE	6-5	305	03/31/92	24	2	Central Michigan	Clinton Township, MI	D6a '15
60	Warren, Greg	LS	6-3	252	10/18/81	34	12	North Carolina	Goldsboro, NC	RFA '05
30-D	Washington, Donald	CB	6-1	197	07/28/86	29	4	Ohio State	Indianapolis, IN	FA '16 D3 '13
11 34	Wheaton, Markus	WR	5-11	189	02/07/91	25	4	Oregon State	Chandler, AZ	D3 '13
	Williams, DeAngelo	RB	5-9 6-1	207 233	04/25/83 12/27/89	33 26	11 4	Memphis Florida State	Wynne, AR Davenport, FL	FA '15 D6b '13
98	Williams, Vince	LB								



2015 FINAL REGULAR-SEASON STATISTICS (Won 10, Lost 6)

PASSING

Roethlisberger

L.Jones

A.Brown

Steelers

Opponents

Vick

Att Cmp

469

55

66

Ω

590

625

319 3938

32

40 371

391

402 4661

0

Yds

513

4822

Ω

Cmp% TD Int Long

58.2%

60.6% 2 1 72t

0.0%

66.3% 26 21 88t

64.3% 29 17 80t

68.0%

21 16 69t

3 4

Ω Ω Ω

	<u>11411</u>	ULE							
Date	W-L	Score	ο.	ponen		Atto	ndance		
9/10	L	28-21		New Er			66.829		
9/20	W	43-18		n Franc	-	u	66.472		
9/27	W	12-6		St. Lou			52,433		
10/1		23-20/0T		ltimore			66,929		
10/12	W	24-20		San Die			67,658		
10/12	W	25-13		izona	gu		63,846		
10/25	1	23-13		Kansas	· Cie		76,365		
11/1	ı	16-10		ncinnat			64,750		
11/8	W	38-35		kland			65,520		
11/15	w	30-9		eveland			64,402		
11/29	1	39-30		Seattle			69,055		
12/6	W	45-10		dianap			58,701		
12/13	W	33-20		Cincin			65,564		
12/20	W	34-27		nver	Idli		67,234		
12/27	ı.	20-17		Baltim			71,261		
1/3	W	28-12		Clevela					
					ina		66,693		
11:1	MI.	31/A114							
	-			Pittsbu	rgh		onent		
Total Fi		wns		331			327		
Rushin	_			91			71		
Passing	•			207			231		
Penalty				33			25		
3rd Dov				75/19)/225		
3rd Dov				38.99			0.0%		
4th Dov				4/12			7/24		
4th Dov				33.39			9.2%		
Posses				29:24		30:36			
Total Ne				6327			5809		
Avg. Pe		e		395.4			363.1		
Total Pla	-			1011			.055		
Avg. Pe				6.3			5.5		
Net Yar		_		1724		1459			
Avg. Pe				107.8	3	91.2			
Total Ru				388		382			
Net Yar		_		4603			350		
Avg. Pe				287.7			71.9		
Sacked		s Lost		33/21			3/311		
Gross Y				4822			661		
		mpletion	S	590/39			5/402		
Comple				66.39	6	6	4.3%		
Had Int	•			21			17		
Punts/A				59/42	.6		/43.8		
Net Pur	_	-		39.1			8.8		
Penalti				94/86			L/1149		
Fumble		Lost		16/7		2	7/13		
Touchd				45			35		
Rushin	_			16			6		
Passing	,			26			29		
Returns	3			3			0		
SC	ORE	BY PE	RΙ(10					
_		Q1	Q2	Q 3	Q4	OT	Pts		
Steeler	s	63	134	81	145	0	423		

SCORI	NE							
	TD	Ru	Pa	Rt	PAT	FG	2Pt	Pts
Boswell	0	0	0	0 2	6/27	29/32	0	11
A. Brown	11	0	10	1	0/0	0/0	2	71
Williams	11	11	0	0	0/0	0/0	1	6
Bryant	7	1	6	0	0/0	0/0	0	4
Wheaton	5	0	5	0	0/0	0/0	1	3
Scobee	0	0	0	0	6/7	6/10	0	2
Bell	3	3	0	0	0/0	0/0	0	1
Miller	2	0	2	0	0/0	0/0	1	1
Heyward-Bey	2	0	2	0	0/0	0/0	0	1
James	1	0	1	0	0/0	0/0	1	
Johnson	1	1	0	0	0/0	0/0	1	
Blake	1	0	0	1	0/0	0/0	0	
Gay	1	0	0	1	0/0	0/0	0	
Toussaint	0	0	0	0	0/0	0/0	1	
Steelers	45	16	26	3 3	2/34	35/42	8	42
Opponents	35	6	29	0 2	9/32	26/31	1	31
3.5, J. Jones 1.0, Spence	2.0 1.0), Bla , Gay	ke 1	.0, Bo , Willia	ykin ams (1.0, Mc).5, Mc(Len	don
0.5 Steelers	2.0 1.0 : 47), Bla , Gay !.0, O	ke 1	.0, Bo , Willia	ykin ams (1.0, Mc).5, Mc(Len	don
3.5, J. Jones 1.0, Spence	2.0 1.0 : 47), Bla , Gay ! 0, O	ke 1 1.0 ppo	.0, Bo , Willia nents	oykin ams (1.0, Mc).5, Mc)	Len Culle	don rs
3.5, J. Jones 1.0, Spence 0.5 Steelers	2.0 1.0 : 47), Bla , Gay ! 0, O No	ke 1 1.0 ppo	.0, Bo , Willia nents Yds	oykin ams (a: 33.0	1.0, Mc().5, Mc()	Len Culle	don rs
3.5, J. Jones 1.0, Spence 0.5 Steelers RUSHI Williams	2.0 1.0 : 47	0, Bla , Gay 2 0, 0 No	ke 1 1.0 ppo 0.	0, Bo , Willia nents Yds 907	ams (s: 33.0	1.0, Mc().5, Mc() (g Lo)	Culle	don rs TI 1:
3.5, J. Jones 1.0, Spence 0.5 Steelers RUSHI Williams Bell	2.0 1.0 : 47), Bla , Gay ! 0, O No	ke 1 1.0 ppo 1. 0	.0, Bo , Willia nents Yds	ams (as: 33.0	1.0, Mci 0.5, Mci 0 7 g Lo 1.5 !	Len Culle	don rs TI
3.5, J. Jones 1.0, Spence 0.5 Steelers RUSHI Williams	2.0 1.0 : 47	No. 201	ke 1 1.0 ppo 0. 0	0, Bo , Willia nents Yds 907 556	ams (:: 33.0 : Av 4 4	1.0, Mci 0.5, Mci 0 7 g Lo 1.5 !	Lenc Culle	TII
3.5, J. Jones 1.0, Spence 0.5 Steelers RUSHI Williams Bell Vick Toussaint	2.0 1.0 : 47	No. 201	ke 1 1.0 ppo 0. 0	.0, Bo , Willianents Yds 907 556	Av 4 4 5 2	1.0, Mc() 0.5, Mc() 0 7g Lor 1.5 ! 1.0 .	ng 55 42	TII
3.5, J. Jones 1.0, Spence 0.5 Steelers RUSHI Williams Bell Vick	: 2.0 1.0 : 47	No. 201	ke 1 1.0 ppo 0 3 0 8 5	.0, Bo , Willianents Yds 907 556 99 42	Av 4 4 5 2 7	1.0, McC 0.5, McC 0 7 g Lo 1.5 ! .0 .3	ng 55 42 24	TI 1:
3.5, J. Jones 1.0, Spence 0.5 Steelers RUSHI Williams Bell Vick Toussaint Bryant	: 2.0 1.0 : 47	Ndd 200 111 111 111	ke 1 1.0 ppo 0 3 0 8 5	.0, Bo , Willia nents Yds 907 556 99 42 37	Av 4 4 5 5 2 7 1	1.0, Mc() 0.5, Mc() 0 7g Loi 55 ! .0 .3 .4 :	ng 55 42 24 7	TII
3.5, J. Jones 1.0, Spence 0.5 Steelers RUSHI Williams Bell Vick Toussaint Bryant Roethlisberg	: 2.0 1.0 : 47	No. 200 111 111 111 111 111	1.0 pppoi	Yds 907 556 99 42 37	Av 4 4 4 9 9 9 9 9 9 9 9 9 9 9 9 9 9 9 9	1.0, Mcd 0.5, Mcd 0 7g Lor .5 ! .9 .4 .0 .3 .4 :	ng 555 42 24 7	TII
3.5, J. Jones 1.0, Spence 0.5 Steelers RUSHI Williams Bell Vick Toussaint Bryant Roethlisberg A. Brown	: 2.0 1.0 : 47	No. (1) (1) (1) (1) (1) (1) (1) (1) (1) (1)	ke 1 1.0 pppo 3 3 0 8 8 5 5	Yds 907 556 99 42 37 29	Av. 44 4 4 9 5 5 9 5 5	1.0, Mcd 0.5, Mcd 0 7g Lor .5 ! .9 .4 .0 .3 .4 :	ng 555 42 24 7 113	TII
3.5, J. Jones 1.0, Spence 0.5 Steelers RUSHI Williams Bell Vick Toussaint Bryant Roethlisberg A. Brown Todman	: 2.0 1.0 : 47	No. (1), Blad (1	ke 1 1.0 pppoi	Yds 907 556 99 42 37 29 28	Av. 4 4 4 5 5 2 7 1 1 9 9 5 1 1	1.0, Mci 0.5, Mci 10 7g Lo 1.5 ! 9 4 .0 3 .4 : 9 : .3 : .5 :	ng 555 42 7 113 116	TII
3.5, J. Jones 1.0, Spence 0.5 Steelers RUSHI Williams Bell Vick Toussaint Bryant Roethlisberg A. Brown Todman Johnson	: 2.0 1.0 : 47	No. 200 111 201 113	ke 1 1.0 pppo 3 3 0 8 8 5 5 5 4 4	.0, Bcc, Williaments Yds 907 5566 99 42 37 29 28 22 7	Av. 44 4 4 4 5 5 2 7 1 1 9 9 5 5 1 2	1.0, Mcd 0.5, Mcd 0.5 1.5 1.5 1.0 1.3 1.4 1.9 1.3 1.5 1.5 1.8	ng 555 42 24 7 113 116 111	TII
3.5, J. Jones 1.0, Spence 0.5 Steelers RUSHI Williams Bell Vick Toussaint Bryant Roethlisberg A. Brown Todman Johnson Miller	: 2.0 1.0 : 47	No. 200 111 201 113	ke 1 1.0 pppoi	Yds 907 556 99 42 37 29 28 22 7	AN 4 4 4 4 5 5 2 7 1 1 2 2 2 -1	1.0, Mc0.5, Mcc0.5 Mcc0.5 Mcc0.5 Mcc0.5 Mcc0.5 Mc0.5 M	ng 555 42 7 13 13 16 11 6 2	TII 1:
3.5, J. Jones 1.0, Spence 0.5 Steelers RUSHI Williams Bell Vick Toussaint Bryant Roethlisberg A. Brown Todman Johnson Miller Jac. Jones	: 2.0 1.0 : 47	No. 200 111 211 111 111 111 111 111 111 111	ke 1 1.0 pppo 3 0 8 5 5 5 3 4 4 4 1 1 5 8	.0, Book william visual	Av. 44 4 4 5 5 2 7 1 1 2 2 2 4 4 4 4 4 4 4 4 4 4 4 4 4 4 4	1.0, McC 7g Loi 7g L	ng 555 42 7 113 116 111 6 2	TI 1:: ((((((((((((((((((
3.5, J. Jones 1.0, Spence 0.5 Steelers RUSHI Williams Bell Vick Toussaint Bryant Roethlisberg A. Brown Todman Johnson Miller Jac. Jones Steelers Opponents	2.0 1.0 : 47 N	Nd 200 111 2 1 1 1 1 1 1 1 1 1 1 1 1 1 1 1	ke 1 1.0 pppo 3 0 8 5 5 5 3 4 4 4 1 1 5 8	Yds 907 5566 99 42 37 29 28 22 7	Av. 44 4 4 5 5 2 7 1 1 2 2 2 4 4 4 4 4 4 4 4 4 4 4 4 4 4 4	1.0, McC 7g Loi 7g L	ng 555 42 24 7 113 116 11 6 2 0	TI 1:: ((((((((((((((((((
3.5, J. Jones 1.0, Spence 0.5 Steelers RUSHI Williams Bell Vick Toussaint Bryant Roethlisberg A. Brown Todman Johnson Miller Jac. Jones Steelers	2.0 1.0 : 47 N	No. (Section 1) (No. (S	ke 1 1.00 pppol 33 00 88 55 53 44 41 15 88	Yds 907 556 99 42 37 29 28 22 7 2 1724 1459	Av. 4 4 5 2 2 7 1 1 9 9 1 1 4 4 4 3	1.0, Mcd	ng 555 42 24 7 13 16 11 6 2 0	TI 1: : : : : : : : : : : : : : : : : : :
3.5, J. Jones 1.0, Spence 0.5 Steelers RUSHI Williams Bell Vick Toussaint Bryant Roethlisberg A. Brown Todman Johnson Miller Jac. Jones Steelers Opponents	2.0 1.0 : 47 N	No. No. No.	ke 1 1.0 pppoi	Yds 907 556 99 42 37 29 28 22 7 2 1724 1459	AN 4 4 4 5 5 2 7 1 1 9 5 5 1 4 4 4 4 4 4 4 5 5 5 5 1 1 5 5 6 6 7 7 7 7 7 7 7 7 7 7 7 7 7 7 7 7	1.0, Mcd. 78 Louis S.	ng 555 42 7 13 13 16 11 6 2 0 55 14	TI 1:: ((((((((((((((((((
3.5, J. Jones 1.0, Spence 0.5 Steelers RUSHI Williams Bell Vick Toussaint Bryant Roethlisberg A. Brown Todman Johnson Miller Jac. Jones Steelers Opponents	2.0 1.0 : 47 N	No. (Section 1) (No. (S	ke 1 1.0 pppo 3 3 0 8 5 5 5 3 4 4 4 1 1 5 8 8 2	Yds 907 556 99 42 37 29 28 22 7 2 1724 1459	AN 4 4 4 5 5 2 7 1 1 9 5 5 1 4 4 4 4 4 4 4 5 5 5 5 1 1 5 5 6 6 7 7 7 7 7 7 7 7 7 7 7 7 7 7 7 7	1.0, Mcd 0.5, Mcd 0 0 1, Mcd 0 1, Mcd 1, Mcd	ng 555 42 7 13 13 16 11 6 2 0 55 14	TE 111 3 (((((((((((((((((

Todman	4	22	5.5	11	0
Johnson	4	7	1.8	6	1
Miller	1	2	2.0	2	0
Jac. Jones	5	-5	-1.0	0	0
Steelers	388	1724	4.4	55	16
Opponents	382	1459	3.8	44	6
RECEIVI	NG				
	No.	Yds	Avg	Long	TD
A. Brown	136	1834	13.5	59	10
Miller	60	535	8.9	27	2
Bryant	50	765	15.3	88t	6
Wheaton	44	749	17.0	72t	5
Williams	40	367	9.2	34	0
Bell	24	136	5.7	20	0
Heyward-Bey	21	314	15.0	66	2
James	8	56	7.0	20	1
Johnson	2	16	8.0	11	0
Nix	2	16	8.0	10	0
Spaeth	2	10	5.0	6	0
Murphy	1	16	16.0	16	0
Coates	1	11	11.0	11	0
Toussaint	0	0	0	0	0
Villanueva	0	0	0	0	0
Todman	0	0	0	0	0
Roethlisberger	0	-3	0	-3	0
Steelers	391	4822	12.3	88t	26
Opponents	402	4661	11.6	80t	29

	No.	Yds	Avg	Long	TD
Mitchell	3	16	5.3	9	0
Blake	2	112	56.0	70t	1
Cockrell	2	62	31.0	37	C
Gay	2	30	15.0	23t	1
Golden	1	27	27.0	27	C
W.Allen	1	20	20.0	20	C
Harrison	1	6	6.0	6	C
Jar. Jones	1	5	5.0	5	C
Tuitt	1	3	3.0	3	C
Boykin	1	1	1.0	1	C
Timmons	1	0	0.0	0	C
Shazier	1	0	0.0	0	C
Steelers	17	282	16.6	70t	2
Opponents	21	241	11.5	54	0

88t

Rating

94.5

77.3

79.8

0.0

91.2

90.9

Sack/Lost

20/141

2/17

10/53

33/219

48/311

1/8

	No.	Yds	Avg	Net	TB	In	Lg	В
Berry	59	2511	42.6	39.1	2	28	79	0
Steelers	59	2511	42.6	39.1	2	28	79	0
Opponents	70	3066	43.8	38.8	6	23	67	0

PUNT RETURNS								
	Ret	FC	Yds	Avg	Long	TD		
A. Brown	22	13	212	9.6	71t	1		
Jac. Jones	6	4	19	3.2	14	0		
teelers	28	17	231	8.3	71t	1		
Opponents	19	21	165	8.7	25	0		

KICKOFF RETURNS							
	No.	Yds	Avg	Long	TD		
Archer	14	354	25.3	38	0		
Jac. Jones	9	220	24.4	36	0		
Wheaton	5	105	21.0	28	0		
Todman	1	22	22.0	22	0		
Steelers	29	701	24.2	38	0		
Opponents	54	1200	22.2	60	0		

••							
FIELD	FIELD GOALS						
	1-19	20-29	30-39	40-49	50+		
Boswell	1/1	9/9	8/8	9/12	2/2		
Scobee	0/0	2/2	1/1	3/7	0/0		
Steelers	1/1	11/11	9/9	12/19	2/2		
Opponents	0/0	7/7	7/7	9/11	3/6		
Scobee: [44	N, 46N	I, 44G, 2	4G] [] [2:	1G, 41G]	[45G,		
36G, 49N, 4	1N]						
Denwell, [4]	201 [45	100	E1C 20C	1 [240 2	201		

Boswell: [476] [476, 486, 516, 286] [246, 366] [32G] [34G, 38G, 41N, 18G] [24G, 34G, 25G] [44G, 25G, 22G] [29G, 51G, 47N, 42G] [42G, 47G, 45G, 31G] [24G, 41G] [34G] [48N, 39G, 21G] Opponents: [] [476] [496, 276] [406, 426,

52G] [60N, 40G, 54G] [47N, 31G, 39G] [30G, 22G, 27G, 54N] [44G, 45G, 42N, 44G] [] [23G] [] [35G] [54N, 46G, 27G] [] [37G, 50G] [29G, 39G, 33G, 29G]

Team Record

2015 FINAL REGULAR-SEASON DEFENSIVE/SPECIAL TEAMS STATISTICS



	DEFENSE								SPECIAL TEAMS						
Player	U	Α	Tot	Sacks/Yds.	QP	Int./Yards	PD	FF	FR	U	A	Tot	FF	FR	BL
Timmons	77	42	119	5/36.5	10	1/0	6	1	0	0	0	0	0	0	C
Shazier	55	32	87	3.5/34.5	8	1/0	4	2	1	0	0	0	0	0	0
Mitchell	58	22	80	0/0	3	3/16	9	2	2	0	0	0	0	0	0
W. Allen	61	18	79	4/29	4	1/20	8	2	0	1	0	1	0	0	0
Blake	62	12	74	1/10	1	2/112	11	1	0	3	0	3	0	0	0
Gay	46	12	58	1/1	2	2/30	7	0	0	0	0	0	0	0	0
Heyward	39	15	54	7/35	13	0/0	2	1	0	0	0	0	0	0	2
Tuitt	39	15	54	6.5/38	12	1/3	1	0	0	0	0	0	0	0	0
Cockrell	33	10	43	0/0	0	2/62	11	1	1	1	0	1	0	0	0
Harrison	27	13	40	5/38	15	1/6	4	2	0	0	0	0	0	0	0
Golden	27	9	36	0/0	1	1/27	4	0	0	3	1	4	0	0	0
Williams	25	10	35	0.5/3	1	0/0	1	0	1	9	2	11	0	1	0
Moats	24	11	35	4/31.5	10	0/0	2	0	2	0	0	0	0	0	0
Spence	27	7	34	1/6	1	0/0	0	0	0	2	1	3	0	0	0
Jar. Jones	14	13	27	2/12.5	5	1/5	2	1	2	1	1	2	0	0	0
Dupree	17	9	26	4/7	6	0/0	1	0	0	0	0	0	0	0	0
Boykin	16	5	21	1/9	1	1/1	5	1	0	4	0	4	0	1	0
McLendon	11	3	14	1/9	2	0/0	1	0	0	0	0	0	0	0	0
C. Thomas	9	2	11	0/0	0	0/0	0	0	0	0	0	0	0	0	0
McCullers	4	4	8	0.5/3	1	0/0	0	0	0	0	0	0	0	0	0
C. Allen	3	3	6	0/0	0	0/0	0	0	0	0	0	0	0	0	0
S. Thomas	1	1	2	0/0	0	0/0	0	0	1	9	1	10	0	0	0
Garvin	0	0	0	0/0	0	0/0	0	0	0	8	1	9	0	0	0
Nix	0	0	0	0/0	0	0/0	0	0	0	7	1	8	1	0	0
Chickillo	0	0	0	0/0	0	0/0	0	0	0	4	2	6	1	1	0
Todman	0	0	0	0/0	0	0/0	0	0	0	2	3	5	0	0	0
Heyward-Bey	0	0	0	0/0	0	0/0	0	0	0	3	1	4	0	0	0
Johnson	0	0	0	0/0	0	0/0	0	0	0	3	1	4	0	0	0
Ventrone	0	0	0	0/0	0	0/0	0	0	0	2	1	3	0	0	0
Boswell	0	0	0	0/0	0	0/0	0	0	0	2	0	2	0	0	0
Berry	0	0	0	0/0	0	0/0	0	0	0	1	0	1	0	0	0
Brown	0	0	0	0/0	0	0/0	0	0	0	1	0	1	0	0	0
Toussaint	0	0	0	0/0	0	0/0	0	0	0	1	0	1	0	0	0
TEAM	1	0	1	1/8	0	0/0	0	0	0	0	0	0	0	0	0
TOTALS	676	268	944	48/311	96	17/282	79	14	10	67	16	83	2	2	2
OPPONENTS	644	229	873	33/219	59	21/241	77	9	5	49	19	68	2	2	0

STEELERS 2015 Attendance

ATTENDANCE AT HEINZ FIELD

The Steelers drew 517,854 fans to their eight home games during the 2015 season at Heinz Field, averaging 64,731 per home game, both new team records. Since Heinz Field opened in 2001, the Steelers have averaged at least 57,000 fans per game each season.

Pittsburgh had a season-high 67,234 fans in Week 14 versus Denver in 2015.

The Steelers have sold out 341 straight regular-season games at home, dating back to Nov. 5, 1972 versus

Below are the Steelers' all-time home attendance figures since 1970:

ALL-TIME ATTENDANCE AT HEINZ FIELD

REGULAR SEASON

	K SEASUN		_
Year	Games	Total Attendance	Avg.
1970	7	318,698	45,528
1971	7	323,812	46,259
1972	7	340,549	48,650
1973	8	377,351	47,169
1974	7	325,457	46,494
1975	7	341,205	48,744
1976	7	330,620	47,231
1977	7	337,156	48,165
1978	8	380,258	47,532
1979	8	391,931	48,991
1980	8	424,106	53,013
1981	8	420,964	52,621
1982	4	208,890	52,223
1983	8	462,587	57,823
1984	8	447,288	55,911
1985	8	436,069	54,509
1986	8	414,937	51,867
1987	7	353,402	50,586
1988	. 8	396,044	49,506
1989	8	383,494	47,937
1990	8	434,769	54,346
1991	8	406,935	50,867
1992	8	427,782	53,410
1993	8	440.927	55,116
1994	8	461,272	57,659
1995	8	455,913	56,989
1996	8	466,944	58,368
1997	8	462,532	57,817
1998	8	464,619	58,077
1998	8	<u> </u>	
2000	8	416,618	52,077
		440,428	55,053
2001	8	499,191	62,399
2002	8	490,274	61,284
2003	8	477,584	59,698
2004	8	507,385	63,423
2005	8	507,434	63,429
2006	8	499,461	62,433
2007	8	496,675	62,084
2008	8	503,125	62,890
2009	8	507,882	63,458
2010	8	504,669	63,084
2011	8	504,279	63,035
2012	8	489,135	61,141
2013	8	458,489	57,311
2014	8	497,811	62,226
2015	8	517,854	64,731

- Played four home games due to players' strike.
- Played seven home games due to players' strike.
- Inaugural season at Heinz Field.
 - Team Record

BREAKDOWN OF 2015 ATTENDANCE

The Steelers drew an average of 64,731 fans to each home game in 2015. It marked the 22nd time in the last 23 seasons and the 16th consecutive season that the Steelers have averaged more than 55,000 fans at each home game.

The Steelers continued to be one of the most popular road teams in 2015. Pittsburgh drew 535,858 fans on the road, an average of 66,982 fans per game.

2015 REGULAR-SEASON ATTENDANCE NUMBERS

Home	Road
1. San Francisco (66,472)	New England (66,829)
2. Baltimore (66,929)	St. Louis (52,433)
3. Arizona (63,846)	San Diego (67,658)
4. Cincinnati (64,750)	Kansas City (76,365)
5. Oakland (65,520)	Seattle (69,055)
6. Cleveland (64,402)	Cincinnati (65,564)
7. Indianapolis (58,701)	Baltimore (71,261)
8. Denver (67,234)	Cleveland (66,693)



TOP 10 HOME CROWDS IN STEELERS HISTORY

The Steelers set the single-game home attendance record (67,234) in 2015 against the Denver Broncos in Week 14.

The Steelers overall attendance record at Three Rivers Stadium was 61,545 during the 1994 AFC Championship Game (Jan. 15, 1995) versus the San Diego Chargers. Pittsburgh's top regular-season attendance figure at Three Rivers was 60,808 on Dec. 18, 1994, versus the Cleveland Browns.

	Date	Opponent	Attendance
1.	Dec. 20, 2015	Denver	67,234
2.	Oct. 1, 2015	Baltimore	66,929
3.	Jan. 23, 2011	New York Jets*	66,662
4.	Sept. 20, 2015	San Francisco	66,472
5.	Oct. 25, 2009	Minnesota	65,597
6.	Nov. 8, 2015	Oakland	65,520
7.	Nov. 15, 2009	Cincinnati	65,392
8.	Jan. 18, 2009	Baltimore*	65,350
9.	Jan. 23, 2005	New England*	65,242
10.	Oct. 17, 2010	Cleveland	65,168

^{*} Playoff Game 2015 Season is in bold







FOXBOROUGH - QB Tom Brady's four touchdown passes lifted the Patriots to a 28-21 victory over the Steelers at Gillette Stadium in the 2015 NFL Kickoff Game.

Pittsburgh marched into New England territory on its opening drive but K Josh Scobee's 44-yard field goal went wide right.

After a scoreless first quarter, Brady connected with TE Rob Gronkowski on a 16-yard touchdown to give New England a 7-0 advantage early in the second quarter.

On the Steelers' following drive, Scobee missed again, this time from 46 yards out. Brady then connected with Gronkowski from six yards out to give New England a 14-0 lead.

Scobee made a 44-yard field goal right before halftime and the Steelers trailed 14-3 at the break.

Brady threw a one-yard touchdown to TE Scott Chandler on the Patriots' first drive of the second half to extend their lead to 21-3. Pittsburgh scored on its ensuing drive, a one-yard run by FB Will Johnson and then a two-point conversion, to cut the lead 21-11.

Scobee's 24-yard field goal in the fourth quarter cut the Patriots lead to 21-14. But New England capitalized again on their ensuing drive. Brady threw a one-yard touchdown to Gronkowski to give the Patriots a 28-14 lead.

QB Ben Roethlisberger threw an 11-yard touchdown to WR Antonio Brown with only two seconds left in the game to give Pittsburgh its final points.

GAN	IE SU	MMARY								
		1	2	3	4	F				
STEELE	RS (0-	1) 0	3	8	10	21				
Patriot	s (1-0)) 0	14	7	7	28				
TEAM	Q	TIME	PLAY						DRIVE	SCORE
NE	2	11:11	Gronkows	ski 16 yd. p	ass from B	rady (Gost	kowski kick)		13-90; 7:03	0-7
NE	2	4:01	Gronkows	Gronkowski 6 yd. pass from Brady (Gostkowski kick)					9-64; 4:37	0-14
PIT	2	0:03	Scobee 4	4 yd. FG					11-57; 3:58	3-14
NE	3	10:37	Chandler	1 yd. pass	from Brady	(Gostkow	ski kick)		9-80; 4:23	3-21
PIT	3	6:43	Johnson	1 yd. run (F	Roethlisber	ger-Wheat	on pass)		7-80; 3:54	11-21
PIT	4	11:39	Scobee 2	4 yd. FG			•		13-67; 7:36	14-21
NE	4	9:20	Gronkows	ski 1 yd. pa	ss from Bra	ady (Gostk	owski kick)		7-79; 2:19	14-28
PIT	4	0:02	Brown 11	yd. pass fr	om Roethli	isberger (S	cobee kick)		12-70; 2:57	21-28

TEAM STATISTICS		
	Steelers	Patriots
1st Downs	23	26
3rd Downs	7-15 (47%)	7-11 (64%)
4th Downs	2-2 (100%)	0-0 (0%)
Total Net Yards	464	361
Plays-Avg.	66-7.0	58-6.2
Rushing Yards	134	80
Rush AttAvg.	25-5.4	24-3.3
Passing Yards	330	281
AttCompInt.	38-26-1	32-25-0
Sacks By	2-7	3-21
Punts-Avg.	2-43.5	4-47.8
Penalties	8-77	7-64
Fumbles-Lost	0-0	1-0
Time of Poss.	32:05	27:55

INDIVIDUAL STATISTICS

RUSHING: Pit. - D. Williams 21-127; Johnson 4-7, 1 TD. N.E. - Lewis 15-69; Edelman 1-9; Bolden 5-1; Brady 3-1.

PASSING: Pit. - Roethlisberger 38-26-1, 351, 1 TD. N.E. - Brady 32-25-0, 288, 4 TDs.

RECEIVING: Pit. - Brown 9-133. 1 TD: Miller 8-84: Heyward-Bey 4-58; Wheaton 3-55; Murphy 1-16; D. Williams 1-5.

N.E. - Edelman 11-97; Gronkowski 5-94, 3 TDs; Lewis 4-51: Amendola 2-24: Bolden 1-12: Dobson 1-9; Chandler 1-1, 1 TD.



PITTSBURGH 43



SAN FRANCISCO 18

SEPTEMBER 20, 2015 HEINZ FIELD (66,472)



PITTSBURGH - QB Ben Roethlisberger threw three touchdowns and RB DeAngelo Williams rushed for three touchdowns as the Steelers beat the 49ers, 43-18, in the 2015 home opener in front of a record-setting crowd (66,472) at Heinz Field.

Roethlisberger threw a two-yard score to TE Heath Miller late in the first quarter, and then threw a two-point conversion to WR Antonio Brown to give Pittsburgh an 8-0 lead. San Francisco K Phil Dawson connected on a 47-yard field goal early in the second quarter to cut the lead 8-3, but it would be the closest the 49ers would get the rest of the game.

The Steelers scored three straight touchdowns, the first of which was a Williams two-yard run. Roethlisberger then connected with WR Darrius Heyward-Bey for a 35-yard touchdown. Williams scored on a nother two-yard run to give Pittsburgh a 29-3 lead at halftime.

QB Colin Kaepernick threw a 14-yard touchdown to WR Anguan Boldin early in the fourth guarter to cut the lead to 29-10, but Williams scored his third rushing touchdown of the game on the Steelers' ensuing drive to make it 36-10.

Kaepernick threw a 75-yard touchdown to WR Torrey Smith on the 49ers next drive, but it was countered by a Roethlisberger seven-yard touchdown pass to Brown.

Pittsburgh's offense finished a perfect 5-for-5 in the red zone, and the Steelers' defense recorded five sacks. LB Ruan Shazier led the team with 15 tackles.

			•	•					
		1	2	3	4	F			
49ers (<u> </u>	0	3	0	15	18			
STEELE	RS (1-	1) 8	21	0	14	43			
TEAM	Q	TIME	PLAY					DRIVE	SCORE
PIT	1	4:20	Miller 2 y	d. pass froi	n Roethlist	erger (Pa	ass to Brown)	8-83; 3:19	8-0
SF	2	10:27	Dawson 4	7 yd. FG				17-58; 8:53	8-3
PIT	2	8:07	D. William	s 2 yd. run	(Pass to M	liller)		7-80; 2:20	16-3
PIT	2	5:45	Heyward-	Bey 35 yd	. pass from	Roethlis	berger (Kick failed)	1-35; 0:07	22-3
PIT	2	1:58	D. William	s 2 yd. run	(Scobee k	ick)		6-42; 2:42	29-3
SF	4	13:16	Boldin 14	yd. pass f	rom Kaepe	rnick (Da	wson kick)	6-64; 1:51	29-10
PIT	4	10:25	D. William	s 1 yd. run	(Scobee k		6-80; 2:51	36-10	
SF	4	9:43	Smith 75	Smith 75 yd. pass from Kaepernick (Pass to Smith)				2-80; 0:42	36-18
PIT	4	7:43	Brown 7 u	ıd. pass fro	m Roethlis	herger (Scobee kick)	5-80: 2:00	43-18

TEAM STATISTICS	3	
	49ers	Steelers
1st Downs	27	21
3rd Downs	7-17 (41%)	6-10 (60%)
4th Downs	3-5 (60%)	0-0 (0%)
Total Net Yards	409	453
Plays-Avg.	82-5.0	52-8.7
Rushing Yards	111	84
Rush AttAvg.	31-3.6	25-3.4
Passing Yards	298	369
AttCompInt.	46-33-0	27-21-0
Sacks By	0-0	5-37
Punts-Avg.	4-42.8	3-47.3
Penalties	7-46	7-58
Fumbles-Lost	2-1	0-0
Time of Poss.	36:59	23:01

INDIVIDUAL STATISTICS

RUSHING: S.F. - Kaepernick 9-51; Hyde 13-43; Davis 7-14;

Pit. - D. Williams 20-77, 3 TDs; Todman 1-11; Roethlisberger 1-(-1); Vick 3-(-3).

PASSING: S.F. - Kaepernick 46-33-0, 335, 2 TDs. Pit. - Roethlisberger 27-21-0, 369, 3 TDs.

RECEIVING: S.F. - Smith 6-120, 1 TD; Boldin 6-60, 1 TD; Davis 5-62;

Patton 4-25; Hyde 4-18; White 2-18; Celek 2-10; Davis 2-4; Bell 1-11; Miller 1-7.

Pit. - Brown 9-195, 1 TD; Heyward-Bey 4-77, 1 TD; D. Williams 4-15; Wheaton 2-67; Miller 2-15, 1 TD.







ST. LOUIS – The Steelers' defense stopped the Rams' fourth-and-five attempt late in the fourth quarter to give Pittsburgh a 12-6 win at St. Louis.

K Josh Scobee connected on a 21-yard field goal on the Steelers' first drive of the game to give Pittsburgh an early 3-0 lead. **RB Le'Veon Bell** scored on a one-yard run early in the second quarter to give the Steelers a 9-0 lead.

St. Louis K Greg Zuerlein made a 49-yard field goal prior to halftime. Pittsburgh led 9-3 at the break.

After a scoreless third quarter, Zuerlein made a 27-yard field goal midway through the fourth quarter to cut the lead to 9-6.

The Rams forced the Steelers to punt on Pittsburgh's next drive. St. Louis then took over on its own 17-yard line. But on the first play of the drive, S Will Allen picked off QB Nick Foles. Scobee capped off the drive with a 41-yard field goal to give the Steelers the decisive 12-6 victory.

Pittsburgh's defense held the Rams to 2-of-10 on thirddown conversions, and the Steelers' defense limited St. Louis to 71 rushing yards.

GAME SUMMARY								
		1	2	3	4	F		
STEELE	RS (2-	1) 3	6	0	3	12		
Rams (1-2)	0	3	0	3	6		
TEAM	Q	TIME	PLAY				DRIVE	SCORE
PIT	1	7:18	Scobee 2	1 yd. FG			13-77; 7:42	3-0
PIT	2	13:00	Bell 1 yd.	run (Pass f	ailed)		12-92; 6:03	9-0
STL	2	2:05	Zuerlein 4	l9 yd. FG			9-50; 4:47	9-3
STL	4	5:38	Zuerlein 2	27 yd. FG			7-62; 4:06	9-6
PIT	4	1:56	Scobee 4	1 yd. FG			4-8; 0:55	12-6

TEAM STATISTICS		
	Steelers	Rams
1st Downs	17	12
3rd Downs	6-12 (50%)	2-10 (20%)
4th Downs	0-0 (0%)	0-2 (0%)
Total Net Yards	259	258
Plays-Avg.	57-4.5	49-5.3
Rushing Yards	62	71
Rush AttAvg.	22-2.8	18-3.9
Passing Yards	197	187
AttCompInt.	30-25-1	29-19-1
Sacks By	2-10	5-33
Punts-Avg.	4-49.0	4-42.5
Penalties	4-63	7-47
Fumbles-Lost	1-0	0-0
Time of Poss.	32:19	27:41

INDIVIDUAL STATISTICS

RUSHING: Pit. – Bell 19-62, 1 TD; D. Williams 1-2; Vick 2-[-2].

STL. – Givens 1-24; Mason 9-16; Cunningham 1-12;
Foles 1-10; Gurley 6-9.

PASSING: Pit. – Roethlisberger 24-20-1, 192; Vick 6-5-0, 38. STL. – Foles 28-19-1, 197; Hekker 1-0-0, 0.

RECEIVING: Pit. – Brown 11-108; Bell 7-70; Heyward-Bey 3-19; Miller 2-17; Wheaton 2-16. STL. – Britt 7-102; Austin 5-38; Cunningham 2-18; Kendricks 2-12; Mason 1-15; Cook 1-7; Gurley 1-5.



🕵 BALTIMORE 23



PITTSBURGH 20

OCTOBER 1, 2015 HEINZ FIELD (66,929)



PITTSBURGH - K Justin Tucker connected on a gamewinning 52-yard field goal in overtime to give the Ravens a 23-20 victory over the Steelers on Thursday Night Football.

The Steelers scored the first points of the game midway through the first quarter on K Josh Scobee's 45-yard field goal. Baltimore WR Michael Campanaro scored on a nine-yard run late in the first quarter to give the Ravens a 7-3 advantage.

Pittsburgh scored 10 points in the final 1:37 of the first half, as RB Le'Veon Bell scored on an 11-yard run, and Scobee made a 36-yard field goal to give the team a 13-7 lead heading into halftime. Bell finished the game with 129 rushing yards.

QB Mike Vick threw a nine-yard touchdown to WR Darrius Heyward-Bey on Pittsburgh's first drive of the second half to give the team a 20-7 lead. But it would be the last points Pittsburgh would score.

QB Joe Flacco threw a 15-yard touchdown to WR Kamar Aiken to cut the lead, 20-14. Tucker made a 40-yard field goal early in the fourth quarter to cut the lead to just three points, 20-17.

With three seconds remaining in regulation, Tucker connected on a 42-yarder to tie the game and force overtime, when he made the game winner.

Pittsburgh's defense had five sacks for the second time on the season.

		1	2	3	4	OT	F			
Ravens	s (1-3)	7	0	7	6	3	23			
STEELE		2) 3	10	7	0	0	20)		
TEAM	Q	TIME	PLAY						DRIVE	SCORE
PIT	1	7:41	Scobee 4	5 yd. FG					8-52; 4:59	3-0
BAL	1	0:25	Campana	ro 9 yd. run	(Tucker ki	ck)			12-75; 7:16	3-7
PIT	2	1:37	Bell 11 yo	d. run (Scob	ee kick)				8-67; 3:09	10-7
PIT	2	0:00	Scobee 3	6 yd. FG					5-27; 0:39	13-7
PIT	3	10:41	Heyward-	Bey 9 yd. p	ass from V	ick (Scobe	e kick)		6-26; 4:08	20-7
BAL	3	7:27	Aiken 15	yd. pass fro	m Flacco (Tucker kick		6-80; 3:14	20-14	
BAL	4	10:14	Tucker 40	yd. FG				12-38; 6:58	20-17	
BAL	4	0:03	Tucker 42	yd. FG					7-45; 0:58	20-20
BAL	5	5:08	Tucker 52	ud. FG					8-32: 4:33	23-20

TEAM STATISTIC	S	
	Ravens	Steelers
1st Downs	21	17
3rd Downs	6-17 (35%)	2-13 (15%)
4th Downs	1-4 (25%)	0-2 (0%)
Total Net Yards	356	263
Plays-Avg.	78-4.6	63-4.2
Rushing Yards	191	167
Rush AttAvg.	39-4.9	33-5.1
Passing Yards	165	96
AttCompInt.	34-21-1	26-19-0
Sacks By	4-28	5-21
Punts-Avg.	4-51.0	6-39.8
Penalties	4-30	4-20
Fumbles-Lost	3-1	2-0
Time of Poss.	37:43	32:09

INDIVIDUAL STATISTICS

RUSHING: Bal. - Forsett 27-150; Allen 5-19; Taliaferro 3-13; Campanaro 1-9, 1 TD; Flacco 3-0

Pit. - Bell 22-129, 1 TD; Vick 9-33; D. Williams 2-5.

PASSING: Bal. - Flacco 33-20-1, 189, 1 TD; Koch 1-1-0, -3.

Pit. - Vick 26-19-0, 124, 1 TD. RECEIVING: Bal. - Aiken 5-77, 1 TD; Smith 4-24; Boyle 3-12; Williams 2-17; Campanaro 2-16; Brown 2-9;

> Waller 1-17; Taliaferro 1-11; Juszczyk 1-3. Pit. - Bell 7-21; Brown 5-42; Heward-Bey 4-31, 1 TD; Wheaton 1-18; Coates 1-11; Miller 1-1.

GAWE 5





OCTOBER 12, 2015 QUALCOMM STADIUM (67,658)



SAN DIEGO — RB Le'Veon Bell took a direct snap and scored on a one-yard run as time expired to lift the Steelers to a 24-20 victory on Monday Night Football.

San Diego scored on its first drive of the game, going 84 yards on five plays. QB Philip Rivers capped off the drive with a 12-yard pass to TE Antonio Gates to give the Chargers a 7-0 lead.

Late in the second quarter, Steelers' K Chris Boswell connected on a 47-yard field goal to cut the lead to 7-3 at halftime.

Pittsburgh got a splash play on defense late in the third quarter when CB Antwon Blake picked off Rivers and returned the football 70 yards for a touchdown to give the Steelers a 10-7 lead.

The Chargers tied the game 10-10 on their ensuing drive thanks to a 40-yard field goal by K Josh Lambo. On San Diego's next drive, Rivers connected with Gates again, this time for an 11-yard touchdown to give the Chargers a 17-10 advantage.

On the first play of the Steelers' ensuing drive, QB Mike Vick threw a 72-yard touchdown pass to **WR Markus Wheaton** to tie the game, 17-17.

Lambo made a 54-yard field goal with 2:56 left in the game. Vick then led the Steelers on a 12-play, 80-yard game-winning drive. On the drive, Vick had a 24-yard run, and he threw a 16-yard pass to **TE Heath Miller** that put the Steelers at the one-yard line.

GAN	IE SU	MMARY							
		1	2	3	4	F			
STEELE	RS (3-	2) 0	3	7	14	24			
Charge	rs (2-3) 7	0	0	13	20			
TEAM	Q	TIME	PLAY					DRIVE	SCOR
SD	1	9:50	Gates 12	yd. pass fr	om Rivers ()	5-84; 2:22	0-	
PIT	2	4:24	Boswell 4	17 yd. FG			9-47; 5:38	3-	
PIT	3	3:21	Blake 70	yd. interce	ption returr	n (Boswe	ick)	-;-	10-
SD	4	14:49	Lambo 4	O yd. FG				8-58; 3:32	10-1
SD	4	8:02	Gates 11	yd. pass fr	om Rivers (Lambo k)	8-60; 5:50	10-1
PIT	4	7:42	Wheaton	72 yd. pas	s from Vick	(Boswell	ck)	1-72; 0:20	17-1
SD	4	2:56	Lambo 5	4 yd. FG			12-44; 4:46	17-2	
PIT	4	0:00	Bell 1 yd.	run (Bosw	ell kick)			12-80; 2:56	24-2

TEAM STATISTICS		
	Steelers	Chargers
1st Downs	14	24
3rd Downs	5-14 (36%)	4-14 (29%)
4th Downs	0-0 (0%)	0-0 (0%)
Total Net Yards	349	406
Plays-Avg.	56-6.2	69-5.9
Rushing Yards	155	52
Rush AttAvg.	27-5.7	19-2.7
Passing Yards	194	354
AttCompInt.	26-13-1	48-35-1
Sacks By	2-11	3-9
Punts-Avg.	8-40.3	5-53.4
Penalties	8-86	7-54
Fumbles-Lost	0-0	1-1
Time of Poss.	26:17	33:43

INDIVIDUAL STATISTICS

RUSHING: Pit. – Bell 21-111, 1 TD; Vick 1-24; D. Williams 5-20 S.D. – Gordon 15-42; Woodhead 4-10.

PASSING: Pit. – Vick 26-13-1, 203, 1 TD. **S.D.** – Rivers 48-35-1, 265, 2 TDs.

RECEIVING: Pit. – Bell 4-16; Miller 3-46; Brown 3-45; Heyward-Bey 2-24; Wheaton 1-72, 1 TD. S.D. – Gates 9-92, 2 TDs; Gordon 7-52; Allen 6-57; Woodhead 5-66; Green 5-50; Floyd 3-48.



🎎 PITTSBURGH 25



🄼 ARIZONA 13

OCTOBER 18, 2015 HEINZ FIELD (63,846)



PITTSBURGH - QB Landry Jones connected with WR Martavis Bryant for an 88-yard touchdown to secure the 25-13 victory for the Steelers.

Arizona scored early in the first quarter as QB Carson Palmer found WR Michael Floyd for a three-yard touchdown. Pittsburgh got on the board midway through the second quarter as K Chris Boswell connected on a 47-yard field goal to cut the lead 7-3.

Cardinals' K Chandler Catanzaro made a 31-yard field goal with less than one minute to go to give Arizona a 10-3 lead at halftime.

Boswell made a 48-yard field goal on Pittsburgh's first drive of the second half to cut the lead 10-6. On Arizona's ensuing possession, LB James Harrison forced a fumble on Cardinals' WR John Brown that was recovered by S Mike Mitchell.

Jones came into the game for an injured Mike Vick. On Jones' first career completion, he threw an eightyard touchdown to Bryant to give the Steelers a 12-10 advantage. Boswell added a 51-yard field goal midway through the third quarter to give Pittsburgh a 15-10 lead.

Catanzaro connected on a 39-yard field goal early in the fourth quarter, but Boswell made his fourth field goal of the game, from 28-yards out, to extend the Steelers lead to 18-13.

Arizona drove to the Steelers' 20-yard line but Palmer's pass was picked off by Mitchell in the endzone. Two plays later, Jones hit Bryant for the game-clinching touchdown.

GAN	IE SU	MMARY							
		1	2	3	4	F			
Cardina	als (4-	2) 7	3	0	3	13			
STEELE	RS (4	-2) 0	3	12	10	25			
TEAM	Q	TIME	PLAY					DRIVE	SCORE
ARZ	1	8:17	Floyd 3 y	ıd. pass fror	n Palmer (I	Catanzaro kick)	6-47; 2:57	0-7
PIT	2	6:06	Boswell 4	47 yd. FG				5-34; 3:12	3-7
ARZ	2	0:47	Catanzar	o 31 yd. FG				13-68; 5:19	3-10
PIT	3	11:14	Boswell 4	48 yd. FG				7-31; 3:46	6-10
PIT	3	8:45	Bryant 8	yd. pass fro	m Jones (Pass failed)		4-32; 1:36	12-10
PIT	3	2:32	Boswell !	51 yd. FG				7-26; 3:28	15-10
ARZ	4	14:56	Catanzar	o 39 yd. FG				6-61; 2:36	15-13
PIT	4	7:19	Boswell 2	28 yd. FG				13-68; 7:37	18-13
PIT	4	1:58	Bryant 8	8 yd. pass f	rom Jones	(Boswell kick		2-90; 0:22	25-13

TEAM STATISTIC	S	
_	Cardinals	Steelers
1st Downs	21	14
3rd Downs	5-12 (42%)	3-12 (25%)
4th Downs	0-1 (0%)	0-0 (0%)
Total Net Yards	469	310
Plays-Avg.	66-7.1	53-5.8
Rushing Yards	55	141
Rush AttAvg.	20-2.8	32-4.4
Passing Yards	414	169
AttCompInt.	45-29-2	20-11-0
Sacks By	1-5	1-7
Punts-Avg.	3-43.0	5-47.6
Penalties	9-111	6-48
Fumbles-Lost	3-1	0-0
Time of Poss.	31:09	28:51

INDIVIDUAL STATISTICS

RUSHING: Ariz. - C. Johnson 14-40; D. Johnson 3-9; Ellington 1-7; Palmer 2-(-1).

> Pit. - Bell 24-88; Vick 5-47; Bryant 1-8; D. Williams 1-(-1); L. Jones 1-(-1).

PASSING: Ariz. - Palmer 45-29-2, 421, 1 TD.

Pit. - L. Jones 12-8-0; 168, 2 TDs; Vick 8-3-0, 6.

RECEIVING: Ariz. - Jo. Brown 10-196; Fitzgerald 8-93; Floyd 5-50, 1 TD; Ellington 2-47; Niklas 1-13; Fells 1-9;

D. Johnson 1-8; C. Johnson 1-5.

Pit. - Bryant 6-137, 2 TDs; Brown 3-24; Wheaton 1-8; Miller 1-5.





🀔 KANSAS CITY 23 🛮 📞 PITTSBURGH 13



KANSAS CITY - QB Alex Smith threw a six-yard touchdown to WR Chris Conley late in the fourth quarter to seal the 23-13 victory for the Chiefs at Arrowhead Stadium.

Kansas City scored on its opening drive when K Cairo Santos connected on a 30-yard field goal. Pittsburgh tied the game 3-3 on its ensuing drive on K Chris Boswell's 24-yard field goal.

Santos made a 22-yarder on the Chiefs' next drive to give Kansas City a 6-3 lead. The Chiefs stopped the

Steelers on Pittsburgh's fourth-and-one attempt and took over at their own 32-yard line. Santos then connected on a 27-yard field goal with one minute left to give Kansas City a 9-3 lead heaidig into halftime.

Midway through the third quarter, QB Landry Jones was picked off by Chiefs' S Eric Berry. On the Chiefs' ensuing drive, RB Charcandrick West scored on a one-yard run to give Kansas City a 16-3 advantage.

Jones led the Steelers on a six-play, 77-yard drive on Pittsburgh's next possession that he capped off with a 19-yard touchdown pass to WR Martavis Bryant. Boswell made a 36-yard field goal early in the fourth quarter to cut the lead to 16-13.

But on the Chiefs' next drive, Smith led the team 84 yards on eight plays that he capped off with the six-yard touchdown to Conley.

GAM	IE SUI	MARY							
		1	2	3	4	F			
STEELE	RS (4-3	3	0	7	3	13			
Chiefs	(2-5)	3	6	7	7	23			
TEAM	Q	TIME	PLAY					DRIVE	SCORE
KC	1	8:47	Santos 30) yd. FG				10-48; 4:08	0-3
PIT	1	0:59	Boswell 2	4 yd. FG				14-61; 7:48	3-3
KC	2	8:55	Santos 22	2 yd. FG				13-77; 7:04	3-6
KC	2	1:00	Santos 27	yd. FG				8-59; 3:41	3-9
KC	3	4:23	West 1 yo	I. run (Santo	s kick)			9-53; 5:22	3-16
PIT	3	1:40	Bryant 19	yd. pass fr	om Jones	(Boswel	ll kick)	6-77; 2:43	10-16
PIT	4	10:17	Boswell 3	6 yd. FG				7-54; 3:56	13-16
KC	4	5:13	Conley 6	yd. pass fro	m Smith (S	Santos k	ick)	8-84; 5:04	13-23

TEAM STATISTICS		
	Steelers	Chiefs
1st Downs	18	18
3rd Downs	2-10 (20%)	9-16 (56%)
4th Downs	1-2 (50%)	0-0 (0%)
Total Net Yards	339	377
Plays-Avg.	55-6.2	63-6.0
Rushing Yards	147	138
Rush AttAvg.	24-6.1	29-4.8
Passing Yards	192	239
AttCompInt.	26-19-2	32-21-0
Sacks By	2-12	2-17
Punts-Avg.	2-45.5	3-54.7
Penalties	1-5	6-66
Fumbles-Lost	1-1	0-0
Time of Poss.	27:34	32:26

INDIVIDUAL STATISTICS

RUSHING: Pit. - Bell 17-121; Bryant 1-13; D. Williams 4-9; Brown 1-6; L. Jones 1-(-2).

> K.C. - West 22-110, 1 TD; Thomas 1-13; Ware 2-8; Smith 3-5; Davis 1-2.

PASSING: Pit. - L. Jones 29-16-2, 209, 1 TD. K.C. - Smith 32-21-0, 251, 1 TD.

RECEIVING: Pit. - Brown 6-124; Bell 4-16; Bryant 3-45, 1 TD; Wheaton 2-16; D. Williams 1-8. K.C. - Conley 6-63, 1 TD; Kelce 5-73; Wilson 3-71; West 2-19; Thomas 2-12; Avant 2-11; O'Shaughnessy 1-2.







NOVEMBER 1, 2015 HEINZ FIELD (64,750)



PITTSBURGH - With less than three minutes remaining in the game, QB Andy Dalton threw a go-ahead nineyard touchdown to WR A.J. Green, and K Mike Nugent made a 44-yard field goal to seal the 16-10 victory for the Bengals.

The Steelers scored on their opening drive, going 80 yards in 12 plays. QB Ben Roethlisberger, who returned to the starting lineup after missing the previous four games due to a knee injury, capped off the drive with a one-yard touchdown pass to WR Antonio Brown. Pittsburgh's offense would struggle to move the football the remainder of the game.

On the Bengals' ensuing drive, Nugent connected on a 44-yard field goal to cut the lead to 7-3. Nugent added a 45-yard field goal on the first play of the second quarter to cut the lead to 7-6, which was the halftime score.

Midway through the third quarter, K Chris Boswell connected on a 32-yard field goal to extend Pittsburgh's lead to 10-6. But it would be the final points for Pittsburgh on the afternoon.

Both defenses forced turnovers, but neither offense could capitalize until S Shawn Williams picked off Roethlisberger at the Pittsburgh 45-yard line. Dalton then led the Bengals on a six-play, 45-yard drive that he capped off with the go-ahead score to Green.

Pittsburgh took over but Roethlisberger threw an interception to S Reggie Nelson on the team's first play. Nugent then made his 44-yard field goal to seal the win.

The Steelers had one last chance to win the game. Roethlisberger led the team to the Bengals' 16-yard line, but his final pass was thrown out of the end zone.

GAN	GAME SUMMARY								
		1	2	3	4	F			
Bengal	s (7-0) 3	3	0	10	16			
STEELE	RS (4	·4) 7	0	3	0	10			
TEAM	Q	TIME	PLAY					DRIVE	SCORE
PIT	1	7:46	Brown 1 ų	Jd. pass fro	m Roethlis	berger (Bo	swell kick)	12-80; 7:14	7-0
CIN	1	2:50	Nugent 4	4 yd. FG				10-54; 4:56	7-3
CIN	2	14:55	Nugent 4	5 yd. FG				5-12; 1:46	7-6
PIT	3	6:27	Boswell 3	2 yd. FG				9-78; 4:16	10-6
CIN	4	2:57	Green 9 y	d. pass froi	m Dalton (N	lugent kicl	.)	6-45; 2:37	10-13
CIN	4	1:47	Nugent 4	4 yd. FG				4-0; 0:57	10-16

TEAM STATISTIC	S	
	Bengals	Steelers
1st Downs	16	21
3rd Downs	4-15 (27%)	3-11 (27%)
4th Downs	0-0 (0%)	0-0 (0%)
Total Net Yards	296	356
Plays-Avg.	64-4.6	67-5.3
Rushing Yards	78	116
Rush AttAvg.	23-3.4	19-6.1
Passing Yards	218	240
AttCompInt.	38-23-2	45-28-3
Sacks By	3-13	3-22
Punts-Avg.	4-34.0	6-35.5
Penalties	10-94	10-91
Fumbles-Lost	2-0	0-0
Time of Poss.	29:51	30:09

INDIVIDUAL STATISTICS

RUSHING: Cin. - Hill 15-60; Bernard 1-12; Dalton 6-4; Jones 1-2. Pit. - D. Williams 9-71; Bell 10-45.

PASSING: Cin. - Dalton 38-23-2, 231, 1 TD.

Pit. - Roethlisberger 45-28-3, 262, 1 TD.

RECEIVING: Cin. - Green 11-118, 1 TD; Eifert 4-39; Bernard 2-22; Jones 2-12; Sanu 2-10; Hewitt 1-22; Hill 1-8. Pit. - Miller 10-105; Brown 6-47, 1 TD; Bryant 4-49; D. Williams 4-39; Bell 2-13; Wheaton 1-5; Spaeth 1-4.





OAKLAND 35

NOVEMBER 8, 2015 HEINZ FIELD (65,520)



PITTSBURGH - K Chris Boswell made a game-winning 18-yard field goal with two seconds remaining to give Pittsburgh a 38-35 victory over the Raiders at Heinz Field.

QB Derek Carr connected with WR Michael Crabtree for a 22-yard touchdown on Oakland's first drive. Boswell connected on a 34-yard field goal on the Steelers' ensuing drive to cut the lead 7-3. Pittsburgh would take an 11-7 lead on RB DeAngelo Williams' three-yard touchdown run.

Carr threw a 15-yard touchdown to WR Amari Cooper midway through the second quarter. Williams added another three-yard touchdown run, and Boswell made a 38-yard field goal to give Pittsburgh a 21-14 lead at halftime. Oakland would tie the game 21-21 on Carr's one-yard touchdown pass to TE Clive Walford midway through the third quarter.

QB Ben Roethlisberger threw a 14-yard touchdown to WR Martavis Bryant early in the fourth quarter to give the Steelers a 28-21 lead. On the next kickoff, FB Roosevelt Nix forced a fumble that was recovered by LB Anthony Chickillo. Roethlisberger then threw a fouryard touchdown to TE Jesse James to give the Steelers a 35-21 lead.

Oakland tied the game after two touchdowns, one on a 19-yard run by FB Jamize Olalwale and the other on Carr's 38-yard pass to Crabtree.

On Pittsburgh's final drive, QB Landry Jones, filling in for the injured Roethlisberger, connected with WR Antonio Brown for a 57-yard pass play to set up Boswell's game-winning kick. Brown set single-game team records in receptions (17), receiving yards (284) and scrimmage yards (306).

GAN	IE SUI	<i>MMARY</i>							
		1	2	3	4	F			
Raiders	(4-4)	7	7	7	14	35			
STEELE	RS (5-4	4) 3	18	0	17	38			
TEAM	Q	TIME	PLAY					DRIVE	SCORE
OAK	1	12:10	Crabtree	22 yd. pas	from Carr	(Janikov	vski kick)	3-66; 0:43	0-7
PIT	1	4:40	Boswell 3	4 yd. FG				9-43; 4:15	3-7
PIT	2	13:57	D. William	s 3 yd. rur	(Pass to W	illiams)		6-83; 2:39	11-7
OAK	2	6:05	Cooper 1	yd. pass	from Carr (J	anikows	ski kick)	7-40; 3:47	11-14
PIT	2	1:56	D. William	s 3 yd. rur	(Boswell k	ick)		9-78; 4:09	18-14
PIT	2	0:29	Boswell 3	8 yd. FG				5-39; 0:30	21-14
OAK	3	7:02	Walford 1	yd. pass f	om Carr (Ja	nikows	ki kick)	9-90; 4:29	21-21
PIT	4	12:13	Bryant 14	yd. pass f	rom Roethl	isbergei	(Boswell kick)	9-91; 4:00	28-21
PIT	4	11:24	James 4 yd. pass from Roethlisberger (Boswell kick)					2-6; 0:41	35-21
OAK	4	9:32	Olawale 1	9 yd. run (Janikowski	kick)		4-60; 1:52	35-28
OAK	4	1:15	Crabtree	38 yd. pas:	from Carr	(Janikov	vski kick)	7-69; 1:00	35-35
PIT	4	0:02	Boswell 1	8 yd. FG				7-79; 1:13	38-35

TEAM STATISTICS		
	Oakland	Steelers
1st Downs	24	27
3rd Downs	6-14 (43%)	6-17 (35%)
4th Downs	0-0 (0%)	1-2 (50%)
Total Net Yards	440	597
Plays-Avg.	69-6.4	81-7.4
Rushing Yards	139	195
Rush AttAvg.	25-5.6	30-6.5
Passing Yards	301	402
AttCompInt.	44-24-1	50-28-1
Sacks By	1-11	0-0
Punts-Avg.	7-39.6	5-41.6
Penalties	3-21	5-42
Fumbles-Lost	5-3	1-1
Time of Poss.	27:56	32:04

INDIVIDUAL STATISTICS

RUSHING: Oak. - Murray 17-96; Reece 3-21; Olawale 1-19, 1 TD; Carr 2-3; Jones 2-0.

Pit. - D. Williams 27-170, 2 TDs; Brown 2-22; Todman 1-3.

PASSING: Oak. - Carr 44-24-1, 301, 4 TDs.

Pit. - Roethlisberger 44-24-1, 334, 2 TDs; L. Jones 6-4-0, 79.

RECEIVING: Oak. - Crabtree 7-108, 2 TDs; Cooper 7-88, 1 TD; Roberts 3-73; Rivera 2-16; Murray 2-(-1); Smith 1-10; Jones 1-6; Walford 1-1, 1 TD. Pit. - Brown 17-284; Miller 3-32; Bryant 3-31, 1 TD;

D.Williams 2-55; James 2-13, 1 TD; Wheaton 1-(-2).



🅰 PITTSBURGH 30



🕵 CLEVELAND 9

NOVEMBER 15, 2015 HEINZ FIELD (64,402)



PITTSBURGH - The Steelers defeated the Cleveland Browns 30-9 at Heinz Field. The win marked the 12th straight home victory vs. Cleveland, the second-longest active home winning streak against a single opponent in the NFI

QB Ben Roethlisberger entered the game in the first quarter after QB Landry Jones left the game due to an ankle injury.

Roethlisberger threw for 379 yards and three touchdowns. The 379 passing yards are the most in NFL history for a quarterback that did not start the game.

K Chris Boswell connected on a 24-yard field goal to give the Steelers a 3-0 lead. Browns' K Travis Coons tied the game with his 23-yard field goal. Boswell made a 34-yarder near the end of the first quarter to give Pittsburgh a 6-3 advantage.

With less than four minutes to go in the second quarter, Roethlisberger threw a four-yard touchown to WR Antonio Brown. The Steelers' defense forced a turnovers on the Browns' next drive. Roethlisberger then threw a 32-yard touchdown pass to WR Martavis Bryant to give the Steelers a 21-3 lead at halftime.

Boswell made a 25-yard field goal midway through the third quarter to extend Pittsburgh's lead to 24-3. Cleveland scored its lone touchdown of the game on QB Johnny Manziel's seven-yard pass to TE Gary Barnidge.

On Pittsburgh's ensuing drive, Roethlisberger threw a 56-yard touchdown to Brown to lift the Steelers to a 30-9 victory over the Browns.

The Steelers' defense had a season-high six sacks and held the Browns to just 15 rushing yards.

GAME SUMMARY									
		1	2	3	4	F			
Browns	(2-8)	3	0	0	6	9			
STEELE	RS (6-	4) 6	15	3	6	30			
TEAM	Q	TIME	PLAY					DRIVE	SCORE
IT	1	10:59	Boswell 2	4 yd. FG				4-6; 1:27	3-0
CLE	1	8:06	Coons 23	yd. FG				7-67; 2:53	3-3
PIT	1	4:45	Boswell 3	4 yd. FG				9-64; 3:21	6-3
PIT	2	3:27	Brown 4 u	d. pass froi	n Roethlis	berger (P	ass to Brown)	8-92; 3:49	14-3
PIT	2	0:37	Bryant 32	yd. pass fr	om Roethl	isberger	Boswell kick)	2-47; 0:28	21-3
PIT	3	8:33	Boswell 2	5 yd. FG				6-80; 1:38	24-3
CLE	4	12:28	Barnidge	7 yd. pass f	rom Manzi	iel (Kick f	ailed)	2-11; 0:46	24-9
PIT	4	9:02	Brown 56	yd. pass fro	om Roethli	sberger (Kick failed)	7-80; 3:21	30-9

TEAM STATISTIC	s	
-	Browns	Steelers
1st Downs	20	22
3rd Downs	5-13 (38%)	3-10 (30%)
4th Downs	1-3 (33%)	0-1 (0%)
Total Net Yards	342	459
Plays-Avg.	65-5.3	59-7.8
Rushing Yards	15	60
Rush AttAvg.	14-1.1	21-2.9
Passing Yards	327	399
AttCompInt.	45-33-1	37-25-1
Sacks By	1-3	6-45
Punts-Avg.	4-40.0	1-42.0
Penalties	12-188	5-50
Fumbles-Lost	2-2	3-1
Time of Poss.	32:43	27:17

INDIVIDUAL STATISTICS

RUSHING: Cle. - Manziel 3-17; Johnson, Jr. 4-10; Crowell 6-(-5); Benjamin 1-(-7).

Pit. - D. Williams 17-54; Todman 2-8; Roethlisberger 2-(-2).

PASSING: Cle. - Manziel 45-33-1, 372, 1 TD. Pit. - Roethlisberger 33-22-1, 379, 3 TDs;

L. Jones 4-3-0, 23.

RECEIVING: Cle. - Benjamin 7-113; Hawkins 7-69; Hartline 6-77; Barnidge 6-65, 1 TD; Johnson, Jr. 4-18; Gabriel 2-26;

> Pit. - Brown 10-139, 2 TDs; Bryant 6-178, 1 TD; Miller 4-40; Wheaton 2-18; D. Williams 1-15; Nix 1-10; James 1-2.









SEATTLE – The Seahawks scored 19 fourth-quarter points to beat the Steelers 39-30 at CenturyLink Field.

K Chris Boswell connected on a 44-yard field goal midway through the first quarter to give the Steelers an early 3-0 lead. Seattle took a 7-3 lead on QB Russell Wilson's 16-yard touchdown pass to WR Doug Baldwin. Wilson would throw for five touchdowns in the game, three of them to Baldwin.

WR Martavis Bryant gave Pittsburgh a 10-7 advantage on his 11-yard touchdown run. On Seattle's next drive, Wilson threw a 12-yard touchdown to WR Jermaine Kearse to give the Seahawks a 14-10 lead. RB DeAngelo Williams scored on a six-yard run, and the

Steelers executed a two-point conversion with less than one minute remaining in the first half. Pittsburgh led 18-14 at the break.

Boswell made a 25-yard field goal on the Steelers' first drive of the second half to extend Pittsburgh's lead to 21-14. On the Steelers' next possession, **QB Ben Roethlisberger** was picked off by DL Ahtyba Rubin. Two plays later, RB Thomas Rawls scored on a one-yard run to cut the Steelers' lead to 21-20.

On Pittsburgh's first drive of the fourth quarter, Roethlisberger was picked off by CB Richard Sherman. Wilson threw a nine-yard touchdown pass to Kearse to give Seattle a 26-21 lead. Roethlisberger found **WR Markus Wheaton** for a 69-yard touchdown on the Steelers' next possession to give Pittsburgh a 27-26 advantage.

Wilson connected with Baldwin for a 30-yard touchdown to give Seattle a 32-27 lead. Pittsburgh cut the lead to 32-30 on Boswell's 22-yard field goal. But on Seattle's next possession, Wilson threw an 80-yard touchdown pass to Baldwin to seal the victory.

GAN	IE SU	MMARY							
		1	2	3	4	F			
STEELE	RS (6-	-5) 3	15	3	9	30			
Seahav	/ks (6	-5) 0	14	6	19	39			
TEAM	Q	TIME	PLAY					DRIVE	SCORE
PIT	1	5:32	Boswell 4	4 yd. FG				12-58; 5:40	3-0
SEA	2	12:18	Baldwin 1	.6 yd. pass	from Wilso	n (Haus	chka kick)	6-24; 2:27	3-7
PIT	2	8:39	Bryant 11	L yd. run (B	oswell kick		7-49; 3:39	10-7	
SEA	2	2:10	Kearse 1	2 yd. pass i	rom Wilsor	n (Hausc	hka kick)	11-85; 6:29	10-14
PIT	2	0:56	D. William	s 6 yd. run	(Pass to Ja	ames)		8-80; 1:14	18-14
PIT	3	5:51	Boswell 2	5 yd. FG				11-78; 6:58	21-14
SEA	3	3:00	Rawls 1 y	d. run (Kic	k blocked)			2-37; 0:36	21-20
SEA	4	12:17	Kearse 9	yd. pass fr	om Wilson	(Pass fai	led)	4-39; 1:48	21-26
PIT	4	11:40	Wheaton	69 yd. pas	s from Roet	thlisberg	er (Pass failed)	3-80; 0:37	27-26
SEA	4	8:12	Baldwin 30 yd. pass from Wilson (Run failed)					6-73; 3:28	27-32
PIT	4	3:00	Boswell 2	2 yd. FG				14-71; 5:12	30-32
SEA	4	2:01	Baldwin 8	30 yd. pass	from Wilso	n (Haus	chka kick)	3-80; 0:59	30-39

TEAM STATISTICS		
	Steelers	Seahawks
1st Downs	26	21
3rd Downs	5-11 (45%)	7-13 (54%)
4th Downs	0-1 (0%)	0-0 (0%)
Total Net Yards	538	436
Plays-Avg.	75-7.2	59-7.4
Rushing Yards	58	100
Rush AttAvg.	14-4.1	27-3.7
Passing Yards	480	336
AttCompInt.	59-37-4	30-21-0
Sacks By	2-9	2-10
Punts-Avg.	2-39.5	6-42.5
Penalties	6-65	8-76
Fumbles-Lost	1-0	2-0
Time of Poss.	32:00	28:00

INDIVIDUAL STATISTICS

RUSHING: Pit. – D. Williams 8-29, 1 TD; Roethlisberger 5-18; Bryant 1-11, 1 TD.

Sea. – Rawls 21-81; 1 TD; Wilson 4-14; Jackson 1-4; Coleman 1-1.

PASSING: Pit. – Roethlisberger 55-36-2, 456, 1 TD; L. Jones 4-1-2, 34.

Sea. – Wilson 30-21-0, 345, 5 TDs.

RECEIVING: Pit. – Wheaton 9-201, 1 TD; D. Williams 7-81; Brown 6-51; Bryant 5-69; Miller 5-45; Johnson 2-16; James 1-8; Nix 1-6; Spaeth 1-6.


Sea. – Baldwin 6-145, 3 TDs; Graham 4-75; Kearse 4-47, 2 TDs; Lockett 3-38; Jackson 2-7; Smith 1-21; Willson 1-12. **GAIVIE 12**



🤼 PITTSBURGH 45



INDIANAPOLIS 10





PITTSBURGH - WR Antonio Brown's 71-yard punt return for a touchdown capped off an explosive performance by the Steelers, as the team beat the Colts 45-10 on Sunday Night Football.

The game started with three combined turnovers in the first three minutes. K Adam Vinatieri connected on a 35-yarder to give the Colts the early 3-0 lead. K Chris Boswell made two field goals (29 and 51 yards) to give Pittsburgh a 6-3 lead at the end of the first quarter.

The Colts took a 10-6 lead on QB Matt Hasselbeck's nine-yard touchdown pass to RB Frank Gore, but it would be the last points Indianapolis would score.

QB Ben Roethlisberger found Brown for a seven-yard touchdown to give the Steelers the lead for good, 14-10. Roethlisberger and WR Markus Wheaton connected on a five-yard touchdown to give Pittsburgh a 21-10 advantage at halftime.

On the Steelers' first possession of the second half, Roethlisberger threw a 68-yard touchdown to WR Martavis Bryant to extend the lead to 28-10. Roethlisberger and Brown connected again, this time in the fourth quarter on a five-yard touchdown to give the Steelers a 35-10 lead.

Boswell made a 42-yard field goal midway through the fourth quarter to extend Pittsburgh's lead to 38-10. Brown sealed the victory with his punt return for a touchdown.

Brown became the first player in team history to have two receiving touchdowns and one punt return for a touchdown in the same game.

GAN	IE SU	MMARY							
		1	2	3	4	F			
Colts (6-6)	3	7	0	0	10			
STEELE	RS (7-	5) 6	15	7	17	45			
TEAM	Q	TIME	PLAY					DRIVE	SCORE
IND	1	10:19	Vinatieri 3	35 yd. FG				4-8; 1:59	3-0
PIT	1	5:27	Boswell 2	9 yd. FG				10-69; 4:52	3-3
PIT	1	3:15	Boswell 5	1 yd. FG				4-5; 0:49	6-3
IND	2	8:26	Gore 9 yd.	l. pass from	Hasselbe	ck (Vinat	ieri kick)	4-46; 2:28	6-10
PIT	2	4:04	Brown 7 y	ıd. pass fro	m Roethlis	berger (l	Pass to Johnson)	10-80; 4:22	14-10
PIT	2	0:10	Wheaton !	5 yd. pass	from Roeth	nlisberge	r (Boswell kick)	8-60; 1:38	21-10
PIT	3	12:35	Bryant 68	gd. pass f	rom Roethl	lisberger	(Boswell kick)	3-75; 1:23	28-10
PIT	4	14:11	Brown 5 y	ıd. pass fro	m Roethlis	berger (l	Boswell kick)	10-85; 4:23	35-10
PIT	4	6:29	Boswell 4	2 yd. FG				11-54; 6:24	38-10
PIT	4	4:01	Brown 71	yd. punt re	turn (Bosv	well kick)		-;-	45-10

TEAM STATISTICS	S	
	Colts	Steelers
1st Downs	11	24
3rd Downs	3-14 (21%)	8-13 (62%)
4th Downs	1-3 (33%)	0-0 (0%)
Total Net Yards	240	522
Plays-Avg.	57-4.2	71-7.4
Rushing Yards	54	158
Rush AttAvg.	18-3.0	32-4.9
Passing Yards	186	364
AttCompInt.	34-20-2	39-24-0
Sacks By	0-0	5-34
Punts-Avg.	5-42.2	1-37.0
Penalties	5-30	4-48
Fumbles-Lost	1-1	4-2
Time of Poss.	27:10	32:50

INDIVIDUAL STATISTICS

RUSHING: Ind. - Gore 13-45; Herron 2-8; Hasselbeck 2-1; Tipton 1-0.

> Pit. - D. Williams 26-134; Roethlisberger 1-13; Toussaint 4-12; L. Jones 1-(-1).

PASSING: Ind. - Hasselbeck 26-16-2, 169, 1 TD; Whitehurst 8-4-0, 51

Pit. – Roethlisberger 39-24-0, 364, 4 TDs.

RECEIVING: Ind. - Fleener 4-20; Gore 3-49, 1 TD; Hilton 3-36; Herron 3-16; Johnson 2-44; Whalen 2-9;

Moncrief 1-33; Tipton 1-7; Allen 1-6.

Pit. - Brown 8-118, 1 TD; D. Williams 5-31; Bryant 4-114, 1 TD; Wheaton 3-50, 1 TD; James 3-30;

Heyward-Bey 1-21.







CINCINNATI – The Steelers' defense had three interceptions to help secure a 33-20 victory against the Bengals at Paul Brown Stadium.

Pittsburgh scored on its opening drive of the game as RB DeAngelo Williams scored on a one-yard run to give the Steelers a 7-0 lead. Cincinnati drove to the Pittsburgh four-yard line on its opening drive, but QB Andy Dalton was picked off by DE Stephon Tuitt. Dalton would leave the game due to a right thumb injury.

On the Steelers' ensuing drive, **K Chris Boswell** made a 42-yard field goal to give the Steelers a 10-0 lead. Boswell connected from 47-yards out midway through the second quarter to give Pittsburgh a 13-0 advantage.

QB A.J. McCarron connected with WR A.J. Green for a 66-yard touchdown to cut the lead to 13-7, but it would be the closest Cincinnati would get for the remainder of the game.Boswell made a 45-yard field goal late in the second quarter, and the Steelers led 16-7 at halftime.

On the Bengals' opening drive of the second half, **CB William Gay** picked off McCarron and returned the interception 23 yards for a touchdown to give Pittsburgh a 23-7 lead. K Mike Nugent's 27-yard field goal early in the third quarter cut the lead to 23-10. Boswell added a 31-yard field goal early in the fourth quarter to extend the Steelers' lead to 26-7.

Nugent made a 27-yard field goal early in the fourth quarter to cut the lead to 26-13. S Robert Golden's interception of McCarron set up Williams' second rushing touchdown of the game to give the Steelers a 33-13 advantage. Cincinnati got a late touchdown when McCarron threw a five-yard pass to HB Rex Burkhead.

GAM	E SU	MMARY							
		1	2	3	4	F			
STEELE	RS (8-	5) 7	9	7	10	33			
Bengals	s (10-3	3) 0	7	3	10	20			
TEAM	Q	TIME	PLAY					DRIVE	SCORE
PIT	1	9:23	D. William	s 1 yd. run	(Boswell I	kick)		11-80; 5:37	7-0
PIT	2	12:33	Boswell 4	2 yd. FG				13-66; 7:27	10-0
PIT	2	7:00	Boswell 4	7 yd. FG				8-27; 3:46	13-0
CIN	2	6:23	Green 66	yd. pass fr	om McCarr	on (Nugent	kick)	2-80; 0:37	13-7
PIT	2	0:22	Boswell 4	5 yd. FG				6-27; 0:42	16-7
PIT	3	14:10	Gay 23 y	d. intercept	ion return	(Boswell kid	k)	-;-	23-7
CIN	3	10:10	Nugent 4	6 yd. FG				9-40; 4:00	23-10
PIT	4	14:56	Boswell 3	1 yd. FG				12-64; 7:04	26-10
CIN	4	10:06	Nugent 2	7 yd. FG				10-71; 4:50	26-13
PIT	4	3:49	D. William	s 1 yd. run				4-16; 1:25	33-13
CIN	4	1:03	Burkhead	l 5 yd. pass	from McC	arron (Nuge	nt kick)	10-80; 2:46	33-20

TEAM STATISTICS	S	
	Steelers	Bengals
1st Downs	22	22
3rd Downs	8-14 (57%)	3-8 (38%)
4th Downs	0-0 (0%)	0-0 (0%)
Total Net Yards	354	385
Plays-Avg.	69-5.1	56-6.9
Rushing Yards	84	64
Rush AttAvg.	28-3.0	16-4.0
Passing Yards	270	321
AttCompInt.	39-30-1	37-25-3
Sacks By	3-18	2-12
Punts-Avg.	2-49.0	2-48.0
Penalties	5-82	4-27
Fumbles-Lost	0-0	0-0
Time of Poss.	35:47	24:13

INDIVIDUAL STATISTICS

RUSHING: Pit. – D. Williams 23-76, 2 TDs; Roethlisberger 1-6; Miller 1-2; Bryant 1-1; Jones 2-[-1]. Cin. – Bernard 6-40; Hill 7-16; McCarron 3-8.

PASSING: Pit. - Roethlisberger 39-30-1, 282.

Cin. - McCarron 32-22-2, 280, 2 TDs; Dalton 5-3-1, 59.

RECEIVING: Pit. – Miller 10-66; Brown 7-87; Bryant 7-49; Wheaton 4-65; D. Williams 2-15.

Cin. – Green 6-132, 1 TD; Jones 6-61; Bernard 3-27; Eifert 2-42; Kroft 2-31; Sanu 2-24; Hill 2-8; Hewitt 1-9; Burkhead 1-5.



🎎 PITTSBURGH 34 🛭 🗱 DENVER 27



DECEMBER 20, 2015 HEINZ FIELD (67,234)



PITTSBURGH - The Steelers overcame a 17-point deficit to beat the Broncos 34-27 in front of a record-setting crowd in the regular-season finale at Heinz Field. The 17-point comeback marked the largest comeback since October 5, 1997, when the Steelers trailed the Baltimore Ravens by 21 points and came back to win 42-34.

Pittsburgh's defense came up with a turnover on the Broncos' first drive, as S Will Allen forced a fumble that was recovered by S Mike Mitchell. Two plays later, RB DeAngelo Williams scored on a two-yard run to give Pittsburgh the early 7-0 lead. But it would be all Broncos for the remainder of the half.

QB Brock Osweiler threw three touchdowns and rushed for another as he led the team to 27 first-half points. Osweiler connected with WR Demaryius Thomas for an 18-yard touchdown to tie the game 7-7. Osweiler then threw a 61-yard touchdown to WR Emmanuel Sanders to make it 14-7. Osweiler scored on a seven yard run to make it 20-7.

K Chris Boswell made a 24-yard field goal midway through the second quarter to cut the lead to 20-10, but Osweiler threw a six-yard touchdown on Denver's ensuing drive to give the team a 27-10 lead. Boswell's 41-yard field goal late in the second quarter made it 27-13 at halftime.

The Steelers' defense shut down the Broncos in the second half, and QB Ben Roethlisberger threw three second-half touchdowns, two to WR Antonio Brown and one to WR Markus Wheaton to give Pittsburgh the 34-27 victory.

		1	2	3	4	F			
Bronco	s (10-	4) 14	13	0	0	27			
STEELE	RS (9-	.5) 7	6	7	14	34			
TEAM	Q	TIME	PLAY					DRIVE	SCORE
PIT	1	10:16	D. William	s 2 yd. run	(Boswell k	ick)		2-21; 0:53	7-0
DEN	1	4:41	Thomas 1	.8 yd. pass	from Oswe	iler (McMan	us kick)	12-85; 5:35	7-7
DEN	1	3:08	Sanders 6	31 yd. pass	from Oswe	iler (McMan	us kick)	1-61; 0:08	7-14
DEN	2	11:30	Osweiler i	7 yd. run (k	lick failed)			10-50; 4:52	7-20
PIT	2	7:33	Boswell 2	4 yd. FG				12-73; 3:57	10-20
DEN	2	1:56	Thomas 6	yd. pass f	om Osweil	er (McManu	s kick)	10-80; 5:37	10-27
PIT	2	0:04	Boswell 4	1 yd. FG				10-51; 1:52	13-27
PIT	3	7:16	Brown 9 u	ıd. pass fro	m Roethlis	berger (Bos	well kick)	7-58; 3:17	20-27
PIT	4	12:34	Wheaton	9 yd. pass	from Roeth	lisberger (B	oswell kick)	5-60; 2:17	27-27
PIT	4	3:24	Brown 23	ud, pass fr	om Roethli	sberger (Bo	swell kick)	3-37; 0:56	34-27

TEAM STATISTIC	s	
	Broncos	Steelers
1st Downs	20	28
3rd Downs	9-17 (53%)	7-15 (47%)
4th Downs	0-2 (0%)	0-0 (0%)
Total Net Yards	385	377
Plays-Avg.	71-5.4	75-5.0
Rushing Yards	104	23
Rush AttAvg.	25-4.2	17-1.4
Passing Yards	281	354
AttCompInt.	44-21-1	55-40-2
Sacks By	3-26	2-15
Punts-Avg.	6-43.0	6-38.7
Penalties	12-127	9-63
Fumbles-Lost	3-1	0-0
Time of Poss.	28:44	31:16

INDIVIDUAL STATISTICS

RUSHING: Den. - Hillman 14-48; Sanders 1-24; Osweiler 5-19, 1 TD; Anderson 4-14; Siemian 1-(-1).

Pit. - D. Williams 14-26; Roethlisberger 3-(-3). PASSING: Den. - Osweiler 44-21-1, 296, 3 TDs.

Pit. - Roethlisberger 55-40-2, 380, 3 TDs.

RECEIVING: Den. - Sanders 10-181, 1 TD; Thomas 5-61, 2 TDs; Norwood 2-29; Daniels 2-14; Anderson 1-6; Davis 1-5.

Pit. - Brown 16-189, 2 TDs; Bryant 10-87; Wheaton 6-62, 1 TD; D. Williams 5-30; Miller 3-12.





BALTIMORE 20





BALTIMORE - The Ravens stopped the Steelers on a fourth-down attempt late in the fourth quarter to seal the 20-17 victory at M&T Bank Stadium.

Baltimore scored on its first drive of the game as QB Ryan Mallett threw an eight-yard touchdown to WR Chris Matthews. Pittsburgh cut into the lead early in the second quarter on K Chris Boswell's 34-yard field goal.

Ravens' K Justin Tucker made two second guarter field goals, one from 37 yards and one from 50 yards, to give Baltimore a 13-3 lead at halftime.

RB DeAngelo Williams scored on a one-yard run early in the fourth quarter to cut the lead to 13-10. Early in the fourth quarter, RB Javorius Allen extended the Ravens' lead to 20-10 on his three-yard touchdown run.

Midway through the fourth quarter, Williams scored his second touchdown of the game on a two-yard run. The Steelers' defense forced the Ravens to punt on their next possession.

Pittsburgh took over at its own 20-yard line. On fourthand-15, QB Ben Roethlisberger's pass to WR Markus Wheaton fell incomplete, securing victory for the Ravens.

GAN	E SUI	MMARY							
		1	2	3	4	F			
STEELE	RS (9-6	6) 0	3	7	7	17			
Ravens	(5-10)	7	6	0	7	20			
TEAM	Q	TIME	PLAY					DRIVE	SCOR
BAL	1	3:53	Matthews	8 yd. pass	from Malle	tt (Tucke	r kick)	15-75; 7:07	0-7
PIT	2	14:48	Boswell 3	4 yd. FG				10-64; 4:05	3-
BAL	2	10:01	Tucker 37	yd. FG				11-61; 4:47	3-1
BAL	2	1:17	Tucker 50	yd. FG				7-24; 3:21	3-1
PIT	3	11:18	D. William	s 1 yd. run	(Boswell k	ick)		6-79; 3:01	10-1
BAL	4	10:35	Allen 3 yd	l. run (Tucke	er kick)			5-58; 2:20	10-2
PIT	4	6:33	D. William	s 2 yd. run	(Boswell k	ick)		8-80; 4:02	17-20

TEAM STATISTICS		
	Steelers	Ravens
1st Downs	21	22
3rd Downs	2-8 (25%)	9-18 (50%)
4th Downs	0-2 (0%)	0-0 (0%)
Total Net Yards	308	386
Plays-Avg.	57-5.3	73-5.3
Rushing Yards	110	121
Rush AttAvg.	20-5.5	31-3.9
Passing Yards	198	265
AttCompInt.	34-22-2	41-28-0
Sacks By	1-9	3-22
Punts-Avg.	3-43.7	6-39.0
Penalties	3-25	12-121
Fumbles-Lost	2-1	0-0
Time of Poss.	25:40	34:20

INDIVIDUAL STATISTICS

RUSHING: Pit. - D. Williams 17-100, 2 TDs; Toussaint 2-6; Bryant 1-4. Bal. - Allen 17-77, 1 TD; West 14-44.

PASSING: Pit. - Roethlisberger 43-24-2, 220. Bal. - Mallett 41-28-0, 274, 1 TD.

RECEIVING: Pit. - Brown 7-61; D. Williams 6-53; Miller 5-49; Wheaton 3-41; Heyward-Bey 1-10; Bryant 1-6; James 1-3. Roethlisberger 1-(-3). Bal. - Aiken 8-66; Juszczyk 5-55; Allen 5-35;

Butler 3-38; Matthews 3-19, 1 TD; Givens 2-45; M. Williams 2-16.

GAME 16



🅰 PITTSBURGH 28



💰 CLEVELAND 12



CLEVELAND - The Steelers beat the Browns, 28-12, at FirstEnergy Stadium to secure the team's 10th postseason berth since 2000.

The Steelers scored first as QB Ben Roethlisberger threw a two-yard touchdown pass to TE Heath Miller to give Pittsburgh a 7-0 lead. Browns' K Travis Coons connected on two field goals (29 and 38 yards) to cut Pittsburgh's lead to 7-6.

On Pittsburgh's next possession, Roethlisberger threw a 17-yard touchdown pass to WR Antonio Brown to extend the Steelers' lead to 14-6. Brown totaled 187 receiving yards on 13 receptions in the game.

Coons made a 33-yard field goal with no time left on the clock, and Pittsburgh led 14-9 at halftime.

K Chris Boswell made a 39-yard field goal early in the third quarter to give Pittsburgh a 17-9 advantage. Coons connected from 29 yards out to get the Browns within five points, 17-12.

Pittsburgh's defense though would shut out the Browns for the remainder of the game. Roethlisberger hit WR Markus Wheaton for an eight-yard touchdown, and Boswell connected from 21 yards out to give the Steelers the 28-12 victory. Roethlisberger finished the game with 349 passing yards and three touchdowns.

The Steelers recorded a season-high seven sacks in the game and forced four turnovers.

GAN	IE SU	MMARY							
		1	2	3	4	F			
STEELE	RS (10)-6) 7	7	3	11	28			
Browns	(3-13) 3	6	0	3	12			
TEAM	Q	TIME	PLAY					DRIVE	SCORE
PIT	1	7:06	Miller 2 y	d. pass fror	n Roethlisb	erger (B	oswell kick)	8-70; 4:18	7-0
CLE	1	1:11	Coons 29	yd. FG		_		6-13; 2:10	7-3
CLE	2	1:56	Coons 39	yd. FG				11-31; 5:18	7-6
PIT	2	0:58	Brown 17	yd. pass fi	om Roethli	isberger	(Boswell kick)	6-80; 0:58	14-6
CLE	2	0:00	Coons 33	yd. FG				9-65; 0:58	14-9
PIT	3	9:39	Boswell 3	9 yd. FG				7-74; 2:33	17-9
CLE	4	14:53	Coons 29	yd. FG				17-62; 9:46	17-12
PIT	4	10:43	Wheaton	8 yd. pass	from Roeth	lisberge	r (Pass to Toussaint)	1-8; 0:06	25-12
PIT	4	7:40	Boswell 2	1 yd. FG				6-25; 2:57	28-12

TEAM STATISTICS	;	
•	Steelers	Browns
1st Downs	16	22
3rd Downs	2-8 (25%)	4-16 (25%)
4th Downs	0-0 (0%)	1-4 (25%)
Total Net Yards	379	263
Plays-Avg.	55-6.9	76-3.5
Rushing Yards	30	86
Rush AttAvg.	19-1.6	23-3.7
Passing Yards	349	177
AttCompInt.	36-24-2	46-24-2
Sacks By	7-63	0-0
Punts-Avg.	3-52.0	3-47.7
Penalties	9-45	8-47
Fumbles-Lost	1-1	3-2
Time of Poss.	26:03	33:57

INDIVIDUAL STATISTICS

RUSHING: Pit. - Toussaint 12-24; D. Williams 5-8;

Roethlisberger 2-(-2).

Cle. - Crowell 15-53, Davis 3-22; Johnson, Jr. 4-11; Benjamin 1-0.

PASSING: Pit. - Roethlisberger 36-24-2, 349, 3 TDs.

Johnson, Jr. 4-34; Pryor 1-42.

Cle. - Davis 46-24-2, 240

RECEIVING: Pit. - Brown 13-187, 1 TD; Wheaton 3-57, 1 TD; Miller 3-18, 1 TD; Heyward-Bey 2-74; D. Williams 2-13;

Bryant 1-0. Cle. - Barnidge 8-66; Jennings 6-45; Benjamin 5-53;







AFC WILD CARD GAME, JANUARY 9, 2016 PAUL BROWN STADIUM (63,257)



CINCINNATI - K Chris Boswell connected on a gamewinning 35-yard field goal with 14 seconds remaining in the game to beat the Bengals, 18-16, in the AFC Wild Card Game at Paul Brown Stadium.

Pittsburgh led 15-0 after three quarters, thanks to three Boswell field goals and a 10-yard touchdown pass from QB Ben Roethlisberger to WR Martavis Bryant.

The Steelers defense also forced three turnovers (one interception and two fumbles) in the first three quarters to help give Pittsburgh the 15-point advantage.

On the final play of the third quarter, Roethlisberger injured his shoulder, and he was taken to the locker room to be evaluated. On Cincinnati's ensuing possession, RB Jeremy Hill scored on a one-yard run to cut the lead to 15-7.

After a Steelers' punt, the Bengals marched into Steelers' territory where K Mike Nugent made a 36-yard field goal to cut Pittsburgh's lead to 15-10.

Shortly after the two-minute warning, Cincinnati took a 16-15 lead when QB AJ McCarron threw a 25-yard touchdown pass to WR A.J. Green. On Pittsburgh's ensuing drive, QB Landry Jones, filling in for Roethlisberger, was picked off by LB Vontaze Burfict.

LB Ryan Shazier though would force a fumble on Hill, which was recovered by CB Ross Cockrell, giving the Steelers one more chance. Roethlisberger came back into the game and led the team on a nine-play, 74-yard drive that was capped off by Boswell's game-winning 35-yarder.

GAN	IE SU	MMARY							
		1	2	3	4	F			
STEELE	RS (1:	1-6) 0	6	9	3	18			
Bengal	s (12-	5) 0	0	0	16	16			
TEAM	Q	TIME	PLAY					DRIVE	SCORE
PIT	2	2:27	Boswell 3	19 yd. FG				6-20; 2:30	3-0
PIT	2	0:33	Boswell 3	0 yd. FG				9-63; 1:16	6-0
PIT	3	10:09	Boswell 3	4 yd. FG				5-47; 2:04	9-0
PIT	3	5:02	Bryant 10	yd. pass f	rom Roethl	isberger	(Pass failed)	6-82; 3:29	15-0
CIN	4	13:57	Hill 1 yd.	run (Nugen	t kick)			3-46; 0:50	15-7
CIN	4	5:12	Nugent 3	6 yd. FG				13-70; 5:59	15-10
CIN	4	1:50	Green 25	yd. pass fr	om McCarr	on (Run	failed)	7-45; 1:38	15-16
CIN	4	0:14	Boswell 3	5 yd. FG				9-74; 1:09	18-16

TEAM STATISTICS		
	Steelers	Bengals
1st Downs	21	19
3rd Downs	2-13 (15%)	5-15 (33%)
4th Downs	1-1 (100%)	1-1 (100%)
Total Net Yards	369	279
Plays-Avg.	69-5.3	68-4.1
Rushing Yards	167	91
Rush AttAvg.	29-5.8	24-3.8
Passing Yards	202	188
AttCompInt.	36-20-1	41-23-1
Sacks By	3-24	4-38
Punts-Avg.	7-41.9	6-42.5
Penalties	10-142	8-79
Fumbles-Lost	2-1	5-3
Time of Poss.	30:37	29:23

INDIVIDUAL STATISTICS

RUSHING: Pit. - Todman 11-65; Toussaint 17-58; Bryant 1-44. Cin. - Hill 12-50, 1 TD; Bernard 6-28; McCarron 5-9; Burkhead 1-4.

PASSING: Pit. - Roethlisberger 31-18-0, 229, 1 TD; Jones 5-2-1, 11. Cin. - McCarron 41-23-1, 212, 1 TD.

RECEIVING: Pit. - Brown 7-119; Bryant 5-29, 1 TD; Toussaint 4-60; Wheaton 2-23; Miller 2-9. Cin. - Green 5-71. 1 TD: Eifert 5-58: Jones 4-32:

Hill 3-27; Sanu 3-17; Bernard 2-2; Burkhead 1-5.



Maria Denver 23



PITTSBURGH 16 DIVISIONAL



AFC DIVISIONAL PLAYOFF, JANUARY 17, 2016 SPORTS AUTHORITY FIELD AT MILE HIGH (79,956)



DENVER - The Broncos beat the Steelers 23-16 in the 2015 AFC Divisional Playoff at Sports Authority Field at Mile High.

Denver K Brandon McManus connected on two first quarter field goals to give the Broncos an early 6-0 lead. Pittsburgh took a 7-6 lead late in the first quarter on RB Fitzgerald Toussaint's one-yard touchdown run.

K Chris Boswell made a 43-yard field goal early in the second quarter to extend the Steelers' lead to 10-6.

McManus' 51-yard field goal as time expired in the first half cut Pittsburgh's lead to 10-9 at the break.

Teams exchanged field goals in the third quarter, and the Steelers led 13-12 heading into the final period. Pittsburgh traveled to Denver's 34-yard line early in the fourth quarter, but CB Bradley Roby forced a fumble on Toussaint that was recovered by DE DeMarcus Ware.

QB Peyton Manning then led Denver on a 13-play drive that was capped off by RB C.J. Anderson's one-yard run. After a successful two-point conversion, Denver led 20-13.

The Broncos held the Steelers on fourth down. McManus made a 45-yard field goal to extend Denver's lead to 23-13. Boswell made a 47-yard field goal with 19 seconds remaining in the game to cut the lead to 23-16 but Pittsburgh's onside kick attempt was recovered by Denver, ending the game.

GAN	IE SU	IMMARY					
		1	2	3	4	F	
TEELE	RS (1	1-7) 7	3	3	3	16	
Bronco	s (13-	4) 6	3	3	11	23	
EAM	Q	TIME	PLAY				DRIVE
DEN	1	11:21	McManus	28 yd. FG			5-20; 1:57
DEN	1	3:40	McManus	41 yd. FG			4-8; 1:26
PIT	1	1:22	Toussaint	1 yd. run (Boswell kid	:k)	5-80; 2:18
PIT	2	10:19	Boswell 4	3 yd. FG			7-60; 3:53
DEN	2	0:00	McManus	51 yd. FG			11-62; 3:14
PIT	3	9:32	Boswell 2	8 yd. FG			8-69; 2:19
DEN	3	2:45	McManus	41 yd. FG			7-30; 3:08
DEN	4	3:00	Anderson	1 yd. run (Pass to Tho	mas)	13-65; 6:52
DEN	4	0:53	McManus	45 yd. FG			4-3; 0:56
PIT	4	0:19	Boswell 4	7 yd. FG			4-51: 0:34

TEAM STATISTICS		
	Steelers	Broncos
1st Downs	16	19
3rd Downs	2-12 (17%)	3-15 (20%)
4th Downs	0-2 (0%)	0-1 (0%)
Total Net Yards	396	324
Plays-Avg.	59-6.7	71-4.6
Rushing Yards	85	109
Rush AttAvg.	19-4.5	33-3.3
Passing Yards	311	215
AttCompInt.	37-24-0	37-21-0
Sacks By	1-7	3-28
Punts-Avg.	6-39.7	6-47.0
Penalties	5-38	4-49
Fumbles-Lost	2-1	1-0
Time of Poss.	28:27	31:33

INDIVIDUAL STATISTICS

RUSHING: Pit. - Bryant 2-40; Toussaint 12-39, 1 TD; Todman 5-6. Den. - Anderson 15-72, 1 TD; Hillman 16-38; Manning 2-(-1).

PASSING: Pit. - Roethlisberger 37-24-0, 339. Den. - Manning 37-21-0, 222.

RECEIVING: Pit. - Bryant 9-154; Wheaton 5-30; Toussaint 3-2; Heyward-Bey 2-64; Coates 2-61; James 1-22; Miller 1-5: Spaeth 1-1.

Den. - Sanders 5-85; Thomas 4-40; Fowler 2-35; Latimer 2-18; Green 2-14; Anderson 2-11; Daniels 2-10; Norwood 1-10; Caldwell 1-(-1).

Mitchell Mitchell Mitchell Mitchell Heyward-Bey (WR) Mitchell Mitchell Mitchell Mitchell Mitchell Mitchell Mitchell Mitchell Mitchell Wheaton [WR] Williams (WR) Wheaton [WR] Wheaton (WR) Bryant (WR) Bryant (WR) Spaeth (TE) Spaeth (TE) Johnson Johnson Johnson Johnson W.Allen W.Allen W. Allen W. Allen W. Allen W. Allen W. Allen W. Allen Golden Golden Golden W. Allen Bryant (WR) Williams Williams Williams Williams Williams Williams Bell Bell Blake Roethlisberger Soethlisberger Jones Jones /ick ķ Gay Gay Gay Gay Gay Gay Gay Gay Gay Say Heyward-Bey (WR) Heyward-Bey Heyward-Bey Spaeth (TE) Spaeth (TE) Bryant (WR) Spaeth (TE) Spaeth (TE) James (TE) James (TE) Harrison Wheaton Wheaton Wheaton Wheaton lones Wheaton lones lones Jones lones lones lones lones lones lones lones Bryant Spaeth Miller immons Timmons Timmons **Fimmons** immons limmons limmons limmons limmons limmons limmons limmons immons immons Gilbert Gilbert Gilbert Gilbert Gilbert Silbert Gilbert Gilbert Gilbert Gilbert Gilbert Spence Spence Spence Spence Shazier Shazier Shazier Shazier Shazier Shazier Shazier Shazier **JeCastro** DeCastro **DeCastro** DeCastro DeCastro DeCastro **DeCastro DeCastro** DeCastro **JeCastro JeCastro** DeCastro **DeCastro DeCastro** Dupree Dupree Dupree Moats Vallace Wallace Vallace Wallace Wallace Wallace Wallace Wallace Wallace Wallace Wallace Cockrell (CB) **Thomas** <u>Lit</u> Lit <u>Lit</u> <u>Lit</u> <u>luit</u> Lit ī, Foster Cockrell (CB) Cockrell (CB) Cockrell (CB) Cockrell (CB) Cockrell (CB) Cockrell (CB) McLendon McLendon McLendon McLendon McLendon McLendon McLendon Villanueva Villanueva Villanueva Villanueva Villanueva Villanueva /illanueva /illanueva Villanueva Villanueva Beachum 3eachum 3eachum 3eachum 3eachum 3eachum Heyward leyward Brown Brown 3rown Brown At Kansas City (10/25) At New England [9/10] SAN FRANCISCO (9/20) At Kansas City (10/25) At New England [9/10] SAN FRANCISCO [9/20] At San Diego [10/12] INDIANAPOLIS (12/6) At Cincinnati [12/13] At Baltimore [12/27] At San Diego [10/12] CLEVELAND (11/15) INDIANAPOLIS (12/6) At Cincinnati (12/13) At Baltimore [12/27] CLEVELAND (11/15) At St. Louis [9/27] BALTIMORE [10/1] CINCINNATI (11/1) At Seattle [11/29] At St. Louis (9/27) At Seattle [11/29] ARIZONA (10/18) At Cleveland [1/3] BALTIMORE (10/1) CINCINNATI (11/1) ARIZONA (10/18) At Cleveland [1/3] **OAKLAND** (11/8) DENVER (12/20) **OAKLAND** (11/8) DENVER (12/20) -ISN-1-10 Opponent Opponent

2015 REGULAR-SEASON OFFENSE AND DEFENSE STARTING LINEUPS

2015 TOP REGULAR-SEASON INDIVIDUAL PERFORMANCES

	OPPONENT				STEELERS	
	OFFUNENT				JILLERJ	
			RUSHING			
vs BAL (10/1)	Justin Forsett	27	Rushes	27	DeAngelo Williams	vs 0AK (11/8
vs BAL (10/1)	Justin Forsett	150	Yards	170	DeAngelo Williams	vs 0AK (11/8)
vs OAK (11/8)	Latavius Murray	44	Long	55	DeAngelo Williams	vs CIN (11/1)
vs BAL (10/1)	Michael Campanaro	1	TDs	3	DeAngelo Williams	vs SF (9/20)
at KC (10/25)	Charcandrick West	1				
at SEA (11/29)	Thomas Rawls	1				
vs DEN (12/20)	Brock Osweiler	1				
at BAL (12/27)	Javorius Allen	1				
			RECEIVING			
at NE (0/10)	Julian Edelman	11		17	Antonio Brown	VO DAV (11/0)
at NE [9/10]	A.J. Green		Receptions	17	AIROINO BIOWN	vs 0AK (11/8)
vs CIN (11/1) vs AZ (10/18)	John Brown	11 196	Voxdo	284	Antonio Brown	VO DAV (11/0)
at SEA (11/29)	Doug Baldwin	80	Yards	88	Antonio Brown	vs 0AK (11/8)
			Long		Martavis Bryant	vs AZ (10/18)
at NE (9/10)	Rob Gronkowski	3	TDs	2	Martavis Bryant Antonio Brown	vs AZ (10/18)
at SEA (11/29)	Doug Baldwin	3				vs CLE (11/15
				2	Antonio Brown	vs IND (12/6)
				2	Antonio Brown	vs DEN (12/2
			PASSING			
at CD [40/42]	Philip Piyers	40		FF	Dan Daathliaharras	at CEA (4.1/20
at SD (10/12)	Philip Rivers	48	Attempts	55	Ben Roethlisberger	at SEA (11/29
a+ CD (4 D /4 D)	Dhilin Diver-	25	Committee	55	Ben Roethlisberger	vs DEN (12/2
at SD (10/12)	Philip Rivers	35	Completions	40	Ben Roethlisberger	vs DEN (12/2
vs AZ (10/18)	Carson Palmer	421	Yards	456	Ben Roethlisberger	at SEA [11/29
at SEA (11/29)	Russell Wilson	80	Long	88	Landry Jones	vs AZ (10/18)
at SEA (11/29)	Russell Wilson	5	TDs	4	Ben Roethlisberger	vs IND (12/6)
vs AZ (10/18)	Carson Palmer	2	INTs	3	Ben Roethlisberger	vs SF (9/20)
vs CIN (11/1)	Andy Dalton	2				
vs IND (12/6)	Matt Hasselbeck	2				
at CIN [12/13]	AJ McCarron	2				
at CLE [1/3]	Austin Davis	2				
			PUNT RETURNS			
at STL (9/27)	Tavon Austin	3	Returns	5	Antonio Brown	at SD (10/12)
vs CIN (11/1)	Adam Jones	33	Yards	74	Antonio Brown	vs IND (12/6)
at KC (10/25)	De'Anthony Thomas	25	Long	71	Antonio Brown	vs IND (12/6)
	-	0	TDs	1	Antonio Brown	vs IND [12/6]
			KICKOFF RETURNS			
vs AZ (10/18)	David Johnson	6	Returns	4	Dri Archer	vs AZ (10/18)
				4	Dri Archer	at KC (10/25)
				4	Jacoby Jones	vs 0AK (11/8)
				4	Jacoby Jones	at SEA (11/29
at SEA [11/29]	Tyler Lockett	148	Yards	118	Jacoby Jones	at SEA (11/29
vs IND (12/6)	Quan Bray	60	Long	38	Dri Archer	at KC (10/25)
(,	* -	0	TDs	0		()
		-		_		
			PUNTS			
vs OAK (11/8)	Marquette King	7	Punts	8	Jordan Berry	at SD [10/12]
vs OAK (11/8)	Marquette King	277	Yards	322	Jordan Berry	at SD (10/12)
at KC (10/25)	Dustin Colquitt	54.7	Avg.	49.0	Jordan Berry	at STL (9/27)
(,			6.	49.0	Jordan Berry	at CIN (12/13
at KC (10/25)	Dustin Colquitt	54.0	Net	49.0	Jordan Berry	at CIN (12/13
at NE [9/10]	Ryan Allen	67	Long	79	Jordan Berry	vs AZ (10/18)
vs CIN (11/1)	Kyan Allen Kevin Huber	3	In 20	6		
		3	111 20	ь	Jordan Berry	at SD (10/12)
vs OAK (11/8)	Marquette King					
vs CLE (11/15)	Andy Lee	3				
at SEA (11/29)	Jon Ryan	3	Tarrel 1		Index Dame	47 (40 (40)
at BAL (12/27)	Sam Koch	2	Touchbacks	1	Jordan Berry	vs AZ (10/18)
				1	Jordan Berry	at CLE (1/3)
at TEN (11/17)	Avery Williamson	2				
			THIEDOCOTTONS			
CIN (4 · · · ·)	D : N :		INTERCEPTIONS		47.0	. () = (
vs CIN (11/1)	Reggie Nelson	2	Interceptions	1	17 times, last time by	at CLE (1/3)
					William Gay and James Harrison	
at SEA (11/29)	Jeremy Lane	54	Long Return	70	Antwon Blake	at SD (10/12)
		0	TDs	1	Antwon Blake	at SD (10/12)
				1	William Gay	at CIN (12/13
					-	
			TACKLES			
vs BAL (10/1)	Daryl Smith	13	Total	15	Ryan Shazier	vs SF (9/20)
vs OAK (11/8)	DJ Hayden	13				
vs OAK (11/8)	DJ Hayden	11	Solo	11	Ryan Shazier	vs SF (9/20)
vs IND (12/6)	D'Qwell Jackson	11				
at CIN (12/13)	Vontaze Burfict	11				
at SEA (11/29)	Bobby Wagner	5	Assisted	8	Ryan Shazier	at BAL (12/27
at BAL (12/27)	Daryl Smith	5			J	
		2.0	Sacks	2.0	James Harrison	VC IND (12/C)
at STL (9/27)	Alec Ogletree		SACKS	3.0	James Harrison	vs IND (12/6)
vs BAL (10/1)	Za'Darius Smith	2.0				
	Tamba Hali	2.0				
at KC (10/25) vs DEN (12/20)	Malik Jackson	2.0				



The fifth-oldest franchise in the NFL, the Steelers were founded on July 8, 1933, by Arthur Joseph Rooney. Originally named the Pittsburgh Pirates, they were a member of the Eastern Division of the 10-team NFL. The other four current NFL teams in existence at that time were the Chicago (Arizona) Cardinals, Green Bay Packers, Chicago Bears and New York Giants.

One of the great pioneers of the sports world, Art Rooney passed away on August 25, 1988, following a stroke at the age of 87. "The Chief", as he was affectionately known, is enshrined in the Pro Football Hall of Fame and is remembered as one of Pittsburgh's great people.

Born on January 27, 1901, in Coultersville, Pa., Art Rooney was the oldest of Daniel and Margaret Rooney's nine children. He grew up in Old Allegheny, now known as Pittsburgh's North Side, and until his death he lived on the North Side, just a short distance from where Three Rivers Stadium stood.

Rooney attended St. Peter's Parochial School and Duquesne University Prep School. He studied collegiately at Indiana (Pa.) Normal, which is now Indiana University of Pennsylvania, as well as at Georgetown and Duquesne.

An exceptional all-around athlete, Rooney held middleweight and welterweight titles from the AAU Boxing Championships and was named to the U.S. Olympic Boxing Team in 1920, although he did not participate in the Olympic Games. He played minor league baseball from 1920-25 before a promising career was cut short by an arm injury. Rooney continued playing football for several semi-pro teams in the Pittsburgh area. He was married on June 11, 1931, to Kathleen McNulty, and the couple had five sons — Daniel, Art Jr., Tim, John and Pat. In 1964, Rooney was inducted into the Pro Football Hall of Fame for his contributions to the growth of the NFL and the Pittsburgh Steelers.

By the mid-1960s, Rooney had begun to turn over much of the operation of the Steelers to his oldest son, Dan. After having worked in every area of the organization since 1955, Daniel M. Rooney was named president of the Steelers in 1975. In 2000, Dan Rooney was inducted into the Pro Football Hall of Fame. He joined his his father Art to form only the second father-son tandem to be inducted into the Hall of Fame. The late New York Giants owners Wellington Mara and his father Tim were the first.

Dan Rooney spent 54 consecutive years with the organization before being named U.S. Ambassador to Ireland in 2009 by President Barack Obama. Rooney was required to move to Ireland in 2009 to fulfill his duties as ambassador.

As an NFL owner, Dan Rooney is widely recognized as one of the league's most influential executives and one of Pittsburgh's leading contributors to civic affairs. Among his community activities, Dan Rooney is a board member for The American Ireland Fund, The Pittsburgh History and Landmarks Foundation and The Heinz History Center.

Dan Rooney has been a member of several NFL committees over the past 30-plus years. He has served on the board of directors for the NFL Trust Fund, NFL Films and the Scheduling Committee. He was appointed chairman of the Expansion Committee in 1973, which considered new franchise locations and directed the addition of Seattle and Tampa Bay as expansion teams in 1976.

In 1976, Rooney was also named chairman of the Negotiating Committee, and in 1982 he contributed to the negotiations for the Collective Bargaining Agreement for the NFL and the Players' Association. He again played a key role in the labor agreement reached between NFL owners and players in 1993. Rooney was also largely responsible for developing the realignment plan and scheduling format that the NFL adopted prior to the 2002 season. In October 2002, he was named chairman of the NFL's Diversity in the Workplace Committee. Rooney is also Chairman of the Hall of Fame Committee. In February 1999, he was named the recipient of the Philadelphia Maxwell Football Club's Francis J. "Reds" Bagnell Award for outstanding contributions to the game of football.

Daniel M. Rooney was born on Pittsburgh's North Side on July 20, 1932. He is a 1950 graduate of North Catholic High School, where he played quarterback on the varsity football team. He went on to graduate from Duquesne University in 1955 with a bachelor of arts degree in accounting. Rooney and his wife Patricia live on the North Side. The Rooneys have nine children and 17 grandchildren.

Dan Rooney was named Steelers' Chairman Emeritus in July 2009 after he was named United States Ambassador to Ireland. Rooney served as United States Ambassador until late 2012. He returned to the Steelers and currently serves as chairman.

In 2003, Dan Rooney officially turned over the title of Steelers' team president to his oldest son, Arthur J. Rooney II, who had previously served as the team's vice presdent and general counsel. Art II also previously served as Chairman of the Board of Klett Rooney Lieber & Schorling (now Buchanon Ingersoll & Rooney), Attorneys at Law. A 1978 graduate of the University of Pittsburgh where he majored in political science, Art II received his law degree from Duquesne University School of Law in 1982. He currently serves as Chairman of the NFL's Stadium Committee, and serves on numerous NFL boards, including the Legislative Committee, the Management Council Executive Committee, the International Committee and the Digital Media Committee.

Mr. Rooney is also very active in the Pittsburgh community, devoting a substantial amount of his time to various organizations. He currently serves on the boards of the Pittsburgh Public Theater, St. Vincent College, Senator John Heinz Western PA History Center, the United Way of Allegheny County.



January 27 - Arthur J. Rooney Sr. is born in Coultersville, Pa. He would eventually be affectionately known as "The Chief."



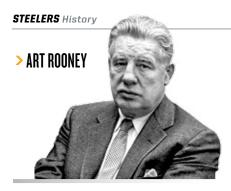
July 8 - The Pittsburgh Pirates are founded by The Chief.





1932


July 20 - Dan Rooney is born on Pittsburgh's North Side.



After founding the Pirates in 1933, Art Rooney watched his club struggle through its first seven seasons with just 22 wins and five different head coaches. While home games were played at Forbes Field, Rooney often took his team to such cities as Johnstown, Latrobe, Youngstown, New Orleans and Louisville in the 1930s due to competition with baseball and college football.

In 1938, Rooney signed Colorado All-America Byron "Whizzer" White to a \$15,800 contract, making White the first "big money" player in the NFL. White led the league in rushing that year and became one of the NFL's most illustrious alumni. He served 31 years as a Justice of the United States Supreme Court before retiring in 1993.

In 1940, Rooney changed the team name to the Pittsburgh Steelers, representing the heritage of Pittsburgh. The first winning record in the organization's history came in 1942 when head coach Walt Kiesling led the Steelers to a 7-4 finish with the league-leading rushing of rookie Bill Dudley. But the next year, Dudley joined the Armed Forces along with many other NFL players as the nation went to war. With rosters depleted, Rooney merged the Steelers with the Philadelphia Eagles in 1943 (Phil-Pitt "Steagles") and with the Chicago Cardinals (Card-Pitt) in 1944.



Rooney hired legendary Pitt coach Jock Sutherland in 1946, and Dudley returned from the war to earn NFL MVP honors, leading the league in rushing, interceptions and punt returns. Today, Dudley is a member of the Pro Football Hall of Fame.

Sutherland led the 1947 Steelers to an 8-4 record and a share of the Eastern division title, but they lost their first-ever postseason game 21-0 to Philadelphia. Sutherland died suddenly the following spring while on a scouting trip.

Succeeding Sutherland, John Michelosen was head coach for the 1948-51 seasons, compiling a 20-26-2 record. In 1952, Joe Bach returned for his second stint with the Steelers, having coached the team previously in 1935-36. The Steelers became the last team to abandon the single wing for the T-formation in 1952.

Bach resigned for health reasons following the 1954 season and was replaced by assistant coach Walt Kiesling, who had been the Steelers' head coach twice previously. Kiesling's three stints covered the 1939-40, 1941-44 and the 1954-56 campaigns.



1957
Lowell Perry becomes the NFL's first African-American assistant coach.



1938 Byron __

"Whizzer"
White was
paid an
unheard-of
\$15,800
to play one
season
for the
Steelers.



1940

The Pittsburgh Pirates are officially renamed the Pittsburgh Steelers.



November 22 – The Steelers defeat the Chicago Cards 19-3 to clinch their first winning season in team history.

1943

The Pittsburgh Steelers merge with the Philadelphia Eagles to form the "Steagles" as many rosters were depleted due to World War II.

1947

December 21 – The Steelers played their first postseason game, a 21-0 setback to the Philadelphia Eagles in the Eastern Division Playoffs.

1944

The Pittsburgh Steelers merge with the Chicago Cardinals (Card-Pitt) as many rosters were still depleted due to World War II.

1960s

Buddy Parker was named head coach in 1957 and over the next eight years he led the Steel-

ers to five non-losing seasons. Hall of Fame quarterback Bobby Layne led the team through three of those campaigns, leading the Steelers to a 9-5 mark and a playoff game versus Detroit in 1962, which the Steelers lost 17-10. Parker completed his tenure with a 51-48-6 record and ranks fourth among all-time Steelers coaches for career wins.

On October 25, 1964, the Steelers made team history when they retired jersey No. 70 in honor of former defensive tackle Ernie Stautner. Stautner, who was inducted into the Pro Football Hall of Fame in 1969, became the first Steelers player to have his jersey retired.

Brief head coaching stints by Mike Nixon in 1965 and Bill Austin from 1966-68 preceded the hiring of 37-yearold Chuck Noll on January 27, 1969. Noll began to rebuild the Steelers through the draft, starting with the defense when he selected defensive tackle Joe Greene with his first choice in 1969. Today, Greene is a member of the Pro Football Hall of Fame, and joined Stautner as the only two players to have their jerseus retired by the team. Greene's No. 75 was officially retired on November 2, 2014.

1964 October 25 - The Steelers retire Ernie Stautner's No. 70, becoming the first jersey number to be retired in team history.

1970s

A 1-13 record in 1969 gave the Steelers the first overall choice in the 1970 draft, with which

Noll addressed the offense by selecting quarterback Terry Bradshaw, another Hall of Famer, after the Steelers won the first selection by winning a coin toss with the Chicago Bears. Cornerback Mel Blount was added in the third round that year, followed by linebacker Jack Ham in 1971 and running back Franco Harris in 1972. In all, Noll drafted 10 players who are now enshrined in the Hall of Fame including three in his first 20 picks and four of his first 38.



Two significant changes took place in 1970. The Steelers moved from the NFL Century Division to the AFC Central with the merger of the American Football League and the NFL. The Steelers also moved into a new home as Three Rivers Stadium opened. Previously, the Steelers had played home games at Forbes Field from 1933-57 and at both Forbes Field and Pitt Stadium from 1958-63. From 1964-69, the Steelers played at Pitt Stadium until Three Rivers opened in 1970.

Gradual improvement in the early 1970s resulted in the team's first division title in 1972 with an 11-3 record. In the first plauoff game at Three Rivers, the Steelers defeated the Oakland Raiders 13-7 with Franco Harris' "Immaculate Reception" in the final minute. Despite a 21-17 loss the following week to the undefeated Miami Dolphins, the Steelers had reached a new plateau.

1970 August 28 -Pittsburgh defeats the New York Giants, 21-6. in the first preseason game

at Three Rivers Stadium.



1969

January 27 - Chuck Noll is named head coach of the Steelers.



1969

January 28 - "Mean" Joe Greene is selected by the Steelers in the first round of the NFL Draft.



The Pittsburgh

Steelers move from the NFL **Century Division** to the AFC Central with the merger of the American Football League and the NFL.

1970

September 20 - The Steelers fall to the Houston Oilers 19-7 in their first regularseason game at Three Rivers Stadium.



December 23 - The Steelers win their first playoff game in dramatic fashion with a 13-7 victory over the Oakland Raiders on Franco Harris' 'Immaculate Reception."

301



SUPER BOWL X, Steelers 21, Cowboys 17

It took 40 years for the Steelers to finally win their first division title, but over the next decade they achieved a level of success unprecedented in professional football.

In 1973, the Steelers won a wild card playoff berth with a 10-4 record. Oakland avenged their loss from the previous year, however, with a 33-14 defeat of the Steelers in the playoffs.

The Steelers won their first of six consecutive AFC Central titles in 1974 and marched past Buffalo (32-14) and Oakland [24-13] en route to their first Super Bowl appearance in Super Bowl IX. The fierce Pittsburgh defense led the way to a 16-6 victory over the Minnesota Vikings, and Art Rooney was presented the Vince Lombardi Trophy for the first time.

In 1975, the Steelers won 11 straight games to finish 12-2 and claimed their second consecutive division crown. After defeating Baltimore (28-10) and Oakland (16-10) in the playoffs, the Steelers became the third team in NFL history, joining Green Bay and Miami, to win back-to-back Super Bowls with a 21-17 defeat of the Dallas Cowboys in Super Bowl X.

1974

January 29, 1974 - The Steelers select future Hall of Famers Lynn Swann (first round), Jack Lambert (second), John Stallworth (fourth) and Mike Webster (fifth) in the NFL Draft. Many consider it the best draft in NFL history. Following the draft, the Steelers also signed free agent Donnie Shell, who went on to become one of the team's all-time best safeties.



1975

January 12 -

the Minnesota

Super Bowl IX in New Orleans'

Tulane Stadium.

Vikings 16-6 to capture the team's first Super Bowl victory in

Pittsburgh defeats





Jack Lambert





The 1976 Steelers struggled to a 1-4 start before reeling off nine straight victories, including five shutouts, to win the division with a 10-4 mark. They defeated Baltimore 40-14 in the playoffs, but lost to Oakland 24-7 after both starting running backs, Franco Harris and Rocky Bleier, were injured. The following year the Steelers dropped a 34-21 decision to Denver in the first round of the playoffs after posting a 9-5 regular-season record.

In 1978, the Steelers made history after a league-best 14-2 regular season and playoff wins versus Denver (33-10) and Houston (34-5). Their 35-31 Super Bowl XIII win versus Dallas made the Steelers the first team to win three Super Bowls.

Yet another standard was set the following year when the 1979 Steelers defeated the Los Angeles Rams 31-19 in Super Bowl XIV to make them the first team in history to win four Super Bowls and the only team to win back-to-back Super Bowls twice. The Super Bowl victory followed a 12-4 regular season and playoff wins versus Miami (34-14) and Houston (27-13). With six consecutive AFC Central crowns, eight straight years of playoff appearances and four Super Bowl championships, the Steelers were tagged the "Team of the Decade" for the 1970s.

The 1970's Steelers were tagged "Team of the Decade."









1979

January 21 – Pittsburgh defeats the Dallas Cowboys 35-31 in Super Bowl XIII in Miami, Fla., becoming the first team to win three Super Bowls.

1976

January 18 - The Steelers win their second consecutive league championship with a 21-17 victory over the Dallas Cowboys in Super Bowl X in Miami, Fla.



1980s

As the 1980s opened the Steelers stumbled, failing to make the playoffs in 1980 and 1981 with records of 9-7 and 8-8.

In 1982, the Steelers celebrated the team's 50th anniversary by qualifying for the playoffs with a 6-3 finish in a strike-interrupted season. During the season an anniversary banquet was held to commemorate the team's first 50 seasons and to honor the Steelers' alltime team as selected by fan voting. Thousands of fans were attracted to Pittsburgh for a week of activities and exhibits before the anniversary season was ended by San Diego's 31-28 win in the playoffs. This would be the last playoff game at Three Rivers Stadium until the 1992 season, a span of 10 years.

The 1983 Steelers won their eighth division title with a 10-6 record, but fell in the postseason, 38-10, to the Los Angeles Raiders. The following year the Steelers won their ninth division crown and the team advanced to the AFC Championship game with a 24-17 playoff win at Denver. A 45-28 loss to Miami in the AFC Championship game prevented the Steelers from a fifth Super Bowl appearance.

The Steelers' streak of 13 consecutive non-losing seasons came to an end in 1985 with a 7-9 finish, followed by a 6-10 record in 1986. Playoff hopes remained alive in 1987 until the Steelers lost their last two games to finish 8-7 during the strike-shortened season.

In 1988, the team suffered through its worst campaign in 19 years with a 5-11 record. The next season got off to a similar start with losses of 51-0 and 41-10 in the first two games as the offense failed to score in the first month of the season. But the young team fought back to finish 9-7 and earn a wild card playoff berth on the season's final weekend. An exciting 26-23 overtime playoff win in Houston was followed by a heartbreaking 24-23 divisional playoff loss at Denver in which the Steelers led until the final minutes.

1980

January 6 - The Steelers weather the Pittsburgh elements as they defeat the **Houston Oilers** at a rain-soaked Three Rivers Stadium to advance to Super Bowl XIV.



1980

January 20 - The Steelers win their fourth Super Bowl championship by defeating the Los Angeles Rams 31-19 in Super Bowl XIV in Pasadena, Calif. They would be named the "Team of the Decade" of the 1970s.

1990s


A 9-7 finish in 1990 left the Steelers in a threeway tie for the AFC Central lead, but they were

eliminated from playoff contention by a 2-4 division record. The 1991 team finished second in the division despite a 7-9 record, winning the last two games under Noll at home against the Cincinnati Bengals and Cleveland Browns.

On December 26, 1991, Noll announced his retirement from football after 39 consecutive seasons, the last 23 as the Steelers' head coach, which made him one of only four men to coach the same team for 23 consecutive years. He left as the fifth-winningest coach in NFL history with an overall record of 209-156-1, and as the only coach to win four Super Bowls, Noll was rewarded in 1993 with his election to the Pro Football Hall of Fame in his first year of eligibility.

A new era began in 1992 with the retirement of Noll and the arrival of 34-year-old Bill Cowher, the National Football League's youngest head coach at the time he assumed control. In the first season of the new era, the Steelers won the AFC Central division crown for the first time since 1984 with an 11-5 record. While the team enjoyed new-found success, Cowher was recognized by the Associated Press as the NFL's Coach of the Year and six Steelers were selected to the Pro Bowl, the most in more than a decade.

Under Cowher the Steelers became the first AFC team since the 1970 merger to claim its 10th division title. Their 11-5 record equaled the best in the conference and gave the Steelers home field advantage throughout the playoffs. However, in the first postseason game at Three Rivers Stadium in exactly 10 years, the Steelers were defeated by eventual AFC Champion Buffalo, 24-3.




1984

Tony Dungy is named defensive coordinator for the Steelers, becoming the NFL's first African-American coordinator.

1987

August 8 - "Mean" Joe Greene becomes the first player of the 1970s Steelers' teams to be inducted into the Pro Football Hall of Fame.



Steelers History

In 1992, 34-year-old Bill Cowher became the
National Football League's youngest head coach at
the time. In his first season, the Steelers won the AFC
Central division crown for the first time since 1984.

In 1993, the Steelers earned a wild card playoff berth, marking their first consecutive playoff appearances since the 1983-84 seasons. A 9-7 record was good for second place in the division, but the season ended in a 27-24 overtime loss at Kansas City in the AFC Wild Card game.

The 1994 Steelers won seven of their final eight regularseason games for their strongest finish since 1978. They captured their second division title in three years with an AFC-best 12-4 record. After a 29-9 victory over the Cleveland Browns in the first round of the playoffs, Pittsburgh hosted its first AFC Championship game since 1979. The game went down to the wire and the Steelers lost to the San Diego Chargers 17-13.



1995 AFC Championship, Steelers 20, Colts 16

At 38, Bill Cowher became the youngest head coach to lead his team to a Super Bowl appearance in 1995. Along the way, Cowher's team captured their third AFC Central division title in four years, made their fourth straight playoff appearance and won the Steelers' first AFC title since 1979. After a first-round bye, they defeated the Buffalo Bills (40-21) and the Indianapolis Colts (20-16), before losing to the Dallas Cowboys 27-17 in Super Bowl XXX in Tempe, Ariz.

In 1996, the Steelers finished 10-6 and earned their fifth consecutive trip to the playoffs. Cowher ended the season with 57 career victories, ranking him as the second winningest coach in team history, behind his predecessor Noll.

The Steelers captured their fourth consecutive AFC Central title in 1997 while posting an 11-5 record. They were one play away from earning their sixth Super Bowl appearance but lost to Denver 24-21 in the AFC Championship game.

In 1998, the Steelers finished a disappointing 7-9, losing their last five regular-season games and missing the playoffs for the first time under Cowher.

The Steelers suffered their second consecutive losing season in 1999, when their record fell to 6-10.





1988

August 25 – Art Rooney Sr. passes away at the age of 87 following a stroke.

1991

December 26 – Chuck Noll announces his retirement.



1992

January 21 – Bill Cowher is named head coach of the Pittsburgh Steelers.

1996

January 28 – The Steelers fall to the Dallas Cowboys 27-17 in Super Bowl XXX in Phoenix,

Pictured: Neil O'Donnell

2000s

After starting the 2000 season with a 0-3 record, the Steelers rebounded to finish the year at 9-7 and barely missed the playoffs.

However, 2000 will be remembered most for being the final season for the Steelers at Three Rivers Stadium. The Steelers were 4-4 during their final season at Three Rivers Stadium, including victories in four of their final six home games. The Steelers won their final game at Three Rivers 24-3 against the Washington Redskins on Dec. 16.

The Steelers finished 31 seasons at Three Rivers Stadium (1970-2000) with a 182-72 home record, including the postseason. The Steelers recorded their largest regularseason home attendance figures (440,428) since 1998 in the final season, including a season-high 58,183 fans during the final game in stadium history.


The Steelers began a new era in team history in 2001 with the opening of their new stadium, Heinz Field. The Steelers posted an AFC-best 13-3 regular-season record, including a 7-1 mark at home, and advanced to the AFC Championship Game.

The inaugural game at Heinz Field was originally scheduled to be a nationally televised Sunday Night game on Sept. 16. However, the September 11 terrorist attacks on America forced the NFL to postpone all games that weekend — which were eventually rescheduled for the end of the season. As a result, the Steelers opened Heinz Field on Sunday, Oct. 7 with a 16-7 win against the Cincinnati Bengals.

The Steelers defeated the defending Super Bowl Champion Baltimore Ravens 27-10 in the AFC Divisional Playoffs, in the first-ever postseason game played at Heinz Field. However, they suffered a disappointing 24-17 loss at home in the AFC Championship Game to the eventual Super Bowl-champion New England Patriots.

After an 0-2 start in 2002, the Steelers rallied to make the playoffs for the second consecutive season. However, the team's Super Bowl hopes ended when they lost, 34-31, in overtime to the Tennessee Titans on the road.

The Steelers began the 2003 season with a 34-15 victory against AFC North rival Baltimore Ravens. However, the team never regained that magic and finished the year with a 6-10 record and missed the playoffs for the first time in three seasons.



The Steelers set a team record in 2004 by becoming the first AFC team to win 15 games (15-1) in the regular season. They ultimately advanced to the AFC Championship Game where they lost to the New England Patriots, 41-27. Nine Steelers were selected to play in the AFC-NFC Pro Bowl, the team's most since the 1979 season.

Pittsburgh found itself sitting at 7-5 after 12 games in 2005, but rallied to win its final four regular-season games to earn the AFC's sixth seed in the playoffs. The Steelers then won an unprecedented three straight road playoff games to gain a berth in Super Bowl XL in Detroit versus the Seattle Seahawks.



Art Roonev II was named President of the Pittsburgh Steelers in



July 29 - Dan Rooney is inducted into the Pro Football Hall of Fame.

2000 December 16 -

The Steelers defeat the Washington Redskins 24-3 in the final game at Three Rivers Stadium.



2001

Heinz Field.

August 25 - Pittsburgh defeats the Detroit Lions 20-7 in its first preseason game at

2003

October 26 - The Steelers host the St. Louis Rams at Heinz Field, marking the 1,000th game in team history.



MIKE TOMLIN was hired on January 22, 2007.

The Steelers captured their fifth Super Bowl title with a 21-10 victory over the Seahawks as wide receiver Hines Ward was named MVP, finishing with five receptions for 123 yards. Ward also hauled in a game-clinching 43-yard TD pass from Antwaan Randle El on a gadget play midway through the fourth quarter.

The 2006 season saw the Bill Cowher era come to an end with the Steelers finishing the season winning six of their final eight games to post an 8-8 record on the year.

On January 5, 2006, Bill Cowher resigned as Steelers head coach with a 161-99-1 overall record, second-best in team history.



February 5 - The Pittsburgh Steelers win their fifth Super Bowl title with a 21-10 victory over the Seattle Seahawks in Super Bowl XL in Detroit.



The Steelers hired 34-year old Mike Tomlin as the team's head coach on January, 22, 2007, becoming the NFL's youngest head coach at the time.

Tomlin became the second first-year coach in team history to make the playoffs in 2007. The Steelers finished with a 10-6 overall record and won the AFC North division title.

Tomlin became the first coach in franchise history to win a division title in each of his first two seasons when the Steelers captured their second consecutive AFC North division title with a 12-4 record in 2008. They went on to defeat the San Diego Chargers and Baltimore Ravens to gain a berth in Super Bowl XLIII in Tampa, Fla,. versus the Arizona Cardinals.

The Steelers became the first NFL franchise to capture six Super Bowl titles when they defeated the Cardinals 27-23. With the victory, Tomlin became the youngest coach to win a Super Bowl in NFL history (36 years, 323 days). Wide receiver Santonio Holmes was named MVP after hauling in the game-winning six-yard touchdown pass from Ben Roethlisberger with 35 seconds remaining in regulation.

The Steelers added to their legacy, making it all the way to Super Bowl XLV after a 12-4 record during the 2010 season. The Steelers could not overcome an early 18-point deficit and fell to the Green Bay Packers 31-25. Despite the loss, the Steelers still hold the NFL record for most Super Bowl victories with six.

The team donned a CHN commemorative patch in honor of the late Chuck Noll during the 2014 season. The team also retired Joe Greene's No. 75, all during its year of celebrating the team's 40th anniversary of its first championship with a uniform patch in 2014.





Steelers History

James Harrison's 100-yard interception return for a touchdown is the longest interception return in Super Bowl history and helped the Steelers earn their sixth title.

2007

January 5 -**Bill Cowher** steps down as head coach of the Pittsburgh Steelers.

January 22 -Mike Tomlin is named head coach of the Pittsburgh Steelers.

2009

February 1 – The Steelers establish an NFL record by winning their sixth Super Bowl title with a 27-23 victory over the Arizona Cardinals in Super Bowl XLIII in Tampa, Fla.

2011

January 23 - The Steelers host the N.Y. Jets in the AFC Championship Game in front of a Heinz Fieldrecord crowd of 66,662.

2011

February 6 – The Steelers fell short in their quest for their seventh Super Bowl, losing 31-25 to the Green Bay Packers in Super Bowl

2012

The Steelers celebrated their 80th season in the NFL.





2014

The Steelers celebrated the 40th Anniversary of the team's first champioship.









JANUARY 12, 1975 TULANE STADIUM (80,997)



NEW ORLEANS - The Steelers made their first appearance in the Super Bowl and captured their first NFL Championship with a 16-6 victory over Minnesota.

The veteran Vikings, meanwhile, had been to the Super Bowl twice before. The Vikings had a savvy leader in QB Fran Tarkenton. The Steelers had a strong defense but their quarterback, Terry Bradshaw, was unproven.

The first half was dominated by defense. Pittsburgh concentrated on the middle of the Minnesota offensive line. One defensive tackle, Ernie Holmes, played over Vikings' Mick Tingelhoff, while the other tackle, Joe Greene, lined up at an angle pointed directly at Tingelhoff. Holmes sometimes took on the Vikings' center directly, allowing Greene to knife through and pursue Tarkenton. At other times, Greene would smash into Tingelhoff while Holmes looped behind him.

The only score in the first half was a safety registered by the Steelers. Fran Tarkenton fumbled a handoff to Dave Osborn, scrambled to recover the ball in the end zone, and was downed by Pittsburgh's Dwight White.

Leading 2-0, Pittsburgh kicked to Minnesota to open the second half and the Vikings' Bill Brown fumbled and Mary Kellum recovered for Pittsburgh at the Minnesota 30. The Steelers took four plays to go the distance, with Franco Harris taking the ball in from the nine-yard line.

Harris was named game MVP. He ran for 158 yards on 34 tries, while Rocky Bleier added 65 yards on 17 carries. Minnesota, meanwhile, managed only 17 yards rushing.

Denied on the ground, the Vikings weren't much better in the air. Tarkenton, under constant pressure from Greene, Holmes, White and L.C. Greenwood, completed only 11-of-26 attempts for 102 yards—an average of fewer than four yards per pass.

Despite their dominance, Pittsburgh's 9-0 lead was far from safe, and it narrowed to 9-6 in the final quarter when Matt Blair blocked Bobby Walden's punt, and Terry Brown recovered it in the end zone.

After that touchdown, Pittsburgh put the game on ice with a drive that began on its 34. The big play of the drive was a 30-yard toss from Bradshaw to Larry Brown, who later scored the final touchdown.

Soon after the ensuing kickoff, Pittsburgh's Mike Wagner intercepted a Tarkenton pass, and the Steelers held possession until the game was nearly over.

GAM	E SU	MMARY						
		1	2	3	4	F		
STEELERS		0	2	7	7	16		
Vikings		0	0	0	6	6		
TEAM	Q	TIME	PLAY				DRIVE	SCORE
PIT	2	7:51	Safety (W	hite downe	d Tarkento	n in end zone)	-;-	2-0
PIT	3	13:25	Harris 9 y	d. run (Ger	ela kick)		4-30; 1:24	9-0
MIN	4	10:33	Brown red	overed blo	cked punt	(Kick failed)	-;-	9-6
PIT	4	3:31	Brown 4 ų	ıd. pass froi	m Bradsha	w (Gerela kick	11-66; 6:47	16-6

TEAM STATISTICS	S	
_	Steelers	Vikings
First Downs	17 (11-5-1)	9 (2-5-2)
Third Downs	7-18 (39%)	5-12 (42%)
Fourth Downs	0-0 (0%)	0-0 (0%)
Total Net Yards	333	119
Plays-Avg.	73-4.6	47-2.5
Rushing Yards	249	17
AttAvg.	57-4.4	21-0.8
Passing Yards	84	102
Sacked by	2-12	0-0
PassAttComp.	14-9-0	26-11-3
Punts-Avg.	7-34.7	6-37.2
Penalties	8-122	4-18
Fumbles-Lost	4-2	3-2
Time of Poss.	30:36	29:24

INDIVIDUAL STATISTICS

RUSHING: Pit. - Harris 34-158, 1 TD; Bleier 17-65; Bradshaw 5-33; Swann 1-(-7).

Min. - Foreman 12-18; Tarkenton 1-0; Osborn 8-(-1).

PASSING: Pit. - Bradshaw 14-9-0. 96. 1 TD. Min. - Tarkenton 26-11-3, 102.

RECEIVING: Pit. - Brown 3-49, 1 TD; Stallworth 3-24; Bleier 2-11; Lewis 1-12.

Min. - Foreman 5-50; Voigt 2-31; Osborn 2-7; Gilliam 1-16; Reed 1-(-2).





SUPER PITTSBURGH 21



DALLAS 17



MIAMI - What were, at the time, the two most popular teams in the NFL met in Super Bowl X, and the contrast between their styles was as great as the hue of their jerseys.

The glitzy, white-clad Dallas Cowboys—"America's Team"—combined a high-tech offense and a state-of-the-art Flex Defense to put on a dazzling show each Sunday. They were easy to like, and for once, they even had something of an underdog aura, having reached the Super Bowl as a Wild Card team. The black-clad Pittsburgh Steelers, out to defend their Super Bowl victory of the year before, lived by a Steel-hard defense occasionally spelled by a grind-it-out running attack that would have been at home in the NFL of the 1930s.

The Cowboys struck first when Roger Staubach zeroed in on Drew Pearson for a 29-yard touchdown pass.

Before the end of the first quarter, Pittsburgh evened the score on a seven-yard pass from Terry Bradshaw to Randy Grossman. Setting up the score was a 32-yard pass to Lynn Swann, whose health was questionable because of a concussion he had suffered in the AFC Championship Game. Swann outleaped a Dallas defender, then magically kept both feet inside the sideline to make the catch.

Dallas reclaimed the lead at 10-7 only 15 seconds into the second quarter when Toni Fritsch booted a 36-yard field goal.

Later, Pittsburgh's Roy Gerela, playing at less than 100 percent because of a cracked rib he suffered making a tackle on the opening kickoff, shanked a field-goal try and Dallas went to the locker room with a 10-7 lead.

Defense continued to dominate in the scoreless third quarter. Pittsburgh sacked Staubach seven times during the game and forced him to scramble on numerous occasions. Moreover, they pressured him into an uncharacteristic three interceptions.

One of the interceptions set up another field-goal try by Gerela, but he pulled it left from 33 yards. Dallas' Cliff Harris mockingly patted him on the helmet, only to be unceremoniously dumped on his hip pads by irate Steeler Jack Lambert. The inspired Steelers dominated after that.

In the fourth quarter, Steelers' reserve Reggie Harrison blocked Mitch Hoopes's punt. The ball rolled through the end zone for a safety to cut the Cowboys' lead to 10-9. Gerela, who'd donned a corset to protect his ribs, regained his kicking touch with field goals of 36 and 18 yards to put the Steelers in front 15-10.

With 3:02 left in the game, Bradshaw lofted a long pass to game MVP Swann, who caught the ball at the five and took it over the goal line to complete a 64-yard lightning strike. Swann finished the day with 161 yards on four catches, a 40.3 average-per-catch. Gerela missed the extra point.

It took Staubach only 1:14 to get the touchdown back, completing a drive with a 34-yard bulls-eye to Percy Howard-the only pass Howard caught during his entire career.

Terry Hanratty replaced Bradshaw, still woozy from the hit suffered after his touchdown pass to Swann, but the Steelers were stalled on a fourth-and-nine at the Dallas 41 with almost a minute and a half to go. Coach Noll feared a blocked kick and called for a Rocky Bleier run that gained only two yards. Noll was gambling that his defense could stop the Cowboys.

Trailing only 21-17, Staubach had the ball back with more time than he usually needed to negotiate 61 yards. The Cowboys reached Pittsburgh's 38. With five seconds left, Staubach launched his final pass into the end zone. Pittsburgh's Mike Wagner batted the ball, which was intercepted by Glen Edwards and the Steelers had their second consecutive Super Bowl victory.

GAM	GAME SUMMARY												
		1	2	3	4	F							
Cowbou	Js	7	3	0	7	17							
STEELE	RS	7	0	0	14	21							
TEAM	Q	TIME	PLAY					DRIVE	SCORE				
DAL	1	10:24	D. Pearso	n 29 yd. pa	ass from St	aubach (Fritsch kick)	1-24; 0:08	0-7				
PIT	1	5:57	Grossmai	n 7 yd. pas	s from Brac	dshaw (G	erela kick)	8-67; 4:16	7-7				
DAL	2	14:45	Fritsch 36	S yd. FG				11-46; 6:01	7-10				
PIT	4	11:28	Safety (H	arrison blo	cks kick)			-;-	9-10				
PIT	4	8:41	Gerela 36	yd. FG				7-25; 2:36	12-10				
PIT	4	6:37	Gerela 18	yd. FG				4-6; 1:45	15-10				
PIT	4	3:06	Swann 64	4 yd. pass i	from Bradsl	haw (Kic	k failed)	3-70; 1:23	21-10				
DAL	4	1:48	Howard 3	4 yd. pass	from Stauk	oach (Frit	sch kick)	5-80; 1:06	21-17				

TEAM STATISTICS		
	Cowboys	Steelers
First Downs	14 (6-8-0)	13 (7-6-0)
Third Downs	4-15 (27%)	8-21 (38%)
Total Net Yards	270	339
Plays-Avg.	62-4.4	67-5.1
Rushing Yards	108	149
AttAvg.	31-3.5	46-3.2
Passing Yards	162	190
PassAttComp.	24-15-3	19-9-0
Punts-Avg.	7-35	4-39.8
Fumbles-Lost	4-0	4-0
Penalties-Yds.	2-20	0-0

INDIVIDUAL STATISTICS

RUSHING: Dal. - Newhouse 16-56: Staubach 5-22: Dennison 5-16: Pearson 5-14.

Pit. - Harris 27-82; Bleier 15-51; Bradshaw 4-16.

PASSING: Dal. - Staubach 24-15-3, 204, 2 TDs. Pit. - Bradshaw 19-9-0, 209, 2 TDs.

RECEIVING: Dal. - P. Pearson 5-53; Young 3-31, 1 TD; D. Pearson 2-59, 1 TD; Newhouse 2-12; Howard 1-34, 1 TD; Fugett 1-9: Dennison 1-6. Pit. - Swann 4-161, 1 TD; Stallworth 2-8; Harris 1-26;

Grossman 1-7, 1 TD; Brown 1-7.







DALLAS 31





MIAMI — This was more than just the first rematch in Super Bowl history: It re-staged what many still consider the most enjoyable and dramatic Super Bowl battle to that point. Opportunity—recognizing it and capitalizing on it-was the theme. Failure to embrace it would play a hand, too. It was the Steelers, though, who managed a 35-31 victory.

Dallas had its chances. The Cowboys took a 14-7 lead in the second quarter when linebacker Mike Hegman simply took the ball away from Steelers' QB Terry Bradshaw and ran 37 yards to score. But Bradshaw countered immediately with a 75-yard touchdown strike to John Stallworth.

In the third quarter, trailing 21-14, Dallas marched from its 42 to the Steelers' 10. On third-and-three, Cowboys' QB Roger Staubach saw TE Jackie Smith alone in the end zone. Smith slipped and fell reaching for Staubach's pass and Dallas settled for a 27-yard field goal.

Pittsburgh scored two touchdowns early in the fourth quarter-a 22-yard run by Franco Harris and an 18-yard pass from Bradshaw to Swann. Harris' score followed a pass-interference call against Dallas CB Benny Barnes, who was covering Swann. The mistake cost the Cowboys 33 yards. Dallas did score touchdowns with 2:27 and 22 seconds to play, on passes from Staubach to TE Billy Joe Dupree and Butch Johnson, but Pittsburgh held on to win, 35-31. The two teams set a Super Bowl record for points scored.

With the victory, the Steelers became the first team to win three Super Bowls.

		1	2	3	4	F			
STEELE	RS	7	14	0	14	35			
Cowboys		7	7	3	14	31			
TEAM	Q	TIME	PLAY					DRIVE	SCORE
PIT	1	9:47	Stallworth	n 28 yd. pa	ss from Bra	dshaw (Ge	rela kick)	7-35; 3:12	7-0
DAL	1	0:00	Hill 39 yd	. pass from	Staubach	(Septien ki	ck)	3-41; 1:00	7-7
DAL	2	12:08	Hegman 3	37 yd. fum	ole recover	y return (Se	ptian kick)	—;—	7-14
PIT	2	10:25	Stallworth	n 75 yd. pa	ss from Bra	dshaw (Ge	rela kick)	3-75; 1:43	14-14
PIT	2	0:26	Bleier 7 y	d. pass fro	m Bradshav	v (Gerela ki	ck)	5-56; 1:15	21-14
DAL	3	2:56	Septien 2	7 yd. FG				10-32; 4:52	21-17
PIT	4	7:10	Harris 22	yd. run (Ge	rela kick)			8-88; 4:58	28-17
PIT	4	6:51	Swann 18	yd. pass f	rom Bradsh	naw (Gerela	kick)	1-18; 0:07	35-17
DAL	4	2:23	DuPree 7	yd. pass fr	om Stauba	ch (Septien	kick)	8-89; 4:24	35-24
DAL	4	0:22	Johnson	4 ud. pass	from Staub	ach (Septie	n kick)	9-52: 2:05	35-31

TEAM STATISTICS	5	
	Steelers	Cowboys
First Downs	19 (2-15-2)	20 (6-13-1)
Third Downs	9-15 (60%)	9-16 (56%)
Total Net Yards	357	317
Plays-Avg.	58-6.2	67-4.7
Rushing Yards	66	141
AttAvg.	24-2.8	32-4.4
Passing Yards	291	176
PassAttComp.	30-17-1	30-17-1
Punts-Avg.	3-43.0	5-39.6
Fumbles-Lost	2-2	3-2
Penalties-Yds.	5-35	9-89

INDIVIDUAL STATISTICS

RUSHING: Pit. - Harris 20-68, 1 TD; Bleier 2-3; Bradshaw 2-[-5]. Dal. - Dorsett 15-96; Newhouse 8-3; Pearson 1-(-13); Staubach 4-37; Pearson 1-6; Laidlaw 3-12.

PASSING: Pit. - Bradshaw 30-17-1, 318, 4 TDs. Dal. - Staubach 30-17-1, 228, 3 TDs.

RECEIVING: Pit. - Swann 7-154, 1 TD; Stallworth 3-115, 2 TDs; Grossman 3-29; Harris 1-22; Bleier 1-7, 1 TD; Bell 2-21. Dal. - Dorsett 5-44; Pearson 4-73; Hill 2-49, 1 TD; Johnson 2-30, 1 TD; Dupree 2-17, 1 TD; P. Pearson 2-15.







(c) LOS ANGELES 19



PASADENA, Calif. — There was a moment of heroism and self-sacrifice when an old warrior, Los Angeles Rams' Jack Youngblood, announced his intention to play in his team's first Super Bowl despite a fractured leg.

There was a rush of "What if?" euphoria as the underdog Rams took a 19-17 lead into the fourth quarter.

And there was cold reality: Pittsburgh, a team with as much patience as talent, struck quickly and surely for two touchdowns in the fourth quarter and it was over. The 31-19 victory was the Steelers' fourth in the Super Bowl in only six seasons.

The signature image of Super Bowl XIV is of Steelers' John Stallworth at the Rams' 32, looking back over his head for a lofty Terry Bradshaw pass, catching it in stride just over the outstretched arms of Rams' Rod Perry, and continuing into the end zone for a 73-yard touchdown.

The Steelers had taken the lead and then surrendered it in the third quarter. Bradshaw hit Lynn Swann over the middle for a 47-yard score. The Rams came back with a 24-yard halfback pass from Lawrence McCutcheon to Ron Smith that made it 19-17 before Bradshaw-to-Stallworth put Pittsburgh ahead for good.

Los Angeles intercepted Bradshaw three times, but it was the Steelers' lone interception-by Jack Lambertthat punctuated the ending. With the score 24-19 and the Rams driving, Lambert intercepted a pass from QB Vince Ferragamo at the Pittsburgh 14.

For the second year in a row, Bradshaw was named the game's most valuable player after passing for 309 yards and two touchdowns.

7411		MMARY							
		1	2	3	4	F			
Rams		7	6	6	0	19			
STEELE	RS	3	7	7	14	31			
TEAM	Q	TIME	PLAY					DRIVE	SCORE
PIT	1	7:31	Bahr 41 y	Jd. FG				11-55; 5:05	3-0
LA	1	2:44	Bryant 1	yd. run (Co	rral kick)			8-59; 4:41	3-7
PIT	2	12:52	Harris 1 y	Jd. run (Bal	nr kick)			9-53; 4:40	10-7
LA	2	7:21	Corral 31	yd. FG				11-67; 5:23	10-10
LA	2	0:14	Corral 45	yd. FG				9-12; 2:51	10-13
PIT	3	12:12	Swann 47	yd. pass f	rom Bradsl	naw (Bahr I	ick)	5-61; 2:48	17-13
LA	3	10:15	Smith 24	yd. pass fr	om McCutc	heon (Kick	failed)	4-77; 1:49	17-19
PIT	4	12:04	Stallwortl	h 73 yd.pa:	ss from Bra	dshaw (Ba	r kick)	3-75; 0:55	24-19
PIT	4	1:49	Harris 1 u	d. run (Bal	nr kick)			7-70; 3:35	31-19

TEAM STATISTICS		
	Rams	Steelers
First Downs	16 (6-9-1)	19 (8-10-1)
Third Downs	6-16 (38%)	9-14 (64%)
Total Net Yards	301	393
Plays-Avg.	59-5.1	58-6.8
Rushing Yards	107	84
AttAvg.	29-3.7	37-2.3
Passing Yards	194	309
PassAttComp.	26-16-1	21-14-3
Punts-Avg.	5-44.0	2-42.5
Fumbles-Lost	0-0	0-0
Penalties-Yds.	2-26	6-65

INDIVIDUAL STATISTICS

RUSHING: L.A. - Tyler 17-60; Bryant 6-30, 1 TD; McCutcheon 5-10; Ferragamo 1-7.

> Pit. - Harris 20-46, 2 TDs; Bleier 10-25; Bradshaw 3-9; Thornton 4-4.

PASSING: L.A. - Ferragamo 25-15-1, 212; McCutcheon 1-1-0, 24.1 TD. Pit. - Bradshaw 21-14-3, 309, 2 TDs.

RECEIVING: L.A. - Waddy 3-75; Bryant 3-21; Tyler 3-20; Dennard 2-32; Nelson 2-20; Hill 1-28; Smith 1-24, 1 TD; McCutcheon 1-16.

Pit. - Swann 5-79, 1 TD; Stallworth 3-121, 1 TD; Harris 3-66; Cunningham 2-21; Thornton 1-22.





DALLAS 27



PITTSBURGH 17

JANUARY 28, 1996 SUN DEVIL STADIUM (76,347)



TEMPE, Ariz. — After producing 10 lopsided outcomes in its last 12 editions, the Super Bowl was due for some drama. Pittsburgh was up to the task and made a game of it, but the game turned on two interceptions by the game's Most Valuable Player, Dallas' Larry Brown as the Steelers fell to the Cowboys, 27-17.

The first of Brown's interceptions came midway through the third quarter. No Steelers receiver was within 10 yards when Brown accepted Neil O'Donnell's misfired pass at the Cowboys' 38 and returned it 44 yards to the Steelers' 18. Troy Aikman's pass to Michael Irvin took Dallas to the one, and Emmitt Smith scored to give the Cowboys a 20-7 lead.

The Steelers made it 20-10 with Norm Johnson's 46-yard field goal, and then recovered an onside kick. They reduced the gap to 20-17 when Bam Morris scored from the one with 6:36 to play. With 4:15 left, Pittsburgh had the ball again at its 32 after forcing Dallas to punt.

Two plays later, Brown intercepted O'Donnell at the Steelers' 39 and returned it to the six. Smith scored from the four yard-line two plays later, and the Cowboys had locked up their record-tying fifth Super Bowl. The Steelers never led, and Dallas scored on its first three possessions— a three-yard pass from Aikman to tight end Jay Novacek and two field goals by Chris Boniol-for a 13-0 lead. Shortly before halftime, the Steelers made it 13-7 when O'Donnell threw a six-yard touchdown pass to Yancey Thigpen.

The statistical irony of the day was that O'Donnell entered the game as the NFL's career leader in fewest interceptions per pass attempt. On the game's final play, he was intercepted for the third time.

GAME SUMMARY											
		1	2	3	4	F					
Cowbo	ys	10	3	7	7	27					
STEELE	RS	0	7	0	10	17					
TEAM	Q	TIME	PLAY					DRIVE	SCORE		
DAL	1	12:05	Boniol 42	yd. FG				7-47; 2:55	0-3		
DAL	1	5:03	Novacek	3 yd. pass	from Aikma	an (Bonio	kick)	8-75; 4:35	0-10		
DAL	2	6:03	Boniol 35	yd. FG				14-62; 8:44	0-13		
PIT	2	0:13	Thigpen 6	yd. pass f	rom O'Donr	nell		13-54; 3:39	7-13		
DAL	3	6:42	Smith 1 y	d. run (Bor	iol kick)			2-18; 0:36	7-20		
PIT	4	11:20	Johnson -	46 yd. FG				11-52; 4:13	10-20		
PIT	4	6:36	Morris 1 u	ıd. run (Joh	nson kick)			9-52; 4:44	17-20		
DAL	4	5:43	Smith 4 y	d. run (Bon	iol kick)			2-6; 0:18	17-27		

TEAM STATISTICS	S	
	Cowboys	Steelers
First Downs	15 (5-10-0)	25 (9-15-1)
Third Downs	2-10 (20%)	9-19 (47%)
Fourth Downs	1-1 (100%)	2-4 (50%)
Total Net Yards	254	310
Plays-Avg.	50-5.1	84-3.7
Rushing Yards	56	103
AttAvg.	25-2.2	31-3.3
Passing Yards	198	207
PassAttComp.	23-15-0	49-28-3
Sacks by	4-32	2-11
Punts-Avg.	5-38.2	4-44.8
Fumbles-Lost	0-0	2-0
Penalties-Yds.	5-25	2-15

INDIVIDUAL STATISTICS

RUSHING: Dal. - Smith 18-49, 2 TDs; Johnston 2-8; Williams 1-2;

Pit. - Morris 19-73, 1 TD; Pegram 6-15; Stewart 4-15; O'Donnell 1-0; Williams 1-0.

PASSING: Dal. - Aikman 23-15-0, 209, 1 TD. Pit. - 0'Donnell 49-28-3, 239, 1 TD.

RECEIVING: Dal. - Irvin 5-76; Novacek 5-50-1 TD; Williams 2-29; Sanders 1-47; Johnston 1-4; Smith 1-3.

Pit. - Hastings 10-98; Mills 8-78; Thigpen 3-19, 1 TD; Morris 3-18; Holliday 2-19; Williams 2-7.





PITTSBURGH 21





DETROIT, Mich. - Pittsburgh won its fifth Super Bowl title as it captured a 21-10 victory over the Seattle Seahawks at Ford Field. The Steelers' fifth title matched the most in NFL history (S.F. 49ers and Dallas Cowboys).

Backed by a predominantly Pittsburgh crowd, the Steelers were led by Super Bowl MVP Hines Ward, who finished with a game-high 123 receiving yards on five catches (24.6 avg.) with one touchdown.

Pittsburgh struggled offensively in the first quarter as it failed to gain a first down, but found itself down only 3-0 after Seattle's Josh Brown booted a 47-yard field goal with 22 seconds remaining in the opening period.

The Steelers' offense came to life briefly on their first drive of the second quarter, but it was stalled as Ben Roethlisberger was picked off by the Seahawks' Michael Boulware.

Pittsburgh's defense continued to buckle down and halt any Seattle chances of extending its lead throughout the second quarter.

The Steelers finally got on the board late in the half as Roethlisberger dove into the end zone for a one-yard touchdown run, giving Pittsburgh a 7-3 halftime lead. It was his second postseason rushing touchdown and the first-ever by a Steelers' quarterback in a Super Bowl.

Pittsburgh stretched its lead to 14-3 on the second play of the second half as Willie Parker darted 75 yards for a score. The 75-yard run was the longest in Super Bowl history, surpassing L.A. Raider Marcus Allen's 74-yard run against Washington in Super Bowl XVIII.

After a missed field goal by Brown on Seattle's first drive of the second half, the Steelers appeared on the verge of breaking the game open by driving to the Seahawks' seven-yard line on the ensuing drive. However, Roethlisberger threw an interception at the four-yard line to Kelly Herndon, which he returned 76 yards to the Pittsburgh 20. Three plays later Seattle scored on a 16-yard pass from Matt Hasselbeck to Jerramy Stevens to cut the lead to 14-10.

The Seahawks had an opportunity to take the lead early in the fourth quarter before Hasselbeck was picked off by Ike Taylor at the Steelers' five-yard line. Taylor finished with a team-best seven tackles.

Pittsburgh all but sealed the game on a gadget play. Antwaan Randle El took a reverse handoff and threw a 43-yard strike to Ward, pushing the Pittsburgh lead to 21-10 with 8:56 left in the game. Randle El's touchdown pass was the first by a wide receiver in Super Bowl history.

The Steelers' defense clamped down on the final two Seattle possessions to post the victory. Pittsburgh's defense racked up three sacks.

Roethlisberger became the youngest starting quarterback to win a Super Bowl and finished 9-of-21 for 123 yards. Parker finished with a team-high 93 yards on 10 carries, while Jerome Bettis added 43 yards on 14 rushes.

GAME SUMMARY									
		1	2	3	4	F			
Seahav	/ks	3	0	7	0	10			
STEELE	RS	0	7	7	7	21			
TEAM	Q	TIME	PLAY				DRIVE	SCORE	
SEA	1	0:22	Brown 47	yd. FG			7-22; 3:39	0-3	
PIT	2	1:55	Roethlisb	erger 1 yd.	run (Reed	kick)	11-59; 6:20	7-3	
PIT	3	14:38	Parker 75	yd. run (Re	ed kick)		2-75; 0:22	14-3	
SEA	3	6:45	Stevens 1	.6 yd. pass	from Hass	elbeck (Brown kick)	3-20; 0:53	14-10	
PIT	4	8:56	Ward 43 ų	Jd. pass fro	m Randle E	I (Reed kick)	4-56; 1:50	21-10	

TEAM STATISTICS		
	Seahawks	Steelers
First Downs	20 (5-15-0)	14 (6-8-0)
Third Downs	5-17 (29%)	8-15 (53%)
Fourth Downs	1-2 (50%)	0-0 (0%)
Total Net Yards	396	339
Plays-Avg.	77-5.1	56-6.1
Rushing Yards	137	181
Rush AttAvg.	25-5.5	33-5.5
Passing Yards	259	158
Sacks	1-8	3-14
AttCompInt.	49-26-1	22-10-2
Punts-Avg.	6-50.2	6-48.7
Penalties	7-70	3-20
Fumbles-Lost	0-0	0-0
Time of Poss.	33:02	26:58

INDIVIDUAL STATISTICS

RUSHING: Sea. - Alexander 20-95; Hasselbeck 3-35; Strong 2-7. Pit. - Parker 10-93, 1 TD; Bettis 14-43; Roethlisberger 7-25, 1 TD; Ward 1-18; Haynes 1-2.

PASSING: Sea. - Hasselbeck 49-26-1, 273, 1 TD. Pit. - Roethlisberger 21-9-2, 123; Randle El 1-1-0, 43, 1 TD.

RECEIVING: Sea. - Engram 6-70; Jurevicius 5-93; Jackson 5-50; Stevens 3-25, 1 TD; Strong 2-15; Hannam 2-12; Alexan-der 2-2; Morris 1-6. Pit. - Ward 5-123, 1 TD; Randle El 3-22; Wilson 1-20; Parker 1-1.





🌊 PITTSBURGH 27



ARIZONA 23



TAMPA, Fla. — Trailing by three points with only 2:30 left in the fourth quarter, Ben Roethlisberger led the Steelers on an eight-play, 78-yard scoring drive, punctuated by a six-yard touchdown pass to Santonio Holmes to clinch their NFL-record sixth Lombardi Trophy with a 27-23 victory over the Arizona Cardinals in Super Bowl XLIII.

Pittsburgh, which led most of the evening, struck first after Arizona deferred the opening kick. Jeff Reed booted an 18-yard field goal on the opening drive to make it 3-0.

Gary Russell increased that lead to 10-0 when he plunged in from one-yard out early in the second quarter. Arizona answered that score as Kurt Warner hit Ben Patrick in the back of the end zone on a one-yard scoring strike to cut the Pittsburgh lead to 10-7.

Arizona appeared as if they were going to take their first lead late in the first half, but James Harrison intercepted Warner at the goal-line, raced 100 yards and dove into the end zone with two Cardinals on his back for the longest interception return in Super Bowl history, and a 17-7 advantage at the half.

A 21-yard field goal by Reed in the third quarter upped the lead to 20-7.

Arizona got back onto the scoreboard midway through the fourth quarter as Warner tossed another one-yard score, this time to Larry Fitzgerald, cutting the Steelers' lead to 20-14. A costly holding penalty in the end zone against Steelers' Justin Hartwig gave the Cardinals a safety, further decreasing the Steelers' advantage to 20-16.

On the second play following the ensuing free kick, Warner found Fitzgerald on a 64-yard scoring strike through the middle of the Steelers' defense to give Arizona its first lead of the night, 23-20.

The Steelers were backed up to their own 12-yard line on the next drive, but Roethlisberger promptly completed four-of-six passes, three to Holmes, including a 40-yarder that moved the ball to the Arizona six. On second-and-goal, Roethlisberger threaded a perfect pass through three defenders and Holmes kept his toes in bounds for a six-yard touchdown reception and a 27-23 Steelers' lead with 35 seconds left.

Arizona had one more chance, but LaMarr Woodley sacked Warner, forcing a fumble to essentially end the game.

Holmes was named the game's MVP after catching nine passes for 131 yards (14.6 avg.) with one touchdown. Roethlisberger finished 21-of-30 for 256 yards with one touchdown and one interception.

Defensively, Woodley recorded both Steelers' sacks, giving him two sacks in each of his four postseason games, an NFL record.

GAME SUMMARY										
		1	2	3	4	F				
STEELE	RS	3	14	3	7	27				
Cardina	als	0	7	0	16	23				
TEAM	Q	TIME	PLAY						DRIVE	SCORE
PIT	1	9:45	Reed 18 (Jd. FG					9-71; 5:15	3-0
PIT	2	14:01	Russell 1 yd. run (Reed kick)						11-69; 7:12	10-0
ARI	2	8:34	Patrick 1	Patrick 1 yd. pass from Warner (Rackers kick)					9-83; 5:27	10-7
PIT	2	0:00	Harrison :	100 yd. int	erception re	eturn (Reed	kick)		-;-	17-7
PIT	3	2:11	Reed 21 u	Jd. FG					16-79; 8:39	20-7
ARI	4	7:33	Fitzgerald	l 1 yd. pass	from Warn	er (Racker	kick)		8-87; 3:57	20-14
ARI	4	2:58	Safety (H	artwig hold	ling in endz		-;-	20-16		
ARI	4	2:37	Fitzgerald	Fitzgerald 64 yd. pass from Warner (Rackers kick)						20-23
PIT	4	0:35	Holmes 6	yd. pass fi	om Roethli	isberger (R	ed kick)		8-78; 2:02	27-23
									2-64; 0:21 8-78; 2:02	

TEAM STATISTICS		
	Steelers	Cardinals
First Downs	20 (4-12-4)	23 (2-20-1)
Third Downs	4-10 (40%)	3-8 (38%)
Fourth Downs	0-0 (0%)	0-0 (0%)
Total Net Yards	292	407
Plays-Avg.	58-5.0	57-7.1
Rushing Yards	58	33
Rush AttAvg.	26-2.2	12-2.8
Passing Yards	234	374
Sacks	2-3	2-22
AttCompInt.	30-21-1	43-31-1
Punts-Avg.	3-46.3	5-36.0
Penalties	7-56	11-106
Fumbles-Lost	0-0	2-1
Time of Poss.	33:01	26:59

INDIVIDUAL STATISTICS

RUSHING: Pit. – Parker 19-53; Moore 1-6; Roethlisberger 4-2; Russell 2-{-3}, 1 TD.

Ari. – James 9-33; Warner 1-0; Hightower 1-0; Arrington 1-0.

PASSING: Pit. – Roethlisberger 30-21-1, 256, 1 TD. Ari. – Warner 43-31-1, 377, 3 TDs.

RECEIVING: Pit. – Holmes 9-131, 1 TD; Miller 5-57; Ward 2-43; Washington 1-11; Davis 1-6; Spaeth 1-6; Moore 1-4; Parker 1-[-2].

> Ari. – Boldin 8-84; Fitzgerald 7-127, 2 TDs; Breaston 6-71; James 4-28; Arrington 2-35; Hightower 2-13; Urban 1-18; Patrick 1-1, 1 TD.





🥋 GREEN BAY 31



PITTSBURGH 25



ARLINGTON, Texas — The Steelers could not overcome an early 18-point deficit and fell short in their quest for their seventh Super Bowl victory, losing to the Green Bay Packers 31-25 in Super Bowl XLV.

The Packers struck first when Aaron Rodgers found Jordy Nelson for a 29-yard touchdown pass late in the first quarter to give Green Bay a 7-0 lead. Only 24 seconds later, Steelers' QB Ben Roethlisberger was picked off by Nick Collins, who returned it 37 yards for a touchdown to give the Packers a 14-0 lead at the end of the first quarter.

The Steelers scored early in the second quarter when Shaun Suisham connected from 33 yards to cut the Packers' lead to 14-3. On the Steelers' next possession, Roethlisberger was picked off again, and on the Packers' ensuing drive, Rodgers found Greg Jennings for a 21-yard touchdown to put Green Bay ahead 21-3.

The Steelers would cut the lead to 21-10 when Hines Ward caught an eight-yard touchdown pass from Roethlisberger late in the first half. Ward finished the game with seven catches for 78 yards and one touchdown.

Pittsburgh cut the lead to 21-17 in the third quarter when Rashard Mendenhall scored from eight yards out. Mendenhall finished with a game-high 63 yards rushing and one touchdown.

The Steelers' defense forced the Packers to punt on every third-quarter possession, and the offense looked to take the lead. However, on the first play of the fourth quarter, Mendenhall fumbled and Green Bay recovered. The Packers marched down the field and Rodgers found Jennings again, this time for an eight-yard score, increasing their lead to 28-17. Rodgers finished the game with 304 yards passing with three touchdowns and no interceptions.

With 7:34 left in the fourth quarter, Roethlisberger found Mike Wallace for a 25-yard touchdown pass, and with a two-point conversion, the Steelers were only down 28-25.

On the Packers' next drive, Mason Crosby connected from 23 yards out to give Green Bay a six-point lead. The Steelers still had time, taking over with two minutes left in the game, but they failed to convert a fourth-and-five from their own 33-yard line, allowing Green Bay to win their fourth Super Bowl.

		1	2	3	4	F		
STEELE	RS	0	10	7	8	25		
Packers	8	14	7	0	10	31		
TEAM	Q	TIME	PLAY				DRIVE	SCORE
GB	1	3:44	Nelson 29	gd. pass	from Rodge	9-80; 4:33	0-7	
GB	1	3:20	Collins 37	yd. interc	eption retu	-;-	0-14	
PIT	2	11:08	Suisham	33 yd. FG		13-49; 7:12	3-14	
GB	2	2:24	Jennings	21 yd. pas	s from Rod	gers (Crosby kick)	4-53; 2:04	3-21
PIT	2	0:39	Ward 8 yo	l. pass fror	n Roethlisb	erger (Suisham kick)	7-77; 1:45	10-21
PIT	3	10:19	Mendenh	all 8 yd. ru	n (Suisham	kick)	5-50; 2:20	17-21
GB	4	11:57	Jennings	8 yd. pass	from Rodg	ers (Crosby kick)	8-55; 2:53	17-28
PIT	4	7:34	Wallace 2	5 yd. pass	from Roeth	7-66; 4:23	25-28	
GB	4	2:07	Crosby 23	3 yd. FG			10-70; 5:27	25-31

TEAM STATISTICS		
	Steelers	Packers
First Downs	15 (4-11-0)	19 (8-11-0)
Third Downs	6-13 (46%)	7-13 (54%)
Fourth Downs	0-0 (0%)	0-1 (0%)
Total Net Yards	338	387
Plays-Avg.	55-6.1	64-6.0
Rushing Yards	50	126
Rush AttAvg.	13-3.8	23-5.5
Passing Yards	288	261
AttCompInt.	39-24-0	40-25-2
Sacks By	1-2	3-16
Punts-Avg.	6-40.5	3-51.0
Penalties	7-67	6-55
Fumbles-Lost	1-0	1-1
Time of Poss.	26:35	33:25

INDIVIDUAL STATISTICS

RUSHING: Pit. - Mendenhall 14-63, 1 TD; Roethlisberger 4-31; Redman 2-19; Moore 3-13.

G.B. - Starks 11-52; Rodgers 2-(-1).

PASSING: Pit. - Roethlisberger 40-25-2, 263, 2 TDs.

G.B. - Rodgers 39-24-0, 304, 3 TDs. RECEIVING: Pit. - Wallace 9-89, 1 TD; Ward 7-78, 1 TD;

Randle El 2-50; Sanders 2-17; Miller 2-12; Spaeth 1-9; Mendenhall 1-7; Brown 1-1. G.B. - Nelson 9-140, 1 TD; Jones 5-50; Jennings

4-64, 2 TDs; Driver 2-28; Jackson 1-14; Quarless 1-5; Hall 1-2; Crabtree 1-1.

STEELERS in the Hall of Fame



ARTHUR J. ROONEY SR.

Founder, President, Chairman of the Board (1933-88) ELECTED: 1964

Born on January 27, 1901, in Coulterville, Pa., Art Rooneu was one of the most influential personalities in the sport of football. Mr. Rooney, who was affectionately referred to as "The Chief". founded the Steelers organization on July 8, 1933, with a \$2,500 purchase. Mr. Rooney helped orchestrate the NFL-AFL merger and kept the Steelers franchise afloat during the depression, World War II, many losing seasons and financial problems. Mr. Rooney won his first of four Super Bowl championships in 1974.



DANIEL M. ROONEY

President and Chairman (1955-Present) ELECTED: 2000

Born on July 20, 1932, in Pittsburgh's North Side, Daniel M. Rooney is one of NFL's most influential owners. Mr. Rooney contributed to the labor negotiations between the League and Players Association in 1982 and 1993 and is largely responsible for the NFL's current realignment and scheduling format. Mr. Rooney, who is entering his 55th season with the organization, was named the Steelers' president in 1975, a title he held until passing it to his oldest son Art Rooney II in 2003.



BERT BELL

Co-owner (1940-45) ELECTED: 1963

Bert Bell was an owner of the Philadelphia Eagles (1933-'40) and co-owner of the Pittsburgh Steelers (1940-'45). Bell was named the NFL commissioner (1946-'59) and helped set up the league's television and anti-gambling policies. He also oversaw the merger of the NFL and All-American Football League in 1949. Bell died on October 11, 1959, while watching a football game between his two former teams: Pittsburgh and Philadelphia.



JOHN 'BLOOD' MCNALLY

Player (1934, 1937-39), Coach (1937-39) ELECTED: 1963

John "Blood" McNally played 14 seasons in the NFL with five different teams, including two stints with the Pittsburgh Pirates. He served as both a player and coach from 1937-39 for the Pirates and was considered possibly the best receiver in the NFL during his playing days.



BILL DUDLEY

Halfback (1942, 1945-46) ELECTED: 1966

Bill Dudleu, nicknamed "Bullet Bill", was a first-round draft pick of the Steelers in 1942 and finished his rookie season as the league's leading rusher with 696 yards, earning him all-league honors. In 1946, he became the NFL's first player to lead the league in four distinctly different statistical categories, including rushing, punt returns, interceptions and lateral passes attempted. That same year he was named the NFL's Most Valuable Player. Dudley was a two-time All-NFL selection during his nine-year career.



WALT KIESLING

Player (1937-39), Coach (1939-44, 1949-61) ELECTED: 1966

Walt Kiesling spent 34 years in the NFL as a player, assistant coach and head coach. In 1939, Kiesling got his first head coaching job with Pittsburgh. He led the Steelers to their first winning season in franchise history in 1942. Kiesling left coaching in 1944, but returned in 1954 with the Steelers. His teams earned a reputation for playing rugged, hard-hitting football.



BOBBY LAYNE

Quarterback (1958-62) ELECTED: 1967

Bobby Layne played five of his 15 NFL seasons with the Pittsburgh Steelers. He helped provide the Steelers with some of their finest seasons up to that point. Prior to Pittsburgh, Layne was a two-time All-NFL selection and was the league's scoring champion in 1956. His last-second touchdown pass won the 1953 NFL title game for the Detroit Lions.



ERNIE STAUTNER

Defensive Tackle (1950-63) ELECTED: 1969

Emie Stautner, considered one of the toughest players in league history by his teammates and opponents, was a nine-time Pro Bowl selection as he anchored Pittsburgh's defense for 14 seasons. He captured the NFL's Best Lineman Award in 1957 and was named all-league four times. Showing his gritty and hard-working attitude, Stautner missed just six games during his 14-year career despite having numerous broken ribs, shoulders, hands and a nose. The Steelers honored him by retiring his No. 70 jersey in 1964 following his retirement, and he became the first Steeler to have received that honor.



JOE GREENE

Defensive Tackle (1969-81) ELECTED: 1987

The leader of the "Steel Curtain" defense during the 1970s, Joe Greene dominated the NFL during that decade and helped the Steelers to four Super Bowl victories. The team's No. 1 draft pick in 1969, Greene quickly became a presence in the league as he was named the NFL's Rookie of the Year and received the first of his 10 Pro Bowl invitations. He earned All-NFL honors five times and all-conference 11 straight years to begin his career. Greene was twice the league's Defensive Player of the Year and played a critical role in the Steelers' Super Bowl IX victory over the Minnesota Vikings with a pass interception and a fumble recovery. The Steelers retired Greene's No. 75 jersey during a halftime ceremony of the team's Nov. 2, 2014, game vs. Baltimore.



JOHN HENRY JOHNSON

Fullback (1960-65) ELECTED: 1987

Originally drafted by the Pittsburgh Steelers in 1953, John Henry Johnson spent his first eight years in the NFL outside of the Steel City, However, Johnson enjoyed his finest seasons with the Steelers. In both 1962 and 1964, Johnson became the first Steeler to eclipse the 1,000-yard rushing barrier. After retiring in 1966 from the Houston Oilers, Johnson's 6,803 career rushing yards ranked him fourth at the time among the NFL's all-time top ground gainers behind only Jim Brown, Jim Taylor and Joe Perry.



JACK HAM

Linebacker (1971-82) ELECTED: 1988

Playing all 12 seasons of his NFL career with the Pittsburgh Steelers, Jack Ham earned All-Pro or All-AFC honors in seven consecutive seasons (1973-79). He also was selected to play in eight straight Pro Bowls and was named the Football News Defensive Player of the Year in 1975. Ham won the starting linebacker job as a rookie and never looked back, playing in five AFC Championship games and three Super Bowls (sat out Super Bowl XIV due to injuries). His interception return against Oakland in the 1974 AFC Championship game that set up the Steelers' go-ahead touchdown, giving the team its first ever championship victory and a berth in Super Bowl IX.

STEELERS in the Hall of Fame



MEL BLOUNT

Cornerback (1970-83) ELECTED: 1989

Melvin Cornell Blount, the Steelers' third-round pick in 1970, had superior size, speed, strength and intelligence. His physical style of play is widely credited for changing NFL pass defense rules. Blount played 14 seasons and 200 regular-season games in Pittsburgh and his 57 interceptions remain a Steelers record. Blount played in five Pro Bowls and was named an All-Pro four times and the NFL defensive MVP in 1975.



TERRY BRADSHAW

Quarterback (1970-83) ELECTED: 1989


Terry Paxton Bradshaw was the topoverall pick in the 1970 NFL Draft. Bradshaw led the Steelers to eight AFC Central division and four Super Bowl titles while calling his own plays. Bradshaw was named MVP in Super Bowls XIII and XIV and NFL MVP in 1978. Bradshaw finished his career with 27,989 yards passing and 212 touchdowns.



FRANCO HARRIS

Running Back (1972-83) ELECTED: 1990

Franco Harris is the Steelers' all-time leading rusher with 11,950 yards and all-time leader in rushing touchdowns (91). Harris, the Steelers' first-round pick in 1972, was a big-power back who was on the receiving end of the "Immaculate Reception", which is widely recognized as the greatest play in NFL history. Harris was named Super Bowl IX MVP, after rushing for a then-record 158 yards and a touchdown.



JACK LAMBERT

Linebacker (1974-84) ELECTED: 1990

John Harold Lambert was a two-time NFL Defensive Player of the Year, eight-time All-Pro and nine-time Pro-Bowler. He led the team in tackles in every season except his last, when he missed extensive action due to a severe toe injury that forced him to retire. Lambert, the Steelers' second-round draft pick in 1974, was noted for his vicious tackling and is recognized as the premier linebacker of his era



CHUCK NOLL

Coach (1969-91) ELECTED: 1993

Charles Henry Noll was the first NFL head coach to win four Super Bowls. Noll won a team record 209 games in 23 seasons with the Steelers. He led the Steelers to their first ever postseason victories and was responsible for drafting 11 Pro Football Hall of Fame players.



MIKE WEBSTER

Center (1974-88) ELECTED: 1997

Michael Lewis Webster spent his first 15 NFL seasons in a Steelers uniform, Webster was the leader of one of the most dominant offensive lines of his era. He was very durable, missing only six games in his first 16 seasons while playing in 150 consecutive games. Webster was a seven-time All-Pro and played in nine Pro Bowls.



LYNN SWANN

Wide Receiver (1974-82) ELECTED: 2001

Lynn Curtis Swann was the Steelers' first-round draft pick in 1974. Swann filled the highlight reels with his graceful moves and leaping ability. Swann was at his best in the team's biggest games, and earned MVP honors for his performance in Super Bowl X when he caught four passes for 161 yards and a touchdown. Swann finished his career with 336 receptions for 5,462 yards and 51 touchdowns.

STEELERS in the Hall of Fame



JOHN STALLWORTH

Wide Receiver (1974-87) ELECTED: 2002


Johnny Lee Stallworth was the Steelers' fourth-round draft pick in 1974. He had 12 postseason touchdown catches and 17-consecutive postseason games with a reception. Stallworth set Super Bowl records for career average-per-catch [24.4 yards] and for single-game average [40.3], set in Super Bowl XIV. A two-time team MVP, Stallworth retired as the Steelers' all-time leader in receptions [537] yards [8,723] 100-yards receiving games [25] and receiving touchdowns [63].



ROD WOODSON

Cornerback (1987-96) ELECTED: 2009

Roderick Kevin Woodson was the Steelers' first-round draft pick in 1987. He was the 1993 NFL Defensive Player of the Year and a member of the NFL's 75th anniversary team. A three-time team MVP, Woodson ranks fourth in team history with 38 interceptions. Woodson was selected to seven Pro Bowls, six AP All-Pro teams and was named to the 1990s All-Decade team. He returned five interceptions, two punts and two kickoffs for scores.



JACK BUTLER

Cornerback (1951-59) ELECTED: 2012

John Bradshaw Butler played in 103 games as a cornerback for the Pittsburgh Steelers and was selected to the NFL's All-Decade Team of the 1950s. When he retired, Butler ranked as the NFL's second all-time leader with 52 career interceptions. The Pittsburgh native registered 827 return yards on interceptions, returning four for touchdowns. Butler also returned one fumble for a touchdown. Despite recording 25 interceptions in his first four seasons, Butler was not selected to his first of four career Pro Bowls until 1955. A season later he was named second-team All-NFL and would go on to earn first-team All-NFL honors in each of the following three seasons.



DERMONTTI DAWSON

Center (1988-2000) ELECTED: 2012

Dermontti Fara Dawson was a secondround draft pick by the Steelers in 1988 and played guard as a rookie before replacing Hall of Famer Mike Webster at center in 1989. Dawson started for the majority of a 13-year career that saw him play in 184 games during the regular season, including 170 consecutive, the third longest streak in franchise history. He was named to seven consecutive Pro Bowls (1993-99), was a first team All-Pro for six straight years (1993-98) and was named to the NFL's All-Decade Team of the 1990s. During Dawson's 13-year career, which ties for the third-most seasons played in franchise history, he helped the Steelers win five division titles, appear in three AFC Championships and one Super Bowl, and record a winning record nine times.



JEROME BETTIS

Running Back (1996-2005) ELECTED: 2015

Jerome Abram Bettis, Sr., "The Bus" was traded to the Steelers from the St. Louis Rams prior to the start of the 1996 season. He played in 192 regular-season games in his 13-year career, registering the sixth-most rushing yards (13,662) in NFL history. He eclipsed the 100-yard mark 61 times in the regular season and three times in the postseason. Bettis scored 78 rushing touchdowns as a Steeler, the second-most in franchise history. His career accolades include six Pro Bowls, first-team All-Pro twice, secondteam All-Pro once and he was named the NFL's Comeback Player of the Year in 1996. He ended his career with a victory in his hometown of Detroit, Mich., as the Steelers captured their fifth Lombardi trophy in Super Bowl XL.



KEVIN GREENE

Linebacker (1993-95) ELECTED: 2016

Prior to the start of the 1993 season, the Steelers signed free agent Kevin Greene, who would play three seasons for Pittsburgh. As a Steeler, Greene recorded 35.5 sacks from 1993-95, which are the second-most sacks in any three-year span in team history. In his 15-year NFL career, Greene totaled 160 sacks, 26 fumble recoveries, five interceptions, and recorded three safeties. His 160 sacks still rank third all-time in NFL history. Greene was a three-time first-team All-Pro (1989, 1994 and 1996) and a five-time Pro Bowler (1989, 1994-96 and 1998). He was also named to the NFL's All-Decade Team of the 1990s.

STEELERS All-Time Uniforms





STEELERS Postseason Experience


STEELE	RS W.	ITH POSTSEASON EXPERIENCE AS STEELERS (38)
17 games	[1]	QB Ben Roethlisberger
15 games	[1]	LB James Harrison
12 games	(1)	LS Greg Warren
11 games	(2)	CB William Gay, LB Lawrence Timmons
10 games	(1)	TE Matt Spaeth
7 games	(1)	G Ramon Foster
6 games	(1)	WR Antonio Brown
5 games	(1)	K Shaun Suisham
4 games	(2)	OT Marcus Gilbert, DE Cameron Heyward
3 games	(15)	G David DeCastro, S Robert Golden, WR Darrius Heyward-Bey, LB Jarvis Jones, DT Daniel McCullers, S Mike Mitchell,
		LB Arthur Moats, C Maurkice Pouncey, LB Ryan Shazier, S Shamarko Thomas, DE Stephon Tuitt, S Ross Ventrone,
		C/G Cody Wallace, WR Markus Wheaton, LB Vince Williams
2 games	(8)	P Jordan Berry, K Chris Boswell, LB Anthony Chickillo, CB Ross Cockrell, LB Bud Dupree, TE Jesse James,
		RB Fitzgerald Toussaint, OT Alejandro Villanueva
1 game	(4)	WR Sammie Coates, LB L.J. Fort, C/G Chris Hubbard, QB Landry Jones
		· · · · · · · · · · · · · · · · · · ·

STEELE	STEELERS WITH POSTSEASON EXPERIENCE ON OTHER NFL TEAMS (10)					
5 games	(2)	OT Ryan Harris (Houston/Denver), LB Steven Johnson (Denver)				
4 games	[2]	DE Ricardo Mathews (Indianapolis), RB DeAngelo Williams (Carolina)				
3 games	[1]	K Shaun Suisham (Washington/Dallas)				
2 games	(2)	TE Ladarius Green (San Diego), RB Fitzgerald Toussaint (Baltimore)				
1 game	(3)	WR Darrius Heyward-Bey (Indianapolis), LB James Harrison (Cincinnati), S Mike Mitchell (Carolina)				



Notes: LB James Harrison (ankle) missed the 2005 AFC Divisional Playoff and the 2005 AFC Championship Game...C Maurkice Pouncey (ankle) missed Super Bowl XLV and the 2011 AFC Wild Card Game, and he was on the team's Reserve/Injured List for the 2015 postseason (leg)...RB Le'Veon Bell (knee) missed the 2014 AFC Wild Card Game and was on the team's Reserve/Injured List for the 2015 postseason (knee)...RB DeAngelo Williams (foot) missed the 2015 postseason...WR Antonio Brown (concussion) missed the 2015 AFC Divisional Playoff...FB Roosevelt Nix (foot) was on the team's Reserve/Injured List for the 2015 postseason...KS Shaun Suisham (knee) was on the team's Reserve/Injured List for the 2015 postseason...WR Eli Rogers (foot) was on the team's Reserve/Injured List for the 2015 postseason...LB Jordan Zumwalt (undisclosed) was on the team's Reserve/Injured List for the 2015 postseason...LB Jordan Zumwalt (undisclosed) was on the team's Reserve/Injured List for the 2015 postseason...LB Jordan Zumwalt (undisclosed)

STEELERS in the Postseason (34-24)



YEAR	RECORD	GAME	DATE	OPPONENT	ATTENDANCE	STEELERS	OPP.	RESULT
1947	8-4	Eastern Division Playoff	12/21/47	Philadelphia	35,729	0	21	L
1962	9-5	Playoff Bowl	1/6/63	Detroit	36,284	10	17	L
1972	11-3	AFC Divisional Playoff	12/23/72	Oakland	50,327	13	7	W
		AFC Championship	12/31/72	Miami	50,845	17	21	L
1973	10-4	AFC Divisional Playoff	12/22/73	at Oakland	52,646	14	33	L
1974	10-3-1	AFC Divisional Playoff	12/22/74	Buffalo	49,841	32	14	W
		AFC Championship	12/29/74	at Oakland	53,800	24	13	W
		Super Bowl IX	1/12/75	Minnesota	80,997	16	6	W
1975	12-2	AFC Divisional Playoff	12/27/75	Baltimore	49,557	28	10	W
		AFC Championship	1/4/76	0akland	50,609	16	10	W
		Super Bowl X	1/18/76	Dallas	80,187	21	17	W
1976	10-4	AFC Divisional Playoff	12/19/76	at Baltimore	59,296	40	14	W
		AFC Championship	12/26/76	at Oakland	53,821	7	24	L
1977	9-5	AFC Divisional Playoff	12/24/77	at Denver	75,059	21	34	L
1978	14-2	AFC Divisional Playoff	12/30/78	Denver	50,230	33	10	W
		AFC Championship	1/7/79	Houston	50,725	34	5	W
		Super Bowl XIII	1/21/79	Dallas	79,484	35	31	W
1979	12-4	AFC Divisional Playoff	12/30/79	Miami	50,214	34	14	W
		AFC Championship	1/6/80	Houston	50,475	27	13	W
		Super Bowl XIV	1/20/80	L.A. Rams	103,985	31	19	W
1982	6-3	AFC Tournament	1/9/83	San Diego	53,546	28	31	L
1983	10-6	AFC Divisional Playoff	1/1/84	at L.A. Raiders	90,380	10	38	L
1984	9-7	AFC Divisional Playoff	12/30/84	at Denver	74,981	24	17	W
		AFC Championship	1/6/85	at Miami	76,029	28	45	L
1989	9-7	AFC Wild Card Game	12/31/89	at Houston	58,306	26	23	W (OT)
		AFC Divisional Playoff	1/7/90	at Denver	75,868	23	24	L
1992	11-5	AFC Divisional Playoff	1/9/93	Buffalo	60,407	3	24	L
1993	9-7	AFC Wild Card Game	1/8/94	at Kansas City	75,868	24	27	L (OT)
1994	12-4	AFC Divisional Playoff	1/7/95	Cleveland	58,185	29	9	W
		AFC Championship	1/15/95	San Diego	61,545	13	17	L

AFC Central Champion
 AFC Champion

STEELERS in the Postseason (34-24)

YEAR	RECORD	GAME	DATE	OPPONENT	ATTENDANCE	STEELERS	OPP.	RESULT
1995	11-5	AFC Divisional Playoff	1/6/96	Buffalo	50,072	40	21	W
		AFC Championship	1/14/96	Indianapolis	61,062	20	16	W
		Super Bowl XXX	1/28/96	Dallas	76,347	17	27	L
1996	10-6	AFC Wild Card Game	12/29/96	Indianapolis	58,078	42	14	W
		AFC Divisional Playoff	1/5/97	at New England	60,188	3	28	L
1997	11-5	AFC Divisional Playoff	1/3/98	New England	61,228	7	6	W
		AFC Championship	1/11/98	Denver	61,382	21	24	L
2001	13-3	AFC Divisional Playoff	1/20/02	Baltimore	63,976	27	10	W
		AFC Championship	1/27/02	New England	64,704	17	24	L
2002	10-5-1	AFC Wild Card Game	1/5/03	Cleveland	62,595	36	33	W
		AFC Divisional Playoff	1/11/03	at Tennessee	68,809	31	34	L (OT)
2004	15-1	AFC Divisional Playoff	1/15/05	N.Y. Jets	64,915	20	17	W (OT)
		AFC Championship	1/23/05	New England	65,242	27	41	L
2005	11-5	AFC Wild Card Game	1/8/06	at Cincinnati	65,870	31	17	W
		AFC Divisional Playoff	1/15/06	at Indianapolis	57,449	21	18	W
		AFC Championship	1/22/06	at Denver	76,174	34	17	W
		Super Bowl XL	2/5/06	Seattle	68,206	21	10	W
2007	10-6	AFC Wild Card Game	1/5/08	Jacksonville	63,629	29	31	L
2008	12-4	AFC Divisional Game	1/11/09	San Diego	63,899	35	24	W
		AFC Championship Game	1/18/09	Baltimore	65,350	23	14	W
		Super Bowl XLIII	2/1/09	Arizona	70,774	27	23	W
2010	12-4	AFC Divisional Playoff	1/15/11	Baltimore	64,879	31	24	W
		AFC Championship Game	1/23/11	N.Y. Jets	66,662	24	19	W
		Super Bowl XLV	2/6/11	Green Bay	103,219	25	31	L
2011	12-4	AFC Wild Card Game	1/8/12	at Denver	75,970	23	29	L (OT)
2014	11-5	AFC Wild Card Game	1/3/15	Baltimore	62,780	17	30	L
2015	10-6	AFC Wild Card Game	1/9/16	at Cincinnati	63,257	18	16	W
		AFC Divisional Playoff	1/17/16	at Denver	76,956	16	23	L

[•] AFC Central Champion • AFC Champion • AFC North Champion

STEELERS Longest Plays

LONGEST RUNS FROM SCRIMMAGE

- Bobby Gage (12/4/49 at Chicago Bears)
- 87t John Henry Johnson (12/11/60 vs. Philadelphia)
- 85t John Fugua (12/20/70 at Philadelphia)
- Le'Veon Bell (9/21/14 at Carolina) 81
- 80t Willie Parker [12/24/05 at Cleveland]
- 80t Kordell Stewart [12/22/96 at Carolina] 77t Dick Hoak (10/20/68 vs. New Orleans)
- 76 Jonathan Dwyer (10/9/11 vs. Tennessee)
- 76 Willie Parker (11/12/06 vs. New Orleans)
- 75t* Willie Parker (2/5/06 vs. Seattle)
- Franco Harris (11/19/72 at Cleveland)
- 75 Sidney Thornton (9/23/79 vs. Baltimore)
- 75 Buist Warren (11/11/45 vs. Chicago Cardinals)

LONGEST PASS PLAYS

- 95t Ben Roethlisberger to Mike Wallace (10/23/11 at Arizona)
- 94t Ben Roethlisberger to Martavis Bryant (12/7/14 at Cincinnati)
- 9Nt Kordell Stewart to Bobby Shaw [12/16/01 at Baltimore]
- Bubby Brister to Dwight Stone [10/14/90 at Denver] 90
- 90tTerry Bradshaw to Mark Malone (11/8/81 at Seattle)
- 89t Neil O'Donnell to Dwight Stone (9/1/91 vs. San Diego) 89t
- Bubby Brister to Louis Lipps (11/13/88 vs. Philadelphia) 88t Landry Jones to Martavis Bryant (10/18/15 vs. Arizona)
- Rudy Bukich to Buddy Dial (10/22/61 vs. Cleveland) 88t
- 87t Charlie Batch to Heath Miller (9/7/06 vs. Miami)
- Terry Bradshaw to Dave Smith (12/6/70 vs. Green Bay) 87t 87t
- Bill Nelsen to Gary Ballman [11/28/65 vs. Cleveland]
- 85t Ben Roethlisberger to Hines Ward (9/25/05 vs. New England)
- 84t Mike Tomczak to Charles Johnson (12/24/94 at San Diego)
- 84t Ron Smith to Roy Jefferson (9/18/66 vs. Detroit)
- 83 Ben Roethlisberger to Santonio Holmes (12/20/07 at St. Louis) 82t Ben Roethlisberger to Mike Wallace [10/11/12 at Tennessee]
- 81t Ben Roethlisberger to Mike Wallace (9/25/11 at Indianapolis)
- 81t Josh Miller to Chris Hope [12/28/03 at Baltimore] 81t Terry Bradshaw to Ron Shanklin (11/29/70 vs. Cleveland)
- 80t Ben Roethlisberger to Martavis Bryant (11/9/14 at N.Y. Jets)
- 80t Bubby Brister to Louis Lipps (12/4/88 at Houston)
- 80t Bubby Brister to Louis Lipps (9/11/88 at Washington)
- 80t David Woodley to Louis Lipps (9/2/84 vs. Kansas City)
- 80t Merlyn Condit to Bill Dudley (10/27/46 at Boston)

LONGEST PUNTS

- 82 Joe Geri (11/20/49 at Green Bay)
- 79 Jordan Berry (10/18/15 vs. Arizona)
- 79 Drew Butler (12/9/12 vs. San Diego)
- 75 Bobby Joe Green (1960)
 - Josh Miller (12/2/99 at Jacksonville)
- Brad Wing (12/7/14 at Cincinnati) Craig Colquitt (12/7/81 at Oakland)
 - Bob Cifers (1947)
- 73 Josh Miller (9/20/98 at Miami)
- Josh Miller (11/30/03 vs. Cincinnati) Josh Miller (10/26/97 vs. Jacksonville)

LONGEST PUNT RETURNS

- ٩n Brady Keys (9/20/64 vs. N.Y. Giants)
- 84t Antwaan Randle El (10/26/03 vs. St. Louis)
- 82 Brady Keys (9/22/63 vs. N.Y. Giants)
- 81t Antwaan Randle El (1/1/06 vs. Detroit)
- 80t Rod Woodson (10/25/92 at Kansas City)
- 80t Roy Jefferson [11/10/68 at St. Louis]
- 76t Louis Lipps (11/19/84 at New Orleans)
- 72 Antwaan Randle El (12/18/05 at Minnesota)
- Antwaan Randle El (10/16/05 vs. Jacksonville)
- 72t Andre Hastings (9/10/95 at Houston)

LONGEST KICKOFF RETURNS

- 101t Don McCall (11/23/69 at Minnesota)
- Antwaan Randle El [10/13/02 at Cincinnati]
- 98t Allen Rossum (9/23/07 vs. San Francisco)
- 98t Will Blackwell (12/24/00 at San Diego)
- 97t Will Blackwell (10/5/97 at Baltimore)
- 96t Billy Wells (10/13/57 vs. Chicago Cardinals) 95t
- Larry Anderson (10/15/78 at Cleveland) 94t Mike Collier (10/26/75 at Green Bay)
- 93t Jim Butler (10/30/66 at Dallas)
- 93t Lynn Chandnois (10/3/53 vs. N.Y. Giants)
- 93t Lynn Chandnois (10/12/52 at Philadelphia)

LONGEST INTERCEPTION RETURNS

- 100t* James Harrison (2/1/09 vs. Arizona)
- Martin Kottler (9/27/33 vs. Chicago Cardinals)
- 91 Jack Hinkle (10/9/43 vs. N.Y. Giants)
- 89 Lawrence Timmons (11/30/08 at New England)
- 861 Glen Edwards (9/30/73 at Houston)
- 84 Joey Porter (9/15/02 vs. Oakland)
- 82t Keyaron Fox (10/25/09 vs. Minnesota)
- 82t Jim Bradshaw (10/24/65 at Philadelphia)
- Tony Compagno (11/7/48 vs. Green Bay) 82t
- Russ Craft (10/17/54 vs. Cleveland)
- Bill Dudley (11/3/46 vs. Washington)

LONGEST FIELD GOALS

- Kris Brown (10/14/01 at Kansas City) Gary Anderson (11/25/84 vs. San Diego)
- 54 Gary Anderson (12/8/91 at Houston) 53
 - Shaun Suisham (11/9/14 at N.Y. Jets) Jeff Reed [11/8/10 at Cincinnati]
 - Jeff Reed (9/21/08 at Philadelphia) Gary Anderson (10/21/84 at Indianapolis)
 - Shaun Suisham (10/11/12 at Tennessee)
 - Jeff Reed (9/12/10 vs. Atlanta)
 - Kris Brown (9/30/01 at Buffalo)
 - Kris Brown (12/11/00 vs. Philadelphia)
 - Norm Johnson (11/9/97 vs. Baltimore)
 - Gary Anderson (11/13/88 vs. Philadelphia)
 - Gary Anderson (11/22/87 at Cincinnati) Gary Anderson (11/17/85 at Houston)

LONGEST FUMBLE RETURNS

- 102t Travis Davis (12/26/99 vs. Carolina)
 - Greg Best (10/16/83 vs. Cleveland)

LONGEST BLOCKED KICK RETURNS

Dale Dodrill (12/14/52 at L.A. Rams)

LONGEST RUNS FROM SCRIMMAGE

- O.J. Simpson [10/29/72 at Buffalo]
- 88t 0.J. Simpson (9/28/75 vs. Buffalo)
- Terrelle Pryor (10/27/13 at Oakland) Parker Hall [10/29/39 vs. Cleveland Rams]
- 82t Derrick Alexander [12/18/99 vs. Kansas City]
- 79t Ollie Matson (11/25/56 vs. Chicago Cardinals)
- 78t Kevan Barlow (11/17/03 at San Francisco) 78t* Curtis Martin (1/5/97 at New England)
- 77t Greg Bell (12/15/85 vs. Buffalo)
- 72t Javon Walker (11/5/06 vs. Denver)
 - James Brooks (10/8/89 vs. Cincinnati)
- 65 Joe Morris (12/21/85 at N.Y. Giants)

93t

^{*} Playoff Game

STEELERS OPPONENT Longest Plays

LONGEST PASS PLAYS

- Frank Filchock to Andy Farkas (10/15/39 vs. Washington Redskins) Earl Morrall to Homer Jones (9/11/66 vs. N.Y. Giants)
- Frank Ryan to Ollie Matson (10/1/61 vs. Cleveland Rams)
- 88t Steve Beuerlein to Patrick Jeffers (12/26/99 vs. Carolina)
- 88t Dave Ryan to John Greene [11/10/46 at Detroit]
- 87t Norm Snead to Timmy Brown (10/4/64 at Philadelphia)
- 86t Drew Bledsoe to Terry Glenn (12/6/98 vs. New England)
- 86t Boomer Esiason to Eddie Brown [11/6/88 at Cincinnati]
- Bob Griese to Paul Warfield (11/14/71 at Miami) 86t
- 84t Greg Landry to Ron Jessie (9/16/73 vs. Detroit)
- 83* Kellu Holcomb to Kevin Johnson (1/5/03 vs. Cleveland)
- 83t Aaron Rodgers to Greg Lewis (12/30/09 vs. Green Bay)
- 82t Len Dawson to Otis Taylor (10/18/71 at Kansas City)
- 81t Andy Dalton to A.J. Green (12/7/14 at Cincinnati)
- 81t Jack Trudeau to Jessie Hester (11/22/92 vs. Indianapolis)
- 81t Tom Brady to Aaron Dobson (11/3/13 at New England) 80t Russell Wilson to Doug Baldwin [11/29/15 at Seattle]
- 80t Zach Mettenberger to Nate Washington (11/17/14 at Tennessee)
- 80t* Tim Tebow to Demaryius Thomas (1/8/12 at Denver)
- RΠt Peyton Manning to Marvin Harrison (11/28/05 at Indianapolis)
- RΠt Todd Bouman to Michael Bennett [12/2/01 vs. Minnesota]

LONGEST PUNTS

- Harry Newsome (12/20/92 vs. Minnesota)
- 78 Craig Hentrich (1/2/00 vs. Tennessee)
- 71 Todd Sauerbrun (9/13/98 vs. Chicago)
- Ryan Quigley (11/9/14 at N.Y. Jets) 69 Greg Coleman (9/21/86 at Minnesota)
- 68 Dan Pastorini (11/9/75 vs. Houston)
- Ryan Allen (9/10/15 at New England) Kevin Huber (12/12/10 vs. Cincinnati) Kyle Larson (9/24/06 vs. Cincinnati)
- 66 Brandon Fields (10/24/10 at Miami) Andy Lee (9/23/07 vs. San Francisco) Darren Bennett (10/1/95 vs. San Diego)
- 65 Brad Nortman (9/21/14 at Carolina) Bryan Barker (10/1/00 at Jacksonville) Louie Aguiar (9/13/92 vs. N.Y. Jets)

Lee Johnson (11/17/85 at Houston) Jerrel Wilson (11/12/72 vs. Kansas City)

LONGEST PUNT RETURNS

- Bill Dudley (12/3/50 vs. Washington)
- 94t Charlie Rogers (9/26/99 vs. Seattle)
- 91t Eric Metcalf (10/24/93 at Cleveland)
- Bob Hayes (12/8/68 at Dallas)
- 87t Dennis Northcutt [11/2/02 at Cleveland]
- 87t Tommy Vigorito (9/10/81 at Miami)
- 87t Rick Upchurch (11/6/77 at Denver)
- Robbie Martin (11/24/83 at Detroit) 81t
- Santana Moss (1/15/05 vs. N.Y. Jets)

LONGEST KICKOFF RETURNS

- 108t Jacoby Jones [11/12/14 vs. Baltimore]
- 103t Gayle Sayers (9/17/67 vs. Chicago)
- 100t Joshua Cribbs (11/11/07 vs. Cleveland)
- 100t Dante Hall (9/14/03 at Kansas City)
- 100t Gerald McNeil (10/5/86 vs. Cleveland)
- 100t Larry Krause (12/6/70 vs. Green Bay)
- Gaston Green (10/29/90 vs. L.A. Rams)
- 98t Joshua Cribbs (10/18/09 vs. Cleveland) 98t
- Ned Mathews [11/21/43 vs. Detroit] 97t Brad Smith [12/19/10 vs. N.Y. Jets]
- Jamaal Charles (11/22/09 at Kansas City) 97t
- 97t Brian Mitchell (9/7/97 vs. Washington)
- 97t Tony Smith (9/27/93 at Atlanta)
- 97t Boyce Green (12/21/86 at Kansas City) 97t JoJo Townsell (12/13/86 at N.Y. Jets)
- 97t Bobby Humphrey (9/6/84 at N.Y. Jets)
- Carl Roaches (9/18/83 at Houston)

LONGEST INTERCEPTION RETURNS

- 100t Chris Carr [10/29/06 at Oakland]
- 97t Darryl Williams (11/7/93 at Cincinnati)
- Don Doll (10/8/49 vs. Detroit) 95t
- 94t Irv Cross (1/25/64 at Philadelphia)
- 94 Andy Studebaker (11/22/09 at Kansas City)
- 92t Leo Sanford (9/26/55 vs. Chicago Cardinals)
- 91t Hal van Every (11/23/41 vs. Green Bay)
- 90t Bob "Tulsa" Smith (11/9/52 vs. Detroit) 87 Joe Blahak (12/9/73 vs. Houston)
- 83t Michael Griffin [12/21/08 at Tennessee]
- Don Perkins (10/8/44 vs. Green Bay) 83t
- 77t Mike Brim (9/13/92 vs. N.Y. Jets)
- 77t Woodrow Lowe (11/25/79 at San Diego)
- 77t Paul Krause (11/23/69 at Minnesota) 75t Daylon McCutcheon (10/5/03 vs. Cleveland)
- 75t Brian Washington (10/2/88 vs. Cleveland)
- 75t Vernon Perry (1/6/80 vs. Houston)
- George Sauer (11/24/35 vs. Green Bay)

LONGEST FIELD GOALS

- Josh Lambo (10/12/15 at San Diego) Blair Walsh (9/29/13 vs. Minnesota [London]) Tony Zendejas (9/12/93 at L.A. Rams)
- 53 Mike Hollis (10/8/95 at Jacksonville)
- Sam Baker (12/18/63 at Dallas)
- Justin Tucker (10/1/15 vs. Baltimore) Jeff Wilkins (12/20/07 at St. Louis)

Richie Cunningham (8/31/97 vs. Dallas) Mike Hollis (9/1/96 at Jacksonville)

Steve Christie (11/14/94 vs. Buffalo)

Eddie Murray (10/25/92 at Kansas Citu)

Pat Leahy [9/6/84 at N.Y. Jets] Grant Guthrie (10/11/70 vs. Buffalo)

LONGEST FUMBLE RETURNS

- Don Paul (11/10/57 at Cleveland)
- 88t Keith McKenzie (11/9/98 vs. Green Bay)
- 78t Quentin Coryatt (9/18/94 vs. Indianapolis)
- 72t Wendell Harris (9/11/66 vs. N.Y.Giants) Al Smith (12/8/91 at Houston)
- 70t Barney Bussey (11/18/90 at Cincinnati)
- Thomas Howard (9/6/81 vs. Kansas City)

LONGEST BLOCKED KICK RETURNS

- Lloyd Burruss (12/21/86 vs. Kansas City)
- Chris Hudson (9/22/97 at Jacksonville) 58t

^{*}Playoff Game

STEELERS HISTORY (Coldest/Warmest Games, Records at Heinz Field)

STEELERS COLDEST GAMES							
Date	Team	W-L	Score	Temp.			
Sun., Dec. 10, 1977	at Cincinnati	L	17-10	2°			
Sun., Dec. 17, 1989	New England	W	28-10	5⁰			
Sun., Jan. 23, 2005*	New England	L	41-27	11°			
Thurs., Dec. 10, 2009	at Cleveland	L	13-6	15°			
Sun., Jan. 4, 1976*	0akland	W	16-10	16°			
Sun., Jan. 23, 2011*	N.Y. Jets	W	24-19	17°			
Sun., Nov. 24, 2013	at Cleveland	W	27-11	20°			
Thurs., Dec. 7, 2006	Cleveland	W	27-7	20°			
Sun., Dec. 30, 2001	at Cincinnati	L	26-23 (OT)	20°			
Sun., Dec. 18, 1983	at Cleveland	L	30-17	20°			
Sun., Jan. 20, 2002*	Baltimore	W	27-10	21°			
Sun., Dec. 7, 2008	Dallas	W	20-13	22°			
Sun., Dec. 15, 1985	Buffalo	W	30-24	22°			
Sun., Dec. 12, 1982	at Buffalo	L	13-0	22°			
Sun., Jan. 6, 1980*	Houston	W	27-13	22°			
*Playoff game							

STEELERS WARMEST GAMES								
Date	Team	W-L	Score	Temp.				
Sun., Oct. 9, 1988	at Phoenix	L	31-14	94°				
Mon., Oct. 12, 2015	at San Diego	W	24-20	93°				
Sun., Sept. 20, 1992	at San Diego	W	23-6	92°				
Sun., Sept. 6, 1998	at Baltimore	W	20-13	91°				
Sun., Sept. 18, 1995	at Miami	L	23-10	91°				
Sun., Sept. 18, 2005	at Houston	W	27-7	90°				
Sun., Sept. 26, 2010	at Tampa Bay	W	38-13	90°				
·								

STEELERS RECORDS AT HEINZ FIELD

Overall Record

94-36-1 (Regular season: 87-32-1; Postseason: 7-4)

Steelers Biggest Wins-Worst Losses

Biggest Win: 38 points (45-7) (10/15/06 vs. Kansas City)

Worst Loss: 24 points (7-31) [12/24/06 vs. Baltimore]

Largest Regular-Season Crowd

Attendance: 67,234 O [12/20/15 vs. Denver]

Largest Postseason Crowd

Attendance: 66,662 (1/23/11 vs. N. Y. Jets)

Most Yards Passina

522 Ben Roethlisberger (10/26/14 vs. Indianapolis)

Most Touchdown Passes

Ben Roethlisberger (11/2/14 vs. Baltimore; 10/26/14 vs. Indianapolis)

Most Passes Completed

Ben Roethlisberger (10/26/14 vs. Indianapolis; 40 12/20/15 vs. Denver)

Most Passing Attempts

58 Ben Roethlisberger (11/30/14 vs. New Orleans)

Longest Pass Play

87t Charlie Batch to Heath Miller (9/7/06 vs. Miami)

Most Receptions

Antonio Brown (11/18/15 vs. Oakland) 17

Most Yards Receiving

284 Antonio Brown (11/18/15 vs. Oakland)

Most Yards Receiving By An Opponent

196 John Brown (10/18/15 vs. Arizona)

Most Yards Rushina

223 Willie Parker (12/7/06 vs. Cleveland)

Most Yards Rushing By An Opponent

147 Justin Forsett (10/1/15 vs. Baltimore)

Most Rushing Attempts

37 Amos Zereoue (11/10/02 vs. Atlanta)

Jerome Bettis (11/7/04 vs. Philadelphia)

Longest Rushing Play

Jonathan Dwyer (10/9/11 vs. Tennessee) Willie Parker [11/12/06 vs. New Orleans]

Most Quarterback Sacks (Individual)

3.5 James Harrison (11/5/07 vs. Baltimore)

Most Quarterback Sacks (Team)

6.0 [11/15/15 vs. Cleveland: 12/21/14 vs. Kansas Citu: 12/23/12 vs. Cincinnati; 11/21/10 vs. Oakland; 10/17/10 vs. Cleveland; 11/5/07 vs. Baltimore; 9/24/06 vs. Cincinnati; 12/15/02 vs. Carolina; 12/23/01 vs. Detroit)

Longest Fumble Return

77t LaMarr Woodley [10/25/09 vs. Minnesota]

Longest Interception Return

Joey Porter (9/15/02 vs. Oakland)

Longest Kickoff Return

98t Allen Rossum (9/23/07 vs. San Francisco)

Longest Kickoff Return for a TD

98t Allen Rossum (9/23/07 vs. San Francisco)

Longest Punt Return

84t Antwaan Randle El (10/26/03 vs. St. Louis)

Longest Punt Return for a TD

84t Antwaan Randle El (10/26/03 vs. St. Louis)

Longest Punt

79 Drew Butler (12/9/12 vs. San Diego)

Longest Field Goal

Jeff Reed [9/12/10 vs. Atlanta]

Coldest Game

11° (1/23/05 vs. New England)

17° (1/23/11 vs. N.Y. Jets)

Postseason O Heinz Field Attendance Record



STEELERS HISTORY (Attendance, Records at Three Rivers Stadium)

STEELERS	ATTENDANCE AT THREE R	IVERS STADIUN	П		
Year	Total	Average	Year	Total	Average
1970	318,698	(45,528)	1986	414,937	(51,867)
1971	323,812	(46,259)	1987	353,402	(50,486)
1972	340,549	(48,650)	1988	396,044	(49,506)
1973	377,640	(47,205)	1989	383,494	(47,937)
1974	325,457	(46,494)	1990	434,769	(54,346)
1975	341,205	(46,744)	1991	406,935	(50,867)
1976	330,620	(47,231)	1992	427,282	(53,410)
1977	337,156	(48,165)	1993	440,927	(55,116)
1978	380,258	(47,532)	1994	461,272	(57,659)
1979	391,931	(48,991)	1995	455,913	(56,989)
1980	424,106	(53,013)	1996	466,944	(58,368)
1981	420,964	(52,621)	1997	462,532	(57,817)
1982	208,890	(52,223)	1998	464,619	(58,077)
1983	462,587	(57,823)	1999	416,618	(52,077)
1984	447,288	(55,911)	2000	440,428	(55,053)
1985	436,069	(54,509)			



STEELERS RECORDS AT THREE RIVERS STADIUM

Overall Record

182-73 (Includes Regular & Postseason Games)

Steelers Biggest Wins-Worst Losses

Biggest Win: 42 points (45-3) (9/8/85 vs. Indianapolis) Worst Loss: 51 points (0-51) (9/10/89 vs. Cleveland)

Largest Postseason Crowd

Attendance 61,545 (1/15/94 vs. San Diego)

Largest Regular Season Crowd

Attendance 60,808 [12/18/94 vs. Cleveland]

Most Yards Passing

374 Mark Malone (9/30/85 vs. Cincinnati)

Most Touchdown Passes

Mark Malone (9/8/85 vs. Indianapolis)

Most Passes Completed Terru Bradshaw (11/25/79 vs. Cleveland)

Neil O'Donnell (10/19/95 vs. Cincinnati)

Most Passina Attempts

Neil O'Donnell (10/19/95 vs. Cincinnati)

Longest Pass Play

89t Neil O'Donnell to Dwight Stone (9/1/91 vs. San Diego)

Most Receptions

Courtney Hawkins (11/1/98 vs. Tennessee)

Most Yards Receiving

196 Yancey Thigpen (10/26/97 vs. Jacksonville)

Most Yards Receiving by an Opponent

258 Qadry Ismail (12/12/99 vs. Baltimore)

Most Yards Rushing

190 Barry Foster (9/13/92 vs. N.Y. Jets)

Most Yards Rushing by an Opponent

234 Fred Taylor (11/19/00 vs. Jacksonville)

Most Rushing Attempts

41 Franco Harris (10/17/76 vs. Cincinnati)

Longest Rushing Play

Sidney Thornton (9/23/79 vs. Baltimore)

Most Quarterback Sacks

Chad Brown (10/13/96 vs. Cincinnati)

L.C. Greenwood (11/25/79 vs. Cleveland)

Most Quarterback Sacks (Team)

[10/13/96 vs. Cincinnati]

Longest Fumble Return

102t Travis Davis (12/26/99 vs. Carolina)

Longest Kick Return

Larry Anderson [11/25/79 vs. Cleveland]

Longest Punt Return

John Stagger (9/26/71 vs. Cincinnati)

Longest Punt Return for a TD

Hank Poteat (12/16/00 vs. Washington)

Longest Punt

Josh Miller (10/26/97 vs. Jacksonville)

Longest Field Goal

Gary Anderson (11/25/84 vs. San Diego)

Coldest Game

(12/17/89 vs. New England)

STEELERS HISTORY (Monday, Thursday, Saturday, Sunday Night)

11/5/73 Washington 21.16 [W] 11/13/95 Cleveland 20.3 [W] 12/3/73 at Miami 30-26 [L] 9/16/96 Buffalo 24-6 [W] 10/28/74 Atlanta 24-17 [W] 10/7/96 at Kansas City 17-7 [W] 11/25/74 at New Orleans 28-7 [W] 11/25/96 at Miami 24-17 [W] 11/24/75 at Houston 32-9 [W] 9/22/97 at Jacksonville 30-21 [L] 10/47/6 at Minnesota 17-6 [L] 11/3/97 at Kansas City 13-10 [L] 9/19/77 San Francisco 27-0 [W] 10/26/98 at Kansas City 20-13 [W] 10/17/77 Cincinnati 20-14 [W] 11/26/98 at Kansas City 20-13 [W] 10/27/78 Houston 24-17 [L] 12/26/98 at Jacksonville 21-3 [L] 11/27/78 at San Francisco 24-7 [
10/18/71 at Kansas City 38-16 [L] 9/18/95 at Miami 23-10 [L] 11/5/73 Washington 21-16 [W] 11/13/95 Cleveland 20-3 [W] 11/23/73 at Miami 30-26 [L] 9/16/96 Buffalo 24-6 [W] 10/28/74 Atlanta 24-17 [W] 10/7/96 at Kansas City 17-7 [W] 11/25/74 at New Orleans 28-7 [W] 11/25/96 at Miami 24-17 [W] 11/24/75 at Houston 32-9 [W] 9/22/97 at Jacksonville 30-21 [L] 11/3/97 at Kansas City 13-10 [L] 9/19/76 at Minnesota 17-6 [L] 11/3/97 at Kansas City 13-10 [L] 10/17/77 Cincinnati 20-14 [W] 10/26/98 at Kansas City 20-13 [W] 10/17/77 Cincinnati 20-14 [W] 11/9/98 Green Bay 27-20 [W] 10/23/78 Houston 24-17 [L] 12/28/98 at Jacksonville 21-3 [L] 11/27/78 at San Francisco 24-7 [W] 10/25/99 Atlanta 13-9 [W] 10/22/79 at Houston 20-17 [L] 10/21/02 at New England 34-14 [L] 12/10/79 at Houston 20-17 [L] 10/21/02 at Lampa Bay 17-7 [W] 10/20/80 Oakland 45-34 [L] 12/23/02 at Tampa Bay 17-7 [W] 12/22/80 at San Diego 26-17 [L] 11/17/03 at San Francisco 30-14 [L] 10/26/81 Houston 26-13 [W] 10/10/05 at San Diego 24-22 [W] 10/10/84 Cincinnati 24-14 [W] 9/18/06 at Lacksonville 9-0 [L] 10/18/84 Cincinnati 24-14 [W] 9/18/06 at Jacksonville 9-0 [L] 10/18/86 at Cincinnati 24-22 [L] 11/26/07 Baltimore 23-20 ot [W] 9/15/86 Denver 21-10 [L] 11/26/07 Baltimore 23-20 ot [W] 10/29/90 Cincinnati 24-22 [L] 11/26/07 Baltimore 23-20 ot [W] 10/29/90 Cincinnati 24-22 [L] 11/26/07 Baltimore 23-20 ot [W] 10/29/90 Cincinnati 24-22 [L] 11/26/07 Baltimore 23-20 ot [W] 24-20 [W] 24-20	STEELER	IS ON MONDAY NIG	HT (OVERALL: 43-2	4, HOME: 2	5-5, AWAY 18-19			
11/5/73 Washington 21-16 [W] 11/13/95 Cleveland 20-3 [W] 12/3/73 at Miami 30-26 [L] 9/16/96 Buffalo 24-6 [W] 10/28/74 At Alanta 24-17 [W] 10/7/96 at Kansas City 17-7 [W] 11/25/74 at New Orleans 28-7 [W] 11/25/96 at Miami 24-17 [W] 11/25/75 at Houston 32-9 [W] 9/22/97 at Jacksonville 30-21 [L] 10/4/76 at Minnesota 17-6 [L] 11/3/97 at Kansas City 20-13 [W] 10/19/17/77 Cincinnati 20-14 [W] 11/3/97 at Kansas City 20-13 [W] 10/23/78 Houston 24-17 [L] 12/28/98 at Jacksonville 21-3 [L] 11/27/78 at San Francisco 24-7 [W] 10/22/99 At Idanta 13-9 [W] 10/22/79 Denver 42-7 [W]	11/2/70	Cincinnati	21-10	[W]	11/14/94	Buffalo	23-10	[W]
12/3/73	10/18/71	at Kansas City	38-16	[L]	9/18/95	at Miami	23-10	[L]
10/28/74 Atlanta 24-17 [W] 10/7/96 at Kansas City 17-7 [W] 11/25/74 at New Orleans 28-7 [W] 11/25/96 at Miami 24-17 [W] 11/24/75 at Houston 32-9 [W] 9/22/97 at Jacksonville 30-21 [L] 10/4/76 at Minnesota 17-6 [L] 11/3/97 at Jacksonville 21-3 [L] 9/19/77 San Francisco 27-0 [W] 10/26/98 at Kansas City 20-13 [W] 10/23/78 Houston 24-17 [L] 12/28/98 at Jacksonville 21-3 [L] 11/27/78 at San Francisco 24-7 [W] 10/25/99 Atlanta 13-9 [W] 11/27/78 at San Francisco 24-7 [W] 10/25/91 Atlanta 13-9 [W] 10/22/79 Denver 42-7 [W] 10/25/90 Atlanta 34-7 [W] 10/20/80 Oakland 45-34 [L]	11/5/73	Washington	21-16	[W]	11/13/95	Cleveland	20-3	[W]
11/25/74 at New Orleans 28-7 [W] 11/25/96 at Miami 24-17 [W] 11/24/75 at Houston 32-9 [W] 9/22/97 at Jacksonville 30-21 [L] 10/4/76 at Minnesota 17-6 [L] 11/3/97 at Kansas City 13-10 [L] 10/17/77 San Francisco 27-0 [W] 10/26/98 at Kansas City 20-13 [W] 10/17/77 Cincinnati 20-14 [W] 11/99/98 Green Bay 27-20 [W] 10/27/78 at San Francisco 24-7 [W] 10/25/99 Atlanta 13-9 [W] 11/27/78 at San Francisco 24-7 [W] 10/29/01 Tennessee 34-7 [W] 10/22/79 Denver 42-7 [W] 10/29/01 Tennessee 34-14 [L] 12/21/07-9 at Houston 20-17 [L] 10/21/02 Indianapolis 28-10 [W] 10/22/90 Denver 42-7 [W]	12/3/73	at Miami	30-26	[L]	9/16/96	Buffalo	24-6	[W]
11/24/75 at Houston 32-9 [W] 9/22/97 at Jacksonville 30-21 [L] 10/4/76 at Minnesota 17-6 [L] 11/3/97 at Kansas City 13-10 [L] 9/19/77 San Francisco 27-0 [W] 10/26/98 at Kansas City 20-13 [W] 10/47/77 Cincinnati 20-14 [W] 11/99/98 Green Bay 27-20 [W] 10/23/78 Houston 24-17 [L] 12/28/98 at Jacksonville 21-3 [L] 11/22/78 at San Francisco 24-7 [W] 10/25/99 Atlanta 13-9 [W] 9/3/79 at New England 16-13 ot[W] 10/29/01 Tennessee 34-7 [W] 10/22/79 Denver 42-7 [W] 9/9/02 at New England 34-14 [L] 12/10/199 at Houston 20-17 [L] 10/21/02 Indianapolis 28-10 [W] 10/26/81 Houston 26-17	10/28/74	Atlanta	24-17	[W]	10/7/96	at Kansas City	17-7	[W]
10/4/76 at Minnesota 17-6 [L] 11/3/97 at Kansas City 13-10 [L] 9/19/77 San Francisco 27-0 [W] 10/26/98 at Kansas City 20-13 [W] 10/17/77 Cincinnati 20-14 [W] 11/9/98 Green Bay 27-20 [W] 10/23/78 Houston 24-17 [L] 12/28/98 at Jacksonville 21-3 [L] 11/27/78 at San Francisco 24-7 [W] 10/25/99 Atlanta 13-9 [W] 9/37/9 at New England 16-13 ot[W] 10/29/01 Tennessee 34-7 [W] 10/22/79 Denver 42-7 [W] 10/29/01 Tennessee 34-14 [L] 10/21/02 Indianapolis 28-10 [W] 10/20/80 Oakland 45-34 [L] 10/21/02 Indianapolis 28-10 [W] 10/26/81 Houston 26-17 [L] 11/17/03 at San Francisco 30-14 [L]	11/25/74	at New Orleans	28-7	[W]	11/25/96	at Miami	24-17	[W]
9/19/77 San Francisco 27-0 [W] 10/26/98 at Kansas City 20-13 [W] 10/17/77 Cincinnati 20-14 [W] 11/9/98 Green Bay 27-20 [W] 10/23/78 Houston 24-17 [L] 12/28/98 at Jacksonville 21-3 [L] 11/27/78 at San Francisco 24-7 [W] 10/25/99 Atlanta 13-9 [W] 9/3/79 at New England 16-13 ot[W] 10/25/99 Atlanta 13-9 [W] 9/3/79 at New England 16-13 ot[W] 10/25/99 Atlanta 13-9 [W] 10/22/79 Denver 42-7 [W] 9/9/02 at New England 34-14 [L] 12/10/109 at Houston 20-17 [L] 10/21/02 Indianapolis 28-10 [W] 10/26/81 Houston 26-13 [W] 10/10/05 at San Diego 24-22 [W] 12/781 at Oakland 30-27 [L]	11/24/75	at Houston	32-9	[W]	9/22/97	at Jacksonville	30-21	[L]
10/17/77	10/4/76	at Minnesota	17-6	[L]	11/3/97	at Kansas City	13-10	[L]
10/23/78 Houston 24-17 [L] 12/28/98 at Jacksonville 21-3 [L] 11/27/78 at San Francisco 24-7 [W] 10/25/99 Atlanta 13-9 [W] 9/3/79 at New England 16-13 ot[W] 10/29/01 Tennessee 34-7 [W] 10/22/79 Denver 42-7 [W] 9/9/02 at New England 34-14 [L] 12/10/79 at Houston 20-17 [L] 10/21/02 Indianapolis 28-10 [W] 10/20/80 Oakland 45-34 [L] 12/23/02 at Tampa Bay 17-7 [W] 10/26/81 Houston 26-13 [W] 10/10/05 at San Diego 24-22 [W] 12/7/81 at Oakland 30-27 [L] 10/13/05 Baltimore 20-19 [W] 9/13/82 at Dallas 36-28 [W] 11/28/05 at Indianapolis 26-7 [L] 10/14/84 cincinnati 24-14 [W]	9/19/77	San Francisco	27-0	[W]	10/26/98	at Kansas City	20-13	[W]
11/27/78 at San Francisco 24-7 [W] 10/25/99 Atlanta 13-9 [W] 9/3/79 at New England 16-13 ot[W] 10/29/01 Tennessee 34-7 [W] 10/22/79 Denver 42-7 [W] 9/9/02 at New England 34-14 [L] 12/21/09 at Houston 20-17 [L] 10/21/02 Indianapolis 28-10 [W] 10/20/80 Oakland 45-34 [L] 12/23/02 at Tampa Bay 17-7 [W] 11/26/81 Houston 26-17 [L] 11/17/03 at San Diego 24-22 [W] 12/7/81 at Oakland 30-27 [L] 10/10/05 at San Diego 24-22 [W] 11/27/81 at Oakland 30-27 [L] 10/10/05 at San Diego 24-22 [W] 11/27/81 at Oakland 30-27 [L] 10/10/10/10/10 Baltimore 20-19 [W] 9/13/82 at Dallas 36-28 [W] <td>10/17/77</td> <td>Cincinnati</td> <td>20-14</td> <td>[W]</td> <td>11/9/98</td> <td>Green Bay</td> <td>27-20</td> <td>[W]</td>	10/17/77	Cincinnati	20-14	[W]	11/9/98	Green Bay	27-20	[W]
9/3/79 at New England 16-13 ot W 10/29/01 Tennessee 34-7 W 10/22/79 Denver 42-7 W 9/9/02 at New England 34-14 L 12/10/79 at Houston 20-17 L 10/21/02 Indianapolis 28-10 W 10/20/80 Oakland 45-34 L 12/23/02 at Tampa Bay 17-7 W 12/22/80 at San Diego 26-17 L 11/17/03 at San Francisco 30-14 L 10/26/81 Houston 26-13 W 10/10/05 at San Diego 24-22 W 12/7/81 at Oakland 30-27 L 10/31/05 Baltimore 20-19 W 9/13/82 at Dallas 36-28 W 11/28/05 at Indianapolis 26-7 L 10/10/83 at Cincinnati 38-17 W 9/18/06 at Jacksonville 9-0 L 10/1/984 at New Orleans	10/23/78	Houston	24-17	[L]	12/28/98	at Jacksonville	21-3	[L]
10/22/79 Denver 42-7 [W] 9/9/02 at New England 34-14 [L] 12/10/79 at Houston 20-17 [L] 10/21/02 Indianapolis 28-10 [W] 10/20/80 Oakland 45-34 [L] 12/23/02 at Tampa Bay 17-7 [W] 12/22/80 at San Diego 26-17 [L] 11/17/03 at San Francisco 30-14 [L] 10/26/81 Houston 26-13 [W] 10/10/05 at San Diego 24-22 [W] 12/7/81 at Oakland 30-27 [L] 10/31/05 Baltimore 20-19 [W] 9/13/82 at Dallas 36-28 [W] 11/28/05 at Indianapolis 26-7 [L] 10/10/83 at Cincinnati 24-14 [W] 9/18/06 at Jacksonville 9-0 [L] 10/1/84 at New Orleans 27-24 [L] 11/26/07 Baltimore 38-7 [W] 11/19/84 at New Orleans 27-24 <	11/27/78	at San Francisco	24-7	[W]	10/25/99	Atlanta	13-9	[W]
12/10/79 at Houston 20-17 [L] 10/21/02 Indianapolis 28-10 [W] 10/20/80 Oakland 45-34 [L] 12/23/02 at Tampa Bay 17-7 [W] 10/26/81 Houston 26-13 [W] 10/10/05 at San Francisco 30-14 [L] 12/7/81 at Oakland 30-27 [L] 10/11/05 Baltimore 20-19 [W] 9/13/82 at Dallas 36-28 [W] 11/28/05 at Indianapolis 26-7 [L] 10/10/93 at Cincinnati 24-14 [W] 9/18/06 at Jacksonville 9-0 [L] 10/14/94 at New Orleans 27-24 [L] 11/5/07 Baltimore 38-7 [W] 9/16/85 at Cleveland 17-7 [L] 9/29/08 Baltimore 23-20 ot(W) 9/15/86 Denver 21-10 [L] 11/3/08 at Washington 23-6 [W] 9/15/86 Denver 21-10 [L]	9/3/79	at New England	16-13	ot[W]	10/29/01	Tennessee	34-7	[W]
10/20/80 Oakland 45-34 [L] 12/23/02 at Tampa Bay 17-7 [W] 12/22/80 at San Diego 26-17 [L] 11/17/03 at San Francisco 30-14 [L] 10/26/81 Houston 26-13 [W] 10/10/05 at San Diego 24-22 [W] 12/7/81 at Oakland 30-27 [L] 10/31/05 Baltimore 20-19 [W] 9/13/82 at Dallas 36-28 [W] 11/28/05 at Indianapolis 26-7 [L] 10/10/83 at Cincinnati 24-14 [W] 9/18/06 at Jacksonville 9-0 [L] 10/10/84 Cincinnati 38-17 [W] 11/26/07 Baltimore 38-7 [W] 9/16/85 at Cleveland 17-7 [L] 9/29/08 Baltimore 23-20 ot[W] 9/16/85 at Cleveland 17-7 [L] 9/29/08 Baltimore 23-20 ot[W] 9/16/86 at Cincinnati 37-24 [10/22/79	Denver	42-7	[W]	9/9/02	at New England	34-14	[L]
12/22/80 at San Diego 26-17 [L] 11/17/03 at San Francisco 30-14 [L] 10/26/81 Houston 26-13 [W] 10/10/05 at San Diego 24-22 [W] 12/7/81 at Oakland 30-27 [L] 10/31/05 Baltimore 20-19 [W] 9/13/82 at Dallas 36-28 [W] 11/28/05 at Indianapolis 26-7 [L] 10/10/83 at Cincinnati 38-17 [W] 9/18/06 at Jacksonville 9-0 [L] 10/1/84 Cincinnati 38-17 [W] 11/5/07 Baltimore 38-7 [W] 9/16/85 at Cleveland 17-7 [L] 9/29/08 Baltimore 23-20 ot[W] 9/30/85 Cincinnati 37-24 [L] 11/3/08 at Washington 23-6 [W] 9/15/86 Denver 21-10 [L] 11/9/10 at Cincinnati 27-21 [W] 10/29/90 L.A. Rams 41-10 [W] <td>12/10/79</td> <td>at Houston</td> <td>20-17</td> <td>[L]</td> <td>10/21/02</td> <td>Indianapolis</td> <td>28-10</td> <td>[W]</td>	12/10/79	at Houston	20-17	[L]	10/21/02	Indianapolis	28-10	[W]
10/26/81 Houston 26-13 [W] 10/10/05 at San Diego 24-22 [W] 12/7/81 at Oakland 30-27 [L] 10/31/05 Baltimore 20-19 [W] 9/13/82 at Dallas 36-28 [W] 11/28/05 at Indianapolis 26-7 [L] 10/10/83 at Cincinnati 24-14 [W] 9/18/06 at Jacksonville 9-0 [L] 10/1/84 cincinnati 38-17 [W] 11/5/07 Baltimore 38-7 [W] 11/19/84 at New Orleans 27-24 [L] 11/26/07 Miami 3-0 [W] 9/16/85 at Cleveland 17-7 [L] 9/29/08 Baltimore 23-20 ot[W] 9/30/85 Cincinnati 37-24 [L] 11/3/08 at Washington 23-6 [W] 9/15/86 Denver 21-10 [L] 11/9/09 at Denver 28-10 [W] 10/13/86 at Cincinnati 24-22 [L] <	10/20/80	Oakland	45-34	[L]	12/23/02	at Tampa Bay	17-7	[W]
12/7/81 at Oakland 30-27 [L] 10/31/05 Baltimore 20-19 [W] 9/13/82 at Dallas 36-28 [W] 11/28/05 at Indianapolis 26-7 [L] 10/10/83 at Cincinnati 24-14 [W] 9/18/06 at Jacksonville 9-0 [L] 10/1/984 at New Orleans 27-24 [W] 11/5/07 Baltimore 38-7 [W] 11/19/84 at New Orleans 27-24 [L] 11/26/07 Miami 3-0 [W] 9/16/85 at Cleveland 17-7 [L] 9/29/08 Baltimore 23-20 ot[W] 9/30/85 Cincinnati 37-24 [L] 11/3/08 at Washington 23-6 [W] 9/15/86 Denver 21-10 [L] 11/9/09 at Denver 28-10 [W] 10/29/90 L.A. Rams 41-10 [W] 12/19/11 at San Francisco 20-3 [L] 10/14/91 N.Y. Giants 23-20 [L]	12/22/80	at San Diego	26-17	[L]	11/17/03	at San Francisco	30-14	[L]
9/13/92 at Dallas 36-28 [W] 11/28/05 at Indianapolis 26-7 [L] 10/10/83 at Cincinnati 24-14 [W] 9/18/06 at Jacksonville 9-0 [L] 10/1/84 Cincinnati 38-17 [W] 11/5/07 Baltimore 38-7 [W] 11/19/84 at New Orleans 27-24 [L] 11/26/07 Miami 3-0 [W] 9/16/85 at Cleveland 17-7 [L] 9/29/08 Baltimore 23-20 ot (W] 9/30/85 Cincinnati 37-24 [L] 11/3/08 at Washington 23-6 [W] 9/15/86 Denver 21-10 [L] 11/9/09 at Denver 28-10 [W] 10/13/86 at Cincinnati 24-22 [L] 11/8/10 at Cincinnati 27-21 [W] 10/29/90 L.A. Rams 41-10 [W] 12/19/11 at San Francisco 20-3 [L] 10/14/91 N.Y. Giants 23-20 [L] 11/12/12 vs. Kansas City 16-13 ot (W) 10/19/92 Cincinnati 20-0 [W] 9/16/13 at Cincinnati 20-10 [L] 9/27/93 at Atlanta 45-17 [W] 10/20/14 tat San Diego 24-20 [W] 11/15/93 Buffalo 23-0 [W] 11/12/15 at San Diego 24-20 [W] 12/13/93 at Miami 21-20 [W] 10/12/15 at San Diego 24-20 [W]	10/26/81	Houston	26-13	[W]	10/10/05	at San Diego	24-22	[W]
10/10/83 at Cincinnati 24-14 [W] 9/18/06 at Jacksonville 9-0 [L] 10/1/84 Cincinnati 38-17 [W] 11/5/07 Baltimore 38-7 [W] 11/19/84 at New Orleans 27-24 [L] 11/26/07 Miami 3-0 [W] 9/16/85 at Cleveland 17-7 [L] 9/29/08 Baltimore 23-20 ot(W) 9/30/85 Cincinnati 37-24 [L] 11/3/08 at Washington 23-6 [W] 9/15/86 Denver 21-10 [L] 11/9/09 at Denver 28-10 [W] 10/13/86 at Cincinnati 24-22 [L] 11/8/10 at Cincinnati 27-21 [W] 10/29/90 L.A. Rams 41-10 [W] 12/19/11 at San Francisco 20-3 [L] 10/14/91 N.Y. Giants 23-20 [L] 11/12/12 vs. Kansas City 16-13 ot[W] 10/19/92 Cincinnati 20-0 [W]<	12/7/81	at Oakland	30-27	[L]	10/31/05	Baltimore	20-19	[W]
10/1/84 Cincinnati 38-17 [W] 11/5/07 Baltimore 38-7 [W] 11/19/84 at New Orleans 27-24 [L] 11/26/07 Miami 3-0 [W] 9/16/85 at Cleveland 17-7 [L] 9/29/08 Baltimore 23-20 ot(W) 9/30/85 Cincinnati 37-24 [L] 11/3/08 at Washington 23-6 [W] 9/15/86 Denver 21-10 [L] 11/9/09 at Denver 28-10 [W] 10/13/86 at Cincinnati 24-22 [L] 11/8/10 at Cincinnati 27-21 [W] 10/29/90 L.A. Rams 41-10 [W] 12/19/11 at San Francisco 20-3 [L] 10/14/91 N.Y. Giants 23-20 [L] 11/12/12 vs. Kansas City 16-13 ot[W] 10/14/91 Oriccinnati 20-0 [W] 9/16/13 at Cincinnati 20-10 [L] 10/14/99 Cincinnati 45-17 [W] <td>9/13/82</td> <td>at Dallas</td> <td>36-28</td> <td>[W]</td> <td>11/28/05</td> <td>at Indianapolis</td> <td>26-7</td> <td>[L]</td>	9/13/82	at Dallas	36-28	[W]	11/28/05	at Indianapolis	26-7	[L]
11/19/84 at New Orleans 27-24 [L] 11/26/07 Miami 3-0 (W) 9/16/85 at Cleveland 17-7 [L] 9/29/08 Baltimore 23-20 ot(W) 9/30/85 Cincinnati 37-24 [L] 11/3/08 at Washington 23-6 (W) 9/15/86 Denver 21-10 [L] 11/9/09 at Denver 28-10 (W) 10/13/86 at Cincinnati 24-22 [L] 11/8/10 at Cincinnati 27-21 (W) 10/29/90 L.A. Rams 41-10 [W] 12/19/11 at San Francisco 20-3 [L] 10/14/91 N.Y. Giants 23-20 [L] 11/12/12 vs. Kansas City 16-13 ot (W) 10/19/92 Cincinnati 20-0 [W] 9/16/13 at Cincinnati 20-10 [L] 9/27/93 at Atlanta 45-17 [W] 10/20/14 Houston 30-23 [W] 11/15/93 Buffalo 23-0 [W]	10/10/83	at Cincinnati	24-14	[W]	9/18/06	at Jacksonville	9-0	(L)
9/16/85 at Cleveland 17-7 [L] 9/29/08 Baltimore 23-20 ot(W) 9/30/85 Cincinnati 37-24 [L] 11/3/08 at Washington 23-6 (W) 9/15/86 Denver 21-10 [L] 11/9/09 at Denver 28-10 (W) 10/13/86 at Cincinnati 24-22 [L] 11/8/10 at Cincinnati 27-21 (W) 10/29/90 L.A. Rams 41-10 [W] 12/19/11 at San Francisco 20-3 (L] 10/14/91 N.Y. Giants 23-20 [L] 11/12/12 vs. Kansas City 16-13 ot(W) 10/19/92 Cincinnati 20-0 [W] 9/16/13 at Cincinnati 20-10 [L] 9/27/93 at Atlanta 45-17 [W] 10/20/14 Houston 30-23 (W) 11/15/93 Buffalo 23-0 [W] 11/17/14 at Tennessee 27-24 (W) 12/13/93 at Miami 21-20 [W] 10/12/15 at San Diego 24-20 (W)	10/1/84	Cincinnati	38-17	[W]	11/5/07	Baltimore	38-7	(W)
9/30/85 Cincinnati 37-24 [L] 11/3/08 at Washington 23-6 (W) 9/15/86 Denver 21-10 [L] 11/9/09 at Denver 28-10 (W) 10/13/86 at Cincinnati 24-22 [L] 11/8/10 at Cincinnati 27-21 (W) 10/24/90 L.A. Rams 41-10 [W] 12/19/11 at San Francisco 20-3 [L] 10/14/91 N.Y. Giants 23-20 [L] 11/12/12 vs. Kansas City 16-13 ot(W) 10/19/92 Cincinnati 20-0 [W] 9/16/13 at Cincinnati 20-10 [L] 9/27/93 at Atlanta 45-17 [W] 10/20/14 Houston 30-23 [W] 11/15/93 Buffalo 23-0 [W] 11/17/14 at Tennessee 27-24 [W] 12/13/93 at Miami 21-20 [W] 10/12/15 at San Diego 24-20 [W]	11/19/84	at New Orleans	27-24	[L]	11/26/07	Miami	3-0	(W)
9/15/96 Denver 21:10 [L] 11/9/09 at Denver 28:10 [W] 10/13/86 at Cincinnati 24-22 [L] 11/8/10 at Cincinnati 27:21 [W] 10/29/90 L.A. Rams 41:10 [W] 12/19/11 at San Francisco 20-3 [L] 10/14/91 N.Y. Giants 23:20 [L] 11/12/12 vs. Kansas City 16:13 ot [W] 10/19/92 Cincinnati 20-0 [W] 9/16/13 at Cincinnati 20:10 [L] 9/27/93 at Atlanta 45:17 [W] 10/20/14 Houston 30:23 [W] 11/15/93 Buffalo 23:0 [W] 11/17/14 at Tennessee 27:24 [W] 12/13/93 at Miami 21:20 [W] 10/12/15 at San Diego 24:20 [W]	9/16/85	at Cleveland	17-7	[L]	9/29/08	Baltimore	23-20	ot(W)
10/13/86 at Cincinnati 24-22 [L] 11/8/10 at Cincinnati 27-21 [W] 10/29/90 L.A. Rams 41-10 [W] 12/19/11 at San Francisco 20-3 [L] 10/14/91 N.Y. Giants 23-20 [L] 11/12/12 vs. Kansas City 16-13 ot[W] 10/19/92 Cincinnati 20-0 [W] 9/16/13 at Cincinnati 20-10 [L] 9/27/93 at Atlanta 45-17 [W] 10/20/14 Houston 30-23 [W] 11/15/93 Buffalo 23-0 [W] 11/17/14 at San Diego 24-20 [W] 12/13/93 at Miami 21-20 [W] 10/12/15 at San Diego 24-20 [W]	9/30/85	Cincinnati	37-24	[L]	11/3/08	at Washington	23-6	(W)
10/29/90 L.A. Rams 41·10 [W] 12/19/11 at San Francisco 20·3 [L] 10/14/91 N.Y. Giants 23·20 [L] 11/12/12 vs. Kansas City 16·13 ot [W] 10/19/92 Cincinnati 20·0 [W] 9/16/13 at Cincinnati 20·10 [L] 9/27/93 at Atlanta 45·17 [W] 10/20/14 Houston 30·23 [W] 11/15/93 Buffalo 23·0 [W] 11/17/14 at Tennessee 27·24 [W] 12/13/93 at Miami 21·20 [W] 10/12/15 at San Diego 24·20 [W]	9/15/86	Denver	21-10	[L]	11/9/09	at Denver	28-10	(W)
10/14/91 N.Y. Giants 23-20 [L] 11/12/12 vs. Kansas City 16-13 ot(W) 10/19/92 Cincinnati 20-0 [W] 9/16/13 at Cincinnati 20-10 [L] 9/27/93 at Atlanta 45-17 [W] 10/20/14 Houston 30-23 [W] 1/15/5/93 Buffalo 23-0 [W] 11/17/44 at Tennessee 27-24 [W] 12/13/93 at Miami 21-20 [W] 10/12/15 at San Diego 24-20 [W]	10/13/86	at Cincinnati	24-22	[L]	11/8/10	at Cincinnati	27-21	(W)
10/19/92 Cincinnati 20-0 [W] 9/16/13 at Cincinnati 20-10 [L] 9/27/93 at Atlanta 45-17 [W] 10/20/14 Houston 30-23 [W] 11/15/93 Buffalo 23-0 [W] 11/17/14 at Tennessee 27-24 [W] 12/13/93 at Miami 21-20 [W] 10/12/15 at San Diego 24-20 [W]	10/29/90		41-10		12/19/11	at San Francisco	20-3	(L)
9/27/93 at Atlanta 45-17 [W] 10/20/14 Houston 30-23 [W] 11/15/93 Buffalo 23-0 [W] 11/17/14 at Tennessee 27-24 [W] 12/13/93 at Miami 21-20 [W] 10/12/15 at San Diego 24-20 [W]	10/14/91	N.Y. Giants	23-20	[L]	11/12/12	vs. Kansas City	16-13	ot(W)
11/15/93 Buffalo 23-0 [W] 11/17/14 at Tennessee 27-24 [W] 12/13/93 at Miami 21-20 [W] 10/12/15 at San Diego 24-20 [W]	10/19/92	Cincinnati			9/16/13	at Cincinnati	20-10	(L)
12/13/93 at Miami 21-20 [W] 10/12/15 at San Diego 24-20 (W)	9/27/93	at Atlanta		[W]	10/20/14	Houston		(W)
	11/15/93	Buffalo	23-0	[W]	11/17/14	at Tennessee		(W)
10/3/94 Houston 30-14 [W]		at Miami	21-20		10/12/15	at San Diego	24-20	(W)
	10/3/94	Houston	30-14	[W]				



STEELERS HISTORY (Monday, Thursday, Saturday, Sunday Night)

SUNDAY	NIGHT (OVERALL: 23-2	O, HOME: 10-7, AWA	Y 13-13)	THANKS	GIVING D
11/12/78	at L.A. Rams	10-7	[L]	11/23/39	at Philade
12/8/85	at San Diego	54-44	[L]	11/28/40	at Philade
12/4/88	at Houston	37-34	[W]	11/23/50	at Chicag
9/16/90	Houston	20-9	[W]	11/24/83	at Detroit
11/18/90	at Cincinnati	27-3	[L]	11/28/91	at Dallas
12/30/90	at Houston	34-14	[L]	11/26/98	at Detroit
10/6/91	at Indianapolis	21-3	[W]	11/28/13	at Baltim
11/3/91	at Denver	20-13	[L]	_	
10/25/92	at Kansas City	27-3	[W]	THURSD	AY NIGHT
11/28/93	at Houston	23-3	[L]	12/4/80	at Housto
10/30/94	at Arizona	20-17	ot[L]	9/10/81	at Miami
10/12/97	Indianapolis	24-22	[W]	9/6/84	at N.Y. Jet
11/9/97	Baltimore	37-0	[W]	10/19/95	Cincinnat
9/12/99	at Cleveland	43-0	[W]	12/2/99	at Jackso
11/19/00	Jacksonville	34-24	[L]	9/7/06	Miami
12/16/01	at Baltimore	26-21	[W]	12/7/06	Cleveland
9/15/02	Oakland	30-17	[L]	12/20/07	at St. Lou
10/5/03	Cleveland	33-13	[L]	11/20/08	Cincinnat
12/28/03	at Baltimore	13-10	ot[L]	9/10/09	Tennesse
9/26/04*	at Miami	13-3	(W)	12/10/09	at Clevela
12/5/04	at Jacksonville	17-16	[W]	12/23/10	Carolina
11/13/05	Cleveland	34-21	[W]	12/23/10	Cleveland
10/8/06	at San Diego	23-13	(L)	10/11/12	at Tennes
10/21/07	at Denver	31-28	[L]	9/11/14	at Baltim
12/2/07	Cincinnati	24-10	(W)	9/11/14	at New Er
9/14/08	at Cleveland	10-6	(W)	10/1/15	Baltimore
10/5/08	at Jacksonville	26-21	(W)	10/1/13	Daitiiiiiii
10/4/09	San Diego	38-28	(W)	SATURD	AY (OVERAL
11/29/09	at Baltimore	20-17	ot(L)		
10/31/10	at New Orleans	20-10	(L)	12/20/75	at L.A. Ra
11/14/10	New England	39-26	(L)	12/9/78	Baltimore
12/5/10	at Baltimore	13-10	(W)	12/16/78	at Denve
9/25/11	at Indianoplis	23-20	(W)	12/10/83	at N.Y. Jet
11/6/11	Baltimore	23-20	(L)	12/21/85	at N.Y. Gia
11/27/11	at Kansas City	13-9	(W)	12/13/86	at N.Y. Jet
9/9/12	at Denver	31-19	(L)	12/26/87	Cleveland
10/21/12	at Cincinnati	24-17	(W)	12/16/95	New Engl
11/18/12	Baltimore	13-10	(L)	12/13/97	at New Er
9/22/13	Chicago	40-23	(L)	12/18/99	at Kansa
12/15/13	Cincinnati	30-20	(W)	12/16/00	Washingt
9/21/14	at Carolina	37-19	(W)	12/18/04	at N.Y. Gia
11/2/14	Baltimore	43-23	(W)	12/24/05	at Clevela
12/28/14	Cincinnati	27-17	(W)	12/24/11	St. Louis
12/6/15	Indianapolis	45-10	(W)		

*Not in record; game v	vas originally scheduled as a 1 p.m. kickoff	
but changed to 8:30	p.m. due to weather.	

_			
THANKS	GIVING DAY (OVERALL	.: 1-6, HOME: 0-0, A	WAY 1-6)
11/23/39	at Philadelphia	17-14	[L]
11/28/40	at Philadelphia	7-0	[L]
11/23/50	at Chicago Cardinals	28-17	[W]
11/24/83	at Detroit	45-3	[L]
11/28/91	at Dallas	20-10	[L]
11/26/98	at Detroit	19-16	ot[L]
11/28/13	at Baltimore	22-20	[L]
THURSD	AY NIGHT (OVERALL: 8	-9 HOME: G-2 AW	AV 2-7)
12/4/80	at Houston	6-0	[L]
9/10/81	at Miami	30-10	[L]
9/6/84	at Mailii at N.Y. Jets	23-17	[W]
10/19/95	Cincinnati	27-9	[L]
12/2/99	at Jacksonville	20-6	[L]
9/7/06	Miami	28-17	(W)
12/7/06	Cleveland	27-7	(W)
12/20/07	at St. Louis	41-24	(W)
11/20/08	Cincinnati	27-10	(W)
9/10/09	Tennessee	13-10	ot(W)
12/10/09	at Cleveland	13-10	(L)
12/10/09	Carolina	27-3	(L)
12/23/10	Cleveland	14-3	(W)
10/11/12	at Tennessee	26-23	(W)
9/11/14	at Baltimore	26-23	(L)
9/10/15	at New England	28-21	(L)
10/1/15	Baltimore	23-20	ot(L)
10/1/15	Baitimore	23-20	στιμ
SATURD	ay (overall: 10-4, hom)	E: 4-1, AWAY 6-3)	
12/20/75	at L.A. Rams	10-3	[L]
12/9/78	Baltimore	35-13	[W]
12/16/78	at Denver	21-17	[W]
12/10/83	at N.Y. Jets	34-7	[W]
12/21/85	at N.Y. Giants	28-10	[L]
12/13/86	at N.Y. Jets	45-24	[W]
12/26/87	Cleveland	19-13	[L]
12/16/95	New England	41-27	[W]
12/13/97	at New England	24-21	ot[W]
12/18/99	at Kansas City	35-19	[L]
12/16/00	Washington	24-3	[w]
12/18/04	at N.Y. Giants	33-30	[w]
12/24/05	at Cleveland	41-0	[w]
12/24/11	St. Louis	27-0	[w]

STEELERS Miscellaneous Records

STEELERS REGULAR-SEASON STREAKS

CONSECUTIVE VICTORIES

Overall	16	Sept.	26,	2004	-	Sept.	18,	2005
	11	Oct.	5,	1975	-	Dec.	13,	1975
	10	Oct.	17,	1976	-	Sept.	19,	1977
	9	Nov.	19,	1978	-	Sept.	23,	1979
At Home	14	Oct.	29,	1978	-	Sept.	28,	1980
	13	Sept.	17,	1972	-	Nov.	5,	1973
	11	Oct.	29,	1995	-	Dec.	8,	1996
On Road	11	Sept.	26,	2004	-	Nov.	6,	2005
	9	Nov.	17,	1974	-	Nov.	30,	1975
	6	Sept.	30,	2001	-	Dec.	16,	2001
Start of Season	7	Sept.	3,	1978	-	Oct.	15,	1978
End of Season	14	Sept.	26,	2004		Jan.	2,	2005



The Steelers longest regular-season winning streak began vs. the Miami Dolphins (9/26/04) and went all the way through the Houston Texans (9/18/05).

CONSECUTIVE LOSSES

Overall	16	Sept.	28,	1969	-	Oct.	3,	1970
	13	Dec.	3,	1944	-	Nov.	18,	1945
At Home	11	Dec.	15,	1943	-	Nov.	4,	1945
	8	Sept.	16,	1934	-	Oct.	9,	1935
On Road	11	Dec.	8,	1968	-	Oct.	3,	1970
	8	Nov.	23,	1947	-	Dec.	12,	1948
Start of Season	10	Sept.	24,	1944	-	Dec.	3,	1944
End of Season	13	Sept.	28,	1969	-	Dec.	21,	1969
	10	Sept.	24,	1944		Dec.	3,	19



Reg. Season W-L

4-1

1-0

2-0

Postseason

W-L

0-0

0-0

WHEN THE STEELERS RUSH FOR 200 YARDS (SINCE 1970 MERGER)

Year	200-Yd. Games	Reg. Season W-L	Postseason W-L
1970	1	0-1	_
1971	2	1-1	_
1972	7	6-1	0-0
1973	2	2-0	0-0
1974	7	4-0	3-0
1975	7	6-0	1-0
1976	10	9-0	1-0
1977	3	3-0	0-0
1978	2	2-0	0-0
1979	4	4-0	0-0
1980	0	0-0	_
1981	3	3-0	_
1982	2	2-0	0-0



200-Yd.

Games

5

1

Year

1983

1984


1985



Record in 1990s: 17-2

*All records include postseason

STEELERS HISTORY (Overtime, Year-by-Year Home/Away Records)



STEELER	RS IN OVERTIME (OV	ERALL: 23-19-2, HON	IE: 12-3-1,	AWAY: 11-16-1)			
9/22/74	at Denver	35-35	[T]	11/11/01	at Cleveland	15-12	[W]
9/24/78	Cleveland	15-9	[W]	12/30/01	at Cincinnati	26-23	[L]
9/3/79	at New England	16-13	[W]	9/29/02	Cleveland	16-13	[W]
11/25/79	Cleveland	33-30	[W]	11/10/02	Atlanta	34-34	[T]
9/27/81	New England	27-21	[W]	1/11/03	at Tennessee *	34-31	[L]
9/19/82	Cincinnati	26-20	[W]	12/28/03	at Baltimore	13-10	[L]
12/2/84	at Houston	23-20	[L]	1/15/05	N.Y. Jets*	20-17	[W]
9/28/86	at Houston	22-16	[W]	10/16/05	Jacksonville	23-17	[L]
11/23/86	at Cleveland	37-31	[L]	11/20/05	at Baltimore	16-13	[L]
11/30/86	at Chicago	13-10	[L]	10/22/06	at Atlanta	41-38	(L)
12/31/89	at Houston*	26-23	[W]	12/31/06	at Cincinnati	23-17	(W)
11/10/91	at Cincinnati	33-27	[W]	11/18/07	at N.Y. Jets	19-16	(L)
1/8/94	at Kansas City*	27-24	[L]	9/29/08	Baltimore	23-20	(W)
10/30/94	at Arizona	20-17	[L]	9/10/09	Tennessee	13-10	(W)
11/6/94	at Houston	12-9	[W]	11/22/09	at Kansas City	27-24	(L)
11/20/94	Miami	16-13	[W]	11/29/09	at Baltimore	20-17	(L)
11/5/95	at Chicago	37-34	[W]	9/12/10	Atlanta	15-9	(W)
10/26/97	Jacksonville	23-17	[W]	11/28/10	at Buffalo	19-16	(W)
11/30/97	at Arizona	26-20	[W]	1/8/12	at Denver*	29-23	(L)
12/13/97	at New England	24-21	[W]	11/12/12	Kansas City	16-13	(W)
11/26/98	at Detroit	19-16	[L]	12/16/12	at Dallas	27-24	(L)
11/12/00	Philadelphia	26-23	[L]	10/1/15	Baltimore	23-20	(L)
				* Postseason			

STEEL	LERS YEAR-E	BY-YEAR REC	ORD AT HOI	ME (SINCE I	970)				
Year	Pre- Season	Regular Season	Post- Season	Overall	Year	Pre- Season	Regular Season	Post- Season	Overall
1970	1-0	4-3	-	5-3	1994	1-1	7-1	1-1	9-3
1971	1-1	5-2	_	6-3	1995	0-2	6-2	2-0	8-4
1972	1-0-1	7-0	1-1	9-1-1	1996	2-0	7-1	1-0	10-1
1973	2-0	7-1	0-0	9-1	1997	2-0	7-1	1-1	10-2
1974	2-0	5-2	1-0	8-2	1998	2-0	5-3	_	7-3
1975	1-1	6-1	2-0	9-2	1999	1-1	2-6	_	3-7
1976	1-1	6-1	0-0	7-2	2000	2-0	4-4	_	6-4
1977	2-0	6-1	0-0	8-1	2001	2-0	7-1	1-1	10-2
1978	1-0	7-1	2-0	10-1	2002	1-1	5-2-1	1-0	7-3-1
1979	1-0	8-0	2-0	11-0	2003	1-1	4-4	_	5-5
1980	0-1	6-2	_	6-3	2004	1-1	8-0	1-1	10-2
1981	1-0	5-3	_	6-3	2005	2-0	5-3	0-0	7-3
1982	2-0	4-0	0-1	6-1	2006	0-2	5-3	_	5-5
1983	0-1	4-4	0-0	4-5	2007	1-1	7-1	0-1	8-3
1984	1-0	6-2	0-0	7-2	2008	2-0	6-2	2-0	10-2
1985	0-1	5-3	_	5-4	2009	2-0	6-2	_	8-2
1986	0-1	4-4	_	4-5	2010	2-0	5-3	2-0	9-3
1987	0-1	4-3	_	4-4	2011	2-0	7-1	0-0	9-1
1988	1-0	4-4	_	5-4	2012	2-0	5-3	_	7-3
1989	0-1	4-4	0-0	4-5	2013	0-2	5-3	_	5-5
1990	1-0	6-2	_	7-2	2014	1-1	6-2	0-1	7-4
1991	1-0	5-3	_	6-3	2015	1-1	6-2	_	7-3
1992	1-1	7-1	0-1	8-3	TOTALS	52-25-1	256-99-1	20-9	328-133-2
1993	1-1	6-2	0-0	7-3	1	(.673)	(.721)	(.690)	(.711)

STEEL	ERS YEAR-E	BY-YEAR REC	ORD ON THE	E ROAD (SI	NCE 1970)				
Year	Pre- Season	Regular Season	Post- Season	Overall	Year	Pre- Season	Regular Season	Post- Season	Overall
1970	2-1	1-6	_	3-7	1994	0-2	5-3	0-0	5-5
1971	2-1	1-6	_	3-7	1995	1-1	5-3	0-0	6-4
1972	1-0	4-3	0-0	5-3	1996	0-2	3-5	0-1	3-8
1973	1-2	3-3	0-1	4-6	1997	2-0	4-4	0-0	6-4
1974	4-0	5-1-1	1-0	10-1-1	1998	0-1	2-6	_	2-7
1975	1-3	6-1	0-0	7-4	1999	0-2	4-4	_	4-6
1976	3-1	4-3	1-1	8-5	2000	1-1	5-3	_	6-4
1977	1-3	3-4	0-1	4-8	2001	1-1	6-2	0-0	7-3
1978	1-2	7-1	0-0	8-3	2002	1-1	5-3	0-1	6-5
1979	2-1	4-4	0-0	6-5	2003	0-2	2-6	_	2-8
1980	3-0	3-5	_	6-5	2004	1-1	7-1	0-0	8-2
1981	1-2	3-5	_	4-7	2005	1-1	6-2	3-0	10-3
1982	1-0	2-3	0-0	3-3	2006	0-2	3-5	_	3-7
1983	2-0	6-2	0-1	8-3	2007	3-0	3-5	0-0	6-5
1984	2-1	3-5	1-1	6-7	2008	1-1	6-2	0-0	7-3
1985	1-2	2-6	_	3-8	2009	1-1	3-5	_	4-6
1986	1-2	2-6	_	3-8	2010	1-1	7-1	0-0	8-2
1987	0-3	4-4	_	4-7	2011	1-1	5-3	0-1	6-5
1988	2-1	1-7	_	3-8	2012	1-1	3-5	_	4-6
1989	2-1	5-3	1-1	8-5	2013•	0-2	3-5	_	3-7
1990	0-2	3-5	_	3-7	2014	0-2	5-3	_	5-5
1991	1-2	2-6	_	3-8	2015	0-3	4-4	1-1	5-8
1992	1-1	4-4	0-0	5-5	TOTALS	52-61	177-178-1	8-11	237-250-1
1992	1-1	4-4	0-0	5-5		(.460)	(.499)	(.421)	(.487)
1993	1-1	3-5	0-1	4-7	Includes	one game at Wei	nbley Stadium (Lond	on)	

STEELERS HISTORY (Biggest Wins, Losses, Scoring Highs, Tie Games)



12/24/05 Steelers 41, Browns 0

STEELE	RS BIGGE	ST WINS - WORST LI	DSSES				
		BIGGEST WINS				WORST LOSSES	
56 pts	(63-7)	N.Y. Giants	11/30/52	51 pts	(0-51)	Cleveland	9/10/89
45 pts	(45-0)	at Kansas City	11/7/76	47 pts	(7-54)	Green Bay	11/23/41
43 pts	(43-0)	at Cleveland	9/12/99	47 pts	(0-47)	Green Bay	10/15/33
42 pts	(45-3)	Indianapolis	9/8/85	42 pts	(3-45)	at Detroit	11/24/83
42 pts	(42-0)	Tampa Bay	12/5/76	42 pts	(7-49)	at Chicago	11/23/47
41 pts	(41-0)	at Cleveland	12/24/05	42 pts	(3-45)	Philadelphia	11/4/45
38 pts	(45-7)	Kansas City	10/15/06	42 pts	(7-49)	Chicago	12/3/44
37 pts	(37-0)	at San Diego	9/21/75				
37 pts	(37-0)	Baltimore	11/9/97				
36 pts	(42-6)	St. Louis	11/3/96				
36 pts	(42-6)	at Cleveland	10/5/75				

STEEL	ERS BIGGES	T WINS - WORST	LOSSES (AT HOME	SINCE 1970)			
		BIGGEST WINS			,	WORST LOSSES	
42 pts	(45-3)	Indianapolis	9/8/85	51 pts	(51-0)	Cleveland	9/10/89
42 pts	(42-0)	Tampa Bay	12/5/76	34 pts	(34-0)	New England	10/19/86
38 pts	(45-7)	Kansas City	10/15/06	30 pts	(37-7)	Dallas	8/31/97
37 pts	(37-0)	Baltimore	11/9/97	27 pts	[41-14]	Washington	11/17/91
36 pts	(42-6)	St. Louis	11/3/96	24 pts	(31-7)	Miami	10/7/84
35 pts	(45-10)	Indianapolis	12/6/15	24 pts	(31-7)	Baltimore	12/24/06
35 pts	(35-0)	Cleveland	12/23/90	22 pts	(28-6)	Miami	9/30/90
35 pts	(38-3)	Chicago	9/28/80				
35 pts	(42-7)	Denver	10/22/79				
33 pts	(47-14)	Detroit	12/23/01				

STEELERS BIGGEST COMEBACK WINS

The Steelers trailed Baltimore 21-0 (10/5/97) in the second quarter and came back to win, 42-34. The Steelers trailed Buffalo $\bf 21-0~(12/15/85)$ in the second quarter and came back to win, $\bf 30-24$.

STEE	LERS & OPPON	ENTS SCORING	HIGHS				
	MOST P	OINTS BY STEELERS			MOST PO	INTS BY OPPONENTS	
63	11/30/52	N.Y. Giants	(63-7)	55	11/3/13	at New England	(55-31)
57	12/18/66	at Atlanta	(57-33)	54	11/23/41	Green Bay	(54-7)
55	10/17/54	Cleveland	(55-27)	52	9/8/91	at Buffalo	(52-34)
52	11/25/84	San Diego	(52-24)	52	11/23/69	at Minnesota	(52-14)
51	10/26/14	Indianapolis	(51-34)	52	10/30/66	at Dallas	(52-21)
	10/7/79	at Cleveland	(51-35)	51	9/10/89	at Cleveland	(51-0)
49	11/19/95	at Cincinnati	(49-31)	49	11/23/47	at Chicago	(49-7)
48	11/26/00	at Cincinnati	(48-28)	49	12/3/44	Chicago	(49-7)
47	12/23/01	Detroit	(47-14)				

STEELERS	IN TIE GAMES (21)				
10/22/33	at Cincinnati	(0-0)	11/8/59	Detroit	(10-10)
11/5/33	at Brooklyn	(3-3)	10/23/60	at Washington	(27-27)
10/29/39	at Cleveland	[14-14]	9/15/63	at Philadelphia	(21-21)
9/8/40	Chicago Cardinals	(7-7)	11/24/63	Chicago	(17-17)
9/15/40	N.Y. Giants	(10-10)	12/1/63	Philadelphia	(20-20)
11/9/41	at Philadelphia	(7-7)	9/11/66	N.Y. Giants	(34-34)
11/7/43	Washington	[14-14]	11/12/67	at St. Louis	[14-14]
9/29/46	at Washington	[14-14]	11/10/68	at St. Louis	(28-28)
11/13/49	L.A. Rams	(7-7)	9/22/74	at Denver	(35-35)
10/1/51	N.Y. Giants	(13-13)	11/10/02	Atlanta	(34-34)
12/7/58	at Washington	[14-14]	*Sudden death ove	ertime system for regular-season uted in 1974	

REGULAR SEASON Last Time

THE LAST TIME THE STEELERS/OPPONENT...

Overtime Game Won

By Steelers - Pittsburgh 16, Kansas City 13, 11/12/12

By Opponent — Baltimore 23, Pittsburgh 20, 10/1/15

Home — Pittsburgh 34, Atlanta 34, 11/10/02 Away - Pittsburgh 35, at Denver 35, 9/22/74

By Steelers — Pittsburgh 27, St. Louis 0, 12/24/11 By Opponents — Jacksonville 9, Pittsburgh 0, 9/18/06

Kickoff Returned for a T

By Steelers — Antonio Brown (98 yards) at Tennessee, 9/19/10 By Opponents — Jacoby Jones (108 yards) vs. Baltimore, 11/2/14

Punt Returned for a TD

By Steelers — Antonio Brown [71 yards] vs. Indianapolis, 12/6/15 By Opponents - Jacoby Jones (63 yards) vs. Baltimore, 11/18/12

Intercepted Pass Returned for a TD

By Steelers — William Gay [23 yards] at Cincinnati, 12/13/15 By Opponents - Major Wright (38 yards) vs. Chicago, 9/22/13

Fumble Returned for a TD

Bu Steelers — Trou Polamalu (16 uards) at Indianapolis, 9/25/11 By Opponents — Julius Peppers (42 yards) vs. Chicago, 9/22/13

Blocked Punt

By Steelers - William Gay at Cincinnati, 11/8/10

By Opponents — Jonathan Newsome vs. Indianapolis, 12/26/14

ked Punt for a TL

By Steelers — Lance Brown (1-yard recovered by Fred McAfee) at Kansas Citu, 10/26/98

By Opponents — Frank Minnifield (11 yards) at Cleveland, 11/20/88

Blocked Field Goal

By Steelers — Cameron Heyward vs. Cincinnati, 11/1/15 By Opponent - Danieal Manning at Houston, 10/2/11

Blocked Field Goal for a TD

By Steelers - Bob O'Neill (73 yards) vs. Chicago Cards, 10/13/57 By Opponents - Chris Hudson (58 yards) vs. Jacksonville, 9/22/97

Blocked PA

By Steelers - Troy Polamalu vs. Miami, 12/8/13

By Opponents - Matt Stewart vs. Atlanta, 11/10/02

By Steelers - 10/26/14 vs. Indianapolis (Penalty on Andrew Luck enforced in end zone)

By Opponents — 12/19/10 vs. N.Y. Jets (Mewelde Moore tackled in end zone by Jason Taylor)

Two 100-Yard Rushers in Same Game

By Steelers — 9/21/14 at Carolina (Le'Veon Bell 147, LeGarrette Blount 118)

By Opponents - None



> DeAngelo Williams 🚼 rushing TD's 9/20/15 vs. San Francisco

200 Yards Rushina

By Steelers — Le'Veon Bell (204 yards) at Tennessee, 11/17/14 By Opponents — Fred Taylor (234 yards) vs. Jacksonville, 11/19/00

300 Yards Passina

By Steelers - Ben Roethlisberger [349 yards] at Cleveland, 1/3/16 By Opponent — Russell Wilson [345 yards] at Seattle, 11/29/15

400 Yards Passing

By Steelers — Ben Roethlisberger [456 yards] at Seattle, 11/29/15 By Opponent — Carson Palmer [421 yards] vs. Arizona, 10/18/15

By Steelers — Ben Roethlisberger (522 yards) vs. Indianapolis, 10/26/14 By Opponents - None

200 Yards Receiving

By Steelers — Markus Wheaton [201 yards] at Seattle, 11/29/15 By Opponents — A.J. Green (224 yards) at Cincinnati, 12/7/14

By Steelers — Ben Roethlisberger vs. Indianapolis, 12/6/15 By Opponent — Derek Carr vs. Oakland, 11/8/15

Five TD Passe

By Steelers - Ben Roethlisberger vs. Tennessee, 10/9/11 By Opponent - Russell Wilson at Seattle, 11/29/15

Six TD Passes

By Steelers - Ben Roethlisberger vs. Baltimore, 11/2/14 By Opponents — Jim Kelly at Buffalo, 9/8/91

Three TD Receptions

By Steelers — Jerricho Cotchery at New England, 11/3/13 By Opponent — Doug Baldwin at Seattle, 11/29/15

Four TD Receptions

By Steelers — Roy Jefferson vs. Atlanta, 11/3/68 By Opponents - Don Beebe at Buffalo, 9/8/91

By Steelers — DeAngelo Williams vs. San Francisco, 9/20/15 By Opponents - Arlen Harris vs. St. Louis, 10/26/03

Four Field Goals

By Steelers — Chris Boswell at Cincinnati, 12/13/15 By Opponent — Travis Coons at Cleveland, 1/3/16

By Steelers — Kris Brown at Cleveland, 11/11/01 By Opponents — Justin Tucker at Baltimore, 11/28/13

Six Field Goals

By Steelers — Jeff Reed at Jacksonville, 12/1/02 By Opponents — Todd Peterson vs. Seattle, 9/26/99

By Steelers — Darren Perry at Cleveland, 9/11/94 By Opponents — Dick Anderson (4) at Miami, 12/3/73

our Interceptions

By Steelers — Jack Butler vs. Washington, 12/13/53 By Opponents — Dick Anderson at Miami, 12/3/73

By Steelers — James Harrison vs. Indianapolis, 12/6/15 By Opponents - Terrell Suggs at Baltimore, 9/11/11

By Steelers - Joey Porter at Tampa Bay, 10/21/01 By Opponents - Alfred Williams vs. Cincinnati, 10/16/94

Five Sacks

By Steelers - Joe Greene at Houston, 12/10/72

By Opponents — None

REGULAR SEASON Last Time

THE LAST TIME THE STEELERS/OPPONENT...

Gained 500 Yards of Total Offense

By Steelers - 522 [158 rushing, 364 passing]

vs. Indianapolis, 12/6/15

By Opponents - 610 (197 rushing, 413 passing)

at New England, 11/3/13

Limited Team to Under 100 Yards of Total Offer

By Steelers - 98 (81 rushing, 17 passing), 10/29/06 at Oakland

By Opponents - 53 (36 rushing, 17 passing), 9/10/89 vs. Cleveland

Three Interceptions (TEAM By Steelers — at Cincinnati, 12/13/15

By Opponent - vs. Cincinnati, 11/1/15

Four Interceptions (TEAM)

By Steelers - vs. Baltimore, 11/9/97 By Opponent — at Seattle, 11/29/15

By Steelers: 12/5/93 vs. New England By Opponents: 9/26/99 vs. Seattle

Five Takeaways (TEAM)

By Steelers - (7) at Tennessee, 9/19/10, (3 INT, 4 FUM) By Opponents - [5] vs. Chicago, 9/22/13 [2 INT, 3 FUM]

Takeaways (TEAM)

By Steelers - [7] at Tennessee, 9/19/10, [3 INT, 4 FUM] By Opponents - (8) at Cleveland, 11/25/12 (3 INT, 5 FUM)

100-Yard Receivers in Same Game

By Steelers — vs. Indianapolis [A. Brown 118, Bryant 114], 12/6/15 By Opponents - vs. Indianapolis (Stills 162, Hilton 155), 10/26/14

100 Yards Rushing

By Steelers — 12/27/15 at Baltimore [22-110] By Opponent — 12/27/15 at Baltimore [31-121]

By Steelers: 11/17/14 at Tennessee (36-206) By Opponents: 12/16/07 vs. Jacksonville (42-244)

100-Yard Rusher and 100-Yard Receiver

By Steelers - 11/8/15 vs. Oakland [D. Williams 170, A. Brown 284] By Opponents: 11/30/14 vs. New Orleans (Ingram 122, Stills 162)

100-Yard Rusher and Two 100-Yard Receivers

By Steelers — 12/6/15 vs. Indianapolis [D. Williams 134, A. Brown 118, Bryant 114]

By Opponents: 11/3/13 at New England (Ridley 115, Gronkowski 143, Dobson 130)

100-Yard Rusher, 300-Yard Passer and 100-Yard Received

By Steelers - 12/6/15 vs. Indianapolis [D. Williams 134, A. Brown 118, Bryant 114, Roethlisberger 364]

By Opponents: 11/3/13 at New England (Ridley 115, Brady 432, Gronkowski 143, Dobson 130)

100-Yard Rusher, 300-Yard Passer and Two 100-Yard Receivers

By Steelers - 12/6/15 vs. Indianapolis [D. Williams 134, A. Brown 118, Bryant 114, Roethlisberger 364]

By Opponents: 11/3/13 at New England (Ridley 115, Brady 432, Gronkowski 143, Dobson 130)

100-Yard Rusher and 300-Yard Passer

By Steelers - 12/6/15 vs. Indianapolis [D. Williams 134, Roethlisberger 364]

By Opponents: 11/3/13 at New England (Ridley 115, Brady 432)

100-Yard Receiver and 300-Yard Passer

By Steelers — 1/3/16 at Cleveland [A. Brown 187, Roethlisberger 349] By Opponent — 11/29/15 at Seattle [D. Baldwin 145, Wilson 345]

Two 100-Yard Receivers and 300-Yard Passe

By Steelers — 12/6/15 vs. Indianapolis [A. Brown 118, Bryant 114, Roethlisberger 364]

By Opponents: 10/26/14 vs. Indianapolis (Hilton 155, Moncrief 113, Luck 400)

100-Yard Rusher, 100-Yard Receiver, 200-Yard Receiver and 400-Yard Passer

By Steelers: 11/10/02 vs. Atlanta (Zereoue 123, Burress 253, Ward 139, Maddox 473)

By Opponents: None

100-Yard Rusher, Two 100-Yard Receivers and 400-Yard Passer

By Steelers: 11/10/02 vs. Atlanta (Zereoue 123, Burress 253, Ward 139, Maddox 4731

By Opponents: 11/3/13 at New England (Ridley 115, Gronkowski 143, Dobson 130, Brady 432)

Three 100-Yard Receivers and 300-Yard Passer

By Steelers: 12/13/58 vs. Chicago Cardinals (Orr 205, McClairen 139, Tracy 106, Layne 409) By Opponents: 11/10/68 at St. Louis (D. Williams 114, Conrad

133, Smith 105, Hart 353) Three Rushing Touchdown:

Bu Steelers — 9/20/15 vs. San Francisco [D. Williams 3] By Opponents: 10/12/14 at Cleveland (Tate 2, Crowell 1)

our Rushing Touchdown

By Steelers: 1/1/06 Detroit (Bettis 3, Roethlisberger 1) By Opponents: 12/8/85 at San Diego (McGee 2, Anderson 1, Spencer 1)

Five Rushing Touchdowns

By Steelers: 11/3/96 at Kansas City [Bettis 2, Stewart 2, Pegram 1] By Opponents: 12/12/54 at Cleveland (Hanulak 3, Morrison 1,

Three Touchdown Passes

By Steelers — 1/3/16 at Cleveland [Roethlisberger 3] By Opponent — 12/20/15 vs. Denver [Osweiler 3]

our Touchdown Passes

By Steelers - 12/6/15 vs. Indianapolis [Roethlisberger 4] By Opponent — 11/29/15 at Seattle [Wilson 5]

ive Touchdown Passes

By Steelers: 11/2/14 vs. Baltimore (Roethlisberger 6) By Opponent — 11/29/15 at Seattle [Wilson 5]

Six Touchdown Passes

By Steelers: 11/2/14 vs. Baltimore (Roethlisberger 6) By Opponents: 9/8/91 at Buffalo (Kelly 6)

By Steelers — 1/3/16 at Cleveland [7] By Opponents: 11/20/05 vs. Baltimore (6-34)

Seven or more Sacks

By Steelers - 1/3/16 at Cleveland [7] By Opponents: 12/20/09 at Cleveland (8-60)

Opponent Fumble Recoverie

By Steelers: 12/7/14 at Cincinnati (Moats 1, Worilds 1)

By Opponents: 10/26/14 vs. Indianapolis (Adams 1, Studebaker 1)

REGULAR SEASON Last Time

THE LAST TIME THE STEELERS/OPPONENT...

Shutout on Road

By Steelers: 12/24/05 at Cleveland (41-0)

By Opponents: 11/26/06 at Baltimore (0-27)

Shutout at Home

By Steelers: 12/24/11 vs. St. Louis [27-0] By Opponents: 9/3/00 vs. Baltimore (0-16)

Overtime Win away from Pittsburgh

By Steelers: 11/28/10 at Buffalo (19-16) By Opponents: 12/16/12 at Dallas (27-24)

Overtime Win in Pittsburgh

By Steelers: 11/12/12 vs. Kansas City [16-13] By Opponent — 10/1/15 vs. Baltimore (23-20)

40 Points

By Steelers - 12/6/15 vs. Indianapolis [45-10] By Opponents: 11/3/13 at New England (55-31)

POSTSEASON Last Time

50 Points

By Steelers: 10/26/14 vs. Indianapolis (51-34)

By Opponents: 11/3/13 at New England (55-31)

Two-Point Conversion

By Steelers — 1/3/16 at Cleveland [Roethlisberger-Toussaint pass] By Opponent — 9/20/15 vs. San Francisco [Kaepernick-Smith pass]

Missed Point-After-Touchdown Attempt

By Steelers — 11/15/15 vs. Cleveland [Chris Boswell missed kick] By Opponent - 12/20/15 vs. Denver [Brandon McManus missed kick1

THE LAST TIME THE STEELERS/OPPONENT...

By Steelers — Pittsburgh 20, N.Y. Jets 17, AFC Divisional Playoff, 1/15/05 By Opponents — Denver 29, Pittsburgh 23, AFC Wild Card Game, 1/8/12

By Steelers - None

By Opponents — Philadelphia 21, Pittsburgh O, Eastern Division Playoff, 12/21/1947

Kickoff Return for TD

By Steelers - None

By Opponents - None

Punt Return for TD

By Steelers — Santonio Holmes (67 yards) vs. San Diego, AFC Divisional Playoff, 1/11/09

By Opponents — Santana Moss (75 yards) vs. N.Y. Jets, AFC Divisional Playoff, 1/15/05

Interception Return for TD

By Steelers - James Harrison (100 yards) vs. Arizona, Super Bowl XLIII, 2/1/09

By Opponents - Nick Collins (37 yards) vs. Green Bay, Super Bowl XLV, 2/6/11

Fumble Return for TD

By Steelers - William Gay (19 yards) vs. N.Y. Jets, AFC Championship Game, 1/23/11

By Opponents — Cory Redding (13 yards) vs. Baltimore Ravens, AFC Divisional Playoff, 1/15/11

Blocked Punt

By Steelers - Shemarko Thomas, vs. Baltimore, AFC Wild Card Game,

By Opponents - Keith Cash, at Kansas City, AFC Wild Card Game, 1/8/94

Blocked Punt for TD

By Steelers - None

By Opponents — Terry Brown, vs. Minnesota, Super Bowl IX, 1/12/75

Blocked Field Goal

By Opponents — Brian Mitchell, vs. New England, AFC Championship Game, 1/27/02

Blocked Field Goal for TD

By Steelers - None

By Opponents — Antwan Harris (49 yards), vs. New England, AFC Championship Game, 1/27/02

By Steelers — 1/3/15 vs. Baltimore, AFC Wild Card Game, [Punt blocked by Shamarko Thomas out of bounds in end zone) By Opponents — 1/23/11 vs. N.Y. Jets, AFC Championship Game,

Two 100-yard Rushers in Same Game

(Ben Roethlisberger tackled by Mike Devito)

By Steelers — None

By Opponents — None

200 Yards Rushing

By Steelers - None By Opponents - None

300 Yards Passing

By Steelers — Ben Roethlisberger [339] at Denver, AFC Divisional Playoff, 1/17/16

By Opponents — Tim Tebow (316 yards) at Denver, AFC Wild Card Game, 1/8/12

400 Yards Passing

By Steelers - None

By Opponents - None

500 Yards Passing

By Steelers - None

By Opponents - None

200 Yards Receiving

Bu Steelers - None

By Opponents — Demaryius Thomas (204 yards) at Denver, AFC Wild Card Game, 1/8/12

By Steelers — Terry Bradshaw, vs. Dallas, Super Bowl XIII, 1/21/79 By Opponents - Dan Marino, vs. Miami, AFC Championship Game, 1/6/85

POSTSEASON Last Time

THE LAST TIME THE STEELERS/OPPONENT...

Five TD Passes

By Steelers - None

By Opponents — None

Six TD Passes By Steelers - None

By Opponents — None

Three TD Receptions

By Steelers - None

By Opponents - None

Four TD Receptions

By Steelers - None By Opponents - None

Three TDs Rushing

By Steelers — Franco Harris, vs. Buffalo, AFC Divisional Playoff, 12/22/74 By Opponents — Curtis Martin, at New England, AFC Divisional Playoff, 1/5/97

Four Field Goals

By Steelers — Chris Boswell, at Cincinnati, AFC Wild Card Game,

By Opponent — Brandon McManus, at Denver, AFC Divisional Playoff, 1/17/16

Five Field Goals

By Steelers - None

By Opponent — Brandon McManus, at Denver, AFC Divisional Playoff, 1/17/16

Six Field Goals

By Steelers - None

By Opponents - None

Three Interceptions

By Steelers - None By Opponents - None

Four Interceptions

By Steelers - None

By Opponents - None

By Steelers - James Harrison, vs. Baltimore, AFC Divisional Playoff, 1/15/11

By Opponents — Terrell Suggs, vs. Baltimore, AFC Divisional Playoff, 1/15/11

By Steelers - None

By Opponents — None

Sacks

By Steelers - None

By Opponents - None

500 Yards of Total Offense

By Steelers — 526 (225 rushing, 301 passing) vs. Baltimore, AFC Divisional Playoff, 12/19/76

By Opponents — 569 (134 rushing, 435 passing) vs. Miami, AFC Championship Game, 1/6/85

Limited Team to Under 100 Yards of Total Offense

By Steelers - None By Opponents - None

Three Interceptions (TEAM)

By Steelers — vs. Baltimore, AFC Championship Game, 1/18/09 By Opponents — vs. Jacksonville, AFC Wild Card Game, 1/5/08

Four Interceptions (TEAM)

By Steelers - None

By Opponents - None

ive Interceptions (TEAM)

By Steelers - vs. Houston, AFC Championship Game, 1/7/79 By Opponents - None

Five Takeaways (TEAM)

By Steelers — vs. Houston (9), AFC Championship Game, 1/7/79 (5 INT, 4 FUM)

By Opponents - vs. Houston, AFC Championship Game, 1/7/79 (2 INT, 3 FUM)

Six Takeaways (TEAM)

By Steelers — vs. Houston (9), AFC Championship Game, 1/7/79 (5 INT, 4 FUM)

By Opponents - vs. Oakland (8), AFC Championship Game, 1/4/76 (3 INT, 5 FUM)

Two 100–Yard Receivers in Same Game

By Steelers — vs. Cleveland (Ward 11-104, Burress 6-100), AFC Wild Card Game, 1/5/03

By Opponents - vs. Miami (Duper 5-148, Nathan 8-114), AFC Championship Game, 1/6/85

By Steelers – 1/9/16 at Cincinnati, AFC Wild Card Game, [29-167] By Opponent - 1/17/16 at Denver, AFC Divisional Playoff, [33-109]

200 Yards Rushing

By Steelers — 12/29/96 vs. Indianapolis, AFC Wild Card Game,

By Opponents - 12/22/73 at Oakland, AFC Divisional Playoff, (55-232)

100–Yard Rusher and 100–Yard Receiver

By Steelers - 1/15/05 vs. N.Y. Jets, AFC Divisional Playoff, (Bettis 101, Ward 105)

By Opponents - 1/9/83 vs. San Diego, AFC Wild Card Game (Muncie 126, Chandler 124, Winslow 102)

00–Yard Rusher and Two 100–Yard Receivers

By Steelers - None

By Opponents — 1/9/83 vs. San Diego, AFC Wild Card Game (Muncie 126, Chandler 124, Winslow 102)

100–Yard Rusher, 300–Yard Passer

and 100–Yard Receive

By Steelers - None

By Opponents - 1/9/83 vs. San Diego, AFC Wild Card Game (Muncie 126, Fouts 333, Chandler 124, Winslow 102)

100-Yard Rusher, 300-Yard Passer and Two 100–Yard Receiver

By Steelers - None

By Opponents — 1/9/83 vs. San Diego, AFC Wild Card Game (Muncie 126, Fouts 333, Chandler 124, Winslow 102)

00-Yard Rusher and 300-Yard Passe

By Steelers - None

By Opponents - 1/9/83 vs. San Diego, AFC Wild Card Game (Muncie 126, Fouts 333)

POSTSEASON Last Time

THE LAST TIME THE STEELERS/OPPONENT...



Two 100–Yard Receivers and 300–Yard Passer

By Steelers - 1/21/79 vs. Dallas, Super Bowl XIII (Swann 124, Stallworth 115, Bradshaw 318)

By Opponents - 1/9/83 vs. San Diego, AFC Wild Card Game (Fouts 333, Chandler 124, Winslow 102)

100–Yard Rusher, 100–Yard Receiver, 200-Yard Receiver and 400-Yard Passer

By Steelers - None

By Opponents — None

100-Yard Rusher, Two 100-Yard Receivers and 400–Yard Passer

By Steelers - None

By Opponents - None

Three 100–Yard Receivers and 300–Yard Passer

By Steelers - None

By Opponents - None

Three Rushing Touchdowns

By Steelers - 1/11/09 vs. San Diego, AFC Divisional Playoff, (Parker 2, Russell 1)

By Opponents - 1/5/97 at New England, AFC Divisional Playoff (Martin 3)

By Steelers — 12/29/96, vs. Indianapolis, AFC Wild Card Game [Bettis 2, Stewart 2, Witman 1]

By Opponents — 1/1/84 at L.A. Raiders, AFC Divisional Playoff (Allen 2, Hawkins 1, King 1)

By Steelers - 12/29/96, vs. Indianapolis, AFC Wild Card Game (Bettis 2, Stewart 2, Witman 1) By Opponents - None

By Steelers - 1/8/06 at Cincinnati, AFC Wild Card Game (Roethlisberger 3)

By Opponents — 2/6/11 vs. Green Bay, Super Bowl XLV (Rodgers 3)

Four Touchdown Passes

By Steelers — 1/21/79 vs. Dallas, Super Bowl XIII (Bradshaw 4) By Opponents — 1/6/85 vs. Miami, AFC Championship Game (Marino 4)

Five Touchdown Passes By Steelers - None

By Opponents - None

Six Touchdown Passes

By Steelers - None By Opponents - None

Six Sacks

By Steelers - None

By Opponents — 1/15/11 vs. Baltimore, AFC Divisional Playoff (6-34)

Seven or More Sacks

By Steelers - None

By Opponents — 1/9/93 vs. Buffalo, AFC Divisional Playoff (7-52)

Two Opponent Fumble Recoveries

By Steelers - 1/15/11 vs. Baltimore, AFC Divisional Playoff (Clark, Keisel)

By Opponents - 1/15/11 vs. Baltimore, AFC Divisional Playoff (Redding, Reed)

Shutout on Road

By Steelers - None

By Opponents — None Shutout at Home

By Steelers - None

By Opponents — 12/21/47 vs. Philadelphia (21-0), Eastern Division Playoff

By Steelers — 1/31/89 at Houston, AFC Wild Card Game [23-20] By Opponents — 1/8/12 at Denver, AFC Wild Card Game (29-23)

OT Win in Pittsburgh

By Steelers - 1/15/05 vs. N.Y. Jets, AFC Divisional Playoff (20-17)

By Opponents - None

40 Points

By Steelers — 12/29/96 vs. Indianapolis, AFC Wild Card Game [42-14]

By Opponents - 1/23/05 vs. New England, AFC Championship Game (41-27)

50 Points

By Steelers - None

By Opponents - None

Two-Point Conversion

By Steelers — 2/6/11 vs. Green Bay, Super Bowl XLV (Antwaan Randle El run)

By Opponent - 1/17/16 at Denver, AFC Divisional Playoff [Peyton Manning pass to Demaryius Thomas]

Missed Point-After-Touchdown Attempt

By Steelers - 1/18/76 vs. Dallas, Super Bowl X (Roy Gerela kick failed)

By Opponents — 1/20/80 vs. L.A. Rams, Super Bowl XIV (Frank Corral kick failed)

16

AFC Central/North Division PLAYOFF RACES (Week-by-Week)

11-6	, oentin	AL/ 14U1 C	.ii Divis	otoll F	LAIUI	, ,,,,,,	LU (VVC	er by	WEEK					
19	9 80 CENT	RAL DIVISI	ON		19	83 CENT	RAL DIVIS	ION		19	86 CENT	RAL DIVISI	ON	
٧k	CIN	CLE	HOU	PIT	Wk	CIN	CLE	HOU	PIT •	Wk	CIN	CLE	HOU	PIT
1	0-1	0-1	0-1	1-0	1	0-1	0-1	0-1	0-1	1	0-1	0-1	1-0	0-:
2	0-2	0-2	1-1	2-0	2	0-2	1-1	0-2	1-1	2	1-1	1-1	1-1	0-2
3	1-2	1-2	2-1	2-1	3	0-3	2-1	0-3	2-1	3	2-1	1-2	1-2	0-3
4	1-3	2-2	3-1	3-1	4	1-3	3-1	0-4	2-2	4	2-2	2-2	1-3	1-3
5	1-4	2-3	3-2	4-1	5	1-4	3-2	0-5	3-2	5	3-2	3-2	1-4	1
6	2-4	3-3	3-3	4-2	6	1-5	4-2	0-6	4-2	6	4-2	4-2	1-5	1-
7	3-4	4-3	4-3	4-3	7	1-6	4-3	0-7	5-2	7	5-2	4-3	1-6	1-
8	3-5	5-3	5-3	4-4	8	2-6	4-4	0-8	6-2	8	5-3	5-3	1-7	2-
9	3-6	6-3	6-3	5-4	9	3-6	5-4	0-9	7-2	9	6-3	6-3	1-8	3-
LO	3-7	7-3	7-3	6-4	10	4-6	5-5	0-10	8-2	10	6-4	7-3	2-4	3-
11	3-8	7-4	8-4	7-4	11	4-7	6-5	1-10	9-2	11	7-4	7-4	2-9	4-
12	3-9	8-4	8-4	7-5	12	5-7	7-5	1-11	9-3	12	8-4	8-4	3-9	4-
13	4-9	9-4	8-5	8-5	13	5-8	8-5	1-12	9-4	13	8-5	9-4	3-10	4-
14	5-9	10-4	9-5	8-6	14	6-8	8-6	1-13	9-5	14	9-5	10-4	3-11	5-
15	6-9	10-5	10-5	9-6	15	7-8	8-7	2-13	10-5	15	9-5	11-4	4-11	6-
6	6-10	11-5	11-5	9-7	16	7-9	9-7	2-14	10-6	16	10-6	12-4	5-11	6-1
				3-1					10-0	10	10-0	12-4	3-11	0-1
	981 CENTR						RAL DIVIS					RAL DIVISI		
۷k	CIN •	CLE	HOU	PIT	Wk	CIN	CLE	HOU	PIT•	Wk	CIN	CLE	HOU	PI
1	1-0	0-1	1-0	0-1	1	0-1	0-1	0-1	0-1	1	1-0	0-1	1-0	1-
2	2-0	0-2	2-0	0-2	2	0-2	0-2	0-2	1-1	2	1-1	1-1	1-1	1-
3	2-1	1-2	2-1	1-2	3	0-3	0-3	0-3	2-1	3	Game Cano	celed (NFL	Player Str	rike)
4	3-1	2-2	2-2	2-2	4	0-4	1-3	0-4	2-2	4	1-2	2-1	2-1	2-
5	3-2	2-3	3-2	3-2	5	0-5	1-4	0-5	3-2	5	2-2	2-2	3-1	2-
6	4-2	2-4	4-2	4-2	6	1-5	1-5	0-6	3-3	6	2-3	3-2	3-2	3-
7	5-2	3-4	4-3	4-3	7	1-6	1-6	0-7	4-3	7	2-4	4-2	4-2	4-
8	5-3	4-4	4-4	5-3	8	2-6	1-7	0-8	4-4	8	2-5	4-3	5-2	4-
9	6-3	4-5	4-5	5-4	9	3-6	1-8	0-9	5-4	9	2-6	5-3	5-3	5-
LO	7-3	4-6	5-5	5-5	10	3-7	2-8	0-10	6-4	10	3-6	6-3	6-3	5-
11	8-3	5-6	5-6	6-5	11	4-7	2-9	1-10	6-5	11	3-7	7-3	6-4	6-
12	9-3	5-7	5-7	7-5	12	4-8	3-9	2-10	6-6	12	3-8	7-4	6-5	6-
13	10-3	5-8	5-8	8-5	13	5-8	4-9	2-11	7-6	13	4-8	7-5	7-5	7-
L3 L4	10-3	5-6	6-8	8-6	14	6-8	4-10	3-11	7-7	14	4-9	8-5	7-6	8-
L4 L5	11-4	5-10	6-9	8-7	15	7-8	4-10	3-11	8-7	15	4-9	9-5	8-6	8-
15 16	12-4	5-10	7-9	8-8	16	8-8	5-11	3-12	9-7	16	4-10	10-5	9-6	8-
														_
	982 CENTR						RAL DIVIS					RAL DIVISI		
/k	CIN	CLE	HOU	PIT	Wk	CIN	CLE	HOU	PIT	Wk	CIN	CLE	HOU	PI
1	1-0	1-0	0-1	1-0	1	0-1	0-1	1-0	1-0	1	1-0	1-0	1-0	1-
2	1-1	1-1	1-1	2-0	2	0-2	1-1	1-1	1-1	2	2-0	1-1	2-0	1-
3			FL Player:		3	0-3	1-2	1-2	2-1	3	3-0	2-1	2-1	1-
4			FL Player:		4	1-3	2-2	1-3	2-2	4	4-0	2-2	3-1	1-
5	Games Ca	nceled (N	FL Player:	Strike)	5	1-4	3-2	1-4	2-3	5	5-0	3-2	3-2	1-
6	Games Ca	nceled (N	FL Player	Strike)	6	2-4	4-2	1-5	2-4	6	6-0	3-3	4-2	1-
7	Games Ca	nceled (N	FL Player	Strike)	7	2-5	4-3	2-5	3-4	7	6-1	4-3	5-2	1-
8	Games Ca	nceled (N	FL Player	Strike)	8	3-5	4-4	3-5	3-5	8	7-1	5-3	5-3	2-
9			FL Player		9	4-5	4-5	4-5	4-5	9	7-2	6-3	6-3	2-
.0	2-1	2-1	1-2	3-0	10	5-5	4-6	4-6	5-5	10	8-2	6-4	7-3	2-
1	3-1	2-2	1-3	3-1	11	5-6	5-6	4-7	6-5	11	8-3	6-5	7-4	2-
2	4-1	2-3	1-4	4-1	12	5-7	6-6	5-7	6-6	12	9-3	7-5	8-4	2-1
13	5-1	2-4	1-5	4-2	13	6-7	7-6	5-8	6-7	13	10-3	8-5	9-4	3-1
4	5-2	3-4	1-6	4-2	14	7-7	7-7	5-9	6-8	14	11-3	9-5	9-5	4-1
5	6-2	4-4	1-7	5-3	15	7-8	8-7	5-10	7-8	15	11-3	9-5	10-5	
15	7.2	4-4 4 E	1-7	5-3	16	7-8 7.0	8-7	5-10	7-8 7.0	15	11-4	10.6	10-5	4-1

4-5

1-8 6-3 16

7-9

8-8

5-11

7-9

16

12-4

10-6

10-6 5-11

$\textbf{AFC Central/North Division PLAYOFF RACES} \ (Week-by-Week)$

76	OR OFNE	RAL DIVISI	ON		170	O O OFNIT	RAL DIVIS	ION		170	O E or	NTDAL	DIVISION		
	CIN	CLE •	HOU•	PIT	Wk	CIN	CLE	HOU®	PIT		CIN		HOU		PIT
Wk 1	0-1	1-0	0-1	0-1	WK 1	1-0	0-1	0-1	1-0	Wk 1	1-0	0-1	1-0	JAX 0-1	1-0
2	1-1	2-0	1-1	0-2	2	2-0	0-2	1-1	2-0	2	2-0	1-1	1-1	0-2	2-0
3	2-1	2-1	1-1	0-2	3	2-1	1-2	2-1	3-0	3	2-1	1-2	1-2	0-3	2-1
4	3-1	3-1	2-2	2-2	4	2-2	1-3	3-1	3-1	4	2-2	2-2	2-2	0-4	2-2
5	4-1	3-2	2-3	2-3	5	2-3	2-3	4-1	3-2	5	2-3	2-3	2-3	1-4	3-2
6	4-2	3-3	3-3	3-3	6	2-4	3-3	4-2	4-2	6	2-4	2-4	2-4	2-4	3-3
7	4-3	4-3	4-3	3-4	7	2-5	4-3	5-2	5-2	7	3-4	2-5	2-5	2-5	3-4
8	5-3	5-3	4-4	4-4	8	3-5	4-4	5-3	6-2	8	3-5	3-5	3-5	3-5	4-4
9	5-4 5-5	6-3 7-3	5-4 6-4	4-5 4-6	9 10	4-5 4-6	5-4 5-5	5-4 6-4	6-3 7-3	9 10	3-6 4-6	4-5 4-6	4-5 4-6	3-6 3-7	5-4 6-4
11	6-5	7-3-1	7-4	5-6	11	4-6	5-5 5-6	6-5	8-3	11	4-6	4-6	4-6	3-8	7-4
12	6-6	7-3-1	7-4	6-6	12	4-7	6-6	7-5	9-3	12	5-7	5-7	5-7	3-9	8-4
13	7-6	7-5-1	8-5	6-7	13	4-9	7-6	8-5	10-3	13	5-8	5-8	5-8	3-10	9-4
14	7-7	7-6-1	9-5	7-7	14	4-10	7-7	8-6	10-4	14	6-8	5-9	5-9	3-11	10-4
15	8-7	8-6-1	9-6	8-7	15	5-10	7-8	9-6	10-5	15	6-9	6-9	6-9	3-12	11-4
16	8-8	9-6-1	9-7	9-7	16	5-11	7-9	10-6	11-5	16	7-9	7-9	7-9	4-12	11-5
19	90 CENT	RAL DIVISI	NN		19	93 CENT	RAL DIVIS	INN		19	96 CF	NTRAI	DIVISION		
Wk	CINO	CLE	HOU	PIT	Wk	CIN	CLE	HOU®	PIT	Wk	CIN	BAL	HOU	JAX•	PIT
1	1-0	1-0	0-1	0-1	1	0-1	1-0	0-1	0-1	1	0-1	1-0	0-1	1-0	0-1
2	2-0	1-1	0-2	1-1	2	0-2	2-0	1-1	0-2	2	0-2	1-1	1-1	1-1	1-1
3	3-0	1-2	1-2	1-2	3	0-3	3-0	1-2	1-2	3	1-2	1-2	2-1	1-2	2-1
4	3-1	1-3	2-2	1-3	4	0-4	3-1	1-3	2-2	4	1-3	2-2	2-2	1-3	3-1
5	4-1	2-3	2-3	2-3	5	0-5	3-2	1-4	3-2	5	1-4	2-3	3-2	2-3	4-1
6	4-2	2-4	3-3	3-3	6	0-6	4-2	2-4	4-2	6	1-5	2-4	4-2	2-4	5-1
7	5-2	2-5	4-3	3-4	7	0-7	5-2	3-4	4-3	7	1-6	2-5	5-2	3-4	5-2
8	5-3	2-6	4-4	4-4	8	0-8	5-3	4-4	5-3	8	2-6	3-5	5-3	3-5	6-2
9	5-4 6-4	2-7 2-8	4-5 5-5	5-4 5-5	9 10	0-9 0-10	5-4 5-5	5-4 6-4	6-3 6-4	9 10	3-6 4-6	3-6 3-7	5-4 6-4	3-6 4-6	7-2 7-3
11	6-5	2-0	6-5	6-5	11	1-10	5-5 5-6	7-4	6-5	11	4-6	3-r	6-5	4-6	8-3
12	7-5	2-10	6-6	6-6	12	1-11	6-6	8-4	7-5	12	5-7	3-9	6-6	5-7	9-3
13	7-6	2-11	7-6	7-6	13	1-12	6-7	9-4	8-5	13	5-8	4-9	7-6	6-7	9-4
14	7-7	3-11	8-6	8-6	14	2-12	6-8	10-4	8-6	14	6-8	4-10	7-7	7-7	10-4
15	8-7	3-12	8-7	9-6	15	3-12	7-8	11-4	8-7	15	7-8	4-11	7-8	8-7	10-5
16	9-7	3-13	9-7	9-7	16	3-13	7-9	12-4	9-7	16	8-8	4-12	8-8	9-7	10-6
19	91 CENTI	RAL DIVISI	ON		19	94 CENT	RAL DIVIS	ION		19	97 CE	NTRAL	DIVISION		
Wk	CIN	CLE	HOU	PIT	Wk	CIN	CLE	HOU	PIT	Wk	CIN	BAL	JAX•	TEN	PIT•
1	0-1	0-1	1-0	1-0	1	0-1	1-0	0-1	0-1	1	1-0	0-1	1-0	1-0	0-1
2	0-2	1-1	2-0	1-1	2	0-2	1-1	0-2	1-1	2	1-1	1-1	2-0	1-1	1-1
3	0-3	2-1	3-0	2-1	3	0-3	2-1	0-3	2-1	3	1-2	2-1	3-0	1-2	1-2
4	0-4	2-2	3-1	2-2	4	0-4	3-1	1-3	2-2	4	1-3	3-1	3-1	1-3	2-2
5	0-5	2-3	4-1	3-2	5	0-5	4-1	1-4	3-2	5	1-4	3-2	4-1	1-4	3-2
6	0-6 0-7	2-4 3-4	5-1 6-1	3-3 3-4	6	0-6 0-7	5-1 6-1	1-5 1-6	4-2 5-2	6	1-5 1-6	3-3 3-4	5-1 5-2	2-4 3-4	4-2 5-2
8	0-7	3-4 4-4	6-1 7-1	3-4	8	0-7 0-8	6-1 6-2	1-b 1-7	5-2	8	1-b 1-7	3-4 4-4	5-2	3-4 4-4	6-2
9	1-8	4-4	7-2	3-5	9	1-8	7-2	1-7	6-3	9	2-7	4-4	6-3	4-4	6-3
10	1-9	4-6	8-2	4-6	10	2-8	8-2	1-9	7-3	10	3-7	4-6	7-3	5-5	7-3
11	1-10	4-7	9-2	4-7	11	2-9	8-3	1-10	8-3	11	3-8	4-6-1	8-3	5-6	8-3
12	1-11	5-7	9-3	5-7	12	2-10	9-3	1-11	9-3	12	4-8	4-7-1	8-4	6-6	8-4
13	2-11	6-7	9-4	5-8	13	2-11	9-4	1-12	10-3	13	4-9	4-8-1	9-4	7-6	9-4
14	2-12	6-8	10-4	5-9	14	2-12	10-4	1-13	11-3	14	5-9	5-8-1	9-5	7-7	10-4
15	2-13	6-9	11-4	6-9	15	2-13	10-5	1-14	12-3	15	6-9	6-8-1	10-5	7-8	11-4
16	3-13	6-10	11-5	7-9	16	3-13	11-5	2-14	12-4	16	7-9	6-9-1	11-5	8-8	11-5

AFC Central/North Division PLAYOFF RACES (Week-by-Week)

		,,,,,,,,,,,,,,,,,,,,,,,,,,,,,,,,,,,,,,,	.,,,,,,			•				(110	, o n o	y	0011)					
1.	998 (CENTR	AL DIV	ISION			2	001 (ENTR	AL DIV	ISION			20	04 NORT	H DIVISIO	N	
Wk	CII	N R	AL J	AX •	TEN	PIT	Wk	CIN	CI F	BAL •	JAX	TEN	PIT•	Wk	BAL	CIN	CLE	PIT
1	0-:		I-1	1-0	1-0	1-0	1	1-0	0-1	1-0	1-0	0-1		1	0-1	0-1	1-0	1-0
2	1-:		-1	2-0	1-1	2-0	2	2-0	1-1	1-1	2-0	0-2		2	1-1	1-1	1-1	1-1
3	1-7	2 1	-2	3-0	1-2	2-1	3	2-1	2-1	2-1	2-1	Bye		3	2-1	1-2	1-2	2-1
4	1-3	3 2	-2	4-0	1-3	3-1	4	2-2	3-1	3-1	2-2	0-3	2-1	4	2-2	1-3	2-2	3-1
5	2-3		-3	5-0	2-3	3-2	5	3-2	3-2	3-2	Bye	1-3		5	3-2	Bye	2-3	4-1
6	2-4		-4	5-1	3-3	4-2	6	3-3	4-2	3-3	2-3	2-3		6	Bye	1-4	3-3	5-1
7	2-!		-5	5-2	3-4 4-4	5-2	7	4-3	Bye 4-3	4-3	2-4	2-4		7	4-2 4-3	2-4	3-4	Bye
8	2-1		-6 -6	6-2 7-2	5-4	5-3 6-3	9	Bye 4-4	4-3	5-3 6-3	3-5	3-4 3-5		9	4-3 5-3	2-5 3-5	Bye 3-5	6-1 7-1
10	2-1		-0 -7	8-2	6-4	6-4	10	4-5	5-4	6-4	3-6	4-5		10	6-3	4-5	3-6	8-1
11	2-9		-7	8-3	6-5	7-4	11	4-6	6-4	7-4	3-7	4-6		11	7-3	4-6	3-7	9-1
12	2-10		-7	9-3	6-6	7-5	12	4-7	6-5	8-4	3-8	5-6		12	7-4	5-6	3-8	10-1
13	2-1	1 5	-8 1	10-3	7-6	7-6	13	4-8	6-6	Bye	4-8	5-7	10-2	13	7-5	6-6	3-9	11-1
14	2-17	2 5	-9 1	10-4	8-6	7-7	14	4-9	6-7	8-5	5-8	6-7	11-2	14	8-5	6-7	3-10	12-1
15	3-17			10-5	8-7	7-8	15	4-10	6-8	9-5	6-8	7-7		15	8-6	6-8	3-11	13-1
16	3-13	3 6-:	10 :	11-5	8-8	7-9	16	5-10	7-8	9-6	6-9	7-8		16	8-7	7-8	3-12	14-1
	000						17	6-10	7-9	10-6	6-10	7-9	13-3	17	9-7	8-8	4-12	15-1
1	999		AL DIV	ISION			9	002	IODTI	DIVIE	ION			20	OF NORT	H DIVISIO	M	
Wk	CIN	CLE		JAX •		PIT												
1	0-1	0-1	0-1	1-0	1-0	1-0	Wk	BA		CIN		LE•	PIT •	Wk	BAL	CIN	CLE	PIT•
2	0-2	0-2	0-2 1-2	2-0 2-1	2-0 3-0	2-0 2-1	1 2	0	-1	0-1 0-2		-1 -1	0-1 0-2	1 2	0-1 0-2	1-0 2-0	0-1 1-1	1-0 2-0
4	1-3	0-3	2-2	3-1	3-0	2-2	3	Bu		0-2		-1 -1	Bye	3	Bye	3-0	1-1	2-0
5	1-4	0-5	2-3	4-1	4-1	2-3	4		-2	0-4		-2	1-2	4	1-2	4-0	Bye	Bye
6	1-5	0-6	Bye	5-1	Bye	3-3	5	2		0-5		-3	1-3	5	1-3	4-1	2-2	3-1
7	1-6	0-7	2-4	Bye	5-1	4-3	6	2	-3	0-6	2	-4	2-3	6	2-3	5-1	2-3	3-2
8	1-7	1-7	2-5	6-1	6-1	Bye	7	3		Bye		-4	3-3	7	2-4	5-2	2-4	4-2
9	1-8	1-8	3-5	7-1	6-2	5-3	8	3.		0-7		-4	4-3	8	2-5	6-2	2-5	5-2
10	1-9	2-8	3-6	8-1	7-2	5-4	9	3		1-7		-5	5-3	9	2-6	7-2	3-5	6-2
11 12	1-10 2-10	2-9 2-10	4-6 4-7	9-1 10-1	8-2 9-2	5-5 5-6	10 11		-5 -6	1-8 1-9	B		5-3-1 5-4-1	10 11	2-7 3-7	Bye 7-3	3-6 4-6	7-2 7-3
13		2-10	5-7	11-1	9-2	5-7	12		-6	1-10			6-4-1	12	3-r 3-8	8-3	4-6	7-4
14	4-10		6-7	12-1	10-3	5-8	13		-6	1-11			7-4-1	13	4-8	9-3	4-8	7-5
15		2-13	7-7	13-1	11-3	5-9	14	6		1-12			7-5-1	14	4-9	10-3	4-9	8-5
16	4-11	2-14	8-7	13-2	12-3	6-9	15	7	-7	1-13	7	-7 8	8-5-1	15	5-9	11-3	5-9	9-5
17	4-12	Bye	8-8	14-2	13-3	6-10	16		-8	2-13			9-5-1	16	6-9	11-4	5-10	10-5
							17	7	.9	2-14	9	-7 10	0-5-1	17	6-10	11-5	6-10	11-5
2	000	CENTR	AL DIV	ISION				000	IODTI	DIVIO				0.0	OC HODE			
Wk	CIN		BAL		TEN •	PIT		003								H DIVISIO		
1	Bye	0-1	1-0	1-0	0-1	0-1	Wk		AL•	CIN		LE	PIT	Wk	BAL•	CIN	CLE	PIT
2	0-1	1-1	2-0	1-1	1-1	Bye	1		-1	0-1		-1	1-0	1	1-0	1-0	0-1	1-0
3	0-2	2-1	2-1 3-1	2-1 2-2	Bye 2-1	0-2 0-3	3	2	-1	0-2 0-3		-2 -2	1-1 2-1	2	2-0 3-0	2-0 3-0	0-2 0-3	1-1 1-2
5	0-3	2-2	4-1	2-2	3-1	1-3	4	2		1-3		-2 -3	2-2	4	4-0	3-0	1-3	Bye
6	0-5	2-4	5-1	2-4		2-3	5	Bı		1-4		-3	2-3	5	4-1	Bye	1-4	1-3
7	0-6	2-5	5-2	2-5	5-1	3-3	6	3		Bye		-3	2-4	6	4-2	3-2	Bye	2-3
8	1-6	2-6	5-3	2-6	6-1	4-3	7	3	-3	2-4	3	-4	Bye	7	Bye	4-2	1-5	2-4
9	2-6	2-7	5-4	3-6	7-1	5-3	8		-3	3-4		-5	2-5	8	5-2	4-3	2-5	2-5
10	2-7	2-8	6-4	Bye	8-1	5-4	9		-3	3-5	B		2-6	9	6-2	4-4	2-6	2-6
11	2-8	3-8	7-4	3-7	8-2	5-5	10	5-		4-5		-6	3-6	10	7-2	4-5	3-6	3-6
12	2-9	3-9	8-4	4-7	9-2	5-6	11	5.		5-5		-6	3-7	11	8-2	5-5	3-7	4-6
13 14	2-10 3-10		9-4 Bye	5-7 6-7	9-3 10-3	6-6 7-6	12 13	6	·5 ·5	6-5 7-5		-7 -8	4-7 4-8	12 13	9-2 9-3	6-5 7-5	3-8 4-8	4-7 5-7
	3-10		10-4	7-7	11-3	7-7	14	8		7-6		-o -9	5-8	14	10-3	8-5	4-6	6-7
	4-11		11-4	7-8	12-3	8-7	15	8		8-6	4-:		5-9	15	11-3	8-6	4-10	7-7
_	_					-	-											

17 4-12 Bye 12-4 7-9 13-3 9-7

16

17

9-6

10-6

8-7

8-8 5-11

4-11

6-9 16 12-3

6-10 17 8-7

8-8

13-3

4-11

4-12

7-8

8-8

AFC Central/North Division PLAYOFF RACES (Week-by-Week)

20	O7 NOR	TH DIVISION	N		20	D10 NORTI	H DIVISIOI	١		20	713 NOR	TH DIVISION	I	
Wk	BAL	CIN	CLE	PIT •	Wk	BAL•	CIN	CLE	PIT	Wk	BAL	CIN	CLE	PIT
1	0-1	1-0	0-1	1-0	1	1-0	0-1	0-1	1-0	1	0-1	0-1	0-1	0-1
2	1-1	1-1	1-1	2-0	2	1-1	1-1	0-2	2-0	2	1-1	1-1	0-2	0-2
3	2-1	1-2	1-2	3-0	3	2-1	2-1	0-3	3-0	3	2-1	2-1	1-2	0-3
4 5	2-2 3-2	1-3 Bye	2-2 2-3	3-1 4-1	4	3-1 4-1	2-2 2-3	1-3 1-4	3-1 Bye	4	2-2 3-2	2-2 3-2	2-2 3-2	0-4 Bye
6	4-2	1-4	3-3	Bye	6	4-1	Bye	1-5	4-1	6	3-2	4-2	3-2	1-4
7	4-3	2-4	Bye	4-2	7	5-2	2-4	2-5	5-1	7	3-4	5-2	3-4	2-4
8	Bye	2-5	4-3	5-2	8	Bye	2-5	Bye	5-2	8	Bye	6-2	3-5	2-5
9	4-4	2-6	5-3	6-2	9	6-2	2-6	3-5	6-2	9	3-5	6-3	4-5	2-6
10	4-5	3-6	5-4	7-2	10	6-3	2-7	3-6	6-3	10	4-5	6-4	Bye	3-6
11 12	4-6 4-7	3-7 4-7	6-4 7-4	7-3 8-3	11 12	7-3 8-3	2-8 2-9	3-7 4-7	7-3 8-3	11 12	4-6	7-4	4-6 4-7	4-6 5-6
13	4-7	4-7 4-8	7-4 7-5	9-3	13	8-3 8-4	2-9	4-7 5-7	9-3	13	5-6 6-6	Bye 8-4	4-7	5-6 5-7
14	4-9	5-8	8-5	9-4	14	9-4	2-10	5-8	10-3	14	7-6	9-4	4-9	5-8
15	4-10	5-9	9-5	9-5	15	10-4	3-11	5-9	10-4	15	8-6	9-5	4-10	6-8
16	4-11	6-9	9-6	10-5	16	11-4	4-11	5-10	11-4	16	8-7	10-5	4-11	7-8
17	5-11	7-9	10-6	10-6	17	12-4	4-12	5-11	12-4	17	8-8	11-5	4-12	8-8
20	08 NOR	TH DIVISIO	N		20	J11 NORTH	H DIVISION			20	014 NOR	TH DIVISION	I	
Wk	BAL.	CIN	CLE	PIT •	Wk	BAL•	CIN	CLE	PIT•	Wk	BAL.	CIN	CLE	PIT •
1	1-0	0-1	0-1	1-0	1	1-0	0-1	0-1	0-1	1	0-1	1-0	0-1	1-0
2	Bye	0-2	0-2	2-0	2	1-1	1-1	1-1	1-1	2	1-1	2-0	1-1	1-1
3	2-0	0-3	0-3	2-1	3	2-1	1-2	2-1	2-1	3	2-1	3-0	1-2	2-1
4	2-1	0-4	1-3	3-1	4	3-1	2-2	2-2	2-2	4	3-1	Bye	Bye	2-2
5 6	2-2 2-3	0-5 0-6	Bye 2-3	4-1 Bye	5 6	Bye 4-1	3-2 4-2	Bye 2-3	3-2 4-2	5 6	3-2 4-2	3-1 3-1-1	2-2 3-2	3-2 3-3
7	3-3	0-6	2-3	5-1	7	4-1	Bye	3-3	5-2	7	5-2	3-1-1	3-2	3-3 4-3
8	4-3	0-8	3-4	5-2	8	5-2	5-2	3-4	6-2	8	5-3	4-2-1	4-3	5-3
9	5-3	1-8	3-5	6-2	9	6-2	6-2	3-5	6-3	9	5-4	5-2-1	5-3	6-3
10	6-3	Bye	3-6	6-3	10	6-3	6-3	3-6	7-3	10	6-4	5-3-1	6-3	6-4
11	6-4	1-8-1	4-6	7-3	11	7-3	6-4	4-6	Bye	11	Bye	6-3-1	6-4	7-4
12	7-4	1-9-1	4-7	8-3	12	8-3	7-4	4-7	8-3	12	7-4	7-3-1	7-4	Bye
13 14	8-4 9-4	1-10-1 1-11-1	4-8 4-9	9-3 10-3	13 14	9-3 10-3	7-5 7-6	4-8 4-9	9-3 10-3	13 14	7-5 8-5	8-3-1 8-4-1	7-5 7-6	7-5 8-5
15	9-4	2-11-1	4-10	11-3	15	10-3	8-6	4-10	10-3	15	9-5	9-4-1	7-7	9-5
16	10-5	3-11-1	4-11	11-4	16	11-4	9-6	4-11	11-4	16	9-6	10-4-1	7-8	10-5
17	11-5	4-11-1	4-12	12-4	17	12-4	9-7	4-12	12-4	17	10-6	10-5-1	7-9	11-5
20	109 NOR	TH DIVISIO	N		20	D12 NORTI	H DIVISION	l		20	715 NOR	TH DIVISION		
Wk	BAL.	CIN	CLE	PIT	Wk	BAL•	CIN	CLE	PIT	Wk	BAL	CIN •	CLE	PIT
1	1-0	0-1	0-1	1-0	1	1-0	0-1	0-1	0-1	1	0-1	1-0	0-1	0-1
2	2-0	1-1	0-2	1-1	2	1-1	1-1	0-2	1-1	2	0-2	2-0	1-1	1-1
3	3-0	2-1	0-3	1-2	3	2-1	2-1	0-3	1-2	3	0-3	3-0	1-2	2-1
4	3-1	3-1	0-4	2-2	4	3-1	3-1	0-4	Bye	4	1-3	4-0	1-3	2-2
5 6	3-2 3-3	4-1 4-2	1-4 1-5	3-2 4-2	5 6	4-1 5-1	3-2 3-3	0-5 1-5	2-2 2-3	5 6	1-4 1-5	5-0 6-0	2-3 2-4	3-2 4-2
7	Bye	5-2	1-5	5-2	7	5-1	3-4	1-5	3-3	7	1-5	Bye	2-4	4-2
8	4-3	Bye	1-7	Bye	8	Bye	Bye	2-6	4-3	8	2-6	7-0	2-6	4-4
9	4-4	6-2	Bye	6-2	9	6-2	3-5	2-7	5-3	9	Bye	8-0	2-7	5-4
10	5-4	7-2	1-8	6-3	10	7-2	4-5	Bye	6-3	10	2-7	8-1	2-8	6-4
11	5-5	7-3	1-9	6-4	11	8-2	5-5	2-8	6-4	11	3-7	8-2	Bye	Bye
12	6-5	8-3	1-10	6-5	12	9-2	6-5	3-8	6-5	12	4-7	9-2	2-9	6-5
13	6-6	9-3	1-11	6-6	13	9-3	7-5	4-8	7-5	13	4-8	10-2	2-10	7-5
14 15	7-6 8-6	9-4 9-5	2-11 3-11	6-7 7-7	14 15	9-4 9-5	7-6 8-6	5-8 5-9	7-6 7-7	14 15	4-9 4-10	10-3 11-3	3-10 3-11	8-5 9-5
16	8-7	10-5	3-11 4-11	8-7	16	9-5 10-5	9-6	5-9	7-7	16	5-10	11-3	3-11	9-5 9-6
17	9-7	10-6	5-11	9-7	17	10-6	10-6	5-11	8-8	17	5-11	12-4	3-12	10-6

STEELERS Quarterback Records

OUART	ERBACK STARTIN	G RECOR	ns		
Year	Player	Record	Year	Player	Record
1969	Terry Hanratty	0-5	1993	Neil O'Donnell	9-6
1970	Terry Bradshaw	3-5	1000	Mike Tomczak	Ω-1
10.0	Terry Hanratty	2-4	1994	Neil O'Donnell	10-4
1971	Terry Bradshaw	5-8	1334	Mike Tomczak	2-0
13/1	Terry Hanratty	1-0	1995	Neil O'Donnell	9-3
1972	Terry Bradshaw	11-3	1333	Mike Tomczak	2-2
1973	Terry Bradshaw	8-1	1996	Mike Tomczak	10-5
1313	Terry Hanratty	2-2	1330	Jim Miller	0-1
	Joe Gilliam	0-1	1997	Kordell Stewart	11-5
1974	Terru Bradshaw	5-2	1998	Kordell Stewart	7-9
1974					
	Terry Hanratty	1-0	1999	Kordell Stewart	5-6
	Joe Gilliam	4-1-1		Mike Tomczak	1-4
1975	Terry Bradshaw	12-2	2000	Kordell Stewart	7-4
1976	Mike Kruczek	6-0		Kent Graham	2-3
	Terry Bradshaw	4-4	2001	Kordell Stewart	13-3
1977	Terry Bradshaw	9-5	2002	Tommy Maddox	8-3-1
1978	Terry Bradshaw	14-2		Kordell Stewart	2-2
1979	Terry Bradshaw	12-4	2003	Tommy Maddox	6-10
1980	Terry Bradshaw	9-6	2004	Ben Roethlisberger	13-0
	Cliff Stoudt	0-1		Tommy Maddox	2-1
1981	Terry Bradshaw	8-6	2005	Ben Roethlisberger	9-3
	Mark Malone	0-2		Charlie Batch	2-0
1982	Terry Bradshaw	6-3		Tommy Maddox	0-2
1983	Cliff Stoudt	9-6	2006	Ben Roethlisberger	7-8
	Terry Bradshaw	1-0		Charlie Batch	1-0
1984	Mark Malone	6-3	2007	Ben Roethlisberger	10-5
	David Woodley	3-4		Charlie Batch	0-1
1985	David Woodley	4-2	2008	Ben Roethlisberger	12-4
	Mark Malone	3-5	2009	Ben Roethlisberger	9-6
	Scott Campbell	0-2		Dennis Dixon	0-1
1986	Mark Malone	6-8	2010	Ben Roethlisberger	9-3
	Bubby Brister	0-2		Dennis Dixon	2-0
1987	Mark Malone	6-6		Charlie Batch	1-1
	Steve Bono	2-1	2011	Ben Roethlisberger	11-4
1988	Bubby Brister	4-9		Charlie Batch	1-0
1000	Todd Blackledge	1-2	2012	Ben Roethlisberger	7-6
1989	Bubby Brister	8-6	LUIL	Charlie Batch	1-1
1000	Todd Blackledge	1-1		Byron Leftwich	0-1
1990	Bubby Brister	9-7	2013	Ben Roethlisberger	8-8
1991	Bubby Brister	5-7	2013	Ben Roethlisberger	11-5
1331	Neil O'Donnell	3-3 2-6	2014	Ben Roethlisberger	7-4
1992	Neil O'Donnell	9-3	2013	Mike Vick	2-1
1995		9-3 2-2			
	Bubby Brister	2-2		Landry Jones	1-1



QUARTERBACK CAREER REC	ORDS
Ben Roethlisberger (2004-15) 1	13-56
Terry Bradshaw (1970-83)	07-51
Kordell Stewart (1995-02)	45-29
Neil O'Donnell (1990-95)	39-22
Bubby Brister (1986-92)	28-29
Mark Malone (1981-87)	21-24
Tommy Maddox (2002-05) 1	6-16-1
Mike Tomczak (1993-99)	15-12
Cliff Stoudt (1977-83)	9-7
David Woodley (1984-85)	7-6
Mike Kruczek (1976-79)	6-0
Charlie Batch (2002-12)	6-3
Terry Hanratty (1969-75)	6-11
Joe Gilliam (1972-75)	4-2-1
Mike Vick (2015)	2-1
Dennis Dixon (2008-11)	2-1
Steve Bono (1987-88)	2-1
Kent Graham (2000)	2-3
Todd Blackledge (1988-89)	2-3
Landry Jones (2015)	1-1
Byron Leftwich (2008, 2010-2012) 0-1
Jim Miller (1995-96)	0-1
Scott Campbell (1984-86)	0-2

STEELERS Attendance

STEE	LERS YEAR	LY ATTENDANO	E FIGURES/AVE	E rage (regularsi	EASON)		
Year	Games	Home Total	Home Avg.	Away Total	Away Avg.	Yearly Total	Yearly Avg
1933	11•	57,000	11,400	42,500	8,500	99,500	9,500
1934	12	85,834	14,306	63,200	10,533	149,034	12,419
1935	12	87,421	12,489	55,000	11,000	142,421	11,868
1936	12	90,464	18,093	78,747	11,250	169,211	14,101
1937	10	79,629	13,272	68,282	17,071	147,911	14,791
1938	11•	63,999	12,800	91,441	18,288	155,440	15,544
1939	11	37,378	7,476	105,328	17,555	142,706	12,973
1940	11	101,988	20,398	103,683	17,281	205,671	18,697
1941	11	81,129	16,226	134,233	22,372	215,362	19,579
1942	11	86,017	17,203	96,353	16,059	182,369	16,579
1943	10•			•			•
	10	129,347	21,558	107,865	26,966	237,212	23,721
1944		69,670	13,934	135,988	27,198	205,658	20,566
1945	10	95,765	19,153	149,887	29,977	245,652	24,565
1946	11	176,827	35,365	158,916	26,486	335,743	30,522
1947	13	243,271	34,753	198,628	33,105	441,899	33,992
1948	12	174,726	29,121	118,892	19,815	293,618	24,468
1949	12	152,767	25,461	123,672	20,612	276,439	23,037
1950	12	158,134	26,356	143,298	23,883	301,432	25,119
1951	12	134,126	22,354	106,925	17,821	241,051	20,088
1952	12	134,669	22,445	187,898	31,316	322,567	26,881
1953	12	157,830	26,305	155,466	25,911	313,296	26,108
1954	12	182,648	30,441	141,070	23,512	323,718	26,977
1955	12	176,496	29,416	201,711	33,619	378,207	31,517
1956	12	170,267	28,378	211,563	35,261	381,830	31,819
1957	12	168,957	28,160	197,898	32,983	366,855	30,571
1958	12	140,592	23,432	209,337	34,890	349,929	29,161
1959	12	159,870	26,645	255,573	42,596	415,443	34,620
1960	12	173,099	28,850	265,469	44,245	438,568	36,547
1961	14	155,903	22,272	287,625	41,089	443,528	31,681
1962	14	174,741	24,963	297,791	42,542	472,532	33,753
1963	14	257,985	36,855	349,492	49,927	607,477	43,391
1964	14	251,990	35,999	355,453	50,779	607,443	43,389
1965	14	228,954	32,708	366,596	52,371	595,550	42,539
1966	14	249,331	35,619	407,761	58,252	657,092	46,935
1967	14	271,522	38,789	420,655	60,094	692,177	49,441
1968	14	234,241	33,463	396,530	56,647	630,771	45,055
1969	14	273,058	39,008	416,758	59,537	689,816	49,273
1970	14						
1971	14	323,387	46,198	400,966	57,281	724,353	51,740 52,590
		323,812	46,259	412,446	58,921	736,258	,
1972	14	340,549	48,650	387,406	55,344	727,955	51,997
1973	14	377,351	53,907	332,111	47,444	709,462	50,676
1974	14	325,457	46,494	405,919	57,988	731,376	52,241
1975	14	341,205	48,744	391,700	55,957	732,905	52,350
1976	14	330,620	47,231	416,875	59,554	747,495	53,393
1977	14	337,156	48,165	399,251	57,036	736,407	52,601
1978	16	380,258	47,532	490,878	61,360	871,136	54,446
1979	16	391,931	48,991	492,722	61,590	884,653	55,291
1980	16	424,106	53,013	491,122	61,390	915,228	57,202
1981	16	421,234	52,654	483,184	60,398	904,143	56,509
1982	9	208,890	52,223	286,852	57,370	549,288	54,929
1983	16	462,587	57,823	481,357	60,170	943,944	58,997
1984	16	447,288	55,911	508,396	63,550	955,644	59,728
1985	16	436,069	54,509	481,201	60,150	917,270	57,329
1986	16	414,937	51,867	482,461	60,308	897,398	56,087
		,	. ,	. ,	,	,	22,30

One game of attendance unavailable
 Games played in Pittsburgh and Philadelphia
 Games played in Pittsburgh and Chicago

STEELERS Attendance

STEEL	ERS YEAR	LY ATTENDANC	E FIGURES/AVE	RAGE (REGULAR SI	EASON) (Continued)		
Year	Games	Home Total	Home Avg.	Away Total	Away Avg.	Yearly Total	Yearly Avg.
1987	15	353,402	50,486	364,454	45,557	717,856	47,857
1988	16	396,044	49,506	466,099	58,262	862,143	53,884
1989	16	383,494	47,937	441,022	55,128	824,516	51,532
1990	16	434,769	54,346	510,899	63,862	945,668	59,104
1991	16	406,935	50,867	526,678	65,835	933,613	58,351
1992	16	427,282	53,410	510,270	63,784	937,552	58,597
1993	16	440,927	55,116	503,509	62,939	944,436	59,027
1994	16	461,272	57,659	494,849	61,606	954,121	59,633
1995	16	455,913	56,989	486,946	60,868	942,859	58,929
1996	16	466,944	58,368	513,289	64,161	980,233	61,264
1997	16	462,532	57,817	519,955	64,994	982,487	61,405
1998	16	464,619	58,077	540,926	67,616	1,005,545	62,847
1999	16	416,618	52,077	555,589	69,448	972,207	60,763
2000	16	440,428	55,053	546,611	68,326	987,039	61,690
2001	16	499,191	62,399	556,337	69,542	1,055,528	65,971
2002	16	490,274	61,284	533,174	66,647	1,023,448	63,966
2003	16	477,584	59,698	574,929	71,866	1,052,513	65,782
2004	16	507,385	63,423	574,856	71,857	1,082,241	67,640
2005	16	507,434	63,429	541,305	67,663	1,048,739	65,546
2006	16	499,461	62,433	552,626	69,078	1,052,087	65,755
2007	16	496,675	62,084	564,632	70,579	1,061,307	66,332
2008	16	503,125	62,890	573,573	71,866	1,076,698	67,294
2009	16	507,882	63,458	543,504	67,938	1,051,386	65,711
2010	16	504,669	63,084	545,046	68,131	1,049,715	65,607
2011	16	504,279	63,035	545,236	68,155	1,049,515	65,595
2012	16	489,135	61,141	589,439	73,680	1,078,574	67,411
2013	16	458,489	57,311	567,283	70,910	1,025,772	64,111
2014	16	497,811	62,226	562,731	70,341	1,060,542	66,283
2015	16	517,854	64,731	535,858	66,982	1,053,712	65,857

STEELERS 2015 Attendance

ATTENDANCE AT HEINZ FIELD

The Steelers drew 517,854 fans to their eight home games during the 2015 season, averaging 64,731 per home game, both new team records. Since Heinz Field opened in 2001, the Steelers have averaged at least 57,000 fans per game each season.

Pittsburgh had a season-high 67,234 fans in Week 14 versus Denver.

The Steelers have sold out 341 straight regular-season games at home, dating back to Nov. 5, 1972 versus

Below are the Steelers' all-time home attendance figures since 1970:

ALL-TIME ATTENDANCE AT HEINZ FIELD

REGULA	R SEASON		
Year	Games	Total Attendance	Avg.
1970	7	318,698	45,528
1971	7	323,812	46,259
1972	7	340,549	48,650
1973	8	377,351	47,169
1974	7	325,457	46,494
1975	7	341,205	48,744
1976	7	330,620	47,231
1977	7	337,156	48,165
1978	8	380,258	47,532
1979	8	391,931	48,991
1980	8	424,106	53,013
1981	8	420,964	52,621
1982	4	208,890	52,223
1983	8	462,587	57,823
1984	8	447,288	55,911
1985	8	436,069	54,509
1986	8	414,937	51,867
1987	7	353,402	50,586
1988	8	396,044	49,506
1989	8	383,494	47,937
1990	8	434,769	54,346
1991	8	406,935	50,867
1992	8	427,782	53,410
1993	8	440,927	55,116
1994	8	461,272	57,659
1995	8	455,913	56,989
1996	8	466,944	58,368
1997	8	462,532	57,817
1998	8	464,619	58,077
1999	8	416,618	52,077
2000	8	440,428	55,053
2001	8	499,191	62,399
2002	8	490,274	61,284
2003	8	477,584	59,698
2004	8	507,385	63,423
2005	8	507,434	63,429
2006	8	499,461	62,433
2007	8	496,675	62,084
2008	8	503,125	62,890
2009	8	507,882	63,458
2010	8	504,669	63,084
2011	8	504,279	63,035
2012	8	489,135	61,141
2013	8	458,489	57,311
2014	8	497,811	62,226

BREAKDOWN OF 2015 ATTENDANCE

The Steelers drew an average of 64,731 fans to each home game in 2015. It marked the 22nd time in the last 23 seasons and the 16th consecutive season that the Steelers have averaged more than 55,000 fans at each home game.

The Steelers continued to be one of the most popular road teams in 2015. Pittsburgh drew 535,858 fans on the road, an average of 66,982 fans per game.

2015 REGULAR-SEASON ATTENDANCE NUMBERS

Home	Road
1. San Francisco (66,472)	New England (66,829)
2. Baltimore (66,929)	St. Louis (52,433)
3. Arizona (63,846)	San Diego (67,658)
4. Cincinnati (64,750)	Kansas City (76,365)
5. Oakland (65,520)	Seattle (69,055)
6. Cleveland (64,402)	Cincinnati (65,564)
7. Indianapolis (58,701)	Baltimore (71,261)
8. Denver (67,234)	Cleveland (66,693)

TOP 10 HOME CROWDS IN STEELERS HISTORY

The Steelers set the single-game home attendance record (67,234) in 2015 against the Denver Broncos in Week 14.

The Steelers overall attendance record at Three Rivers Stadium was 61,545 during the 1994 AFC Championship Game (Jan. 15, 1995) versus the San Diego Chargers. Pittsburgh's top regular-season attendance figure at Three Rivers was 60,808 on Dec. 18, 1994, versus the Cleveland Browns.

	Date	Opponent	Attendance
1.	Dec. 20, 2015	Denver	67,234
2.	Oct. 1, 2015	Baltimore	66,929
3.	Jan. 23, 2011	New York Jets*	66,662
4.	Sept. 20, 2015	San Francisco	66,472
5.	Oct. 25, 2009	Minnesota	65,597
6.	Nov. 8, 2015	Oakland	65,520
7.	Nov. 15, 2009	Cincinnati	65,392
8.	Jan. 18, 2009	Baltimore *	65,350
9.	Jan. 23, 2005	New England*	65,242
10.	Oct. 17, 2010	Cleveland	65,168

^{*} Playoff Game 2015 Season is in bold

64,731

- Played four home games due to players' strike.
- Played seven home games due to players' strike.
- Inaugural season at Heinz Field. Team Record

83 YEARS with the Steelers

2016				
	Mike Tom	lin (HEAI	COACH	l)
W- 10, L	- -6 9	Steelers	Орр.	
9/10	at New England		28	L
9/20	San Francisco	43	18	W
9/27	at St. Louis	12	6	W
10/1	Baltimore (OT)	20	23	L
10/12	at San Diego	24	20	W
10/18	Arizona	25	13	W
10/25	at Kansas City	13	23	L
11/1	Cincinnati	10	16	L
11/8	0akland	38	35	W
11/15	Cleveland	30	9	W
11/22	Idle			
11/29	at Seattle	30	39	L
12/6	Indianapolis	45	10	W
12/13	at Cincinnati	33	20	W
12/20	Denver	34	27	W
12/27	at Baltimore	17	20	L
1/3	at Cleveland	28	12	W
(H 6-2,	A 4-4)	423	319	
AFC P	layoff Game (Wild Co	urd)	
1/9	at Cincinnati	18	16	(W)
	ayoff Game (L	Division	al)	
1/17	at Denver	16	23	[L]
2014	Mike Tom	lin (HFAI	COACH	1)
		•		,
W- 11, L		Steelers	Орр.	
	Cleveland	30	27	(W)
9/11	at Baltimore	6	26	(L)
9/21	at Carolina	37	19	(W)
9/28	Tampa Bay	24	27	(L)
10/5	at Jacksonville	17	9	(W)
10/12	at Cleveland	10	31	(L)
10/20	Houston	30	23	(W)
10/26	Indianapolis	51	34	(W)
11/2	Baltimore	43	23	(W)
11/9	at N.Y. Jets	13	20	(L)
11/17	at Tennessee	27	24	(W)
11/23	Idle			(,)
11/30	New Orleans	32	35	(L)
12/7	at Cincinnati	42	21	(W)
12/14	at Atlanta	27	20	(W)
12/21	Kansas City	20	12	Cur
12/28				
	Cincinnati	27	17	
(H 5-3,	A 3-5)	436	17 368	
(H 5-3, <i>AFC P</i>	A 3-5) layoff Game (436 Wild Co	17 368 ard)	(W) (W)
(H 5-3,	A 3-5) layoff Game (Baltimore	436 Wild Co 17	17 368 trd] 30	(W)
(H 5-3, <i>AFC P</i>	A 3-5) layoff Game (436 Wild Co 17	17 368 trd] 30	(W)
(H 5-3, AFC PI 1/3	A 3-5) layoff Game (Baltimore Mike Tom	436 Wild Co 17 Ilin (Head	17 368 urcl) 30	(W)
(H 5-3, AFC PI 1/3 2018 W- 8, L-	A 3-5) Cayoff Game (Baltimore Mike Tom 8	436 Wild Co 17 Ilin (HEAL Steelers	17 368 ard) 30 COACH	(w)
(H 5-3, AFC PI 1/3	A 3-5) layoff Game (Baltimore Mike Tom	436 Wild Co 17 Ilin (Head	17 368 urcl) 30	(W) (L)
(H 5-3, AFC PI 1/3 2016 W- 8, L- 9/8	A 3-5) layoff Game (Baltimore Mike Tom 8 S Tennessee at Cincinnati	436 [Wild Co 17 Ilin (HEAD Steelers 9	17 368 urd) 30 COACH Opp.	(W) (L) (L)
(H 5-3, AFC PI 1/3 2016 W- 8, L- 9/8 9/16 9/22	A 3-5) layoff Game (Baltimore Mike Tom 8 Tennessee at Cincinnati Chicago	436 Wild Co 17 Ilin (HEAD Steelers 9 10 23	17 368 urd) 30 COACH Opp. 16 20	(W) (L) (L) (L)
(H 5-3, AFC PI 1/3 2016 W- 8, L- 9/8 9/16	A 3-5) layoff Game (Baltimore Mike Tom 8 S Tennessee at Cincinnati	436 Wild Co 17 Ilin (HEAD Steelers 9 10 23	17 368 (rd) 30 COACH Opp. 16 20 40	(W) (L) (L) (L)
(H 5-3, AFC PI 1/3 2016 W- 8, L- 9/8 9/16 9/22 9/29 10/6	A 3-5) layoff Game (Baltimore Mike Tom 8 S Tennessee at Cincinnati Chicago at Minnesota (Lon Idle	436 (Wild Co 17 (Ilin (HEAI Steelers 9 10 23 (don) 27	17 368 (rd) 30 (COACH Opp. 16 20 40 34	(L) (L) (L) (L)
(H 5-3, AFC PI 1/3 2016 W- 8, L- 9/8 9/16 9/22 9/29 10/6 10/13	A 3-5) layoff Game (Baltimore Mike Tom 8 Tennessee at Cincinnati Chicago at Minnesota (Lon Idle at N.Y. Jets	436 (Wild Co 17 Alin (HEAL Steelers 9 10 23 adon) 27	17 368 (rd) 30 00000 0pp. 16 20 40 34	(w) (L) (L) (L) (L) (w)
(H 5-3, AFC PI 1/3 2016 W- 8, L- 9/8 9/16 9/22 9/29 10/6 10/13 10/20	A 3-5) ayoff Game (Baltimore) Mike Tom 8 S Tennessee at Cincinnati Chicago at Minnesota (Lon Idle at N.Y. Jets Baltimore	436 (Wild Ca 17 (Iin (HEAD Steelers 9 10 23 (don) 27	17 368 urd) 30 000ACH 0pp. 16 20 40 34 6 16	(w) (L) (L) (L) (L) (w) (w)
(H 5-3, AFC PI 1/3 2016 W- 8, L- 9/8 9/16 9/22 9/29 10/6 10/13 10/20 10/27	A 3-5) ayoff Game (Baltimore (Mike Tom 8 S Tennessee at Cincinnati Chicago at Minesota (Lon Idle at N.Y. Jets Baltimore at Oakland	436 (Wild Ca 17 (Iin (HEAD Steelers 9 10 23 (don) 27 19 19	17 368 urd) 30 0 COACH 0pp. 16 20 40 34 6 16 21	(w) (L) (L) (L) (w) (w) (L)
(H 5-3, AFC PI 1/3 2016 W- 8, L- 9/8 9/16 9/22 9/29 10/6 10/13 10/20 10/27 11/3	A 3-5) ayoff Game (Baltimore (Baltimore) 8 Tennessee at Cincinnati Chicago at Minesota (Lon Idle at MX. Jets Baltimore at Oakland at New England	436 (Wild Ca 17 Alin (HEAL Steelers 9 10 23 Adon) 27 19 19 18	17 368 urd) 30 000ACH 0pp. 16 20 40 34 6 16	(w) (L) (L) (L) (w) (w) (L) (L)
(H 5-3, AFC PI 1/3 2016 W- 8, L- 9/8 9/16 9/22 9/29 10/6 10/13 10/20 10/27 11/3 11/10	A 3-5) ayoff Game (Baltimore Mike Tom Research (Baltimore (Mike Tom Research (Baltimore) At Minnesota (Lon Idle at N.Y. Jets Baltimore at Oakland at New England Buffalo	436 (Wild Ca 17 (Iin (HEAD Steelers 9 10 23 (don) 27 19 19	17 368 (rd) 30 0 COACH 0pp. 16 20 40 34 6 16 21 55	(W) (L) (L) (L) (W) (W) (L) (L) (W) (W) (W) (W) (W) (W) (W) (W) (W)
(H 5-3, AFC PI 1/3 W- 8, L- 9/8 9/16 9/22 9/29 10/6 10/13 10/20 10/27 11/3 11/10 11/17	A 3-5) tayoff Game (Baltimore Baltimore 8 S Tennessee at Cincinnati Chicago at Minesota (Lon Idle at N.Y. Jets Baltimore at Oakland at New England Buffalo Detroit	436 (Wild Co 17 (In (HEAL Steelers 9 10 23 (don) 27 19 19 18 18 1 31 23 37	17 368 30 30 COACK Opp. 16 20 40 34 6 16 21 55 10 27	(w) (L) (L) (L) (w) (w) (L) (w) (w) (w) (w)
(H 5-3, AFC PI 1/3 W- 8, L- 9/8 9/16 9/22 9/29 10/6 10/13 10/20 10/27 11/3 11/10 11/17 11/24	A 3-5) ayoff Game (Baltimore (Baltimore) 8 STennessee at Cincinnati Chicago at Minesota (Lon Idle at NY. Jets Baltimore at Oakland at New England Buffalo Detroit at Cleveland	436 [Wild Co 17 Ilin (HEAD Steelers 9 10 23 Idon) 27 19 19 18 I 31 23	17 368 30 COACH 0pp. 16 20 40 34 6 16 21 55 10 27	(w) (L) (L) (L) (w) (w) (k) (w) (w) (w) (w) (w) (w)
(H 5-3, AFC PI 1/3 W- 8, L- 9/8 9/16 9/22 9/29 10/6 10/13 10/20 10/27 11/3 11/10 11/17	A 3-5) tayoff Game (Baltimore Baltimore 8 S Tennessee at Cincinnati Chicago at Minesota (Lon Idle at N.Y. Jets Baltimore at Oakland at New England Buffalo Detroit	436 (Wild Co 17 Ilin (HEAI Steelers 9 10 23 adon) 27 19 19 19 18 1 31 23 37 27	17 368 30 30 COACK Opp. 16 20 40 34 6 16 21 55 10 27	(w) (L) (L) (L) (L) (W) (W) (W) (W) (W) (W) (W) (W)
(H 5-3, AFC PI 1/3 2016 W- 8, L- 9/8 9/16 9/22 9/29 10/6 10/13 10/20 10/27 11/3 11/10 11/17 11/24 11/28	A 3-5) tayoff Game (Baltimore Mike Tom 8 S Tennessee at Cincinnati Chicago at Minnesota (Lon Idle at N.Y. Jets Baltimore at Oakland at New England Buffalo Detroit at Cleveland at Baltimore Miami	436 (Wild Co 17 (IIII (HEAL Steelers 9 10 23 adon) 27 19 19 18 1 31 23 37 27 20	17 368 30 COACH 0pp. 16 20 40 34 6 16 21 55 10 27 11 22	(w) (L) (L) (L) (L) (W) (W) (W) (W) (W) (W) (L) (L)
(H 5-3, AFC PI 1/3 W- 8, L- 9/8 9/16 9/22 9/29 10/6 10/13 10/27 11/3 11/10 11/17 11/24 11/28 12/8 12/15	A 3-5) ayoff Game (Baltimore (Baltimore (Tennessee at Cincinnati (Chicago at Minesota (Lon Idle at Nir. Jets Baltimore at Oakland at New England Buffalo Detroit at Cleveland at Baltimore Miami (Cincinnati	436 (Wild Co 17 Alin (HEAI Steelers 9 10 23 adon) 27 19 19 18 18 1 31 23 37 27 20 28	17 368 30 COACH 16 20 40 34 6 16 27 11 22 34	(w) (L) (L) (L) (L) (W) (W) (W) (W) (W) (W) (W) (W) (W) (W
(H 5-3, AFC PI 1/3 2016 W- 8, L- 9/8 9/16 9/29 10/6 10/13 10/20 10/27 11/3 11/10 11/17 11/24 11/28 12/15 12/22	A 3-5) ayoff Game (Baltimore (Baltimore at Mines Tom) 8 STennessee at Cincinnati Chicago at Minesota (Lon Idle at MX. Jets Baltimore at Oakland at New England Buffalo Detroit at Cleveland at Baltimore Miami at Green Bay	436 (Wild Convilled Convil	17 368 urd) 30 coach opp. 16 20 34 6 16 21 55 10 27 11 22 34 20 31	
(H 5-3, AFC PI 1/3 W- 8, L- 9/8 9/16 9/22 9/29 10/6 10/13 10/20 10/27 11/3 11/10 11/17 11/24 11/28 12/8 12/15	A 3-5) ayoff Game (Baltimore Mike Tom 8 STennessee at Cincinnati Chicago at Minnesota (Lon Idle at N.Y. Jets Baltimore at Oakland at New England Buffalo Detroit at Cleveland at Baltimore Miami Cincinnati at Green Bay Cleveland	436 (Wild Co 17 Alin (HEAI Steelers 9 10 23 adon) 27 19 19 18 1 31 23 37 27 20 28 30	17 368 30 COACH 16 20 40 34 6 16 21 10 27 11 22 34 20	(w) (L) (L) (L) (L) (W) (W) (W) (W) (W) (L) (L) (W) (W) (W) (W) (W) (W) (W) (W) (W) (W

2012	Mike Tomi	lin (HEAD	COACH)
W- 8, L-	<u>-</u> я s	teelers	Орр.	
	at Denver	19	31	(L)
9/16	N.Y. Jets	27	10	(w)
9/23	at Oakland	31	34	(L)
9/30	ldle			
	Philadelphia	16	14	(W)
10/11	at Tennessee	23	26	(L)
10/21 10/28	at Cincinnati Washington	24 27	17	(W) (W)
11/4	at N.Y. Giants	24	12 20	(W)
11/12	Kansas City (OT)		13	(W)
	Baltimore	10	13	(L)
11/25	at Cleveland	14	20	(L)
12/2	at Baltimore	23	20	(W)
12/9		24	34	(L)
12/16		24	27	(L)
12/23		10	13	(L)
12/30	Cleveland	24	10	(W)
(H 5-3,		336	314	
2011	Mike Toml	in (HEAD	COACH)	
W- 12, L	-4 S	teelers	Орр.	
9/11	at Baltimore	7	35	(L)
9/18	Seattle	24	0	(W)
9/25	at Indianapolis	23	20	(W)
10/2	at Houston	10	17	(L)
10/9	Tennessee	38	17	(W)
10/16	Jacksonville	17	13	(W)
	at Arizona	32	20	(W)
	New England	25	17	(W)
	Baltimore	20	23	(L)
11/13	at Cincinnati	24	17	(W)
11/20 11/27	Idle	12	0	(W)
12/4	at Kansas City Cincinnati	13 35	9	(W)
12/4	Cleveland	14	3	(W)
12/19			20	(VV)
12/24	St. Louis	27	0	(W)
1/1	at Cleveland	13	9	(W)
(H 7-1, A		325	227	` '
AFC P	layoff Game (I	Nild Co	ırd)	
1/8	at Denver (OT)	23	29	(L)
2010	Mike Toml	in (HEAD	COACH)	
W- 12, L		teelers	Орр.	
9/12	Atlanta (OT)	15	9	(W)
9/19	at Tennessee	19	11	(W)
9/26	at Tampa Bay	38	13	(W)
10/3	Baltimore	14	17	(L)
10/10	Idle			
10/17	Cleveland	28	10	(W)
10/24	at Miami	23	22	(W)
10/31	at New Orleans	10	20	(L)
	at Cincinnati	27	21	(W)
11/14	New England	26	39	(L)
11/21	Oakland	35 19	3 16	(W)
11/28 12/5	at Buffalo (OT) at Baltimore	13	10	(W) (W)
12/12	Cincinnati	23	7	(W)
	N.Y. Jets	17	22	(VV)
12/23	Carolina	27	3	(W)
	at Cleveland	41	9	(W)
(H 5-3,		375	232	(.,
	ayoff Game (D			
1/15	Baltimore	31	24	(W)
	nampionship G			
1/23	N.Y. Jets	24	19	(W)
	Bowl XLV (Nort			0.3
2/6	Green Bay	25	31	(L)

2009	Mike Tor	nlin (HEAI	COACH	1)
W- 9, L-	7	Steelers	Орр.	
9/10	Tennessee (01		10	(W)
9/20	at Chicago	14	17	(L)
9/27	at Cincinnati	20	23	(L)
10/4	San Diego	38	28	(W)
10/11	at Detroit	28	20	(W)
10/18	Cleveland	27	14	(w)
10/25	Minnesota	27	17	(W)
11/1	ldle			
11/9	at Denver	28	10	(W)
11/15	Cincinnati	12	18	(L)
11/22	at Kansas City	(OT) 24	27	(L)
11/29	at Baltimore (OT) 17	20	(L)
12/6	0akland	24	27	(L)
12/10	at Cleveland	6	13	(L)
12/20	Green Bay	37	36	(W)
12/27	Baltimore	23	20	(w)
1/3	at Miami	30	24	(W)
(H 6-2,		368	324	. ,
2008	Mike Ton	nlin (HEAD	COACH)	
W- 12, L	- 4	Steelers	Орр.	
9/7	Houston	38	17	[W]
9/14	at Cleveland	10	6	[w]
9/21	at Philadelphia	a 6	15	[L]
9/29	Baltimore (OT)	23	20	[W]
10/5	at Jacksonville		21	[W]
10/12	ldle			. ,
10/19	at Cincinnati	38	10	[W]
10/26	N.Y. Giants	14	21	[L]
	at Washington		6	[W]
11/9	Indianapolis	20	24	[L]
	San Diego	11	10	[W]
11/20	Cincinnati	27	10	[W]
11/20	at New Englan		10	[W]
12/7	Dallas	20	13	
12/14	at Baltimore	13	9	[W]
12/14	at Tennessee	14	31	[W]
	Cleveland	31	0	[L]
(H 6-2,		347	223	[W]
	ayoff Game (Division		
1/11	San Diego	35	24	[W]
	nampionship			[]
1/18	Baltimore	23	14	[W]
	Bowl XLIII ([]
2/1	Arizona	27	23	[W]
2007	Mike Ton	nlin (HEAD	COACH)	
W- 10, L		Steelers	Орр.	
9/9	at Cleveland	34	7	(W)
9/16	Buffalo	26	3	(W)
9/23	San Francisco	37	16	(W)
9/30	at Arizona	14	21	(L)
10/7	Seattle	21	0	(W)
10/14	Idle			
	at Denver	28	31	(L)
10/28	at Cincinnati	24	13	(W)
11/5	Baltimore	38	7	(W)
11/11	Cleveland	31	28	(W)
11/18	at N.Y. Jets (OT)	16	19	(L)
11/26	Miami	3	0	(W)
12/2	Cincinnati	24	10	(W)
	at New Englan		34	(L)
	Jacksonville	22	29	(L)
12/20	at St. Louis	41	24	(W)
	at Baltimore	21	27	(L)
(H 7-1,		393	269	. ,
	ayoff Game (
1/5	Jacksonville	29	31	(L)

83 YEARS with the Steelers Bill Cowher (HEAD COACH) Steelers W-8, L-8 9/7 Miami [W] 28 17 9/18 at Jacksonville 0 9 9/24 Cincinnati 28 [L] 20 10/1 Idle 10/8 at San Diego 13 23 [L] 7 [W] 10/15 Kansas City 45 10/22 at Atlanta (OT) 38 41 [L] 10/29 at Oakland 13 20 [L] [L] 11/5 Denver 20 31 11/12 New Orleans 38 31 [W] 11/19 at Cleveland 24 20 [W] 11/26 at Baltimore 0 27 12/3 Tampa Bay 20 3 [W] 12/7 Cleveland 27 7 [W] [w] 12/17 at Carolina 37 3 12/24 Baltimore 31 [L] 12/31 at Cincinnati (OT) [W] 23 17 (H 5-3, A 3-5) 353 315 Bill Cowher (HEAD COACH) W- 11, L- 5 Steelers [W] 9/11 Tennessee 34 7 9/18 at Houston 27 7 [W] 9/25 New England 23 [L] 20 10/2 Idle 10/10 at San Diego 24 22 10/16 Jacksonville (OT) 17 23 [L] 10/23 at Cincinnati 27 13 [W] 10/31 Baltimore 20 19 [W] 11/6 at Green Bay 20 10 [W] 11/13 Cleveland 34 21 [W] 11/20 at Baltimore (OT) 16 [L] 11/28 at Indianapolis 26 12/4 Cincinnati [L] 31 38 12/11 Chicago 21 9 [W] [W] 12/18 at Minnesota 18 3 12/24 at Cleveland 41 0 [W] 1/1 Detroit 35 21 [W] (H 5-3, A 6-2) 389 258 AFC Playoff Game (Wild Card) 17 [W] 1/8 at Cincinnati 31 AFC Playoff Game (Divisional) 1/15 at Indianapolis 21 18 [W] AFC Championship Game 1/22 at Denver 17 Super Bowl XL (Detroit) 2/5 Seattle 21 10 [W] 2004 Bill Cowher (HEAD COACH) W- 15, L- 1 Steelers 21 [W] 9/12 Oakland 24 9/19 at Baltimore 13 30 [L] 13 3 9/26 at Miami [W] 10/3 Cincinnati 28 17 [W] 10/10 Cleveland 34 23 [W] 10/17 at Dallas 24 20 [W] 10/24 Idle 10/31 New England 20 [W] 34 11/7 Philadelphia [W] 27 3 11/14 at Cleveland 24 10 [W] 11/21 at Cincinnati 19 14 [W]

11/28 Washington

12/12 N.Y. Jets

12/26 Baltimore

(H 8-0, A 7-1)

12/5 at Jacksonville

12/18 at N.Y. Giants

1/2 at Buffalo

AFC Playoff Game (Division 1/15 N.Y. Jets (OT)

AFC Championship Game

1/23 New England

7 16

> 7 [W]

17 16 [W]

17 6 [W] [W]

33 30

20

29 24 [W]

372 251

20

27 41 [W]

[W]

Originally Scheduled 9/16

2003	Pill Cowbo	w (UEAD (OACH)	
W- 6, L-		teelers	Opp.	[w]
9/7 9/14	Baltimore at Kansas City	34 20	15 41	[W]
9/21	at Cincinnati	17	10	[W]
9/28	Tennessee	13	30	[L]
	Cleveland	13	33	[L]
10/12	at Denver	14	17	[L]
	Idle St. Louis ***	24	22	ft 1
10/26 11/2	at Seattle	21 16	33 23	[L]
11/9	Arizona	28	15	[W]
	at San Francisco		30	[L]
	at Cleveland	13	6	[W]
	Cincinnati	20	24	[L]
12/7 12/14	Oakland	27	7	[W]
12/14	at N.Y. Jets San Diego	0 40	6 24	[L] [W]
	at Baltimore (OT)		13	[L]
(H 4-4,		300	327	[-]
-	Oth game in Steeler			
2002			OACH.	
-00	Bill Cowhe			
W- 10, L		teelers	Opp.	fi 1
9/9 9/15	at New England Oakland	14 17	30	[L]
	Idle	11	30	[L]
9/29	Cleveland (OT) *	* 16	13	[W]
	at New Orleans	29	32	[L]
	at Cincinnati	34	7	[W]
	Indianapolis	28	10	[W]
	at Baltimore	31	18	[W]
11/3 11/10	at Cleveland Atlanta (OT)	23 34	20 34	[W]
	at Tennessee	23	31	[T] [L]
11/24	Cincinnati	29	21	[W]
12/1	at Jacksonville	25	23	[W]
	Houston	6	24	[L]
	Carolina	30	14	[W]
12/23 12/29	at Tampa Bay Baltimore	17 34	7 31	[W]
	L, A 5-3)	390	345	[vv]
	ayoff Game (W			
1/5	Cleveland	36	33	[W]
	ayoff Game (D			
1/11	at Tennessee (0	T) 31	34	[L]
**Cowh	er's 100th win			
2001	Bill Cowhe	r (HEAD (COACH)	
W- 13, L		teelers	Орр.	
9/9	at Jacksonville	3	21	[L]
9/23	Idle			54
9/30	at Buffalo	20	3	[W]
10/7 10/14	Cincinnati at Kansas City	16 20	7 17	[W]
10/14	at Tampa Bay	17	10	[W]
10/29	Tennessee	34	7	[W]
	ICIIIICSSCC			
11/4	Baltimore	10	13	[L]
11/4 11/11	Baltimore at Cleveland (OT	10) 15	12	[L] [W]
11/4 11/11 11/18	Baltimore at Cleveland (OT Jacksonville	10) 15 20	12	[L] [W] [W]
11/4 11/11 11/18 11/25	Baltimore at Cleveland (OT Jacksonville at Tennessee	10) 15 20 34	12 7 24	[L] [W] [W]
11/4 11/11 11/18 11/25 12/2	Baltimore at Cleveland (OT Jacksonville at Tennessee Minnesota	10) 15 20 34 21	12 7 24 16	[L] [W] [W] [W]
11/4 11/11 11/18 11/25	Baltimore at Cleveland (OT Jacksonville at Tennessee	10) 15 20 34	12 7 24	[L] [W] [W]
11/4 11/11 11/18 11/25 12/2 12/9 12/16 12/23	Baltimore at Cleveland (OT Jacksonville at Tennessee Minnesota N.Y. Jets at Baltimore Detroit	10 15 20 34 21 18 26 47	12	[L] [W] [W] [W] [W] [W] [W]
11/4 11/11 11/18 11/25 12/2 12/9 12/16 12/23 12/30	Baltimore at Cleveland (OT Jacksonville at Tennessee Minnesota NY. Jets at Baltimore Detroit at Cincinnati (OT	10 15 20 34 21 18 26 47) 23	12 7 24 16 7 21 14 26	[L] [W] [W] [W] [W] [W] [W] [W]
11/4 11/11 11/18 11/25 12/2 12/9 12/16 12/23 12/30 1/6	Baltimore at Cleveland (OT Jacksonville at Tennessee Minnesota NY. Jets at Baltimore Detroit at Cincinnati (OT Cleveland	10 15 20 34 21 18 26 47 1 23 28	12 7 24 16 7 21 14 26 7	[L] [W] [W] [W] [W] [W] [W]
11/4 11/11 11/18 11/25 12/2 12/9 12/16 12/23 12/30 1/6 (H 7-1, J	Baltimore at Cleveland (OT Jacksonville at Tennessee Minnessta N.Y. Jets at Baltimore Detroit at Cincinnati (OT Cleveland A6-2)	10 15 20 34 21 18 26 47 1 23 28 352	12 7 24 16 7 21 14 26 7	[L] [W] [W] [W] [W] [W] [W] [W]
11/4 11/11 11/18 11/25 12/2 12/9 12/16 12/23 12/30 1/6 (H 7-1, AFC PI	Baltimore at Cleveland (OT Jacksonville at Tennessee Minnesota N.Y. Jets at Baltimore Detroit at Cincinnati (OT Cleveland A6-2) ayoff Game (D	10 15 20 34 21 18 26 47) 23 28 352 ivision	12 7 24 16 7 21 14 26 7 212	[L] [W] [W] [W] [W] [W] [W] [L] [W]
11/4 11/11 11/18 11/25 12/2 12/9 12/16 12/23 12/30 1/6 (H 7-1,) AFC PU	Baltimore at Cleveland (OT Jacksonville at Tennessee Minnessta N.Y. Jets at Baltimore Detroit at Cincinnati (OT Cleveland A6-2)	10 15 20 34 21 18 26 47) 23 28 352 ivision 27	12 7 24 16 7 21 14 26 7	[L] [W] [W] [W] [W] [W] [W] [W]

2000	Bill Cowhe	r (HEAD (OACH)	
W- 9, L-	7 St	eelers	Орр.	
9/3	Baltimore	0	16	[L]
9/10	ldle			
9/17	at Cleveland	20	23	[L]
9/24	Tennessee	20	23	[L]
10/1	at Jacksonville	24	13	[W]
10/8	at N.Y. Jets	20	3	[W]
10/15	Cincinnati	15	0	[W]
10/22	Cleveland	22	0	[W]
10/29	at Baltimore	9	6	[W]
11/5	at Tennessee	7	9	[L]
11/12	Philadelphia (OT)	23	26	[L]
11/19	Jacksonville	24	34	[L]
11/26	at Cincinnati	48	28	[W]
12/3	0akland	21	20	[W]
12/10	at N.Y. Giants	10	30	[L]
12/16	Washington	24	3	[W]
12/24	at San Diego	34	21	[W]
(H 4-4,	A 5-3)	321	255	

1998	Bill Cowh	er (HEAD	COACH)	
W- 6, L-	10	Steelers	Орр.	
9/12	at Cleveland	43	0	[W]
9/19	at Baltimore	23	20	[W]
9/26	Seattle	10	29	[L]
10/3	Jacksonville	3	17	[L]
10/10	at Buffalo	21	24	[L]
10/17	at Cincinnati	17	3	[W]
10/25	Atlanta	13	9	[W]
10/31	ldle			
11/7	at San Francisc	o 27	6	[W]
11/14	Cleveland	15	16	[L]
11/21	at Tennessee	10	16	[L]
11/28	Cincinnati	20	27	[L]
12/2	at Jacksonville	6	20	[L]
12/12	Baltimore	24	31	[L]
12/18	at Kansas City	19	35	[L]
12/26	Carolina	30	20	[W]
1/2	Tennessee	27	36	[L]
(H 2-6,	A 4-4)	317	320	
1998	Pill Cowb	DE (UEAN	CUVCH)	

Taas	Bill Cowh	ter (HEAD (COACH)	
W- 7, L-	9	Steelers	Орр.	
9/6	at Baltimore	20	13	[W]
9/13	Chicago	17	12	[W]
9/20	at Miami	0	21	[L]
9/27	Seattle	13	10	[W]
10/4	ldle			
10/11	at Cincinnati	20	25	[L]
10/18	Baltimore	16	6	[W]
10/26	at Kansas City	20	13	[W]
11/1	Tennessee	31	41	[L]
11/9	Green Bay	27	20	[W]
11/15	at Tennessee	14	23	[L]
11/22	Jacksonville	30	15	[W]
11/26	at Detroit (OT)	16	19	[L]
12/6	New England	9	23	[L]
12/13	at Tampa Bay	3	16	[L]
12/20	Cincinnati	24	25	[L]
12/28	at Jacksonville	e 3	21	[L]
(H 5-3,	A 2-6)	263	303	

83 YEARS with the Steelers

1997	Bill Cowhe	er (HEAD (COACH)	
W- 11, I		teelers	Орр.	
8/31	Dallas	7	37	[L]
9/7	Washington	14	13	[W]
9/14	AFC Central idle			. ,
9/22	at Jacksonville	21	30	[L]
9/28	Tennessee	37	24	[M]
10/5	at Baltimore	42	34	[w]
10/12	Indianapolis	24	22	[W]
10/19	at Cincinnati	26	10	[w]
10/26	Jacksonville (0)	T) 23	17	[W]
11/3	at Kansas City	10	13	[L]
11/9	Baltimore	37	0	[W]
11/16	Cincinnati	20	3	[W]
11/23	at Philadelphia	20	23	[L]
11/30	at Arizona (OT)	26	20	[W]
12/7	Denver	35	24	[W]
12/13	at New England	(OT) 24	21	[W]
12/21	at Tennessee	6	16	[L]
(H 7-1,	A 4-4)	372	307	
AFC P	ayoff Game (D	livision	al)	
1/3	New England	7	6	[W]
AFC CI	nampionship G	ame		
1/11	Denver	21	24	[L]
1000	Dill Oh			
	B Bull Gowne	er (HEAD O	COACH)	
W- 10. I	Bill Cowhe			
W- 10, I	6 S	teelers	Орр.	fi 1
9/1	6 S at Jacksonville	teelers	Opp .	[L]
9/1 9/8	6 S at Jacksonville Baltimore	teelers 9 31	Opp. 24 17	[W]
9/1 9/8 9/16	- 6 S at Jacksonville Baltimore Buffalo	teelers	Opp .	
9/1 9/8	at Jacksonville Baltimore Buffalo AFC Central idle	31 24	Opp. 24 17	[W]
9/1 9/8 9/16 9/22	at Jacksonville Baltimore Buffalo AFC Central idle Houston	teelers 9 31	Opp. 24 17 6	[W] [W]
9/1 9/8 9/16 9/22 9/29	at Jacksonville Baltimore Buffalo AFC Central idle	9 31 24	Opp. 24 17 6	[W] [W] [W]
9/1 9/8 9/16 9/22 9/29 10/7	at Jacksonville Baltimore Buffalo AFC Central idle Houston at Kansas City	9 31 24 30 17	Opp. 24 17 6 16 7	[W] [W]
9/1 9/8 9/16 9/22 9/29 10/7 10/13	- 6 S at Jacksonville Baltimore Buffalo AFC Central idle Houston at Kansas City Cincinnati	31 24 30 17 20	0pp. 24 17 6 16 7	[W] [W] [W] [W] [W]
9/1 9/8 9/16 9/22 9/29 10/7 10/13 10/20	- 6 S at Jacksonville Baltimore Buffalo AFC Central idle Houston at Kansas City Cincinnati at Houston	31 24 30 17 20 13	0pp. 24 17 6 16 7 10 23	[W] [W] [W] [W] [W] [L]
9/1 9/8 9/16 9/22 9/29 10/7 10/13 10/20 10/27	at Jacksonville Baltimore Buffalo AFC Central idle Houston at Kansas City Cincinnati at Houston at Atlanta	30 17 20 13 20	0pp. 24 17 6 16 7 10 23 17	[W] [W] [W] [W] [W]
9/1 9/8 9/16 9/22 9/29 10/7 10/13 10/20 10/27 11/3	at Jacksonville Baltimore Buffalo AFC Central idle Houston at Kansas City Cincinnati at Houston at Atlanta St. Louis	30 17 20 13 20 42	0pp. 24 17 6 16 7 10 23 17 6	[W] [W] [W] [W] [W] [L] [W] [W]
9/1 9/8 9/16 9/22 9/29 10/7 10/13 10/20 10/27 11/3 11/10	at Jacksonville Baltimore Buffalo AFC Central idle Houston at Kansas City Cincinnati at Houston at Atlanta St. Louis at Cincinnati	30 17 20 13 20 42 24	0pp. 24 17 6 16 7 10 23 17 6 34	[W] [W] [W] [W] [W] [L] [W]
9/1 9/8 9/16 9/22 9/29 10/7 10/13 10/20 10/27 11/3 11/10 11/17	at Jacksonville Baltimore Buffalo AFC Central idle Houston at Kansas City Cincinnati at Houston at Atlanta St. Louis at Cincinnati Jacksonville	30 17 20 13 20 42 24 28	0pp. 24 17 6 16 7 10 23 17 6 34 3	[W] [W] [W] [W] [W] [L] [W] [W] [W]
9/1 9/8 9/16 9/22 9/29 10/7 10/13 10/20 10/27 11/3 11/10 11/17 11/25	at Jacksonville Baltimore Buffalo AFC Central idle Houston at Kansas City Cincinnati at Houston at Atlanta St. Louis at Cincinnati at Cincinnati at Cincinnati	30 17 20 13 20 42 24 28 24	0pp. 24 17 6 16 7 10 23 17 6 34 3	[W] [W] [W] [W] [W] [L] [W] [W] [W] [W]
9/1 9/8 9/16 9/22 9/29 10/7 10/13 10/20 10/27 11/3 11/10 11/17 11/25 12/1	at Jacksonville Baltimore Buffalo AFC Central idle Houston at Kansas City Cincinnati at Houston at Atlanta St. Louis at Cincinnati Jacksonville at Miami at Baltimore San Diego	30 17 20 13 20 42 24 28 24 17	Opp. 24 17 6 16 7 10 23 17 6 34 3 17 31	[W] [W] [W] [W] [W] [L] [W] [W] [L] [W] [L]
9/1 9/8 9/16 9/22 9/29 10/7 10/13 10/20 11/3 11/10 11/17 11/25 12/1 12/8	at Jacksonville Baltimore Buffalo AFC Central idle Houston at Kansas City Cincinnati at Houston at Atlanta St. Louis at Cincinnati Jacksonville at Miami at Baltimore San Diego	30 17 20 13 20 42 24 28 24 17	Opp. 24 17 6 16 7 10 23 17 6 34 3 17 31	[W] [W] [W] [W] [W] [L] [W] [W] [L] [W] [W] [W] [W]
9/1 9/8 9/16 9/22 9/29 10/7 10/13 10/20 11/3 11/10 11/17 11/25 12/1 12/8 12/15	- 6 S at Jacksonville Baltimore Buffalo AFC Central idle Houston at Kansas City Cincinnati at Houston at Atlanta St. Louis at Cincinnati Jacksonville at Miami at Baltimore San Diego San Francisco at Carolina	30 17 20 13 20 42 24 28 24 17 16	0pp. 24 17 6 16 7 10 23 17 6 34 3 17 31 3 25	[W] [W] [W] [W] [W] [L] [W] [L] [W] [L] [W] [L]
9/1 9/8 9/16 9/22 9/29 10/7 10/13 10/20 11/3 11/10 11/17 11/25 12/1 12/1 12/1 12/22 [H 7-1,	- 6 S at Jacksonville Baltimore Buffalo AFC Central idle Houston at Kansas City Cincinnati at Houston at Atlanta St. Louis at Cincinnati Jacksonville at Miami at Baltimore San Diego San Francisco at Carolina	30 17 20 13 20 42 24 28 24 17 16 15 14 344	0pp. 24 17 6 16 7 10 23 17 6 34 3 17 31 3 25 18	[W] [W] [W] [W] [W] [L] [W] [L] [W] [L] [W] [L]
9/1 9/8 9/16 9/22 9/29 10/7 10/13 10/20 11/3 11/10 11/17 11/25 12/1 12/1 12/1 12/22 [H 7-1,	at Jacksonville Baltimore Buffalo AFC Central idle Houston at Kansas City Cincinnati at Houston at Atlanta St. Louis at Cincinnati Jacksonville at Maimi at Baltimore San Diego San Francisco at Carolina 43-5]	30 17 20 13 20 42 24 28 24 17 16 15 14 344	0pp. 24 17 6 16 7 10 23 17 6 34 3 17 31 3 25 18	[W] [W] [W] [W] [W] [L] [W] [L] [W] [L] [W] [L]
9/1 9/8 9/16 9/22 9/29 10/7 10/13 10/20 11/3 11/10 11/17 11/25 12/11 12/8 12/15 12/22 [H 7-1, AFC PP 12/29	at Jacksonville Baltimore Buffalo Beffalo AFC Central idle Houston at Kansas City Cincinnati at Houston at Atlanta St. Louis at Cincinnati Jacksonville at Miami at Baltimore San Diego San Francisco at Carolina Agoff Game (V	31 24 30 17 20 13 20 42 24 28 24 15 14 344 Wild Gas 42	Opp. 24 17 6 16 7 10 23 17 6 34 3 17 31 3 25 18 257 rdl) 14	[W] [W] [W] [W] [L] [W] [U] [W] [L]

	_			
199	Bill Cowh	er (HEAD (COACH)	
W- 11, I	L- 5	Steelers	Орр.	
9/3	Detroit	23	20	[W]
9/10	at Houston	34	17	[W]
9/18	at Miami	10	23	[L]
9/24	Minnesota	24	44	ĺιί
10/1	San Diego	31	16	[W]
10/8		16	20	ΪLΪ
10/15	AFC Central idle			
10/19	Cincinnati	9	27	[L]
10/29		24	7	[W]
11/5		37	34	[W]
11/13	Cleveland	20	3	[W]
11/19		49	31	[W]
11/26	at Cleveland	20	17	[W]
12/3		21	7	[W]
	at Oakland	29	10	[W]
12/16	New England	41	27	[W]
	at Green Bay	19	24	[L]
(H 6-2,		407	327	[L]
	a 5-3 j layoff Game (l			
1/6	Buffalo	40	21	[va/]
	bunalo hampionship (21	[W]
1/14	Indianapolis	20 20	16	[W]
	Bowl XXX (Ph			[vv]
				fi 1
1/28	Dallas	17	27	[L]
1/28	Dallas Bill Cowh	17 er (HEAD (27	[L]
1/28 1994 W- 12, I	Dallas Bill Cowho	17 er (HEAD (Steelers	27 COACH) Opp.	
1/28 1994 W- 12, I	Bill Cowho	17 er (HEAD (Steelers 9	27 COACH) Opp. 26	[L]
1/28 1/28 W- 12, I 9/4 9/11	Bill Cowho	17 er (HEAD (Steelers 9 17	27 COACH) Opp. 26 10	[L] [W]
1/28 1994 W- 12, I 9/4 9/11 9/18	Bill Cowho	17 Er (HEAD (Steelers 9 17 31	27 COACH) Opp. 26 10 21	[L] [W]
1/28 1/2/2 W- 12, I 9/4 9/11 9/18 9/25	Bill Cowho	17 Er (HEAD (Steelers 9 17 31 13	27 COACH) Opp. 26 10 21 30	[L] [W] [W]
1/28 1994 W- 12, I 9/4 9/11 9/18 9/25 10/3	Dallas Bill Cowho - 4 Dallas at Cleveland Indianapolis at Seattle Houston	17 er (HEAD (Steelers 9 17 31 13 30	27 COACH) Opp. 26 10 21	[L] [W]
1/28 1994 9/11 9/18 9/25 10/3 10/4	Dallas Bill Cowhole - 4 Dallas at Cleveland Indianapolis at Seattle Houston AFC Central idle	17 Er (HEAD (Steelers 9 17 31 13 30	27 COACH) Opp. 26 10 21 30 14	[L] [W] [W] [L]
1/28 W- 12, I 9/4 9/11 9/18 9/25 10/3 10/4 10/16	Bill Cowhold L-4 State of the L-4 State	17 Br (HEAD (Steelers 9 17 31 13 30 9 14	27 COACH) Opp. 26 10 21 30 14	[L] [W] [W] [L] [W]
1/28 W- 12,1 9/4 9/11 9/18 9/25 10/3 10/4 10/16 10/23	Bill Cowhi	17 Steelers 9 17 31 13 30 14	27 COACH) Opp. 26 10 21 30 14	[L] [W] [W] [L] [W]
1/28 1954 W- 12, I 9/4 9/11 9/18 9/25 10/3 10/4 10/16 10/23 10/30	Dallas Bill Cowhi - 4 Dallas at Cleveland Indianapolis at Seattle Houston AFC Central idle Cincinnati at N.Y. Giants at Arizona (OT)	17 er (HEAD 0 Steelers 9 17 31 13 30 14 10 17	27 COACH) Opp. 26 10 21 30 14 10 6 20	[L] [W] [W] [L] [W] [W]
1/28 W- 12, I 9/4 9/11 9/18 9/25 10/3 10/4 10/16 10/23 10/30 11/6	Dallas Bill Cowhi - 4 Dallas at Cleveland Indianapolis at Seattle Houston AFC Central idle Cincinnati at MX. Giants at Arizona (0T) at Houston (0T)	17 er (HEAD 0 Steelers 9 17 31 13 30 14 10 17	27 COACH) Opp. 26 10 21 30 14 10 6 20 9	[L] [W] [W] [W] [W] [W] [W]
1/28 1992 W- 12,1 9/4 9/11 9/18 9/25 10/3 10/16 10/23 10/30 11/6 11/14	Dallas Bill Cowhi - 4 Dallas at Cleveland Indianapolis at Seattle Houston AFC Central idle Cincinnati at N.Y. Giants at Arizona (OT) Buffalo	17 Er (HEAD 0 17 Steelers 9 17 31 13 30 14 10 17 12 23	27 COACH) Opp. 26 10 21 30 14 10 6 20 9	[L] [W] [W] [L] [W] [W] [L] [W]
1/28 1992 W- 12,1 9/4 9/11 9/18 9/25 10/3 10/4 10/16 10/23 11/6 11/14 11/20	Dallas Bill Cowhi - 4 Dallas at Cleveland Indianapolis at Seattle Houston AFC Central idle Cincinnati at N.Y. Giants at Arizona (OT) at Houston (OT) Buffalo Miami (OT)	17 Ber (HEAD 0 Steelers 9 17 31 13 30 14 10 17 12 23 16	27 COACH) Opp. 26 10 21 30 14 10 6 20 9 10 13	[L] [W] [W] [L] [W] [W] [W] [W] [W]
1/28 W- 12, I 9/4 9/11 9/18 9/25 10/3 10/4 10/16 10/23 10/30 11/6 11/14 11/20 11/27	Dallas Bill Cowhi - 4 Dallas at Cleveland Indianapolis at Seattle Houston AFC Central idle Cincinnati at NY. Giants at Arizona (0T) at Houston (0T) Buffalo Miami (0T) at LA Raiders	17 er (HEAD 0 Steelers 9 17 31 13 30 14 10 17 12 23 16 21	27 Opp. 26 10 21 30 14 10 6 20 9 10 13 3	[L] [W] [W] [L] [W] [W] [W] [W] [W] [W]
1/28 W- 12,1 9/4 9/11 9/18 9/25 10/3 10/4 10/16 10/23 10/30 11/6 11/14 11/20 11/27	Dallas Bill Cowhi - 4 Dallas at Cleveland Indianapolis at Seattle Houston AFC Central idle Cincinnati at N.Y. Giants at Arizona (OT) Buffalo Miami (OT) at LA Raiders at Cincinnati	17 er (HEAD (Steelers 9 17 31 13 30 14 10 17 12 23 16 21 38	27 COACH) Opp. 26 10 21 30 14 10 6 20 9 10 13 3	[L] [W] [W] [L] [W] [W] [W] [W] [W] [W] [W]
1/28 W- 12, I 9/4 9/11 9/18 9/25 10/3 10/4 10/16 10/23 10/30 11/6 11/14 11/20 11/27 12/4 12/11	Dallas Bill Cowhi - 4 Dallas at Cleveland Indianapolis at Seattle Houston AFC Central idle Cincinnati at N.Y. Giants at Arizona (OT) at Houston (OT) Buffalo Miami (OT) at LA. Raiders at Cincinnati Philadelphia	17 Br (HEAD (Steelers 9 17 31 13 30 14 10 17 12 23 16 21 38 14	27 Opp. 26 10 21 30 14 10 6 20 9 10 13 3 15 3	[L] [W] [W] [L] [W] [W] [W] [W] [W] [W] [W] [W] [W]
1/28 W- 12,1 9/4 9/11 9/18 9/25 10/3 10/4 10/16 10/23 11/36 11/14 11/20 11/27 12/11	Dallas Bill Cowhi - 4 Dallas at Cleveland Indianapolis at Seattle Houston AFC Central idle Cincinnati at N.Y. Giants at Arizona (OT) at Houston (OT) Buffalo Miami (OT) at LA Raiders at Cincinnati Cleveland	17 Steelers 9 17 31 13 30 14 10 17 12 23 16 21 38 14 17	27 COACH) Opp. 26 10 21 30 14 10 6 20 9 10 13 3 3 15 3 7	[L] [W] [W] [L] [W] [W] [W] [W] [W] [W] [W] [W] [W]
1/28 W- 12,1 9/4 9/11 9/18 9/25 10/3 10/4 10/16 10/23 10/30 11/6 11/14 11/20 11/27 12/4 12/11 12/18 12/24	Dallas Bill Cowhi 4 Dallas at Cleveland Indianapolis at Seattle Houston AFC Central idle Cincinnati at NY. Giants at Arizona (0T) at Houston (0T) Buffalo Miami (0T) at LA. Raiders at Cincinnati Philadelphia Cleveland at San Diego	17 Steelers 9 17 31 13 30 14 10 17 12 23 16 21 38 14 17 34	27 COACH) Opp. 26 10 21 30 14 10 6 20 9 10 13 3 3 5 7	[L] [W] [W] [L] [W] [W] [W] [W] [W] [W] [W] [W] [W]
1/28 W- 12, I 9/4 9/11 9/18 9/25 10/3 10/4 10/16 10/23 11/6 11/14 11/20 11/27 12/4 12/11 12/18 12/24 [H 7-1,	Dallas Bill Cowhi - 4 Dallas at Cleveland Indianapolis at Seattle Houston AFC Central idle Cincinnati at N.Y. Giants at Arizona (OT) at Houston (OT) Buffalo Miami (OT) at LA. Raiders at Cincinnati Philadelphia Cleveland at San Diego A 5-3]	17 Br (HEAD 0 Steelers 9 17 31 13 30 17 14 10 10 17 12 23 16 21 38 14 17 34 316	27 Opp. 26 10 21 30 14 10 6 20 9 10 13 3 15 3 7 37 234	[L] [W] [W] [L] [W] [W] [W] [W] [W] [W] [W] [W] [W]
1/28 W- 12, I 9/4 9/11 9/18 9/25 10/3 10/4 10/16 10/23 11/30 11/6 11/14 11/20 11/27 12/4 12/11 12/18 12/24 (H 7-1, AFC P	Dallas Bill Cowhi - 4 Dallas at Cleveland Indianapolis at Seattle Houston AFC Central idle Cincinnati at N.Y. Giants at Arizona (0T) at Houston (0T) Buffalo Miami (0T) at L.A. Raiders at Cincinnati Philadelphia Cleveland at San Diego A5-31	17 Br (HEAD 0 Steelers 9 17 31 13 30 14 10 17 12 23 16 21 38 14 17 34 316 Division	27 COACH) Opp. 26 10 21 30 14 10 6 20 9 10 13 3 15 3 7 37 234	[L] [W] [W] [L] [W] [W] [W] [W] [W] [W] [W] [W] [W]
1/28 W- 12, I 9/4 9/11 9/18 9/25 10/3 10/4 10/16 10/23 10/30 11/6 11/12 12/4 12/11 12/18 12/24 (H 7-1, AFC P 1/7	Dallas Bill Cowhi - 4 Dallas at Cleveland Indianapolis at Seattle Houston AFC Central idle Cincinnati at MX. Giants at Arizona (OT) at Houston (OT, Buffalo Miami (OT) at LA Raiders at Cincinnati Philadelphia Cleveland at San Diego A 5-3) Cleveland Cleveland	17 Br (HEAD 0 Steelers 9 17 31 13 30 10 17 12 23 16 21 38 17 34 17 34 316 Divisional 29	27 Opp. 26 10 21 30 14 10 6 20 9 10 13 3 15 3 7 37 234	[L] [W] [W] [L] [W] [W] [W] [W] [W] [W] [W] [W] [W]
1/28 W- 12, I 9/4 9/11 9/18 9/25 10/3 10/4 10/16 10/23 10/30 11/6 11/12 12/4 12/11 12/18 12/24 (H 7-1, AFC P 1/7	Dallas Bill Cowhi - 4 Dallas at Cleveland Indianapolis at Seattle Houston AFC Central idle Cincinnati at N.Y. Giants at Arizona (0T) at Houston (0T) Buffalo Miami (0T) at L.A. Raiders at Cincinnati Philadelphia Cleveland at San Diego A5-31	17 Br (HEAD 0 Steelers 9 17 31 13 30 10 17 12 23 16 21 38 17 34 17 34 316 Divisional 29	27 COACH) Opp. 26 10 21 30 14 10 6 20 9 10 13 3 15 3 7 37 234	[L] [W] [W] [L] [W] [W] [W] [W] [W] [W] [W] [W] [W]

.2/29 Indianapolis 42 14 [W] FC Playoff Game (Divisional) 1/5 at New England 3 28 [L]	AFC Playoff Game (Divisional) 1/7 Cleveland 29 9 [W] AFC Championship Game 1/15 San Diego 13 17 [L]
	>BILL COWHER
S. C.	

1993	Bill Cowh	er (HEAD (COACH)	
W- 9, L-	7	Steelers	Орр.	
9/5	San Francisco	13	24	[L]
9/12	at L.A. Rams	0	27	[L]
9/19	Cincinnati	34	7	[W]
9/27	at Atlanta	45	17	[W]
10/3	AFC Central idl	е		
10/10	San Diego	16	3	[W]
10/17	New Orleans	37	14	[W]
10/24	at Cleveland	23	28	[L]
10/31	AFC Central idl	е		
11/7	at Cincinnati	24	16	[W]
11/15	Buffalo	23	0	[W]
11/21	at Denver	13	37	[L]
11/28	at Houston	3	23	[L]
12/5	New England	17	14	[W]
12/13	at Miami	21	20	[W]
12/19	Houston	17	26	[L]
12/26	at Seattle	6	16	[L]
1/2	Cleveland	16	9	[W]
(H 6-2,	A 3-5)	308	281	
AFC PI	ayoff Game l	Wild Car	rd)	
1/8	at Kansas City	(OT) 24	27	[L]
1992	Bill Cowh	er (HEAD (COACH)	
W- 11, L	5	Steelers	Орр.	

1992	Bill Cowl	her (HEAD (COACH)	
W- 11, L	5	Steelers	Орр.	
9/6	at Houston	29	24	[W]
9/13	N.Y. Jets	27	10	[W]
9/20	at San Diego	23	6	[W]
9/27	at Green Bay	3	17	[L]
10/4	AFC Central id	le		
10/11	at Cleveland	9	17	[L]
10/19	Cincinnati	20	0	[W]
10/25	at Kansas City	27	3	[W]
11/1	Houston	21	20	[W]
11/8	at Buffalo	20	28	[L]
11/15	Detroit	17	14	[W]
11/22	Indianapolis	30	14	[W]
11/29	at Cincinnati	21	9	[W]
12/6	Seattle	20	14	[W]
12/13	at Chicago	6	30	[L]
12/20	Minnesota	3	6	[L]
12/27	Cleveland	23	13	[W]
(H 7-1,	A 4-4)	299	225	
AFC PI	ayoff Game I	(Division	al)	
1/9	Buffalo	3	24	[L]
1991	Chunk No	M /UEAD O	24011)	

1991	Chuck Noll (HEAD CO	ACH)	
W- 7, L-	9 Ste	elers	Орр.	
9/1	San Diego	26	20	[W]
9/8	at Buffalo	34	52	[L]
9/15	New England	20	6	[W]
9/22	at Philadelphia	14	23	[L]
9/29	AFC Central idle			
10/6	at Indianapolis	21	3	[W]
10/14	N.Y. Giants	20	23	[L]
10/20	Seattle	7	27	[L]
10/27	at Cleveland	14	17	[L]
11/3	at Denver	13	20	[L]
11/10	at Cincinnati (OT)	33	27	[W]
11/17	Washington	14	41	[L]
11/24	Houston	26	14	[W]
11/28	at Dallas	10	20	[L]
12/8	at Houston	6	31	[L]
12/15	Cincinnati	17	10	[W]
12/22	Cleveland	17	10	[W]
(H 5-3,	A 2-6)	292	344	

9 10 [L]

37 14 [W]

37 21 [W]

28 31 [L]

204 146

83 YEARS with the Steelers

1990	Chuck No	oll (HEAD CO	DACH)	
W- 9, L-		Steelers	Орр.	
9/9	at Cleveland	3	13	[L]
9/16	Houston	20	9	[W]
9/23	at L.A. Raiders	3	20	[L]
9/30	Miami	6	28	[L]
10/7	San Diego	36	14	[W]
10/14	at Denver	34	17	[W]
10/14	at San Francis		27	[L]
10/21		41	10	[W]
	L.A. Rams			
11/4	Atlanta	21	9	[W]
11/11	AFC Central id		27	fi 1
	at Cincinnati	3	27	[L]
11/25	at N.Y. Jets	24	7	[W]
12/2	Cincinnati	12	16	[L]
12/9	New England		3	[W]
12/16	at New Orlean		6	[W]
12/23	Cleveland	35	0	[W]
12/30	at Houston	14	34	[L]
(H 6-2,	A 3-5)	292	240	
***Noll	's 200th win			
1989	Chuck No	oll (HEAD CO	DACH)	
W- 9, L-	7	Steelers	Орр.	
9/10	Cleveland	0	51	[L]
9/17	at Cincinnati	10	41	ΪLΪ
	Minnesota	27	14	[W]
10/1	at Detroit	23	3	[W]
10/1	Cincinnati	16	26	[L]
10/15	at Cleveland	17	7	[M]
		1,	27	
10/22	at Houston			[L]
10/29	Kansas City	23	17	[W]
11/5	at Denver	7	34	[L]
11/12	Chicago	0	20	
11/19	San Diego	20	17	[W]
11/26	at Miami	34	14	[W]
12/3	Houston	16	23	[L]
12/10	at N.Y. Jets	13	0	[W]
12/17	New England	28	10	[W]
12/24	at Tampa Bay	31	22	[W]
(H 4-4,	A 5-3)	265	326	
AFC PI	ayoff Game	(Wild Car	rd)	
12/31	at Houston (0		23	[W]
AFC PI 1/7	ayoff Game (at Denver	Division 23	al) 24	[L]
1988	Chuck No			[-]
W- 5, L - 9/4	Dallas	Steelers 24	Орр . 21	[W]
9/11			30	
9/11	at Washington	12	17	[L]
	Cincinnati			[L]
9/25	at Buffalo	28	36	[L]
10/2	Cleveland	9	23	[L]
10/9	at Phoenix	14	31	[L]
10/16	Houston	14	34	[L]
10/23	Denver	39	21	[W]
10/30	at N.Y. Jets	20	24	[L]
11/6	at Cincinnati	7	42	[L]
11/13	Philadelphia	26	27	[L]
11/20	at Cleveland	7	27	[L]
11/27	Kansas City	16	10	[W]
12/4	at Houston	37	34	[W]
12/11	at San Diego	14	20	[L]
12/18	Miami	40	24	[W]
	A 1-7)	336	421	- 1

12/11 at San Diego 12/18 Miami (H 4-4, A 1-7)

336 421

1007	
100% At 122.22	
Chuck Noll (HEAD COACH)	
W- 8, L- 7 Steelers Opp.	
	N]
9/20 at Cleveland 10 34 [ιĺ
9/27 N.Y. Jets[Cancelled] - Strike	Ĭ
10/4 at Atlanta 28 12 [\	٧]
10/11 at L.A.Rams 21 31 [L]
	N]
	٧]
	L]
	٧]
	L]
	٧]
	L]
	N]
	W]
	L]
	L]
(H 4-3, A 4-4) 285 299	
Chuck Noll (HEAD COACH)	
W- 6, L- 10 Steelers Opp.	
	L]
	ιĺ
9/21 at Minnesota 7 31 [LÌ
9/28 at Houston (OT) 22 16 [V	٧Ì
10/5 Cleveland 24 27 [L]
10/13 at Cincinnati 22 24 [L]
10/19 New England 0 34 [L]
10/26 Cincinnati 30 9 [\	٧]
11/2 Green Bay 27 3 [\	٧]
	L]
	٧]
	L]
	L]
	N]
	٧]
	L]
(H 4-4, A 2-6) 307 336	
Chuck Noll (HEAD COACH)	
W-7, L-9 Steelers Opp.	
9/8 Indianapolis 45 3 [\	٧]
	L]
9/22 Houston 20 0 [\	٧]
9/30 Cincinnati 24 37 [L]
	L]
	L]
	٧]
	L]
	N]
	N]
	٧ļ
	L]
	L]
	L]
	٧]
12/21 at N.Y. Giants 10 28 [L]

(H 5-3, A 2-6) 379 355

1984	Chuck N	dli (Head C	DACH)	
W- 9, L-	7	Steelers	Орр.	
9/2	Kansas City	27	37	[L]
9/6	at N.Y. Jets	23	17	[W]
	L.A. Rams	24	14	[W]
9/23	at Cleveland	10	20	[L]
	Cincinnati **	38	17	[W]
10/7	Miami	7	31	[L]
10/14	at San Francis		17	[W]
10/21	at Indianapoli		17	[L]
10/28	Atlanta	35	10	[W]
	Houston	35	7	[W]
	at Cincinnati	20	22	[L]
11/19	at New Orlean		27	[L]
11/25	San Diego	52	24	[W]
12/2	at Houston (C		23	[L]
	Cleveland	23	20	[W]
12/16	at L.A. Raiders	13	7	[W]
(H 6-2,	•	387	310	
	150th win			
AFC PI	ayoff Game		al)	
12/30	at Denver	24	17	[W]
	nampionship			
1/6	at Miami	28	45	[L]
1983	Chuck N	DII (HEAD C	DACH)	
W- 10, L	6	Steelers	Орр.	
9/4	Denver	10	14	[L]
9/11	at Green Bay	25	21	[W]
9/18	at Houston	40	28	[W]
9/25	New England	23	28	[L]
10/2	Houston	17	10	[W]
10/10	at Cincinnati	24	14	[W]
10/16	Cleveland	44	17	[W]
10/23	at Seattle	27	21	[W]
10/30	Tampa Bay	17	12	[W]
11/6	San Diego	26	3	[W]
11/13	at Baltimore	24	13	[W]
11/20	Minnesota	14	17	[L]
	at Detroit	3	45	[L]
12/4	Cincinnati	10	23	[L]
12/10		34	7	[W]
		17	20	[L]
	at Cleveland		30	[-]
(H 4-4,	A 6-2)	355	303	[-]
(H 4-4, AFC PI	A 6-2) ayoff Game	355 (Division	303 al)	
(H 4-4,	A 6-2)	355 (Division	303	[L]

1/1	at L.A. Raiders	10	38	[L]
1982	Chuck No	oll (HEAD CO	IACH)	
W- 6, L-	3	Steelers	Орр.	
9/13	at Dallas	36	28	[W]
9/19	Cincinnati (OT)	26	20	[W]
9/26	N.Y. Giants (Car	ncelled) - S	Strike	
10/3	at Denver(Can	celled) - S	trike	
10/11	Philadelphia (0	Cancelled)	- Strik	e
10/17	at Washington	(Cancelle	d) - Sti	rike
10/24	Cleveland(Pos	tponed) -	Strike	
10/31	at Cincinnati(0	Cancelled)	- Strik	e
11/7	Houston(Cano	elled) - St	rike	
11/14	N.Y. Jets (Canc	elled) - Str	ike	
11/21	at Houston	24	10	[W]
11/28	at Seattle	0	16	[L]
12/5	Kansas City	35	14	[W]
12/12	at Buffalo	0	13	[L]

12/19 at Cleveland

12/26 New England

1/2 Cleveland

(H 4-0, A 2-3)

AFC Tournament 1/9 San Diego

83 YEARS with the Steelers

1981	Chuck Noll (HEAD CO	DACH)		1978	Chuck No	II (HEAD CO	IACH)		1975	Chuck Noll	(HEAD CO	JACH)	
W- 8. L-	8 Ste	elers	Орр.		W- 14. L	- 2	Steelers	Орр.		W- 12. I		teelers	Орр.	
9/6	Kansas City	33	37	[L]	9/3	at Buffalo	28	17	[W]	9/21	at San Diego	37	0	[W]
9/10	at Miami	10	30	[L]	9/10	Seattle	21	10	[W]	9/28	Buffalo	21	30	[L]
9/20	N.Y. Jets	38	10	[W]	9/17	at Cincinnati	28	3	[W]	10/5	at Cleveland	42	6	[W]
9/27	New England (OT)	27	21	[W]	9/24	Cleveland (OT)	15	9	[W]	10/12	Denver	20	9	[W]
	at New Orleans	20	6	[W]		at N.Y. Jets	28	17	[W]		Chicago	34	3	[W]
10/11	Cleveland	13	7	[W]	10/8	Atlanta	31	7	[W]	10/26	at Green Bay	16	13	[W]
	at Cincinnati	7	34	[L]		at Cleveland	34	14	[W]		at Cincinnati	30	24	[W]
	Houston	26	13	[W]		Houston	17	24	[L]		Houston	24	17	[W]
	San Francisco	14	17	[L]	10/29		27	24	[W]		Kansas City	28	3	[W]
	at Seattle	21	24	[L]		New Orleans	20	14	[W]		at Houston	32	9	[W
	at Atlanta	34	20	[W]		at L.A. Rams	7	10	[L]		at N.Y. Jets	20	7	[W
	at Cleveland	32	10	[W]		Cincinnati	7	6	[W]		Cleveland	31	17	[W
	L.A. Rams	24	0	[W]		at San Francisc		7	[W]		Cincinnati	35	14	[W
	at Oakland	27	30	[L]		at Houston	13	3	[W]		at L.A. Rams	3	10	[L]
	Cincinnati	10	17	[L]		Baltimore	35	13	[W]	(H 6-1,		373		
	at Houston	20	21	[L]		at Denver	21	17	[W]		ayoff Game (D			Dar
(H 5-3,	A 3-5 J	356	297		(H 7-1,		356	195			Baltimore nampionship G	28	10	[W
1980	Chuck Noll (HEAD CO	DACH)			ayoff Game (I Denver			[w]		Oakland	16	10	[W
W- 9, L-							33	10	[W]		Bowl X (Miami		10	[vv
	Houston Ste	elers 31	Opp. 17	[W]		nampionship (Houston	34	5	[W]		Dallas	21	17	[W
	at Baltimore	20	17	[W]		Bowl XIII (M			[vv]					L***.
	at Cincinnati	28	30	[L]		Dallas	35	31	[W]	1974	Chuck Noll	(HEAD CO)ACH)	
	Chicago	38	30	[M]	1/11				ניין	W- 10. I	- 3, T- 1 St	teelers	Орр.	
	at Minnesota	23	17	[W]	1977	Chuck No	II (HEAD CO	ACH)			Baltimore	30	0	[W
	Cincinnati	16	17	[L]	W- 9. L-	5	Steelers	Орр.			at Denver (OT)	35	35	[T
	Oakland	34	45	[L]		San Francisco	27	0			Oakland	0	17	[L
	at Cleveland	26	27	[L]		Oakland	7	16	[L]		at Houston	13	7	[W
	Green Bay	22	20	[W]		at Cleveland	28	14	[W]		at Kansas City	34	24	[W
	at Tampa Bay	24	21	[W]	10/9	at Houston	10	27	[L]		Cleveland	20	16	ĺw
	Cleveland	16	13	[W]	10/17	Cincinnati	20	14	[W]	10/28	Atlanta	24	17	[W
	at Buffalo	13	28	[L]	10/23	Houston	27	10	[w]	11/3	Philadelphia	27	0	[W
11/30		23	10		10/30	at Baltimore	21	31	[L]	11/10	at Cincinnati	10	17	[L
	at Houston	0	6	[L]	11/6	at Denver	7	21	ĺιĺ	11/17	at Cleveland	26	16	[W
12/14	Kansas City	21	16	[W]	11/13	Cleveland	35	31	[W]	11/25	at New Orleans	28	7	[W]
	at San Diego	17	26	[L]	11/20	Dallas	28	13	[W]	12/1	Houston	10	13	[L]
(H 6-2,		352	313		11/27	at N.Y. Jets	23	20	[W]	12/8	at New England	21	17	[W]
	•				12/4	Seattle	30	20	[W]	12/14	Cincinnati	27	3	[W]
1979	Chuck Noll (HEAD CO	DACH)		12/10	at Cincinnati	10	17	[L]	(H 5-2,	A 5-1-1)	305	189	
W- 12, L	4 Ste	elers	Орр.		12/18	at San Diego	10	9	[W]		ayoff Game (D	ivision	al)	
9/3	at New England (01	Г)* 16	13	[W]	(H 6-1,		283				Buffalo	32	14	[W
	Houston	38	7	[W]		ayoff Game (l					nampionship G			
9/16	at St. Louis	24	21	[W]	12/24	at Denver	21	34	[L]		at Oakland	24	13	
9/23	Baltimore	17	13	[W]	1976	Chuck No		ACH)			Bowl IX (New			
				F. 3		CHUCK NU					Minnesota		6	[W
9/30	at Philadelphia	14	17	[L]						1/12	MIIIIIESUla	16	0	
	at Philadelphia at Cleveland			[L]	W- 10, L		Steelers	Орр.						
10/7		14 51 10	17	[W] [L]	9/12	at Oakland	Steelers 28	Орр . 31	[L]	1973	Chuck Noll	(HEAD CO	DACH)	
10/7 10/14	at Cleveland	14 51	17 35	[W]	9/12 9/19	at Oakland Cleveland	Steelers 28 31	Opp. 31 14	[W]	197 2 W- 10, I	Chuck Noll	(HEAD CO	OACH)	
10/7 10/14	at Cleveland at Cincinnati Denver	14 51 10	17 35 34 7 3	[W] [L]	9/12 9/19 9/26	at Oakland Cleveland New England	28 31 27	Opp. 31 14 30	[W]	W- 10, I 9/16	Chuck Noll - 4 St Detroit	(HEAD CO teelers 24	OACH) Opp. 10	
10/7 10/14 10/22 10/28	at Cleveland at Cincinnati Denver	14 51 10 42 14 38	17 35 34 7 3	[W] [L] [W] [W]	9/12 9/19 9/26 10/4	at Oakland Cleveland New England at Minnesota	28 31 27 6	31 14 30 17	[W] [L]	W- 10, I 9/16 9/23	Chuck Noll -4 Se Detroit Cleveland	(HEAD CO teelers 24 33	OACH) Opp. 10 6	[W
10/7 10/14 10/22 10/28 11/4	at Cleveland at Cincinnati Denver Dallas	14 51 10 42 14 38 30	17 35 34 7 3 7	[W] [L] [W] [W] [W] [W]	9/12 9/19 9/26 10/4 10/10	at Oakland Cleveland New England at Minnesota at Cleveland	28 31 27 6 16	Opp. 31 14 30 17 18	[W] [L] [L]	W- 10, I 9/16 9/23 9/30	Chuck Nolli -4 St Detroit Cleveland at Houston	teelers 24 33 36	OACH) Opp. 10 6 7	[W
10/7 10/14 10/22 10/28 11/4 11/11	at Cleveland at Cincinnati Denver Dallas Washington	14 51 10 42 14 38	17 35 34 7 3	[W] [L] [W] [W]	9/12 9/19 9/26 10/4 10/10 10/17	at Oakland Cleveland New England at Minnesota at Cleveland Cincinnati	28 31 27 6 16 23	Opp. 31 14 30 17 18 6	[W] [L] [L] [W]	W- 10, I 9/16 9/23 9/30 10/7	Chuck Noll - 4 Sr Detroit Cleveland at Houston San Diego	(HEAD CO teelers 24 33 36 38	OACH) Opp. 10 6 7 21	[W [W
10/7 10/14 10/22 10/28 11/4 11/11 11/18	at Cleveland at Cincinnati Denver Dallas Washington at Kansas City	14 51 10 42 14 38 30	17 35 34 7 3 7 3 35 30	[W] [L] [W] [W] [W] [W]	9/12 9/19 9/26 10/4 10/10 10/17 10/24	at Oakland Cleveland New England at Minnesota at Cleveland Cincinnati at N.Y. Giants	28 31 27 6 16 23 27	0pp. 31 14 30 17 18 6	[W] [L] [L] [L] [W]	W- 10, I 9/16 9/23 9/30 10/7	Chuck Nolli -4 Sr Detroit Cleveland at Houston San Diego at Cincinnati	(HEAD CO teelers 24 33 36 38 7	OACH) Opp. 10 6 7 21 19	[W [W [L
10/7 10/14 10/22 10/28 11/4 11/11 11/18 11/25 12/2	at Cleveland at Cincinnati Denver Dallas Washington at Kansas City at San Diego Cleveland (OT) Cincinnati	14 51 10 42 14 38 30 7 33 37	17 35 34 7 3 7 3 35 30 17	[W] [L] [W] [W] [W] [W] [L] [W]	9/12 9/19 9/26 10/4 10/10 10/17 10/24 10/31	at Oakland Cleveland New England at Minnesota at Cleveland Cincinnati at N.Y. Giants San Diego	28 31 27 6 16 23 27 23	0pp. 31 14 30 17 18 6 0	[W] [L] [L] [W] [W]	W- 10, I 9/16 9/23 9/30 10/7 10/14 10/21	Chuck Nolli -4 Si Detroit Cleveland at Houston San Diego at Cincinnati N.Y. Jets	(HEAD CO teelers 24 33 36 38 7 26	OACH) Opp. 10 6 7 21 19 14	[W [W [L [W
10/7 10/14 10/22 10/28 11/4 11/11 11/18 11/25 12/2 12/10	at Cleveland at Cincinnati Denver Dallas Washington at Kansas City at San Diego Cleveland (OT) Cincinnati at Houston	14 51 10 42 14 38 30 7 33 37	17 35 34 7 3 7 3 35 30 17 20	[W] [L] [W] [W] [W] [L] [W] [W]	9/12 9/19 9/26 10/4 10/10 10/17 10/24 10/31 11/7	at Oakland Cleveland New England at Minnesota at Cleveland Cincinnati at N.Y. Giants San Diego at Kansas City	28 31 27 6 16 23 27 23 45	0pp. 31 14 30 17 18 6 0 0	[W] [L] [L] [W] [W] [W]	W- 10, I 9/16 9/23 9/30 10/7 10/14 10/21	Chuck Nolli -4 St Detroit Cleveland at Houston San Diego at Cincinnati N.Y. Jets Cincinnati	24 33 36 38 7 26 20	OACH) Opp. 10 6 7 21 19 14 13	[W [W [L [W [W
10/7 10/14 10/22 10/28 11/4 11/11 11/18 11/25 12/2 12/10 12/16	at Cleveland at Cincinnati Denver Dallas Washington at Kansas City at San Diego Cleveland (OT) Cincinnati at Houston Buffalo	14 51 10 42 14 38 30 7 33 37	17 35 34 7 3 7 3 35 30 17 20 0	[W] [L] [W] [W] [W] [W] [L] [W]	9/12 9/19 9/26 10/4 10/10 10/17 10/24 10/31 11/7 11/14	at Oakland Cleveland New England at Minnesota at Cleveland Cincinnati at N.Y. Giants San Diego at Kansas City Miami	28 31 27 6 16 23 27 23 45	0pp. 31 14 30 17 18 6 0 0 3	[W] [L] [L] [W] [W] [W] [W] [W]	W- 10, I 9/16 9/23 9/30 10/7 10/14 10/21 10/28 11/5	Chuck Nolli -4 St Detroit Cleveland at Houston San Diego at Cincinnati N.Y. Jets Cincinnati Washington	teelers 24 33 36 38 7 26 20 21	OACH) Opp. 10 6 7 21 19 14 13 16	[W [W [L [W [W [W
10/7 10/14 10/22 10/28 11/4 11/11 11/18 11/25 12/2 12/10	at Cleveland at Cincinnati Denver Dallas Washington at Kansas City at San Diego Cleveland (OT) Cincinnati at Houston Buffalo	14 51 10 42 14 38 30 7 33 37	17 35 34 7 3 7 3 35 30 17 20	[W] [L] [W] [W] [W] [L] [W] [W]	9/12 9/19 9/26 10/4 10/10 10/17 10/24 10/31 11/7 11/14 11/21	at Oakland Cleveland New England at Minnesota at Cleveland Cincinnati at N.Y. Giants San Diego at Kansas City Miami Houston	Steelers	Opp. 31 14 30 17 18 6 0 0 3 16	[W] [L] [L] [W] [W] [W] [W] [W]	W- 10, I 9/16 9/23 9/30 10/7 10/14 10/21 10/28 11/5 11/11	Chuck Noll -4 St Detroit Cleveland at Houston San Diego at Cincinnati N.Y. Jets Cincinnati Washington at Oakland	teelers 24 33 36 38 7 26 20 21 17	OACH) Opp. 10 6 7 21 19 14 13 16 9	[W [W [L [W [W [W
10/7 10/14 10/22 10/28 11/4 11/11 11/18 11/25 12/2 12/10 12/16 [H 8-0,	at Cleveland at Cincinnati Denver Dallas Washington at Kansas City at San Diego Cleveland (OT) Cincinnati at Houston Buffalo	14 51 10 42 14 38 30 7 33 37 17 28	17 35 34 7 3 7 3 35 30 17 20 0	[W] [L] [W] [W] [W] [L] [W] [W]	9/12 9/19 9/26 10/4 10/10 10/17 10/24 10/31 11/7 11/14 11/21	at Oakland Cleveland New England at Minnesota at Cleveland Cincinnati at N.Y. Giants San Diego at Kansas City Miami Houston at Cincinnati	Steelers 28 31 27 6 16 23 27 23 45 14 32 7	0pp. 31 14 30 17 18 6 0 0 3 16 3	[W] [L] [L] [W] [W] [W] [W] [W] [W] [W]	W-10,1 9/16 9/23 9/30 10/7 10/14 10/21 10/28 11/5 11/11	Chuck Noll -4 St Detroit Cleveland at Houston Sat Cincinnati N.Y. Jets Cincinnati Washington at Oakland Denver	24 33 36 38 7 26 20 21 17	OACH) Opp. 10 6 7 21 19 14 13 16 9 23	[W [W [L [W [W [W [W [L
10/7 10/14 10/22 10/28 11/4 11/11 11/18 11/25 12/2 12/10 12/16 [H 8-0, *Noll's 1	at Cleveland at Cincinnati Denver Dallas Washington at Kansas City at San Diego Cleveland (OT) Cincinnati at Houston Buffalo A 4-4]	14 51 10 42 14 38 30 7 33 37 17 28	17 35 34 7 3 7 3 35 30 17 20 0	[W] [L] [W] [W] [W] [L] [W] [W]	9/12 9/19 9/26 10/4 10/10 10/17 10/24 10/31 11/7 11/14 11/21 11/28 12/5	at Oakland Cleveland New England at Minnesota at Cleveland Cincinnati at N.Y. Giants San Diego at Kansas City Miami Houston at Cincinnati Tampa Bay	Steelers 28 31 27 6 16 23 27 23 45 14 32 7 42	0pp. 31 14 30 17 18 6 0 0 3 16 3 0	[W] [L] [L] [W] [W] [W] [W] [W] [W] [W] [W]	W-10,1 9/16 9/23 9/30 10/7 10/14 10/21 11/5 11/11 11/18	Chuck Noll -4 Si Detroit Cleveland at Houston San Diego at Cincinnati N.Y. Jets Cincinnati Washington at Oakland Denver at Cleveland	24 33 36 38 7 26 20 21 17 13	OACH) Opp. 10 6 7 21 19 14 13 16 9 23 21	
10/7 10/14 10/22 10/28 11/4 11/11 11/18 11/25 12/2 12/10 12/16 [H 8-0, *Noll's 1	at Cleveland at Cincinnati Denver Dallas Washington at Kansas City at San Diego Cleveland (OT) Cincinnati at Houston Buffalo A 4-4) (00th win ayoff Game (Div	14 51 10 42 14 38 30 7 33 37 17 28	17 35 34 7 3 7 3 35 30 17 20 0	[W] [L] [W] [W] [W] [L] [W] [W]	9/12 9/19 9/26 10/4 10/10 10/17 10/24 10/31 11/7 11/14 11/21 11/28 12/5 12/11	at Oakland Cleveland New England at Minnesota at Cleveland Cincinnati at M. Giants San Diego at Kansas City Miami Houston at Cincinnati Tampa Bay at Houston	Steelers	Opp. 31 14 30 17 18 6 0 0 3 16 3 0 0	[W] [L] [L] [W] [W] [W] [W] [W] [W] [W]	W-10,1 9/16 9/23 9/30 10/7 10/14 10/21 11/25 11/11 11/18 11/25 12/3	Chuck Noll -4 St Detroit Cleveland at Houston San Diego at Cincinnati NY. Jets Cincinnati Washington at Oakland Denver at Cleveland at Miami	24 33 36 38 7 26 20 21 17 13 16	OACH) Opp. 10 6 7 21 19 14 13 16 9 23 21 30	[W [W [L [W [W [W [L [L
10/7 10/14 10/22 10/28 11/4 11/11 11/18 11/25 12/2 12/10 12/16 [H 8-0, *Noll's 1	at Cleveland at Cincinnati Denver Dallas Washington at Kansas City at San Diego Cleveland (OT) Cincinnati at Houston Buffalo A 4-4) (00th win ayoff Game (Div	14 51 10 42 14 38 30 7 33 37 17 28 416 vision 34 me	17 35 34 7 3 7 3 3 35 30 17 20 0 262	[W] [L] [W] [W] [W] [W] [W] [W]	9/12 9/19 9/26 10/4 10/10 10/17 10/24 10/31 11/7 11/14 11/21 11/28 12/5 12/11 [H6-1,	at Oakland Cleveland New England at Minnesota at Cleveland Cincinnati at M.Y. Giants San Diego at Kansas City Miami Houston at Cincinnati Tampa Bay at Houston A 4-3]	Steelers	0pp. 31 14 30 17 18 6 0 0 3 16 3 0 0 138	[W] [L] [L] [W] [W] [W] [W] [W] [W] [W] [W]	W- 10,1 9/16 9/23 9/30 10/7 10/14 10/21 10/28 11/5 11/18 11/25 12/3 12/9	Chuck Noll -4 St Detroit Cleveland at Houston San Diego at Cincinnati NY. Jets Cincinnati Washington at Dakland Denver at Cleveland at Miami Houston	24 33 36 38 7 26 20 21 17 13 16 26 33	OACH) Opp. 10 6 7 21 19 14 13 16 9 23 21 30 7	[W [W [L [W [W [L [L [L
10/7 10/14 10/22 10/28 11/4 11/11 11/18 11/25 12/2 12/10 12/16 (H 8-0, *Noll's 1 AFC PI 12/30 AFC CR	at Cleveland at Cincinnati Denver Dallas Washington at Kansas City at San Diego Cleveland (OT) Cincinnati at Houston Buffalo A 4-4) (00th win ayoff Game (Div Miami	14 51 10 42 14 38 30 7 33 37 17 28 416	17 35 34 7 3 7 3 3 35 30 17 20 0 262	[W] [L] [W] [W] [W] [L] [W] [L] [W] [W]	9/12 9/19 9/26 10/4 10/10 10/17 10/24 10/31 11/7 11/14 11/21 11/28 12/5 12/51 12/11 (H6-1,	at Oakland Cleveland New England at Minnesota at Cleveland Cincinnati at N.Y. Giants San Diego at Kansas City Miami Houston at Cincinnati Tampa Bay at Houston A4-3] ayoff Game (I	Steelers	0pp. 31 14 30 17 18 6 0 0 3 16 3 0 0 138	[W] [L] [L] [W] [W] [W] [W] [W] [W] [W] [W]	W- 10, I 9/16 9/23 9/30 10/7 10/14 10/21 10/28 11/5 11/11 11/18 11/25 12/3 12/9	Chuck Noll -4 St Detroit Cleveland at Houston San Diego at Cincinnati N.Y. Jets Cincinnati Washington at Oakland Denver at Cleveland at Miami Houston at San Francisco	24 33 36 38 7 26 20 21 17 13 16 26 33 37	OPP. 10 6 7 21 19 14 13 16 9 23 21 30 7 14	[W] [W] [W] [W] [W] [W] [L] [L] [W]
10/7 10/14 10/22 10/28 11/4 11/11 11/18 11/25 12/2 12/10 12/16 (H 8-0, *Noll's 1 AFC PI 12/30 AFC CF	at Cleveland at Cincinnati Denver Dallas Washington at Kansas City at San Diego Cleveland [OT] Cincinnati at Houston Buffalo A 4-4] LOOth win ayoff Game (Div Miami	144 51 10 42 14 38 30 7 33 37 17 28 416 416 415ion 34 416 27	17 35 34 7 3 7 3 35 30 17 20 0 262 14	[W]	9/12 9/19 9/26 10/4 10/10 10/17 10/24 10/31 11/7 11/14 11/21 11/28 12/5 12/11 [H6-1,	at Oakland Cleveland New England at Minnesota at Cleveland Cincinnati at N.Y. Giants San Diego at Kansas City Miami Houston at Cincinnati Tampa Bay at Houston A 4-3) avpoff Game (i) at Baltimore	Steelers 28 31 27 6 6 16 6 23 27 23 45 14 32 7 42 21 342 Division 40	0pp. 31 14 30 17 18 6 0 0 3 16 3 0 0 138	[W] [L] [L] [W] [W] [W] [W] [W] [W] [W] [W]	W- 10, I 9/16 9/23 9/30 10/7 10/14 10/21 11/28 11/5 11/11 11/18 11/25 12/3 12/3 12/9 12/15 (H.7-1,	Chuck Noll -4 St Detroit Cleveland at Houston San Diego at Cincinnati NY. Jets Cincinnati Washington at Oakland Denver at Cleveland at Miami Houston at San Francisco a 3-3-3	(HEAD CC teelers 24 33 36 38 7 26 20 21 17 13 16 26 33 37 347	OACH) Opp. 10 6 7 21 19 14 13 16 9 23 21 30 7 14 210	[W] [W] [W] [W] [W] [W] [W] [W] [W] [L]
10/7 10/14 10/22 10/28 11/4 11/11 11/18 11/25 12/2 12/10 12/16 (H 8-0, *Noll's 1 4FC Pl 12/30 AFC Cf 1/6 Super	at Cleveland at Cincinnati Denver Dallas Washington at Kansas City at San Diego Cleveland [0T] Cincinnati at Houston Buffalo A4-4] 100th win ayoff Game [Div Miami Hampionship Gan Houston	144 51 10 42 14 38 30 7 33 37 17 28 416 416 415ion 34 416 27	17 35 34 7 3 7 3 35 30 17 20 0 262 14	[W]	9/12 9/19 9/26 10/4 10/10 10/17 10/24 10/31 11/7 11/14 11/21 11/28 12/5 12/11 (H 6-1,	at Oakland Cleveland New England at Minnesota at Cleveland Cincinnati at N.Y. Giants San Diego at Kansas City Miami Houston at Cincinnati Tampa Bay at Houston A4-3] ayoff Game (I	Steelers 28 31 27 6 6 16 6 23 27 23 45 14 32 7 42 21 342 Division 40	0pp. 31 14 30 17 18 6 0 0 0 3 16 3 0 0 138	[W] [L] [L] [W] [W] [W] [W] [W] [W] [W] [W]	1978 W- 10, I 9/16 9/23 9/30 10/7 10/14 10/21 11/28 11/5 11/11 11/18 11/25 12/3 12/9 12/15 (H.7-1,	Chuck Noll -4 St Detroit Cleveland at Houston San Diego at Cincinnati N.Y. Jets Cincinnati Washington at Oakland Denver at Cleveland at Miami Houston at San Francisco	(HEAD CC teelers 24 33 36 38 7 26 20 21 17 13 16 26 33 37 347	OACH) Opp. 10 6 7 21 19 14 13 16 9 23 21 30 7 14 210	[W [W [L [W [W [L [L [L

3 [W]

33 [L]

24

41 [L]

31

52 [L]

6 [W]

q [W]

20

6 [L]

27

28 [W]

33 [w]

Орр.

27 [L]

24

20

14 [W]

13 [W]

21 [L]

31 [L]

42

35 [L]

47 [L]

35 [L]

24 [W]

21 [L]

7 [W]

30 [L]

34

30

30 [L]

21 [L]

7

[L]

[L]

[L]

[L]

[L]

[W]

[L]

[W]

[W]

Chuck Noll (HEAD COACH) Chuck Noll (HEAD COACH) 1966 Bill Austin (HEAD COACH) W-11.I-3 Steelers Орр. W-1.1-13 Steelers Opp. W- 5. L- 8. T- 1 Steelers Opp. 9/17 Oakland 34 28 [W] 9/21 Detroit 16 13 [W] 9/11 N.Y. Giants 34 34 [T] 9/24 at Cincinnati 10 15 [L] 9/28 at Philadelphia 27 41 [L] 9/18 Detroit 17 10/1 at St. Louis 25 19 [W] 10/5 St. Louis 14 27 [L] 9/25 Washington 27 10/8 at Dallas 13 17 10/12 at N.Y. Giants 7 10 10/2 at Washington 10 [L] [L] 10/15 Houston 24 7 [W] 10/18 at Cleveland 31 42 [L] 10/8 at Cleveland 10 10/22 New England 33 3 [W] 10/26 Washington 7 14 [L] 10/16 Philadelphia 14 10/29 at Buffalo 38 21 [W] 11/2 Green Bay 34 38 10/30 at Dallas 21 11/5 Cincinnati 40 17 [W] 11/9 at Chicago 7 38 [L] 11/6 Cleveland 16 11/12 Kansas Citu 16 7 [W] 11/16 Cleveland 3 24 11/13 St. Louis 30 11/19 at Cleveland 24 26 11/23 at Minnesota 14 52 11/20 Dallas 7 [L] 11/26 Minnesota 23 10 [W] 11/30 at St. Louis 10 47 [L] 11/27 at St. Louis 3 12/3 Cleveland [W] 12/7 Dallas 7 10 12/4 at Philadelphia 23 30 0 12/10 at Houston 9 3 [W] 12/14 N.Y. Giants 17 21 12/11 at N.Y. Giants 47 12/17 at San Diego 24 2 [W] 12/21 at New Orleans 24 27 [L] 12/18 at Atlanta 57 (H 7-0, A 4-3) 343 175 (H 1-6, A 0-7) 218 404 (H 3-3-1, A 2-5) 316 347 AFC Playoff Game (Divisional) Bill Austin (HEAD COACH) Mike Nixon (HEAD COACH) 12/23 Oakland 13 [W] AFC Championship Game W- 2. L- 11. T- 1 Steelers Орр. W- 2. L- 12 Steelers 12/31 Miami 17 21 [L] 9/15 N.Y. Giants 20 34 [L] 9/19 Green Bay 9 41 9/22 at L.A. Rams 10 45 [L] 9/26 at San Francisco 17 Chuck Noll (HEAD COACH) 9/29 Baltimore 7 41 [L] 10/3 N.Y. Giants 13 23 W- 6. L- 8 Steelers Opp. 10/5 at Cleveland 10/9 at Cleveland 24 31 19 9/19 at Chicago 15 17 [L] 10/13 at Washington 13 16 [L] 10/17 St. Louis 7 9/26 Cincinnati 21 10 [W] 10/20 New Orleans 12 16 [L] 10/24 at Philadelphia 20 6 3 10/3 San Diego 21 17 [W] 10/27 Philadelphia [W] 10/31 Dallas 22 10/10 at Cleveland 17 27 [L] 11/3 at Atlanta 41 21 [W] 11/7 at St. Louis 17 10/18 at Kansas City 38 [L] 11/10 at St. Louis 28 28 [T] 11/4 at Dallas 17 24 10/24 Houston 23 16 [W] 11/17 Cleveland 24 45 [L] 11/21 Washington 3 10/31 at Baltimore 21 34 [L] 11/24 San Francisco 28 45 11/28 Cleveland 21 11/7 Cleveland 26 9 [W] 12/1 St. Louis 10 20 [L] 12/5 at N.Y. Giants 10 11/14 at Miami 21 24 [L] 12/8 at Dallas 7 28 [L] 12/12 Philadelphia 13 11/21 N.Y. Giants 17 13 [W] 12/15 at New Orleans 14 24 12/19 at Washington [L] 14 11/28 Denver 22 [L] (H 1-6, A 1-5-1) 244 397 (H 1-6, A 1-6) 202 397 12/5 at Houston 3 29 [L] Bill Austin (HEAD COACH) 1964 Buddy Parker (HEAD COACH) 12/12 at Cincinnati 21 13 [W] 12/19 L.A. Rams 14 23 [L] W- 4. L- 9. T- 1 Steelers Opp. W- 5. L- 9 Steelers Opp. (H 5-2, A 1-6) 246 292 9/17 Chicago 41 13 [W] 9/13 L.A. Rams 14 26 9/24 St. Louis 14 28 9/20 N.Y. Giants 27 [L] Chuck Noll (HEAD COACH) 10/1 at Philadelphia 24 34 [L] 9/27 Dallas 23 17 W- 5, L- 9 Steelers Opp. 10/7 at Cleveland 10 21 10/4 at Philadelphia 7 [L] 9/20 Houston 7 19 [L] 10/15 N.Y. Giants 24 27 10/10 at Cleveland 23 9/27 at Denver 13 16 [L] 10/22 Dallas 21 24 [L] 10/18 at Minnesota 10 10/3 at Cleveland 7 15 [L] 10/29 at New Orleans 14 10 10/25 Philadelphia 10 [W] 10/11 Buffalo 23 10 [W] 11/5 Cleveland 14 34 11/1 Cleveland 17 10/18 at Houston 7 3 [W] 11/12 at St. Louis 14 14 [T] 11/8 at St. Louis 30 34 10/25 at Oakland 14 31 [L] 11/19 at N.Y. Giants 20 28 11/15 Washington Π 27 41 [L] 11/2 Cincinnati 21 10 [W] 11/26 Minnesota 11/22 at N.Y. Giants 44 17 11/8 N.Y. Jets 21 17 [W] 12/3 at Detroit 24 14 [W] 11/29 St. Louis 20 11/15 Kansas City 14 31 [L] 12/10 Washington 10 15 12/6 at Washington 14 [L] 11/22 at Cincinnati 7 34 [L] 12/17 at Green Bay 24 17 12/13 at Dallas [W] 14 17 11/29 Cleveland 28 9 [W] (H 1-6, A 3-3-1) 281 320 (H 2-5, A 3-4) 253 315

83 YEARS with the Steelers

12/6 Green Bay

12/20 at Philadelphia

12/13 at Atlanta

(H 4-3, A 1-6)

12 20 [L]

20 30 [L]

210 272

27 [L]

16

(H 4-3, A 2-5)

295 287

83 YEARS with the Steelers

1000				
1963			D COAC	H)
W- 7, L-		Steelers	Орр.	
9/15	at Philadelphia	21	21	[T]
9/22	N.Y. Giants	31	0	[W]
9/29	St. Louis	23	10	[W]
10/5	at Cleveland	23	35	[L]
10/13	at St. Louis	23	24	[L]
10/20	Washington	38	27	[W]
10/27	Dallas	27	21	[W]
11/3	at Green Bay	14	33	[L]
11/10	Cleveland	9	7	[W]
11/17	at Washington	34	28	[W]
11/24	Chicago	17	17	[T]
12/1	Philadelphia	20	20	[T]
12/8	at Dallas	24	19	[W]
12/15	at N.Y. Giants	17	33	[L]
(H 5-0-	2, A 2-4-1)	321	295	
1968	Buddy Pa	rker (HE <i>l</i>	D COAC	H)
W- 9, L-	5	Steelers	Орр.	
9/16	at Detroit	7	45	[L]
9/23	at Dallas	30	28	[W]
9/30	N.Y. Giants	27	31	[L]
10/6	Philadelphia	13	7	[W]
10/14	at N.Y. Giants	20	17	[W]
10/21	Dallas	27	42	[L]
10/28	Cleveland	14	41	[L]
11/4	Minnesota	39	31	[W]
11/11	at St. Louis	26	17	[W]
11/18	Washington	23	21	[W]
11/25	at Cleveland	14	35	[L]
12/2	St. Louis	19	7	[W]
12/9	at Philadelphia	26	17	[W]
12/16	at Washington	27	24	[W]
(H 4-3,	A 5-2)	312	363	
Playof	f Bowl (Miam	i, Fla.)		
1/6	Detroit	10	17	[L]
1961	Buddy Pa	rker (HE <i>l</i>	D COAC	H)
W- 6, L-		Steelers	Орр.	
9/17	at Dallas	24	27	[L]
9/24	N.Y. Giants	14	17	[L]
10/1	at L.A. Rams	14	24	[L]
10/8	at Philadelphia		21	[L]
10/15		20	0	[W]
10/22	Cleveland	28	30	[L]
10/29	San Francisco	20	10	[W]
11/5	at Cleveland	17	13	[W]
11/12	Dallas	37	7	[W]
11/19	at N.Y. Giants	21	42	[L]
11/26	St. Louis	30	27	[W]
12/3	Philadelphia	24	35	[L]
12/10	at Washington	30	14	[W]
12/17	at St. Louis	0	20	[L]
(U A 2	V 3 E)	205	207	

1960	Buddy Po	arkor (UEA	n coac	ш
W- 5, L-	_	Steelers	Орр.	n)
9/24	at Dallas	35	28	[W]
10/2	at Cleveland	20	28	[L]
	N.Y. Giants	17	19	[L]
10/16	St. Louis	27	14	[M]
10/23	at Washington		27	[T]
10/30	Green Bay	13	19	[L]
11/6	at Philadelphi		34	[L]
11/13	at N.Y. Giants	24	27	[L]
11/20	Cleveland	14	10	[M]
11/27	Washington	22	10	[W]
12/11	Philadelphia	27	21	[W]
12/18	at St. Louis	7	38	[L]
	A 1-4-1)	240	275	[-]
1959				
	Daday			H)
W- 6, L-		Steelers	Opp.	
	Cleveland	17	7	[W]
10/4	Washington	17	23	[L]
	at Philadelphi		28	[L]
10/18	at Washington		6	[W]
10/25	New York	16	21	[L]
11/1	at Chicago Ca		45	[L]
	Detroit	10	10	[T]
11/15	at New York	14	9	[W]
11/22	at Cleveland	21	20	[W]
	Philadelphia	31	0	[W]
12/6	at Chicago Be		27	[L]
12/13	Chicago Cards		20	[W]
(H 3-2-	1, A 3-3)	257	216	
1958	Buddy Po	arker (HEA	D COAC	H)
W- 7, L-	4, T- 1	Steelers	Орр.	
9/28	at San Francis		23	[L]
10/5	Cleveland	12	45	[L]
	Philadelphia	24	3	[W]
10/19	at Cleveland	10	27	[L]
	at New York	6	17	[L]
11/2	Washington	24	16	[W]
	at Philadelphi		24	[W]
11/16	New York	31	10	[W]
	at Chicago Ca		20	[W]
11/30	Chicago Bears		10	[W]
12/7	at Washington		14	[T]
12/13	Chicago Cards		21	[W]
(H 5-1,	A 2-3-1)	261	230	
1957	Buddy Po	arker (HEA	D COAC	H)
W- 6, L-		Steelers	Орр.	
9/29	Washington	28	7	[W]
10/5	Cleveland	12	23	[L]
10/13	Chicago Cards		20	[W]
10/20	at New York	0	35	[L]
10/27	Philadelphia	6	0	[W]
11/3	at Baltimore	19	13	[W]
11/10	at Cleveland	0	24	[L]
44104				

1956	Walt Kiesl	ina (HEA	D COACI	1)
W- 5. L-		Steelers	Орр.	,
	Washington	30	13	[W]
10/6	Cleveland	10	14	[L]
	Philadelphia	21	35	[L]
10/14	at New York	10	38	[L]
10/21		24	16	[W]
11/4	at Cleveland New York	14	17	
11/4	at Philadelphia	7	14	[L]
11/11	Chicago Cards	14	7	[W]
11/16	at Chicago Card		38	[VV]
12/2	L.A. Rams	30	13	[W]
	at Detroit	7	45	[L]
12/16	at Washington	23	0	[W]
(H 3-3,		217	250	[vv]
(H 3-3,				
19,55	Walt Kiesl			1)
W- 4, L-		Steelers	Opp.	Die
	Chicago Cards	14	7	[W]
10/2	at L.A. Rams	26	27	[L]
	New York	30	23	[W]
10/15	Philadelphia	13	7	[W]
	at New York	19	17	[W]
10/30		0	24	[L]
11/5			27	[L]
11/13	Detroit	28	31	[L]
	at Cleveland	14	41	[L]
11/27	Washington	14	23	[L]
	Cleveland	7	30	[L]
12/11		17	28	[L]
(H 3-3,		195	285	
1954	Walt Kiesl			1)
W- 5, L-		Steelers	Орр.	for all
	at Green Bay	21	20	[W]
10/2	Washington	37	7	[W]
10/9	at Philadelphia	22	24	[L]
10/17	Cleveland	55	27	[W]
10/23		17	7	[W]
10/31	at Chicago Card		17	[L]
	New York	6	31	[L]
11/14	at Washington	14	17	[L]
	San Francisco	3	31	[L]
11/28	Chicago Cards	20	17	[W]
12/5	at New York	3	24	[L]
12/12	at Cleveland	7	42	[L]
(H 4-2,	A 1-5)	219	263	
1953	Joe Bach (HEAD COA	CH)	
W- 6, L-		Steelers	Орр.	
9/27	at Detroit	21	38	[L]
10/3	New York	24	14	[W]
10/11	Chicago Cards	31	28	[W]
10/17	at Philadelphia	7	23	[L]
10/24	Green Bay	31	14	[W]
11/1	Philadelphia	7	35	[L]
11/8	at Cleveland	16	34	[L]
11/15	at New York	14	10	[W]
4 4 400	Cleveland	16	20	[L]
11/22	Washington	10	20	

20 35 [L]

7 49 [L]

108 328

83 YEARS with the Steelers

1952	Joe Bach (HEAD COAC	H)	
W- 5, L-	7 S	teelers	Орр.	
9/28	Philadelphia	25	31	[L]
10/4	Cleveland	20	21	[L]
10/12	at Philadelphia	21	26	[L]
10/19	Washington	24	28	[L]
10/26	at Chicago Card	s 34	28	[W]
11/2	at Washington	24	23	[W]
11/9	Detroit	6	31	[L]
11/16	at Cleveland	28	29	[L]
11/23	Chicago Cards	17	14	[W]
11/30	New York	63	7	[W]
12/7	at San Francisco	24	7	[W]
12/14	at L.A. Rams	14	28	[L]
(H 2-4,	A 3-3)	300	273	
1051				

	1951	John Mich	elosen (HEAD CO	ACH)		
	W- 4, L- 7, T- 1 Steelers Opp.						
	10/1	New York	13	13	[T]		
	10/7	at Green Bay	33	35	[L]		
	10/14	San Francisco	24	28	[L]		
	10/21	at Cleveland	0	17	[L]		
	10/28	at Chicago Card	ls 28	14	[W]		
	11/4	Philadelphia	13	34	[L]		
	11/11	Green Bay	28	7	[W]		
	11/18	Washington	7	22	[L]		
	11/25	at Philadelphia	17	13	[W]		
	12/2	at New York	0	14	[L]		
	12/9	Cleveland	0	28	[L]		
	12/16	at Washington	20	10	[W]		
[H 1-4-1, A 3-3] 183 235							

म्बन	John Miche	elosen (I	IEAD CO	ACH)
W- 6, L-	6	Steelers	Орр.	
9/17	New York	7	18	[L
9/24	at Detroit	7	10	[L
10/1	at Washington	26	7	[W
10/7	Cleveland	17	30	[L
10/15	at New York	17	6	[W
10/22	Philadelphia	10	17	[L
10/29	at Cleveland	7	45	[L
11/5	at Philadelphia	9	7	[W
11/12	Baltimore	17	7	[W
11/23	at Chicago Card	ls 28	17	[W
12/3	Washington	7	24	[L
12/10	Chicago Cards	28	7	[W
(H 2-4, A 4-2) 180 195				

1949	John Michelo	sen (IEAD CO.	ACH)
W- 6, L-	5, T- 1 Ste	elers	Орр.	
9/25	New York Giants	28	7	[W]
10/3	Washington	14	27	[L]
10/8	Detroit	14	7	[W
10/16	at New York Giants	s 21	17	[W
10/23	New York Bulldogs	s 24	13	[W
10/30	Philadelphia	7	38	[L]
11/6	at Washington	14	27	[L]
11/13	L.A. Rams	7	7	[T
11/20	at Green Bay	30	7	[W
11/27	at Philadelphia	17	34	[L]
12/4	at Chicago Bears	21	30	[L]
12/11	at New York Bulldog	s 27	0	[W
(H 3-2-1	l, A 3-3)	224	214	

1948	John Michel	J/	IFAD OO	A O I I \
	JUILLI WILLIAM			AUH)
W- 4, L-		teelers	Opp.	Ft 1
9/26	at Washington	14	17	[L]
10/3		24	14	[W]
10/10	Washington	10	7	[W]
10/17	at Boston	7	13	[L]
10/24	at New York	27	34	[L]
10/31	Philadelphia	7	34	[L]
11/7	Green Bay	38	7	[W]
11/14	Chicago Cards	7	24	[L]
11/21	at Detroit	14	17	[L]
11/28		0	17	[L]
12/5		38	28	[W]
12/12	at L.A. Rams	14	31	[L]
(H 4-2,	A 0-6)	200	243	
1947	Jock Suther	land (H	EAD COA	CH)
W- 8, L-	4 Si	teelers	Орр.	
9/21	Detroit	17	10	[W]
9/29	L.A. Rams	7	48	[L]
10/5	at Washington	26	27	[L]
10/12	at Boston	30	14	[W]
10/19	Philadelphia	35	24	[W]
10/26	at New York	38	21	[W]
11/2	at Green Bay	18	17	[W]
11/9	Washington	21	14	[W]
11/16	New York	24	7	[W]
11/23	at Chicago Bears	7	49	[L]
11/30	at Philadelphia	0	21	[L]
12/7	Boston	17	7	[W]
(H 5-1,		240	259	
Easter	n Division Play	off .		
12/21	Philadelphia	0	21	[L]
1946	Jock Suther	land (H	EAD COA	CH)
W- 5, L-	5, T- 1 S	teelers	Орр.	
9/20	Chicago Cards	14	7	[W]
9/29	at Washington	14	14	[T]
10/6	New York	14	17	[1]

Jock Sutherland (HEAD COACH)						
W- 5, L- 5, T- 1 Steelers Opp.						
9/20	Chicago Cards	14	7	[W]		
9/29	at Washington	14	14	[T]		
10/6	New York	14	17	[L]		
10/13	Boston	16	7	[W]		
10/20	at Green Bay	7	17	[L]		
10/27	at Boston	33	7	[W]		
11/3	Washington	14	7	[W]		
11/10	at Detroit	7	17	[L]		
11/17	Philadelphia	10	7	[W]		
11/24	at New York	0	7	[L]		
12/1	at Philadelphia	a 7	10	[L]		
(H 4-1,	A 1-4-1)	136	117			
1045						

1945	Jim Leon	ard (HEAD	COACH)	
W- 2, L-	8	Steelers	Орр.	
9/25	at Boston	7	28	[L]
10/7	New York	6	34	[L]
10/14	Washington	0	14	[L]
10/21	at New York	21	7	[W]
10/28	Boston	6	10	[L]
11/4	Philadelphia	3	45	[L]
11/11	Chicago Cards	23	0	[W]
11/18	at Philadelphi	a 6	30	[L]
11/25	at Chicago Bea	ars 7	28	[L]
12/2	at Washington	0	24	[L]
(H 1-4,	A 1-4)	79	220	

Walt Kiesling and Phil Handler (HEAD COACHES)					
W- 0, L-	10	Steelers	Орр.		
9/24	Cleveland	28	30	[L]	
10/8	Green Bay	7	34	[L]	
10/15	at Chicago Bea	irs 7	34	[L]	
10/22	at New York	0	23	[L]	
10/29	at Washington	20	42	[L]	
11/5	Detroit	6	27	[L]	
11/12	at Detroit	7	21	[L]	
11/19	Cleveland •	6	33	[L]	

*Combined with Chicago Cards

11/26 Green Bay • 12/3 Chicago Bears

(H 0-6, A 0-4)

Home game played in Chicago

 Walt Kiesling and

Greasy Neale (HEAD COACHES)					
W- 5, L-	4, T- 1 S	teelers	Орр.		
10/2	Brooklyn •	17	0	[W]	
10/9	New York	28	14	[W]	
10/17	at Chicago Bear	s 21	48	[L]	
10/24	at New York	14	42	[L]	
10/31	Chicago Cards	34	13	[W]	
11/7	Washington •	14	14	[T]	
11/14	at Brooklyn	7	13	[L]	
11/21	Detroit	35	34	[W]	
11/28	at Washington	27	14	[W]	
12/5	Green Bay •	28	38	[L]	
(H 4-1-1	l, A 1-3)	225	230		

*Combined with Philadelphia Eagles
• Home game played in Philadelphia

1942	Walt Kies	ling (HE	D COAC	H)
W- 7, L-	4	Steelers	Орр.	
9/13	Philadelphia	14	24	[L]
9/20	at Washington	14	24	[L]
10/4	New York	13	10	[W]
10/11	at Brooklyn	7	0	[W]
10/18	at Philadelphia	a 14	0	[W]
10/25	Washington	0	14	[L]
11/1	at New York	17	9	[W]
11/8	at Detroit	35	7	[W]
11/22	Chicago Cards	19	3	[W]
11/29	Brooklyn	13	0	[W]
12/6	at Green Bay	21	24	[L]
(H 3-2,	A 4-2)	167	119	

Burt Bell, Aldo Donelli, Walt Kiesling (HEAD COACHES)

W- 1, L-	9, T- 1	Steelers	Орр.	
9/7	at Cleveland	14	17	[L]
9/21	Philadelphia	7	10	[L]
10/5	New York	10	37	[L
10/12	Washington	20	24	[L]
10/19	at New York	7	28	[L
10/26	at Chicago Bea	rs 7	34	[L]
11/2	at Washington	3	23	[L]
11/9	at Philadelphia	. 7	7	[T]
11/16	Brooklyn	14	7	[W
11/23	Green Bay	7	54	[L]
11/30	at Brooklyn	7	35	[L]
(H 1-4,	A 0-5-1)	103	276	

83 YEARS with the Steelers

1940	Walt Kies	sling (HEA	D COACI	H)
W- 2, L-	7, T- 2	Steelers	Орр.	
9/8	Chicago Cards	7	7	[T]
9/15	New York	10	10	[T]
9/22	at Detroit	10	7	[W]
9/29	Brooklyn	3	10	[L]
10/6	Washington	10	40	[L]
10/13	at Brooklyn	0	21	[L]
10/20	at New York	0	12	[L]
10/27	at Green Bay	3	24	[L]
11/3	at Washington	10	37	[L]
11/10	Philadelphia	7	3	[W]
11/28	at Philadelphia	a 0	7	[L]
(H 1-2-	2, A 1-5)	60	178	

Walt Kiesling and Johnny "Blood" McNally

	(HEAD CUACH)			
W- 1, L-	9, T- 1	Steelers	Орр.	
9/14	at Brooklyn	7	12	[L]
9/24	Chicago Cards	0	10	[L]
10/2	Chicago Bears	0	32	[L]
10/8	New York	7	14	[L]
10/15	at Washington	14	44	[L]
10/22	Washington	14	21	[L]
10/29	at Cleveland	14	14	[T]
11/5	at Brooklyn	13	17	[L]
11/19	at New York	7	23	[L]
11/23	at Philadelphia	a 14	17	[L]
11/26	Philadelphia	24	12	[W
(H 1-4,	A 0-5-1)	114	216	

Johnny "Blood" McNally (HEAD COACH)

	(
W- 2, L-	9	Steelers	Орр.	
9/9	at Detroit	7	16	[L]
9/11	New York	14	27	[L]
9/16	at Philadelphia	a 7	27	[L]
9/23	at Brooklyn	17	3	[W]
10/3	at New York	13	10	[W]
10/9	Brooklyn	7	17	[L]
10/23	at Green Bay	0	20	[L]
11/6	Washington	0	7	[L]
11/20	at Philadelphia	7	14	[L]
11/27	at Washington	0	15	[L]
12/4	at Cleveland	7	13	[L]
(H O-3,	A 2-6)	79	169	

1937 Johnny "Blood" McNally

(HEAD COACH)			
W- 4, L- 7 St	eelers	Орр.	
9/5 Philadelphia	27	14	[W]
9/19 at Brooklyn	21	0	[W]
9/26 New York	7	10	[L]
10/4 Chicago Bears	0	7	[L]
10/10 at Detroit	3	7	[L]
10/17 at Washington	20	34	[L]
10/24 Chicago Cubs	7	13	[L]
10/31 Philadelphia	16	7	[W]
11/7 at New York	0	17	[L]
11/14 Washington	21	13	[W]
11/21 Brooklyn	0	23	[L]
(H 3-4, A 1-3)	122	145	

1936	Joe Bach	(HEAD COAC	CH)	
W- 6, L-	6	Steelers	Орр.	
9/13	Boston	10	0	[W]
9/23	at Brooklyn	10	6	[W]
9/27	New York	10	7	[W]
10/4	Chicago Bears	9	27	[L]
10/14	Philadelphia	17	0	[W]
10/18	at Chicago Bea	rs 6	26	[L]
10/25	at Green Bay	10	42	[L]
11/1	Brooklyn	10	7	[W]
11/5	at Philadelphia	6	0	[W]
11/8	at Detroit	3	28	[L]
11/15	at Chicago Card	ds 6	14	[L]
11/29	at Boston	0	30	[L]
(H 4-1,	A 2-5)	97	187	
1935	Joe Bach	(HEAD COAG	CH)	
W- 4, L-	8	Steelers	Орр.	

1935	Joe Bach	(HEAD COAD	CH)	
W- 4, L-	8	Steelers	Орр.	
9/13	at Philadelphia	a 17	7	[W]
9/22	New York	7	42	[L]
9/29	Chicago Bears	7	23	[L]
10/6	at Green Bay	0	27	[L]
10/9	Philadelphia	6	17	[L]
10/20	Chicago Cards	17	13	[W]
10/27	Boston	6	0	[W]
11/3	Brooklyn	7	13	[L]
11/10	at Brooklyn	16	7	[W]
11/24	Green Bay	14	34	[L]
12/1	at Boston	3	13	[L]
12/8	at New York	0	13	[L]
(H 2-5,	A 2-3)	100	209	

1934	Luby DiM	eolo (HE <i>l</i>	D COAC	H)
W- 2, L-	10	Steelers	Орр.	
9/9	Cincinnati	13	0	[W]
9/16	Boston	0	7	[L]
9/26	Philadelphia	0	17	[L]
10/3	New York	12	14	[L]
10/7	at Philadelphia	a 9	7	[W]
10/10	Chicago Bears	0	28	[L]
10/14	at Boston	0	39	[L]
10/21	at New York	7	17	[L]
10/28	at Brooklyn	3	21	[L]
11/4	at Detroit	7	40	[L]
11/11	at St. Louis	0	6	[L]
11/18	Brooklyn	0	10	[L]
(H 1-5,	A 1-5)	51	206	

Jap Douds (HEAD COACH)

	.		. ,	
W- 3, L-	6, T- 2 S	teelers	Орр.	
9/20	New York	2	23	[L]
9/27	Chicago Cardina	als 14	13	[W]
10/4	Boston	6	21	[L]
10/11	Cincinnati	17	0	[W]
10/15	at Green Bay	0	47	[L]
10/22	at Cincinnati	0	0	[T]
10/29	at Boston	16	14	[W]
11/5	at Brooklyn	3	3	[T]
11/12	Brooklyn	0	32	[L]
11/19	at Philadelphia	6	25	[L]
12/3	at New York	3	27	[L]
(H 2-3,	A 1-3-2)	67	205	

Ste	elers Pla	acement (1970-2015)
Year	Record	Finish
1970	5-9	3rd in AFC Central
1971	6-8	2nd in AFC Central
1972	11-3	AFC Central Champion (1)
1973	10-4	2nd in AFC Central*
1974	10-3-1	AFC Central Champion (2)
1975	12-2	AFC Central Champion (3)
1976	10-4	AFC Central Champion (4)
1977	9-5	AFC Central Champion (5)
1978	14-2	AFC Central Champion (6)
1979	12-4	AFC Central Champion (7)
1980	9-7	3rd in AFC Central
1981	8-8	2nd in AFC Central
1982	6-3	4th in AFC Tournament*
1983	10-6	AFC Central Champion (8)
1984	9-7	AFC Central Champion (9)
1985	7-9	3rd in AFC Central
1986	6-10	3rd in AFC Central
1987	8-7	3rd in AFC Central
1988	5-11	4th in AFC Central
1989	9-7	3rd in AFC Central*
1990	9-7	3rd in AFC Central
1991	7-9	2nd in AFC Central
1992	11-5	AFC Central Champion (10)
1993	9-7	2nd in AFC Central*
1994	12-4	AFC Central Champion (11)
1995	11-5	AFC Central Champion (12)
1996	10-6	AFC Central Champion (12)
1997	11-5	AFC Central Champion (14)
1998	7-9	3rd in AFC Central
1999	6-10	4th in AFC Central
2000	9-7	3rd in AFC Central
2001	13-3	AFC Central Champion (15)
2002	10-5-1	AFC North Champion (16)
2002	6-10	3rd in AFC North
2004	15-1	AFC North Champion (17)
2005	11-5	2nd in AFC North*
2006	8-8	T-2nd in AFC North
2007	10-6	AFC North Champion (18)
2008	12-4	AFC North Champion (19)
2009	9-7	T-2nd in AFC North
2010	12-4	AFC North Champion (20)
2010	12-4	T-1st in AFC North*
2011	8-8	3rd in AFC North
2012	8-8	2nd in AFC North
2013	11-5	AFC North Champion (21)
2014	10-6	2nd in AFC North*
5013	10-0	ETIC III AFC NOTUI

* Earned Wild Card playoff berth (#) = Number of Division Titles

STEELERS Preseason Results



2008 Record: 3-1

2007 Record: 4-1

New Orleans (at Canton)

Philadelphia

Carolina

Green Bay

Buffalo (at Toronto)

At Minnesota

Steelers Opp.

16

21 24

12

19

Steelers Opp.

9

20 7 (V

2015 Record: 1:	-4		
-	teelers	Орр.	
At Minnesota (Canton)	3	14	(L)
At Jacksonville	21	23	(L)
Green Bay	24	19	(W)
At Buffalo	19	43	(L)
Carolina	6	23	(L)
2014 Record: 1:	-3		
	teelers	Орр.	
At N.Y. Giants	16	20	(L)
Buffalo	19	16	(W)
At Philadelphia	21	31	(L)
Carolina	0	10	(L)
2013 Record: 0	-4		
	teelers	Орр.	
N.Y. Giants	13	18	(L)
At Washington	13	24	(L)
Kansas City (OT)	20	26	(L)
At Carolina	10	25	(L)
			. ,
2012 Record: 3	-1		
	Steelers	Орр.	
At Philadelphia	23	24	(L)
Indianapolis	26	24	(W)
At Buffalo	38	7	(W)
Carolina	17	16	(W)
2011 Record: 3	-1		
	Steelers	Орр.	
At Washington	7	16	(L)
Philadelphia	24	14	(W)
Atlanta	34	16	(W)
At Carolina	33	17	(W)
2010 Record: 3	-7		
	Steelers	Орр.	
Detroit	23	7	(W)
At N.Y. Giants	24	17	(W)
At Denver	17	34	(L)
Carolina	19	3	(W)
ou. oiu	13	J	(**)

2009

Arizona

Buffalo

At Carolina

At Washington

Record: 3-1

Steelers Opp.

13 17 (L)

17

21

20 10 (W)

0

10 (W)

(W)

N.Y. Jets

At Detroit

Minnesota

At Washington

At Washington	12	10	(W)
Philadelphia	27	13	(W)
At Carolina	19	3	(W)
2006 Records	0-4		
	Steelers	Орр.	
At Arizona	13	21	(L)
Minnesota	10	17	(L)
At Philadelphia	7	16	(L)
Carolina	13	15	(L)
2005 Records	3-1		
	Steelers	Орр.	
Philadelphia	38	31	(W)
Miami	17	3	(W)
At Washington	10	17	(L)
At Carolina	21	17	(W)
2004 Records	2-2		
2004 Records	2-2 Steelers	Орр.	
2004 Records At Detroit		Орр. 27	(L)
	Steelers		(L) (W)
At Detroit	Steelers 21	27	
At Detroit Houston	Steelers 21 38	27	(W)
At Detroit Houston At Philadelphia	21 38 27 13	27 3 21	(W) (W)
At Detroit Houston At Philadelphia Carolina	21 38 27 13	27 3 21	(W) (W)
At Detroit Houston At Philadelphia Carolina	Steelers 21 38 27 13	27 3 21 16	(W) (W)
At Detroit Houston At Philadelphia Carolina Records	\$\$\text{Steelers}\$ 21 38 27 13 \$\$\text{1-3}\$ \$\$Steelers	27 3 21 16 Opp.	(W) (W) (L)
At Detroit Houston At Philadelphia Carolina 2003 Record: At Detroit	21 38 27 13 1-3 Steelers	27 3 21 16 Opp. 26	(W) (W) (L)
At Detroit Houston At Philadelphia Carolina 2003 Records At Detroit Philadelphia	21 38 27 13 1-3 Steelers 13 16	27 3 21 16 Opp. 26 21	(W) (W) (L)
At Detroit Houston At Philadelphia Carolina 2002 Records At Detroit Philadelphia Dallas	21 38 27 13 1-3 Steelers 13 16 15	27 3 21 16 Opp. 26 21 14	(W) (W) (L) (L) (L) (W)
At Detroit Houston At Philadelphia Carolina 2003 Records At Detroit Philadelphia Dallas At Carolina	21 38 27 13 1-3 Steelers 13 16 15	27 3 21 16 Opp. 26 21 14	(W) (W) (L) (L) (L) (W)

В	360	2001 Record: 3-1			
	Sec.		elers	Орр.	
α		At Atlanta	17	16	(W)
ng	100	At Minnesota	10	24	(L)
1		Detroit	20	7	(W)
•		Buffalo	20	0	(W)
1		Dullaio	20	- 0	(**)
ĸ.	100	2000 Record: 3-2	?		
A.		Ste	elers	Орр.	
₩	les de	At Dallas	38	10	(W
77	(4)	Miami	13	10	(W)
		Carolina	13	0	(W)
	V.	Indianapolis (at Mexico Cit		24	(L)
		At Washington	10	17	(L
- 1	1	Acwashington	10	11	(-
Æ	ж.	1999 Record: 1-3			
	400		elers	Орр.	
76	1000	Chicago	30	23	(W)
		At Carolina	13	20	(L)
	ALC: NO.	Washington	14	27	(L)
		At Buffalo	14	16	(L
		AL DUITAIU	14	10	(L
op.		1998 Record: 3-2	?		
10	(W)		elers	Орр.	
24	(L)	Tampa Bay (at Canton)	6	30	(L
10	(W)	Buffalo	24	13	(W)
16	(W)				
10	(**)	At Philadelphia	17	21	(L)
		Atlanta (at Morgantown)	28	22	(W)
p.		Carolina	38	24	(W)
7 7	(W)	1997 Record: 5-0			
13	(L)				
10			elers	Орр.	
	(W)	Chicago (at Dublin)	30	17	(W)
13	(W)	At Kansas City	28	14	(W)
3	(W)	Philadelphia	42	26	(W)
		Detroit	28	20	(W)
		At Carolina	27	19	(W)
pp.	(1.)				
21	(L)	1996 Record: 2-3	3		
17	(L)	Ste	elers	Орр.	
16	(L)	San Diego (at Tokyo)	10	20	(L)
15	(L)	St. Louis	16	10	(W)
		At Green Bay	17	24	(L)
		Tampa Bay	13	3	(W
op.		At Philadelphia	19	20	(L
31	(W)				ζ
3	(W)	1995 Record: 1-3			
17	(L)	Ste	elers	Орр.	
17	(W)	At Buffalo	31	10	(W
		Green Bay	13	36	(L)
		At Tampa Bay	7	20	(L)
op.		Philadelphia	6	16	(L)
27	(L)	i illiaucipilla		10	(-
3	(w)	1994 Record: 1-3			
21	(W)		elers	Орр.	
16	(L)	At Miami	14	24	(L
	(-)		29		
		L.A. Raiders		17	(W)
op.		Indianapolis	14	17	(L
26	(L)	At Washington	21	22	(L
21	(L)	1993 Record: 2-3	2		
14	(W)			_	
			elers	Opp.	, .
21	(L)	San Francisco (at Barcelon		21	(L)
		N.Y. Jets	17	13	(W)
		At NV Cianto	22	17	(VA/)

At N.Y. Giants

Minnesota (at Minneapolis) 13

Washington

16 (L)

22 (W)

14 (W)

34 35 (L)

34

17

23 17

3 10 (L)

30 (L)

(W)

STEELERS Preseason Results

1992 Record: 2-2				1982 Record: 4-0	1			1973 Record: 4-2		
Stee	lers	Орр.		Ste	elers	Орр.		Steele	rs Opp.	
Philadelphia	33	35	(L)	New England (at Knoxville)	24	20	(W)	Baltimore 3	4 7	' (W
At New Orleans	0	26	(L)	At N.Y. Giants	13	10	(w)	Minnesota (at Bloomington)	6 10	
At Chicago	28	17	(W)	Baltimore	37	15	(W)		.7 3	
N.Y. Giants	24	3	(W)	Philadelphia	27	24	(W)		4 29	
1.1. Olumo			('')	типастрина			(**)		0 22	
1991 Record: 2-2				1931 Record: 2-2				Atlanta 1	.9 0	
Stee	lers	Орр.		Ste	elers	Орр.				
Washington	16	7	(W)	At Cleveland	35	31	(W)	1972 Record: 4-1-1		
At Minnesota	24	34	(L)	At Philadelphia	20	36	(L)	Steele	rs Opp.	
At Philadelphia	20	21	(L)	At Dallas	14	24	(L)	N.Y. Giants 2	8 10	(W
	16	3	(W)	N.Y. Giants	31	6	(W)	N.Y. Jets (at Seattle) 2	2 3	
At Detroit	10	3	(VV)	IV.II. UlailtS	31		(**)		1 17	•
1990 Record: 2-2				1980 Record: 3-1					.3 16	•
	loro	Onn		Sta	elers	Onn			6 7	•
		Орр.	(M)	At N.Y. Giants	13	ορρ.	(W)		.0 10	
New England (at Montreal)	30	14	(W)					washington	.0 10	' (
At Washington	24	27	(L)	At Atlanta N.Y. Jets	17 13	14	(W)	1971 Record: 3-2		
At Dallas	9	20	(L)		31	20	(L)		rs Opp.	
Philadelphia	20	10	(W)	At Dallas	21	10	(W)		.6 13	
TOOO Bearing 2-2				1979 Record: 3-1						•
1989 Record: 2-2		_			-1	0			.3 20	•
	lers		<i>(.</i>)		elers	Opp.	(M)		26	
Vashington	14	21	(L)	At Buffalo	15	7	(W)	` '	5 21	•
At Cleveland	24	21	(W)	N.Y. Giants	10	3	(W)	At N.Y. Giants 2	0 3	۱) ا
t Philadelphia	14	38	(L)	At N.Y. Jets	27	14	(W)	1970 Record: 4-1		
t N.Y. Giants	13	10	(W)	At Dallas	14	16	(L)		_	
				1978 Record: 2-2					rs Opp.	
1988 Record: 3-1									.0 16	
Stee	lers	Орр.			elers	Орр.		Minnesota (at Bloomington) 2	0 13	۱) :
t Washington	44	31	(W)	At Baltimore	22	10	(W)	N.Y. Giants 2	1 6	۱) ا
Philadelphia	21	16	(W)	Atlanta	13	7	(W)	Boston (at Shreveport) 3	1 3	۱ (۷
t N.Y. Giants	17	28	(L)	At N.Y. Giants	6	13	(L)	At Oakland 2	0 6	(V
At New Orleans	31	28	(w)	At Dallas	13	16	(L)			
			·	1977 Record: 3-3				1969 Record: 2-3		
1987 Record: 0-4								Steele	rs Opp.	
Stee	lers	Орр.			elers		6	St. Louis (at Norfolk) 1	.2 27	' (L
At Washington	17	23	(L)	Buffalo	28	24	(W)	New Orleans (at Baton Rouge) 3	4 24	۱ (W
At Chicago	14	50	(L)	At Kansas City	21	23	(L)	Cincinnati 1	.3 23	(1
At New Orleans	28	31	(L)	At N.Y. Jets	26	13	(W)	At Green Bay 1	9 31	. (1
N.Y. Giants	20	26	(L)	At New England	10	13	(L)		.7 13	
v.i. dialits	20		(-)	Philadelphia	21	13	(W)	(=		- (-
1986 Record: 1-3				At Dallas	0	30	(L)	1968 Record: 1-4		
Stee	lers	Орр.		1976 Record: 5-2				Steele	rs Opp.	
Chicago	13	23	(L)					At St. Louis	7 24	l (I
At Washington (OT)	24	27	(L)		elers			At San Diego 3	6 33	
At Dallas	41	28	(W)	All Stars (at Chicago)	24	0	(W)	Cincinnati (at Morgantown)	3 19	•
At N.Y. Giants	3	17		At New Orleans	24	14	(W)		.7 21	
tt N.f. Glants	3	17	(L)	At Philadelphia	14	7	(W)		.7 24	•
1985 Record: 1-3				At Washington	27	7	(W)	washington (ut Nonjolk)		ין
	loro	Орр.		N.Y. Giants	0	17	(L)	1967 Record: 2-3		
			(M)	At Dallas	10	20	(L)		rs Opp.	
At Tampa Bay	42	27	(W)	N.Y. Jets	41	6	(W)		1 5 Upp . 20 31	
Minnesota (at Minneapolis)		41	(L)	1075						•
At St. Louis	6	14	(L)	1975 Record: 3-4				New Orleans (at Baton Rouge) 1		
N.Y. Giants	14	24	(L)	Ste	elers	Орр.			4 13	•
100// De C :				All Stars (at Chicago)	21	14	(W)		.6 7	•
1984 Record: 3-1				Philadelphia	14	17	(L)	Washington (at Norfolk) 1	.0 16	i (I
		Орр.		Oakland (at Berkley)	21	24	(L)	TOCO Deserved 1 "		
	31	14	(W)	At Baltimore	31	10	(W)	1966 Record: 1-4		
		17	(W)	N.Y. Giants (at Princeton)	7	24	(L)		rs Opp.	
At Cleveland	20		(W)	New Orleans	24		(W)	N.Y. Giants (at Ithaca) 1	.4 16	i (I
At Cleveland Philadelphia	20	10	[* *]	01104113	16		(L)		6 35	
At Cleveland Philadelphia At Dallas		10 16		At Dallas			(L J	San Francisco (at Portland) 3	4 47	
At Cleveland Philadelphia At Dallas at N.Y. Giants	20		(L)	At Dallas				San Flancisco (ut Fortiunu) S	4 17	
At Cleveland Philadelphia At Dallas at N.Y. Giants 1983 Record: 4-1	20			At Dallas 1974 Record: 6-0				At Green Bay	6 17	' (I
At Cleveland Philadelphia At Dallas at N.Y. Giants 1983 Record: 4-1	20 9	16		1974 Record: 6-0	1			At Green Bay	6 17	
At Cleveland Philadelphia At Dallas at N.Y. Giants 1983 Record: 4-1 Stee	20 9 elers	16 Орр.	(L)	1974 Record: 6-0 Ste	elers	Орр.		At Green Bay		
kt Cleveland Philadelphia kt Dallas st N.Y. Giants 1988 Record: 4-1 Stee New Orleans (at Canton)	20 9 elers 27	16 Opp. 14	(L) (W)	1974 Record: 6-0 Ste At New Orleans	elers 26	Opp. 7	(W)	At Green Bay	6 17	
At Cleveland Philadelphia At Dallas At N.Y. Giants 1983 Record: 4-1 Stee New Orleans (at Canton) New England (at Knoxville)	20 9 elers 27 27	0pp. 14 16	(W) (W)	1972 Record: 6-0 Ste At New Orleans Chicago	elers 26 50	Орр. 7 21	(W) (W)	At Green Bay Cleveland (at Birmingham) 1 1965 Record: 0-5	6 17 .0 14	l (I
At Cleveland Philadelphia tt Dallas at N.Y. Giants 1993 Record: 4-1 Stee New Orleans (at Canton) New England (at Knoxville) V.Y. Giants	20 9 elers 27 27 13	0pp. 14 16 22	(W) (W) (L)	Record: 6-0 Ste At New Orleans Chicago At Philadelphia (ot)	elers 26 50 33	Орр. 7 21 30	(W) (W) (W)	At Green Bay Cleveland (at Birmingham) 1 1965 Record: 0-5 Steele	6 17 .0 14	ļ (I
kt Cleveland Philadelphia kt Dallas st N.Y. Giants 1983 Record: 4-1 Stee New Orleans (at Canton) dew England (at Knoxville) NY. Giants kt Dallas	20 9 elers 27 27 13 24	0pp. 14 16 22 7	(W) (W) (L) (W)	Record: 6-0 Ste At New Orleans Chicago At Philadelphia (ot) N.Y. Giants	elers 26 50 33 17	Opp. 7 21 30 7	(W) (W) (W) (W)	At Green Bay Cleveland (at Birmingham) 1 1965 Record: 0-5 Steele Minnesota (at Atlanta) 2	6 17 .0 14 rs Opp.	. (I
At Cleveland Philadelphia At Dallas At N.Y. Giants 1983 Record: 4-1 Stee New Orleans (at Canton) New England (at Knoxville)	20 9 elers 27 27 13	0pp. 14 16 22 7	(W) (W) (L)	At New Orleans Chicago At Philadelphia (ot) NY. Giants At Washington	elers 26 50 33 17 21	Орр. 7 21 30 7 19	(W) (W) (W) (W) (W)	At Green Bay Cleveland (at Birmingham) 1 1965 Record: 0-5 Steele Minnesota (at Atlanta) 2 NY. Giants (at New Haven)	6 17 .0 14 rs Opp. 21 31 7 16	. (I
kt Cleveland Philadelphia kt Dallas st N.Y. Giants 1983 Record: 4-1 Stee New Orleans (at Canton) dew England (at Knoxville) NY. Giants kt Dallas	20 9 elers 27 27 13 24	0pp. 14 16 22 7	(W) (W) (L) (W)	Record: 6-0 Ste At New Orleans Chicago At Philadelphia (ot) N.Y. Giants	elers 26 50 33 17	Орр. 7 21 30 7 19	(W) (W) (W) (W)	At Green Bay Cleveland (at Birmingham) 1 1965 Record: 0-5 Steele Minnesota (at Atlanta) 2 NY. Giants (at New Haven)	6 17 0 14 rs Opp. 21 31 7 16	. (I . (I . (I

STEELERS VS. NFL OPPONENTS (All-Time Record: 629-567-21)

🔧 ARIZONA CARDINALS

	STEELERS	CARDINALS		!	STEELERS	CARDINALS			STEELERS	CARDINALS	
1933	14	13	[W]	1955 h	14	7	[W]	1965 h	7	20	[L]
1935 h	17	13	[W]	1955	13	27	[L]	1965	17	21	[L]
1936	6	14	[L]	1956 h	14	7	[W]	1966 h	30	9	[W]
1937 h	7	13	[L]	1956	27	38	[L]	1966	3	6	[L]
1939 h	0	10	[L]	1957 h	29	20	[W]	1967 h	14	28	[L]
1940 h	7	7	[T]	1957	27	2	[W]	1967	14	14	[T]
1942 h	19	3	[W]	1958	27	20	[W]	1968	28	28	[T]
1943 h	34	13	[W]	1958 h	38	21	[W]	1968 h	10	20	[L]
1945 h	23	0	[W]	1959	24	45	[L]	1969 h	14	27	[L]
1946 h	14	7	[W]	1959 h	35	20	[W]	1969	10	47	[L]
1948 h	7	24	[L]	1960 h	27	14	[W]	1972	25	19	[W]
1950	28	17	[W]	1960	7	38	[L]	1979	24	21	[W]
1950 h	28	7	[W]	1961 h	30	27	[W]	1985 h	23	10	[W]
1951	28	14	[W]	1961	0	20	[L]	1988	14	31	[L]
1952	34	28	[W]	1962	26	17	[W]	1994	17	20	ot[L]
1952 h	17	14	[W]	1962 h	19	7	[W]	1997	26	20	ot[W]
1953 h	31	28	[W]	1963 h	23	10	[W]	2003 h	28	15	[W]
1953	21	17	[W]	1963	23	24	[L]	2007	14	21	[L]
1954	14	17	[L]	1964	30	34	[L]	2008 •	27	23	[W]
1954 h	20	17	[W]	1964 h	20	21	[L]	2011	32	20	[W]
Franchica	mound from Ch	icago to St. Louis	-4 100			f Ct / t-		2015 h	25	13	[W]



ATLANTA FALCONS

STEE	LERS WON	13 , LOST	, TIED	1 (Home: l	6-0-1, Road:	7-2)					
	STEELERS	FALCONS			STEELERS	FALCONS			STEELERS	FALCONS	i
1966	57	33	[W]	1984 h	35	10	[W]	2002 h	34	34	ot[T]
1968	41	21	[W]	1987	28	12	[W]	2006	38	41	ot[L]
1970	16	27	[L]	1990 h	21	9	[W]	2010 h	15	9	ot[W]
1974 h	24	17	[W]	1993	45	17	[W]	2014	27	20	[W]
1978 h	31	7	[W]	1996	20	17	[W]				
1981	34	20	[W]	1999 h	13	9	[W]				



🖍 BALTIMORE RAVENS

STEE	LERS WON	24, LOST	20 (Hom	e: 15-9, Roa	nd: 9-11)						
	STEELERS	RAVENS			STEELERS	RAVENS		S	TEELERS	RAVENS	
1996 h	31	17	[W]	2003 h	34	15	[W]	2010 h	14	17	[L]
1996	17	31	[L]	2003	10	13	ot[L]	2010	13	10	[W]
1997	42	34	[W]	2004	13	30	[L]	2010 h •	31	24	[W]
1997 h	37	0	[W]	2004 h	20	7	[W]	2011	7	35	[L]
1998	20	13	[W]	2005 h	20	19	[W]	2011 h	20	23	[L]
1998 h	16	6	[W]	2005	13	16	ot[L]	2012 h	10	13	[L]
1999	23	20	[W]	2006	0	27	[L]	2012	23	20	[W]
1999 h	24	31	[L]	2006 h	7	31	[L]	2013 h	19	16	[W]
2000 h	0	16	[L]	2007 h	38	7	[W]	2013	20	22	[L]
2000	9	6	[W]	2007	21	27	[L]	2014	6	26	[L]
2001 h	10	13	[L]	2008 h	23	20	ot[W]	2014 h	43	23	[W]
2001	26	21	[W]	2008	13	9	[W]	2014 h •	17	30	[L]
2001 h	• 27	10	[W]	2008 h	23	14	[W]	2015 h	20	23	ot[L]
2002	31	18	[W]	2009	17	20	ot[L]	2015	17	20	[L]
2002 h	34	31	[W]	2009h	23	20	[W]				

STEELERS VS. NFL OPPONENTS (All-Time Record: 629-567-21)



BUFFALO BILLS

STEELE	STEELERS WON 15, LOST 9 (Home: 10-2, Road: 5-7)											
S	TEELERS	BILLS		s	TEELERS	BILLS		ST	TEELERS	BILLS		
1970 h	23	10	[W]	1985 h	30	24	[W]	1995 h •	40	21	[W]	
1972	38	21	[W]	1986	12	16	[L]	1996 h	24	6	[W]	
1974 h •	32	14	[W]	1988	28	36	[L]	1999	21	24	[L]	
1975 h	21	30	[L]	1991	34	52	[L]	2001	20	3	[W]	
1978	28	17	[W]	1992	20	28	[L]	2004	29	24	[W]	
1979 h	28	0	[W]	1992 h •	3	24	[L]	2007 h	26	3	[W]	
1980	13	28	[L]	1993 h	23	0	[W]	2010	19	16	ot[W]	
1982	0	13	[L]	1994 h	23	10	[W]	2013 h	23	10	[W]	



CAROLINA PANTHERS

STEELERS WON 5, LOST 1 (Home: 3-0, Road: 2-1)											
	STEELERS	PANTHERS			STEELERS	PANTHERS			STEELERS	PANTHERS	
1996	14	18	[L]	2002 h	30	14	[W]	2010 h	27	3	[W]
1999 h	30	20	[W]	2006	37	3	[W]	2014	37	19	[W]



CHICAGO BEARS

STEE	STEELERS WON 7, LOST 21, TIED 1 (Home: 6-9-1, Road: 1-12)											
	STEELERS	BEARS			STEELERS	BEARS			STEELERS	BEARS		
1934 h	0	28	[L]	1945 h	7	28	[L]	1980 h	38	3	[W]	
1935 h	7	23	[L]	1947	7	49	[L]	1986	10	13	ot[L]	
1936 h	9	27	[L]	1949	21	30	[L]	1989 h	0	20	[L]	
1936	6	26	[L]	1958 h	24	10	[W]	1992	6	30	[L]	
1937 h	0	7	[L]	1959	21	27	[L]	1995	37	34	ot[W]	
1939 h	0	32	[L]	1963 h	17	17	[T]	1998 h	17	12	[W]	
1941	7	34	[L]	1967 h	41	13	[W]	2005 h	21	9	[W]	
1943	21	48	[L]	1969	7	38	[L]	2009	14	17	[L]	
1944	7	34	[L]	1971	15	17	[L]	2013 h	23	40	[L]	
1944 h	7	49	[L]	1975 h	34	3	[W]					



CINCINNATI BENGALS

877.	LERS WON	BENGALS	(770)		STEELERS	BENGALS	s		STEELERS	BENGAL	<u> </u>
1970 h	21	10	[W]	1980	28	30	[L]	1990 h	12	16	[L]
1970	7	34	[L]	1980 h	16	17	[L]	1991	33	27	ot[W]
1971 h	21	10	[W]	1981	7	34	[L]	1991 h	17	10	[W]
1971	21	13	[W]	1981 h	10	17	[L]	1992 h	20	0	[w]
1972	10	15	[L]	1982 h	26	20	ot[W]	1992	21	9	[W]
1972 h	40	17	[W]	1983	24	14	[W]	1993 h	34	7	[W]
1973	7	19	[L]	1983 h	10	23	[L]	1993	24	16	[W]
1973 h	20	13	[W]	1984 h	38	17	[W]	1994 h	14	10	[W]
1974	10	17	[L]	1984	20	22	[L]	1994	38	15	[W]
1974 h	27	3	[W]	1985 h	24	37	[L]	1995 h	9	27	[L]
1975	30	24	[W]	1985	21	26	[L]	1995	49	31	[W]
1975 h	35	14	[W]	1986	22	24	[L]	1996 h	20	10	[W]
1976 h	23	6	[W]	1986 h	30	9	[W]	1996	24	34	[L]
1976	7	3	[W]	1987 h	23	20	[W]	1997	26	10	[W]
1977 h	20	14	[W]	1987	30	16	[W]	1997 h	20	3	[W]
1977	10	17	[L]	1988 h	12	17	[L]	1998	20	25	[L]
1978	28	3	[W]	1988	7	42	[L]	1998 h	24	25	[L]
1978 h	7	6	[W]	1989	10	41	[L]	1999	17	3	[W]
1979	10	34	[L]	1989 h	16	26	[L]	1999 h	20	27	[L]
1979 h	37	17	[W]	1990	3	27	[L]	2000 h	15	0	[W]

Playoff Game



CINCINNATI BENGALS (Continued)

STEELERS VS. NFL OPPONENTS (All-Time Record: 629-567-21)

STEE	LERS WON	58, LOST	35 (Hom	e: 30-16, R	oad: 26-21)						
	STEELERS	BENGALS			STEELERS	BENGALS			STEELERS	BENGALS	
2000	48	28	[W]	2005 •	31	17	[W]	2011	24	17	[W]
2001 h	16	7	[W]	2006 h	20	28	[L]	2011 h	35	7	[W]
2001	23	26	ot[L]	2006	23	17	ot[W]	2012	24	17	[W]
2002	34	7	[W]	2007	24	13	[W]	2012 h	10	13	[L]
2002 h	29	21	[W]	2007 h	24	10	[W]	2013	10	20	[L]
2003	17	10	[W]	2008	38	10	[W]	2013 h	30	20	[W]
2003 h	20	24	[L]	2008 h	27	10	[W]	2014	42	21	[W]
2004 h	28	17	[W]	2009	20	23	[L]	2014 h	30	20	[W]
2004	19	14	[W]	2009h	12	18	[L]	2015 h	10	16	[L]
2005	27	13	[W]	2010	27	21	[W]	2015	33	20	[W]
2005 h	31	38	[L]	2010 h	23	7	[W]	2015 •	18	16	[W]



CLEVELAND BROWNS

1950 7	STEEL	ERS WON	70, LOST <mark>5</mark>	18 (Hom	e: 44-21, Roa	d: 26-37)						
1950 7		STEELERS	BROWNS		9	STEELERS	BROWNS	;	ST	TEELERS	BROWNS	i
1951 0	1950 h	17	30	[L]	1971 h	26	9	[W]	1993	23	28	[L]
1951	1950	7	45	[L]	1972	24	26	[L]	1993 h	16	9	[W]
1952h 20	1951	0	17	[L]	1972 h	30	0	[W]	1994	17	10	[W]
1952 28 29 1974 h 20 16 1995 h 20 3	1951 h	0	28		1973 h	33		[W]	1994 h	17		[W]
1953 16	1952 h	20	21	[L]	1973	16	21	[L]	1994 h •	29	9	[W]
1953 h 16 20	1952	28	29	[L]	1974 h	20	16	[W]	1995 h	20	3	[W]
1954h 55 27 W 1975h 31 17 W 1999h 15 16 L 1976h 31 14 W 2000 20 23 L 1955 14 41 L 1976 16 18 L 2000h 22 0 W 1955h 7 30 L 1977h 35 31 W 2001h 22 0 W 1956h 10 14 L 1977h 35 31 W 2001h 28 7 W 1956h 10 14 L 1977h 35 31 W 2001h 28 7 W 1957h 12 23 L 1978h 15 9 of W 2002h 16 13 of W 1957h 12 23 L 1978h 15 9 of W 2002h 16 13 of W 1957h 12 23 L 1979h 33 30 of W 2002h 36 33 W 1958h 12 45 L 1979h 33 30 of W 2003h 13 33 L 1958h 12 45 L 1979h 33 30 of W 2003h 31 33 L 1958h 12 45 L 1979h 33 30 of W 2003h 34 23 W 1959h 17 7 W 1980h 16 13 W 2004h 34 23 W 1959h 17 7 W 1980h 16 13 W 2004h 34 23 W 1959h 17 7 W 1981h 13 7 W 2004h 34 23 W 1960h 14 10 W 1982h 37 21 W 2005h 34 21 W 1960h 14 10 W 1982h 37 21 W 2005h 34 21 W 1961h 28 30 L 1982h 37 21 W 2006h 27 7 W 1962h 14 41 L 1983h 17 30 L 2007h 31 28 W 1963h 9 7 W 1985h 10 9 W 2008h 31 0 W 1963h 9 7 W 1985h 10 9 W 2008h 31 0 W 1965h 21 42 L 1986h 13 37 of L 2007h 31 28 W 1966h 16 6 W 1988h 9 23 L 2010h 28 10 W 1966h 16 6 W 1988h 9 23 L 2011h 14 3 W 1966h 16 6 W 1988h 9 23 L 2012h 24 10 W 1966h 16 6 W 1988h 9 23 L 2012h 24 10 W 1966h 16 6 W 1988h 9 23 L 2012h 24 10 W 1966h 16 6 W 1988h 9 23 L 2012h 24 10 W 1966h 16 6 W 1988h 9 23 L 2012h 24 10 W 1966h 16 6 W 1988h 9 23 L 2012h 24 10 W 1966h 16 6 W 1988h 9 23 L 2012h 24 10 W 1966h 16 6 W 1988h 17 7	1953	16	34	[L]	1974	26	16	[W]	1995	20	17	[W]
1954 7	1953 h	16	20	[L]	1975	42	6	[W]	1999	43	0	[W]
1955	1954 h	55	27	[W]	1975 h	31	17	[W]	1999 h	15	16	[L]
1955h 7 30 [L] 1977 28 14 [W] 2001 15 12 ot[W] 1956b 10 14 [L] 1977h 35 31 [W] 2001h 28 7 [W] 1956b 10 14 [L] 1978h 15 9 ot[W] 2002h 16 13 ot[W] 1957h 12 23 [L] 1978h 15 9 ot[W] 2002h 36 33 [W] 1957h 12 23 [L] 1979h 33 34 14 [W] 2002 23 20 [W] 1958h 12 45 [L] 1979h 33 30 ot[W] 2003h 13 33 [L] 1958h 12 45 [L] 1979h 33 30 ot[W] 2003h 13 33 [L] 1958h 17 7 [W] 1980h 16 13 [W] 2004h 34 23 [W] 1959h 17 7 [W] 1980h 16 13 [W] 2004h 34 23 [W] 1959h 17 7 [W] 1980h 16 13 [W] 2004h 34 23 [W] 1960h 14 10 [W] 1982h 37 21 [W] 2005h 34 21 [W] 1960h 14 10 [W] 1982h 37 21 [W] 2005h 34 21 [W] 1961h 28 30 [L] 1982h 37 21 [W] 2006 24 20 [W] 1961h 28 30 [L] 1983h 44 17 [W] 2006h 27 7 [W] 1962h 14 41 [L] 1983h 44 17 [W] 2006h 27 7 [W] 1963h 9 7 [W] 1985h 10 9 [W] 2009h 27 14 [W] 1964h 17 30 [L] 1984h 23 20 [W] 2008h 31 0 [W] 1964h 17 30 [L] 1986h 24 27 [L] 2009h 27 14 [W] 1965h 21 42 [L] 1986h 24 27 [L] 2009h 27 14 [W] 1966h 16 6 [W] 1988h 9 23 [L] 2011h 14 3 [W] 1966h 16 6 [W] 1988h 9 23 [L] 2011h 14 3 [W] 1966h 14 34 [L] 1988 7 27 [L] 2012h 24 20 [L] 1986h 24 45 [L] 1990h 35 0 [W] 2014h 30 27 [W] 1966h 3 24 [L] 1990h 35 0 [W] 2015h 30 9 [W] 1970h 28 9 [W] 1992 9 17 [L] 2015h 30 9 [W] 1970h 28 9 [W] 1992 9 17 [L] 2015h 30 9 [W] 1970h 28 9 [W] 1992 9 17 [L] 2015h 30 9 [W] 1970h 28 9 [W] 1992 9 17 [L] 2015h 30 9 [W] 19970h 30 17 [L] 2015h 30 9 [W] 19970h	1954	7	42	[L]	1976 h	31	14	[W]	2000	20	23	[L]
1956h 10	1955	14	41	[L]	1976	16	18	[L]	2000 h	22	0	[W]
1978	1955 h	7	30	[L]	1977	28	14	[W]	2001	15	12	ot[W]
	1956 h	10	14	[L]	1977 h	35	31	[W]	2001 h	28	7	[W]
1957 0 24 [L] 1979 51 35 [W] 2002 h	1956	24	16	[W]	1978 h	15	9	ot[W]	2002 h	16	13	ot[W]
1957 0 24 1979 51 35 2002 h	1957 h	12	23	[L]	1978	34	14	[W]	2002	23	20	[W]
	1957	0	24	[L]	1979	51	35	[W]	2002 h •	36	33	[W]
1958 10 27 [L] 1980 26 27 [L] 2003 13 6 [W] 1959 17 7 [W] 1980 16 13 [W] 2004 34 23 [W] 1959 21 20 [W] 1981 13 7 [W] 2004 24 10 [W] 1960 20 28 [L] 1981 32 10 [W] 2005 34 21 [W] 1960 14 10 [W] 1982 9 10 [L] 2005 41 0 [W] 1961 17 13 [W] 1982 9 10 [L] 2005 41 0 [W] 1961 17 13 [W] 1983 44 17 [W] 2006 24 20 [W] 1962 14 41 [L] 1983 17 30 [L] 2007 34 7 [W] 1962 14 35 [L] 1984 10 20 [L] 2007 31 28 [W] 1963 23 35 [L] 1984 10 20 [L] 2007 31 28 [W] 1963 23 35 [L] 1984 23 20 [W] 2008 10 6 [W] 1964 23 7 [W] 1985 7 17 [L] 2008 31 0 [W] 1964 17 30 [L] 1986 24 27 [L] 2009 6 13 [L] 1964 17 30 [L] 1986 31 37 ot[L] 2010 41 9 [W] 1965 19 24 [L] 1987 10 34 [L] 2010 41 9 [W] 1966 10 41 [L] 1987 13 19 [L] 2011 13 9 [W] 1966 10 41 [L] 1987 13 19 [L] 2011 14 3 [W] 1966 10 41 [L] 1987 13 19 [L] 2011 13 9 [W] 1966 10 21 [L] 1987 13 19 [L] 2011 14 3 [W] 1968 24 31 [L] 1989 7 7 [W] 2013 27 11 [W] 1968 24 31 [L] 1989 17 7 [W] 2013 27 11 [W] 1968 24 31 [L] 1989 17 7 [W] 2013 27 11 [W] 1969 31 42 [L] 1990 35 0 [W] 2014 30 27 [W] 1969 31 42 [L] 1990 35 0 [W] 2014 30 27 [W] 1969 31 42 [L] 1990 35 0 [W] 2014 30 27 [W] 1970 7 15 [L] 1991 17 10 [W] 2015 30 9 [W] 1970 7 15 [L] 1991 17 10 [W] 2015 30 9 [W] 1970 7 15 [L] 1991 17 10 [W] 2015 30 9 [W] 1970 7 15 [L] 1991 17 10 [W] 2015 30 9 [W] 1970 17 10 [W] 2015 30 9 [W] 1970 17 [L] 2015 28	1958 h	12	45		1979 h	33	30	ot[W]	2003 h	13	33	[L]
1959 17	1958	10	27		1980	26	27	[L]	2003	13	6	[W]
1959 21 20 [W] 1981 h 13 7 [W] 2004 24 10 [W] 1960 20 28 [L] 1981 32 10 [W] 2005 34 21 [W] 1960 h 14 10 [W] 1982 9 10 [L] 2005 41 0 [W] 1961 17 13 [W] 1983 h 44 17 [W] 2006 h 27 7 [W] 1962 h 14 41 [L] 1983 h 44 17 [W] 2006 h 27 7 [W] 1962 h 14 35 [L] 1984 h 10 20 [L] 2007 34 7 [W] 1963 h 23 35 [L] 1984 h 23 20 [W] 2008 h 31 28 [W] 1963 h 9 7 [W] 1985 h 7 17 [L] 2008 h 31 0 [W] 1964 23 7 [W] 1985 h 10 9 [W] 2008 h 31 0 [W] 1964 h 17 30 [L] 1986 h 24 27 [L] 2009 h 27 14 [W] 1965 h 17 30 [L] 1986 h 24 27 [L] 2009 h 27 14 [W] 1965 h 19 24 [L] 1986 h 24 27 [L] 2010 h 28 10 [W] 1966 h 16 6 [W] 1987 h 13 19 [L] 2011 h 14 3 [W] 1966 h 16 6 [W] 1988 h 9 23 [L] 2011 h 14 3 [W] 1966 h 14 34 [L] 1989 h 0 27 [L] 2012 h 24 20 [L] 1986 h 24 31 [L] 1988 h 9 23 [L] 2011 h 14 3 [W] 1966 h 14 34 [L] 1989 h 0 51 [L] 2012 h 24 10 [W] 1968 h 24 31 [L] 1989 h 0 51 [L] 2013 h 20 7 [W] 1969 h 3 24 [L] 1990 h 35 0 [W] 2013 h 20 7 [W] 1969 h 3 24 [L] 1991 h 17 10 [W] 2015 h 30 9 [W] 1970 h 28 9 [W] 1992 9 17 [L] 2015 h 30 9 [W] 1970 h 28 9 [W] 1992 9 17 [L] 2015 h 30 9 [W] 1970 h 28 9 [W] 1992 9 17 [L] 2015 h 30 9 [W] 1970 h 28 9 [W] 1992 9 17 [L] 2015 h 30 9 [W] 1970 h 28 12 [W] 17 [L] 2015 h 30 9 [W] 1970 h 35 17 [W] 17	1959 h	17	7	[W]	1980 h	16	13	[W]	2004 h	34	23	[W]
1960 20 28 [L] 1981 32 10 [W] 2005 h 34 21 [W] 1960 h 14 10 [W] 1982 h 37 21 [W] 2005 h 34 21 [W] 1960 h 28 30 [L] 1982 h 37 21 [W] 2006 24 20 [W] 1961 h 17 13 [W] 1983 h 44 17 [W] 2006 h 27 7 [W] 1962 h 14 41 [L] 1983 h 17 30 [L] 2007 h 31 28 [W] 1962 h 14 35 [L] 1984 h 10 20 [L] 2007 h 31 28 [W] 1963 h 9 7 [W] 1985 h 10 20 [W] 2008 h 10 6 [W] 1963 h 9 7 [W] 1985 h 10 9 [W] 2008 h 31 0 [W] 1964 h 17 30 [L] 1986 h 24 27 [L] 2009 h 27 14 [W] 1965 h 21 42 [L] 1986 31 37 ot [L] 2010 h 28 10 [W] 1966 h 10 41 [L] 1987 h 13 19 [L] 2011 h 14 3 [W] 1966 h 16 6 6 [W] 1988 h 9 23 [L] 2011 h 14 3 [W] 1966 h 14 34 [L] 1989 h 7 27 [L] 2012 h 42 20 [L] 1986 h 24 45 [L] 1989 h 7 27 [L] 2012 h 24 10 [W] 1968 h 24 45 [L] 1989 h 7 7 [W] 2013 h 27 7 [W] 1969 h 3 24 [L] 1990 h 35 0 [W] 2014 h 30 27 [W] 1969 h 3 24 [L] 1991 h 17 10 [W] 2015 h 30 9 [W] 1970 h 28 9 [W] 1992 9 17 [L] 2015 h 30 9 [W] 1970 h 28 9 [W] 1992 9 17 [L] 2015 h 30 9 [W] 1970 h 28 9 [W] 1992 9 17 [L] 2015 h 30 9 [W] 1970 h 28 9 [W] 1992 9 17 [L] 2015 h 30 9 [W] 1970 h 28 9 [W] 1992 9 17 [L] 2015 h 30 9 [W] 1970 h 28 9 [W] 1992 9 17 [L] 2015 h 30 9 [W] 1970 h 28 9 [W] 1992 9 17 [L] 2015 h 30 9 [W] 1970 h 28 9 [W] 1992 9 17 [L] 2015 h 30 9 [W] 1970 h 28 9 [W] 1992 9 17 [L] 2015 h 30 9 [W] 1970 h 30 17 [L] 2015 h 30 10 [W] 1970 h 30 17 [L] 2015 h 30 9 [W] 1970 h 30 17 [L] 2015 h 30 9 [W] 1970 h 30	1959	21	20		1981 h	13	7		2004	24	10	[W]
1960 h	1960	20	28	[L]	1981	32	10	[W]	2005 h	34	21	[W]
1961 h 28 30 [L] 1982 h 37 21 [W] 2006 24 20 [W] 1961 h 17 13 [W] 1983 h 44 17 [W] 2006 h 27 7 [W] 1962 h 14 41 [L] 1983 h 17 30 [L] 2007 h 31 28 [W] 1963 h 23 35 [L] 1984 h 23 20 [W] 2008 h 10 6 [W] 1963 h 9 7 [W] 1985 h 7 17 [L] 2008 h 31 0 [W] 1964 h 23 7 [W] 1985 h 10 9 [W] 2009 h 27 14 [W] 1964 h 17 30 [L] 1986 h 24 27 [L] 2009 h 27 14 [W] 1965 h 19 24 [L] 1986 h 24 27 [L] 2009 h 27 14 [W] 1965 h 19 24 [L] 1986 h 31 37 ot [L] 2010 h 28 10 [W] 1966 h 10 41 [L] 1987 h 13 19 [L] 2010 h 28 10 [W] 1966 h 16 6 [W] 1988 h 9 23 [L] 2011 h 14 3 [W] 1966 h 16 6 [W] 1988 h 9 23 [L] 2011 h 14 3 [W] 1966 h 14 34 [L] 1989 h 0 51 [L] 2012 h 24 10 [W] 1968 h 24 31 [L] 1989 h 0 51 [L] 2012 h 24 10 [W] 1968 h 24 45 [L] 1990 h 35 0 [W] 2014 h 30 27 [W] 1969 h 3 24 [L] 1991 h 17 10 [W] 2015 h 30 9 [W] 1970 h 28 9 [W] 1992 9 17 [L] 2015 h 30 9 [W] 1970 h 28 9 [W] 1992 9 17 [L] 2015 h 30 9 [W] 1970 h 28 9 [W] 1992 9 17 [L] 2015 h 30 9 [W] 1970 h 28 12 [W] 17 [L] 2015 h 30 9 [W] 1970 h 28 9 [W] 1992 9 17 [L] 2015 h 30 9 [W] 1970 h 28 9 [W] 1992 9 17 [L] 2015 h 30 9 [W] 1970 h 35 17 [L] 2015 h 30 9 [W] 1970 h 30 17 [L] 2015 h 30 9 [W] 1970 h 30 17 [L] 2015 h 30 9 [W] 1970 h 30 17 [L] 2015 h 30 9 [W] 1970 h 30 17 [L] 2015 h 30 9 [W] 1970 h 30 17 [L] 2015 h 30 9 [W] 1970 h 30 17 [L] 2015 h 30 9 [W] 1970 h 30 17 [L] 2015 h 30 9 [W] 1970 h 30 17 [L] 2015 h 30 9 [W] 1970 h 30	1960 h	14	10		1982	9	10			41		[w]
1961 17	1961 h	28	30	[L]	1982 h	37	21	[W]	2006	24	20	[W]
1962 h	1961	17	13	[W]	1983 h	44	17		2006 h	27	7	[W]
1962	1962 h	14	41		1983	17	30		2007	34	7	[W]
1963 23 35 [L] 1984 23 20 [W] 2008 10 6 [W] 1965 7 17 [L] 2008 31 0 [W] 1964 17 30 [L] 1986 24 27 [L] 2009 6 13 [L] 1986 24 27 [L] 2009 6 13 [L] 1986 24 27 [L] 2010 28 10 [W] 1965 19 24 [L] 1986 31 37 otl_ 2010 41 9 [W] 1965 21 42 [L] 1987 10 34 [L] 2010 41 9 [W] 1966 10 41 [L] 1987 13 19 [L] 2011 14 3 [W] 1966 16 6 [W] 1988 9 23 [L] 2011 13 9 [W] 1967 10 21 [L] 1988 7 27 [L] 2012 14 20 [W] 1968 24 31 [L] 1989 0 51 [L] 2012 24 10 [W] 1968 24 31 [L] 1989 17 7 [W] 2013 27 11 [W] 1968 24 45 [L] 1990 3 13 [L] 2014 30 27 [W] 1969 3 24 [L] 1990 35 0 [W] 2014 30 27 [W] 1969 3 24 [L] 1991 35 0 [W] 2014 30 27 [W] 1969 3 24 [L] 1991 14 17 [L] 2014 10 31 [L] 1970 7 15 [L] 1991 17 10 [W] 2015 30 9 [W] 1970 28 9 [W] 1992 9 17 [L] 2015 28 12 [W] 1970 28 9 [W] 1992 9 17 [L] 2015 28 12 [W] 1990 2015 20 201	1962	14	35		1984	10	20	[L]	2007 h	31	28	[W]
1964 23 7 [W] 1985 10 9 [W] 2009 27 14 [W] 1966 17 30 [L] 1986 24 27 [L] 2009 6 13 [L] 1965 19 24 [L] 1986 31 37 ot[L] 2010 28 10 [W] 1965 10 41 [L] 1987 10 34 [L] 2010 41 9 [W] 1966 10 41 [L] 1987 13 19 [L] 2011 14 3 [W] 1966 16 6 [W] 1988 9 23 [L] 2011 13 9 [W] 1967 10 21 [L] 1988 7 27 [L] 2012 14 20 [L] 1967 14 34 [L] 1988 7 27 [L] 2012 24 10 [W] 1968 24 31 [L] 1989 17 7 [W] 2013 27 11 [W] 1968 24 45 [L] 1990 3 13 [L] 2013 27 27 [W] 1969 31 42 [L] 1990 35 0 [W] 2014 30 27 [W] 1969 3 24 [L] 1991 14 17 [L] 2014 10 31 [L] 1970 7 15 [L] 1991 17 10 [W] 2015 30 9 [W] 1970 28 9 [W] 1992 9 17 [L] 2015 28 12 [W] 1970 28 9 [W] 1992 9 17 [L] 2015 28 12 [W] 1990 2015 2	1963	23	35		1984 h	23	20		2008	10	6	[W]
1964 23 7 [W] 1985 h 10 9 [W] 2009 h 27 14 [W] 1964 h 17 30 [L] 1986 h 24 27 [L] 2009 6 13 [L] 1985 h 10 37 ot[L] 2010 h 28 10 [W] 1985 h 10 34 [L] 2010 41 9 [W] 1986 h 12 42 [L] 1987 h 13 19 [L] 2011 h 14 3 [W] 1966 h 16 6 [W] 1988 h 9 23 [L] 2011 h 14 3 [W] 1967 h 14 34 [L] 1988 h 9 23 [L] 2011 h 13 9 [W] 1967 h 14 34 [L] 1988 h 7 27 [L] 2012 h 24 20 [L] 1967 h 14 34 [L] 1989 h 0 51 [L] 2012 h 24 10 [W] 1968 h 24 31 [L] 1989 h 0 51 [L] 2013 h 27 11 [W] 1968 h 24 45 [L] 1990 h 35 0 [W] 2013 h 20 7 [W] 1969 h 3 24 [L] 1991 h 35 0 [W] 2014 h 30 27 [W] 1969 h 3 24 [L] 1991 h 17 10 [W] 2015 h 30 9 [W] 1970 h 28 9 [W] 1992 9 17 [L] 2015 28 12 [W] 1970 h 28 9 [W] 1992 9 17 [L] 2015 28 12 [W] 1990 h 28 10 [W] 1992 9 17 [L] 2015 h 30 9 [W] 1990 h 28 9 [W] 1992 9 17 [L] 2015 h 30 9 [W] 1990 h 28 9 [W] 1992 9 17 [L] 2015 h 30 9 [W] 1990 h 28 9 [W] 1992 9 17 [L] 2015 h 30 9 [W] 1990 h 35 10 [W] 2015 h 30 9 [W] 1990 h 35 10 [W] 2015 h 30 9 [W] 1990 h 35 10 [W] 2015 h 30 9 [W] 1990 h 35 10 [W] 2015 h 30 9 [W] 1990 h 35 10 [W] 2015 h 30 9 [W] 1990 h 35 10 [W] 2015 h 30 9 [W] 1990 h 35 10 [W] 2015 h 30 9 [W] 1990 h 35 17 [W] 2015 h 30 9 [W] 1990 h 30 17 [W] 2015 h 30 9 [W] 1990 h 35 10 [W] 2015 h 30 9 [W] 1990 h 35 10 [W] 2015 h 30 9 [W] 1990 h 35 10 [W] 2015 h 30 9 [W] 1990 h 35 10 [W] 2015 h 30 9 [W] 1990 h 35 10 [W] 2015 h 30 9 [W] 1990 h 35 10 [W] 2015 h 30	1963 h	9	7	[W]	1985	7	17	[L]	2008 h	31	0	[W]
1964h 17 30 [L] 1986h 24 27 [L] 2009 6 13 [L] 1965 19 24 [L] 1986 31 37 ot[L] 2010h 28 10 [W] 1965h 21 42 [L] 1987 10 34 [L] 2010 41 9 [W] 1966h 10 41 [L] 1987h 13 19 [L] 2011h 14 3 [W] 1966h 16 6 [W] 1988h 9 23 [L] 2011 13 9 [W] 1967 10 21 [L] 1988 7 27 [L] 2012 14 20 [L] 1967h 14 34 [L] 1989h 0 51 [L] 2012h 24 10 [W] 1968h 24 31 [L] 1989h 17 7 [W] 2013 27 11 [W] 1968h 24 45 [L] 1990 3 13 [L] 2013h 20 7 [W] 1969h 31 42 [L] 1990h 35 0 [W] 2014h 30 27 [W] 1969h 3 24 [L] 1991 14 17 [L] 2014 10 31 [L] 1970h 28 9 [W] 1992 9 17 [L] 2015h 30 9 [W] 1970h 28 9 [W] 1992 9 17 [L] 2015h 30 9 [W] 1970h 28 10 10 10 10 [W] 2015h 30 9 [W] 1970h 28 9 [W] 1992 9 17 [L] 2015h 30 9 [W] 1970h 28 9 [W] 1992 9 17 [L] 2015h 30 9 [W] 1970h 28 9 [W] 1992 9 17 [L] 2015h 30 9 [W] 1970h 28 9 [W] 1992 9 17 [L] 2015h 30 9 [W] 1970h 28 9 [W] 1992 9 17 [L] 2015h 30 9 [W] 1970h 28 9 [W] 1992 9 17 [L] 2015h 30 9 [W]	1964	23	7	[W]	1985 h	10	9	[W]	2009 h	27	14	[W]
1965 19 24 [L] 1986 31 37 ot[L] 2010 h	1964 h	17	30		1986 h	24	27		2009	6	13	[L]
1965 h 21 42 [L] 1987 10 34 [L] 2010 41 9 [W] 1966 10 41 [L] 1987 h 13 19 [L] 2011 h 14 3 [W] 1966 h 16 6 [W] 1988 h 9 23 [L] 2011 13 9 [W] 1967 h 14 34 [L] 1988 h 7 27 [L] 2012 14 20 [L] 1967 h 14 34 [L] 1989 h 0 51 [L] 2012 h 24 10 [W] 1968 h 24 31 [L] 1989 h 17 7 [W] 2013 27 11 [W] 1968 h 24 45 [L] 1990 3 13 [L] 2013 h 20 7 [W] 1969 h 3 24 [L] 1990 h 35 0 [W] 2014 h 30 27 [W] 1969 h 3 24 [L] 1991 h 17 10 [W] 2015 h 30 9 [W] 1970 h 28 9 [W] 1992 9 17 [L] 2015 28 12 [W] 1970 h 28 9 [W] 1992 9 17 [L] 2015 28 12 [W] 1991 h 17 10 [W] 2015 h 30 9 [W] 1990 h 28 9 [W] 1992 9 17 [L] 2015 28 12 [W] 1990 h 28 10 [W] 1992 9 17 [L] 2015 h 20 12 [W] 1990 h 28 12 [W] 1990 h 28 10 [W] 1990 h 28 10 [W] 1990 h 28 10 [W] 1990 h 29 17 [L] 2015 h 20 12 [W] 1990 h 28 10 [W] 1990 h 28 10 [W] 1990 h 29 17 [L] 2015 h 20 12 [W] 1990 h 28 10 [W] 1990 h 29 17 [L] 2015 h 20 12 [W] 1990 h 28 10 [W] 1990 h 29 17 [L] 2015 h 20 12 [W] 1990 h 20 17 [L] 2015 h 20 12 [W] 1990 h 20 17 [L] 2015 h 20 12 [W] 1990 h 20 17 [W]	1965	19	24	[L]	1986	31	37	ot[L]	2010 h	28	10	[W]
1966 h 16 6 [W] 1988 h 9 23 [L] 2011 13 9 [W] 1967 10 21 [L] 1988 h 7 27 [L] 2012 14 20 [L] 1967 h 14 34 [L] 1989 h 0 51 [L] 2012 h 24 10 [W] 1968 h 24 31 [L] 1989 h 17 7 [W] 2013 h 27 11 [W] 1968 h 24 45 [L] 1990 h 35 0 [W] 2013 h 20 7 [W] 1969 h 3 24 [L] 1990 h 35 0 [W] 2014 h 30 27 [W] 1969 h 3 24 [L] 1991 h 17 [L] 2014 h 10 31 [L] 1997 h 28 9 [W] 1992 9 17 [L] 2015 h 30 9 [W] 1970 h 28 9 [W] 1992 9 17 [L] 2015 28 12 [W] 1990 h 28 10 10 10 10 10 10 10 1	1965 h	21	42		1987	10	34		2010	41	9	[W]
1966 h 16 6 [W] 1988 h 9 23 [L] 2011 13 9 [W] 1967 10 21 [L] 1988 h 7 27 [L] 2012 14 20 [L] 1967 h 14 34 [L] 1989 h 0 51 [L] 2012 h 24 10 [W] 1968 h 24 31 [L] 1989 h 17 7 [W] 2013 h 27 11 [W] 1968 h 24 45 [L] 1990 h 35 0 [W] 2013 h 20 7 [W] 1969 h 3 24 [L] 1990 h 35 0 [W] 2014 h 30 27 [W] 1969 h 3 24 [L] 1991 h 17 [L] 2014 h 10 31 [L] 1997 h 28 9 [W] 1992 9 17 [L] 2015 h 30 9 [W] 1970 h 28 9 [W] 1992 9 17 [L] 2015 28 12 [W] 1990 h 28 10 10 10 10 10 10 10 1	1966	10	41		1987 h	13	19		2011 h	14	3	[W]
1967 10 21 [L] 1988 7 27 [L] 2012 14 20 [L] 1967 h 14 34 [L] 1989 h 0 51 [L] 2012 h 24 10 [W] 1968 24 31 [L] 1989 17 7 [W] 2013 27 11 [W] 1968 h 24 45 [L] 1990 h 35 13 [L] 2013 h 20 7 [W] 1969 h 31 42 [L] 1990 h 35 0 [W] 2014 h 30 27 [W] 1969 h 3 24 [L] 1991 h 14 17 [L] 2014 h 10 31 [L] 1970 7 15 [L] 1991 h 17 10 [W] 2015 h 30 9 [W] 1970 h 28 9 [W] 1992 9 17 [L] 2015 28 12 [W] 1970 h 28 9 [W] 1992 9 17 [L] 2015 28 12 [W] 1970 h 28 10 [W] 1970 h 28 10 [W] 2015 h 30 9 [W] 1970 h 28 10 [W] 1970 h 28 10 [W] 2015 h 30 9 [W] 1970 h 28 10 [W] 1970 h 28 10 [W] 1970 h 28 10 [W] 1970 h 28 17 [L] 2015 h 28 12 [W] 1970 h 28 10 10 10 10 10 10 10 1	1966 h	16	6		1988 h	9	23		2011	13	9	[w]
1967 h	1967	10										[L]
1968 24 31 [L] 1989 17 7 [W] 2013 27 11 [W] 1968 24 45 [L] 1990 3 13 [L] 2013h 20 7 [W] 1969h 31 42 [L] 1990h 35 0 [W] 2014h 30 27 [W] 1969h 3 24 [L] 1991 14 17 [L] 2014 10 31 [L] 1970 7 15 [L] 1991h 17 10 [W] 2015h 30 9 [W] 1992 9 17 [L] 2015 28 12 [W] 1990h 28 9 [W] 1992 9 17 [L] 2015 28 12 [W] 1990h 28 10 10 10 10 10 10 10 1	1967 h	14	34		1989 h	0	51	[L]	2012 h	24	10	[W]
1968 h 24 45 [L] 1990 3 13 [L] 2013 h 20 7 [W 1969 31 42 [L] 1990 h 35 0 [W] 2014 h 30 27 [W 1969 h 3 24 [L] 1991 h 14 17 [L] 2014 10 31 [L 1970 7 15 [L] 1991 h 17 10 [W] 2015 h 30 9 [W 1970 h 28 9 [W] 1992 9 17 [L] 2015 28 12 [W 1970 h 28 28 28 28 28 [W 1970 h 28 28 28 [W 197	1968	24				17						[W]
1969 31 42 [L] 1990 h 35 0 [W] 2014 h 30 27 [W] 1969 h 3 24 [L] 1991 14 17 [L] 2014 10 31 [L] 1970 7 15 [L] 1991 h 17 10 [W] 2015 h 30 9 [W] 1992 9 17 [L] 2015 28 12 [W] 1992 9 17 [L] 1901	1968 h											[w]
1969h 3 24 [L] 1991 14 17 [L] 2014 10 31 [L 1970 7 15 [L] 1991h 17 10 [W] 2015h 30 9 [W 1970h 28 9 [W] 1992 9 17 [L] 2015 28 12 [W	1969											[W]
1970 7 15 [L] 1991h 17 10 [W] 2015h 30 9 [W 1970h 28 9 [W] 1992 9 17 [L] 2015 28 12 [W	1969 h											[L]
1970 h 28 9 [W] 1992 9 17 [L] 2015 28 12 [W	1970											[W]
	1970 h	28										[w]
	1971	17	27	[L]	1992 h	23	13	[W]				1

Playoff Game



DALLAS COWBOYS

STEE	LERS WON	15, LOST 1	6 (Home	e: 8-6, Road	l: 5-9, Neutra	l: 2-1)					
	STEELERS	COWBOYS			STEELERS	COWBOYS			STEELERS	COWBOYS	
1960	35	28	[W]	1966	21	52	[L]	1985	13	27	[L]
1961	24	27	[L]	1966 h	7	20	[L]	1988 h	24	21	[W]
1961 h	37	7	[W]	1967 h	21	24	[L]	1991	10	20	[L]
1962	30	28	[W]	1968	7	28	[L]	1994 h	9	26	[L]
1962 h	27	42	[L]	1969 h	7	10	[L]	1995 •	17	27	[L]
1963 h	27	21	[W]	1972	13	17	[L]	1997 h	7	37	[L]
1963	24	19	[W]	1975 •	21	17	[W]	2004	24	20	[W]
1964 h	23	17	[W]	1977 h	28	13	[W]	2008 h	20	13	[W]
1964	14	17	[L]	1978 •	35	31	[W]	2012	24	27	ot[L]
1965 h	22	13	[W]	1979 h	14	3	[W]				
1965	17	24	[L]	1982	36	28	[W]				



CALL DENVER BRONCOS

STEE	LERS WON	11, LOST 1	9, TIEL	1 (Home: 6-	7, Road: 5-	12-1)					
	STEELERS	BRONCOS		S	TEELERS	BRONCOS			STEELERS	BRONCOS	
1970	13	16	[L]	1984 •	24	17	[W]	2003	14	17	[L]
1971 h	10	22	[L]	1985 h	23	31	[L]	2005 •	34	17	[W]
1973 h	13	23	[L]	1986 h	10	21	[L]	2006h	20	31	[L]
1974	35	35	ot[T]	1988 h	39	21	[W]	2007	28	31	[L]
1975 h	20	9	[W]	1989	7	34	[L]	2009	28	10	[W]
1977	7	21	[L]	1989 •	23	24	[L]	2011 •	23	29	ot[L]
1977 •	21	34	[L]	1990	34	17	[W]	2012	19	31	[L]
1978	21	17	[W]	1991	13	20	[L]	2015 h	34	27	[W]
1978 h	• 33	10	[W]	1993	13	37	[L]	2015 •	16	23	[L]
1979 h	42	7	[W]	1997 h	35	24	[W]				
1983 h	10	14	[L]	1997 h •	21	24	[L]				



🔣 DETROIT LIONS

STEE	LERS WON	7, LOST 1	7, TIED	1 (Home: 1	2-3-1, Road:	5-13, Neutra	l: 0-1)				
_	STEELERS	LIONS			STEELERS	LIONS			STEELERS	LIONS	
1934	7	40	[L]	1949 h	14	7	[W]	1973 h	24	10	[W]
1936	3	28	[L]	1950	7	10	[L]	1983	3	45	[L]
1937	3	7	[L]	1952 h	6	31	[L]	1986 h	27	17	[W]
1938	7	16	[L]	1953	21	38	[L]	1989	23	3	[W]
1940	10	7	[W]	1955 h	28	31	[L]	1992 h	17	14	[W]
1942	35	7	[W]	1956	7	45	[L]	1995 h	23	20	[W]
1943 h	35	34	[W]	1959 h	10	10	[T]	1998	16	19	ot[L]
1944 h	6	27	[L]	1962	7	45	[L]	2001 h	47	14	[W]
1944	7	21	[L]	1962 •	10	17	[L]	2005 h	35	21	[W]
1946	7	17	[L]	1966 h	17	3	[W]	2009	28	20	[W]
1947 h	17	10	[W]	1967	24	14	[W]	2013 h	37	27	[W]
1948	14	17	[L]	1969 h	16	13	[W]				



🥰 GREEN BAY PACKERS

STEE	LERS WON	15, LOST 2	2 (Home	e: 7-9, Road:	8-12, Neuti	al: 0-1)					
	STEELERS	PACKERS			STEELERS	PACKERS			STEELERS	PACKERS	
1933	0	47	[L]	1948 h	38	7	[W]	1975	16	13	[W]
1935	0	27	[L]	1949	30	7	[W]	1980 h	22	20	[W]
1935 h	14	34	[L]	1951	33	35	[L]	1983	25	21	[W]
1936	10	42	[L]	1951 h	28	7	[W]	1986 h	27	3	[W]
1938	0	20	[L]	1953 h	31	14	[W]	1992	3	17	[L]
1940	3	24	[L]	1954	21	20	[W]	1995	19	24	[L]
1941 h	7	54	[L]	1957 h	10	27	[L]	1998 h	27	20	[W]
1942	21	24	[L]	1960 h	13	19	[L]	2005	20	10	[W]
1943 h	28	38	[L]	1963	14	33	[L]	2009 h	37	36	[W]
1944	7	34	[L]	1965 h	9	41	[L]	2010 •	25	31	[L]
1944 h	20	35	[L]	1967	24	17	[W]	2013	38	31	[W]
1946	7	17	[L]	1969 h	34	38	[L]				
1947	18	17	[W]	1970 h	12	20	[L]				



MALE HOUSTON TEXANS

STEE	LERS WON	3, LOST 2	(Home: 2	?-1, Road: 1-	1)						
	STEELERS	TEXANS			STEELERS	TEXANS			STEELERS	TEXANS	
2002 h	6	24	[L]	2008 h	38	17	[W]	2014 h	30	23	[W]
2005	27	7	[W]	2011	10	17	(L)				



🔐 INDIANAPOLIS COLTS

STEELE	RS WON	<mark>22</mark> , LOST ((Home:	15-2, Road:	7-4)						
S	TEELERS	COLTS		9	STEELERS	COLTS			STEELERS	COLTS	
1950 h	17	7	[W]	1980	20	17	[W]	1997 h	24	22	[W]
1957	19	13	[W]	1983	24	13	[W]	2002 h	28	10	[W]
1968 h	7	41	[L]	1984	16	17	[L]	2005	7	26	[L]
1971	21	34	[L]	1985 h	45	3	[W]	2005 •	21	18	[W]
1974 h	30	0	[W]	1987 h	21	7	[W]	2008 h	20	24	[L]
1975 h •	28	10	[W]	1991	21	3	[W]	2011	23	20	[W]
1976 •	40	14	[W]	1992 h	30	14	[W]	2014 h	51	34	[W]
1977	21	31	[L]	1994 h	31	21	[W]	2015 h	45	10	[W]
1978 h	35	13	[W]	1995 h •	20	16	[W]				
1979 h	17	13	[W]	1996 h •	42	14	[W]				

Franchise moved from Baltimore to Indianapolis after 1983 season.



JACKSONVILLE JAGUARS

STEE	LERS WON	11, LOST 1	l 2 (Home	: 6-5, Road	!: 5 -7)						
	STEELERS	JAGUARS			STEELERS	JAGUARS			STEELERS	JAGUARS	
1995	16	20	[L]	1999 h	3	17	[L]	2005 h	17	23	ot[L]
1995 h	24	7	[W]	1999	6	20	[L]	2006	0	9	[L]
1996	9	24	[L]	2000	23	13	[W]	2007 h	22	29	[L]
1996 h	28	3	[W]	2000 h	24	34	[L]	2007 h	29	31	[L]
1997	21	30	[L]	2001	3	21	[L]	2008	26	21	[W]
1997 h	23	17	ot[W]	2001 h	20	7	[W]	2011 h	17	13	[W]
1998 h	30	15	[W]	2002	25	23	[W]	2014	17	9	[W]
1998	3	21	[L]	2004	17	16	[W]				

Playoff Game
 AFC Championship Game
 Super Bowl



🌠 KANSAS CITY CHIEFS

STEE	LERS WON	<mark>20</mark> , LOST 1	1 (Home	: 10-4, Roa	d: 10-7)						
	STEELERS	CHIEFS			STEELERS	CHIEFS			STEELERS	CHIEFS	
1970 h	14	31	[L]	1984 h	27	37	[L]	1999	19	35	[L]
1971	16	38	[L]	1985	36	28	[W]	2001	20	17	[W]
1972 h	16	7	[W]	1986 h	19	24	[L]	2003	20	41	[L]
1974	34	24	[W]	1987	17	16	[W]	2006 h	45	7	[W]
1975 h	28	3	[W]	1988 h	16	10	[W]	2009	24	27	ot[L]
1976	45	0	[W]	1989 h	23	17	[W]	2011	13	9	[W]
1978 h	27	24	[W]	1992	27	3	[W]	2012 h	16	13	ot[W]
1979	30	3	[W]	1993 •	24	27	ot[L]	2014 h	20	12	[W]
1980 h	21	16	[W]	1996	17	7	[W]	2015	13	23	[L]
1981 h	33	37	[L]	1997	10	13	[L]				
1982 h	35	14	[W]	1998	20	13	[W]				



MIAMI DOLPHINS

STEELE	RS WON	13, LOST 1	2 (Hom	e: 7-4, Roai	d: 6-8)						
S	TEELERS	DOLPHINS			STEELERS	DOLPHINS			STEELERS	DOLPHINS	
1971	21	24	[L]	1985	20	24	[L]	1998	0	21	[L]
1972 h •	17	21	[L]	1987	24	35	[L]	2004	13	3	[W]
1973	26	30	[L]	1988 h	40	24	[W]	2006 h	28	17	[W]
1976 h	14	3	[W]	1989	34	14	[W]	2007 h	3	0	(W)
1979 h •	34	14	[W]	1990 h	6	28	[L]	2009	30	24	(W)
1980 h	23	10	[W]	1993	21	20	[W]	2010	23	22	(W)
1981	10	30	[L]	1994 h	16	13	ot[W]	2013 h	28	34	(L)
1984 h	7	31	[L]	1995	10	23	[L]				
1984 •	28	45	[L]	1996	24	17	[W]				



MINNESOTA VIKINGS

STEE	LERS WON	8. LOST 9	(Home: 5	i-4. Road:	2-4. Neutral: 1	'-1)					
	STEELERS	VIKINGS			STEELERS	VIKINGS			STEELERS	VIKINGS	
1962 h	39	31	[W]	1976	6	17	[L]	1995 h	24	44	[L]
1964	10	30	ΪLΪ	1980	23	17	[w]	2001 h	21	16	[w]
1967 h	27	41	[L]	1983 h	14	17	[L]	2005	18	3	[W]
1969	14	52	[L]	1986	7	31	[L]	2009 h	27	17	[W]
1972 h	23	10	[W]	1989 h	27	14	[W]	2013 (Loi	ndon) 27	34	[L]
1974 •	16	6	[W]	1992 h	3	6	[L]				



REW ENGLAND PATRIOTS

STEE	LERS WON	<mark>15</mark> , LOST .	13 (Home	e: 11-8, Road:	4-5)						
	STEELERS	PATRIOTS		S	TEELERS	PATRIOTS		S	TEELERS	PATRIOTS	
1972 h	33	3	[W]	1990 h	24	3	[W]	2004 h •	27	41	[L]
1974	21	17	[W]	1993 h	17	14	[W]	2005 h	20	23	[L]
1976 h	27	30	[L]	1995 h	41	27	[W]	2007	13	34	[L]
1979	16	13	ot[W]	1996 •	3	28	[L]	2008	33	10	[W]
1981 h	27	21	ot[W]	1997	24	21	ot[W]	2010 h	26	39	[L]
1982 h	37	14	[W]	1997 h •	7	6	[W]	2011 h	25	17	[W]
1983 h	23	28	[L]	1998 h	9	23	[L]	2013	31	55	[L]
1986 h	0	34	[L]	2001 h •	17	24	[L]	2015	21	28	[L]
1989 h	28	10	[W]	2002	14	30	[L]				
1991 h	20	6	[W]	2004 h	34	20	[W]				

Playoff Game
 AFC Championship Game
 Super Bowl



🔏 NEW ORLEANS SAINTS

STEE	STEELERS WON 7, LOST 8 (Home: 3-3, Road: 4-5)													
	STEELERS	SAINTS			STEELERS	SAINTS			STEELERS	SAINTS				
1967	14	10	[W]	1978 h	20	14	[W]	1993 h	37	14	[W]			
1968 h	12	16	[L]	1981	20	6	[W]	2002	29	32	[L]			
1968	14	24	[L]	1984	24	27	[L]	2006 h	38	31	[W]			
1969	24	27	[L]	1987 h	16	20	[L]	2010	10	20	[L]			
1974	28	7	[W]	1990	9	6	[W]	2014 h	32	35	[L]			



🔐 NEW YORK GIANTS

200	STEELERS WON 30, LOST 46, TIED 3 (Home: 14-22-3, Road: 16-24)													
STEE	LERS WON	30, LOST 4	<mark>i6</mark> , TIE	D 3 (Home:	14-22-3, Ro	ad: 16-24)								
	STEELERS	GIANTS			STEELERS	GIANTS			STEELERS	GIANTS				
1933 h	2	23	[L]	1947 h	24	7	[W]	1961	21	42	[L]			
1933	3	27	[L]	1948	27	34	[L]	1962 h	27	31	[L]			
1934 h	12	14	[L]	1948 h	38	28	[W]	1962	20	17	[W]			
1934	7	17	[L]	1949 h	28	7	[W]	1963 h	31	0	[W]			
1935 h	7	42	[L]	1949	21	17	[W]	1963	17	33	[L]			
1935	0	13	[L]	1950 h	7	18	[L]	1964 h	27	24	[W]			
1936 h	10	7	[W]	1950	17	6	[W]	1964	44	17	[W]			
1937 h	7	10	[L]	1951 h	13	13	[T]	1965 h	13	23	[L]			
1937	0	17	[L]	1951	0	14	[L]	1965	10	35	[L]			
1938 h	14	27	[L]	1952 h	63	7	[W]	1966 h	34	34	[T]			
1938	13	10	[W]	1953 h	24	14	[W]	1966	47	28	[W]			
1939 h	7	14	[L]	1953	14	10	[W]	1967 h	24	27	[L]			
1939	7	23	[L]	1954 h	6	30	[L]	1967	20	28	[L]			
1940 h	10	10	[T]	1954	3	24	[L]	1968 h	20	34	[L]			
1940	0	12	[L]	1955 h	30	23	[W]	1969	7	10	[L]			
1941 h	10	37	[L]	1955	19	17	[W]	1969 h	17	21	[L]			
1941	7	28	[L]	1956	10	38	[L]	1971 h	17	13	[W]			
1942 h	13	10	[W]	1956 h	14	17	[L]	1976	27	0	[W]			
1942	17	9	[W]	1957	0	35	[L]	1985	10	28	[L]			
1943 h	28	14	[W]	1957 h	21	10	[W]	1991 h	20	23	[L]			
1943	14	42	[L]	1958	6	17	[L]	1994	10	6	[W]			
1944	0	23	[L]	1958 h	31	10	[W]	2000	10	30	[L]			
1945 h	6	34	[L]	1959 h	16	21	[L]	2004	33	30	[W]			
1945	21	7	[W]	1959	14	9	[W]	2008 h	14	21	[L]			
1946 h	14	17	[L]	1960 h	17	19	[L]	2012	24	20	[W]			
1946	0	7	[L]	1960	24	27	[L]							
1947	38	21	[W]	1961 h	14	17	[L]							



🔏 NEW YORK JETS

STEEL	ERS WON	19, LOST 5	(Home:	9-1, Road: 1	10-4)						
9	STEELERS	JETS			STEELERS	JETS		S1	EELERS	JETS	
1970 h	21	17	[W]	1986	45	24	[W]	2004 h	17	6	[W]
1973 h	26	14	[W]	1988	20	24	[L]	2004 h	20	17	ot[W]
1975	20	7	[W]	1989	13	0	[W]	2007	16	19	ot [L]
1977	23	20	[W]	1990	24	7	[W]	2010 h	17	22	[L]
1978	28	17	[W]	1992 h	27	10	[W]	2010 h •	24	19	[W]
1981 h	38	10	[W]	2000	20	3	[W]	2012 h	27	10	[W]
1983	34	7	[W]	2001 h	18	7	[W]	2013	19	6	[W]
1984	23	17	[W]	2003	0	6	[L]	2014	13	20	[L]



OAKLAND RAIDERS

STEEL	STEELERS WON 13, LOST 15 (Home: 8-5, Road: 5-10)													
	STEELERS	RAIDERS			STEELERS	RAIDERS			STEELERS	RAIDERS				
1970	14	31	[L]	1977 h	7	16	[L]	2003 h	27	7	[W]			
1972 h	34	28	[W]	1980 h	34	45	[L]	2004 h	24	21	[W]			
1972 h	13	7	[W]	1981	27	30	[L]	2006	13	20	[L]			
1973	17	9	[W]	1983 •	10	38	[L]	2009 h	24	27	[L]			
1973 •	14	33	[L]	1984	13	7	[W]	2010 h	35	3	[W]			
1974 h	0	17	[L]	1990	3	20	[L]	2012	31	34	[L]			
1974 🍨	24	13	[W]	1994	21	3	[W]	2013	18	21	[L]			
1975 h	16	10	[W]	1995	29	10	[W]	2015 h	38	35	[W]			
1976	28	31	[L]	2000 h	21	20	[W]							
1976 •	7	24	[L]	2002 h	17	30	[L]							

Franchise moved from Oakland to Los Angeles after 1981 season, and moved back to Oakland after 1994 season



RHILADELPHIA EAGLES

₩.											
STEELE	RS WON	<mark>27</mark> , LOST <mark>4</mark>	<mark>7</mark> , TIEO	3 (Home:	18-19-1, Road	d: 8-26-2, Ne	utral: 1-2	?)			
s	TEELERS	EAGLES			STEELERS	EAGLES			STEELERS	EAGLES	
1933	6	25	[L]	1948 h	7	34	[L]	1961 h	24	35	[L]
1934 h	0	17	[L]	1948	0	17	[L]	1962 h	13	7	[W]
1934	9	7	[W]	1949 h	7	38	[L]	1962	26	17	[W]
1935	17	7	[W]	1949	17	34	[L]	1963	21	21	[T]
1935 h	6	17	[L]	1950 h	10	17	[L]	1963 h	20	20	[T]
1936 h	17	0	[W]	1950	9	7	[W]	1964	7	21	[L]
1936 1	6	0	[W]	1951 h	13	34	[L]	1964 h	10	34	[L]
1937 h	27	14	[W]	1951	17	13	[W]	1965	20	14	[W]
1937 h	16	7	[W]	1952 h	25	31	[L]	1965 h	13	47	[L]
1938 2	7	27	[L]	1952	21	26	[L]	1966 h	14	31	[L]
1938 3	7	14	[L]	1953	7	23	[L]	1966	23	27	[L]
1939	14	17	[L]	1953 h	7	35	[L]	1967	24	34	[L]
1939 h	24	12	[W]	1954	22	24	[L]	1968 h	6	3	[W]
1940 h	7	3	[W]	1955 h	13	7	[W]	1969	27	41	[L]
1940	0	7	[L]	1955	0	24	[L]	1970	20	30	[L]
1941 h	7	10	[L]	1956 h	21	35	[L]	1974 h	27	0	[W]
1941	7	7	[T]	1956	7	14	[L]	1979	14	17	[L]
1942 h	14	24	[L]	1957 h	6	0	[W]	1988 h	26	27	[L]
1942	14	0	[W]	1957	6	7	[L]	1991	14	23	[L]
1945 h	3	45	[L]	1958 h	24	3	[W]	1994 h	14	3	[W]
1945	6	30	[L]	1958	31	24	[W]	1997	20	23	[L]
1946 h	10	7	[W]	1959	24	28	[L]	2000 h	23	26	ot[L]
1946	7	10	[L]	1959 h	31	0	[W]	2004 h	27	3	[W]
1947 h	35	24	[W]	1960	7	34	[L]	2008	6	15	[L]
1947	0	21	[L]	1960 h	27	21	[W]	2012 h	16	14	[W]
1947 h •	0	21	[L]	1961	16	21	[L]				

1-Johnstown, Pa., 2-Buffalo, N.Y., 3-Charleston, W.V.



k LOS ANGELES RAMS

STEE	STEELERS WON 9, LOST 17, TIED 2 (Home: 6-6-1, Road: 2-11-1, Neutral: 1-0)												
	STEELERS	RAMS			STEELERS	RAMS			STEELERS	RAMS			
1938	7	13	[L]	1955	26	27	[L]	1981 h	24	0	[W]		
1939	14	14	[T]	1956 h	30	13	[W]	1984 h	24	14	[W]		
1941	14	17	[L]	1961	14	24	[L]	1987	21	31	[L]		
1944 h	28	30	[L]	1964 h	14	26	[L]	1990 h	41	10	[W]		
1944 h	6	33	[L]	1968	10	45	[L]	1993	0	27	[L]		
1947 h	7	48	[L]	1971 h	14	23	[L]	1996 h	42	6	[W]		
1948	14	31	[L]	1975	3	10	[L]	2003 h	21	33	[L]		
1949 h	7	7	[T]	1978	7	10	[L]	2007	41	24	[W]		
1952	14	28	[L]	1979 •	31	19	[W]	2011 h	27	0	[W]		
F				1045				2015	12	6	[W]		

Franchise moved from Cleveland to Los Angeles after 1945 season. Franchise moved to St. Louis after 1994 season. Franchise moved to Los Angeles after 2015 season.



🚕 SAN DIEGO CHARGERS

STEE	STEELERS WON 23, LOST 9 (Home: 15-3, Road: 8-6)													
	STEELERS	CHARGERS			STEELERS	CHARGERS			STEELERS	CHARGERS				
1971 h	21	17	[W]	1985	44	54	[L]	1996 h	16	3	[W]			
1972	24	2	[W]	1987	20	16	[W]	2000	34	21	[W]			
1973 h	38	21	[W]	1988	14	20	[L]	2003 h	40	24	[W]			
1975	37	0	[W]	1989 h	20	17	[W]	2005	24	22	[W]			
1976 h	23	0	[W]	1990 h	36	14	[W]	2006	13	23	[L]			
1977	10	9	[W]	1991 h	26	20	[W]	2008 h	11	10	[W]			
1979	7	35	[L]	1992	23	6	[W]	2008 h	• 35	24	[W]			
1980	17	26	[L]	1993 h	16	3	[W]	2009 h	38	28	[W]			
1982 h	2 8	31	[L]	1994	34	37	[L]	2012 h	24	34	[L]			
1983 h	26	3	[W]	1994 h	• 13	17	[L]	2015	24	20	[W]			
1984 h	52	24	[W]	1995 h	31	16	[W]							

Franchise moved from Los Angeles to San Diego after 1960 season.



SAN FRANCISCO 49ERS

STEEL	STEELERS WON 10, LOST 11 (Home: 5-5, Road: 5-6)													
	STEELERS	49ERS			STEELERS	49ERS			STEELERS	49ERS				
1951 h	24	28	[L]	1973	37	14	[W]	1993 h	13	24	[L]			
1952	24	7	[W]	1977 h	27	0	[W]	1996 h	15	25	[L]			
1954	3	31	[L]	1978	24	7	[W]	1999	27	6	[W]			
1958	20	23	[L]	1981 h	14	17	[L]	2003	14	30	[L]			
1961 h	20	10	[W]	1984	20	17	[W]	2007 h	37	16	[W]			
1965	17	27	[L]	1987 h	30	17	[W]	2011	3	20	[L]			
1968 h	28	45	[L]	1990	7	27	[L]	2015 h	43	18	[W]			



SEATTLE SEAHAWKS

STEE	STEELERS WON 9, LOST 9 (Home: 7-2, Road: 1-7, Neutral: 1-0)													
	STEELERS	SEAHAWKS			STEELERS	SEAHAWKS			STEELERS	SEAHAWKS				
1977 h	30	20	[W]	1987 h	13	9	[W]	1999 h	10	29	[L]			
1978 h	21	10	[W]	1991 h	7	27	[L]	2003	16	23	[L]			
1981	21	24	[L]	1992 h	20	14	[W]	2005 •	21	10	[W]			
1982	0	16	[L]	1993	6	16	[L]	2007 h	21	0	[W]			
1983	27	21	[W]	1994	13	30	[L]	2011 h	24	0	[W]			
1986	0	30	[L]	1998 h	13	10	[W]	2015	30	39	[L]			



EX. TAMPA BAY BUCCANEERS

STEELERS WON 8, LOST 2 (Home: 3-1, Road: 5-1)													
_	STEELERS	BUCCANEER	RS		STEELERS	BUCCANEER	RS						
1976 h	42	0	[W]	1998	3	16	[L]	2010	38	13	[W]		
1980	24	21	[W]	2001	17	10	[W]	2014 h	24	27	[L]		
1983 h	17	12	[W]	2002	17	7	[W]						
1989	31	22	[w]	2006 h	20	3	[w]						



TENNESSEE TITANS

- V													
STEELE	STEELERS WON 45, LOST 31 (Home: 26-11, Road: 19-20)												
S	TEELERS	TITANS			STEELERS	TITANS			STEELERS	TITANS			
1970 h	7	19	[L]	1982	24	10	[W]	1995	34	17	[W]		
1970	7	3	[W]	1983	40	28	[W]	1995 h	21	7	[W]		
1971 h	23	16	[W]	1983 h	17	10	[W]	1996 h	30	16	[W]		
1971	3	29	[L]	1984 h	35	7	[W]	1996	13	23	[L]		
1972 h	24	7	[W]	1984	20	23	ot[L]	1997 h	37	24	[W]		
1972	9	3	[W]	1985 h	20	0	[W]	1997	6	16	[L]		
1973	36	7	[W]	1985	30	7	[W]	1998 h	31	41	[L]		
1973 h	33	7	[W]	1986	22	16	ot[W]	1998	14	23	[L]		
1974	13	7	[W]	1986 h	21	10	[W]	1999	10	16	[L]		
1974 h	10	13	[L]	1987 h	3	23	[L]	1999 h	36	47	[L]		
1975 h	24	17	[W]	1987	16	24	[L]	2000 h	20	23	[L]		
1975	32	9	[W]	1988 h	14	34	[L]	2000	7	9	[L]		
1976 h	32	16	[W]	1988	37	34	[W]	2001 h	34	7	[W]		
1976	21	0	[W]	1989	0	27	[L]	2001	34	24	[W]		
1977	10	27	[L]	1989 h	16	23	[L]	2002	23	31	[L]		
1977 h	27	10	[W]	1989 •	26	23	ot[W]	2002 •	31	34	ot[L]		
1978 h	17	24	[L]	1990 h	20	9	[W]	2003 h	13	30	[L]		
1978	13	3	[W]	1990	14	34	[L]	2005 h	34	7	[W]		
1978 h 🎈	34	5	[W]	1991 h	26	14	[W]	2008	14	31	[L]		
1979 h	38	7	[W]	1991	6	31	[L]	2009 h	13	10	ot [W]		
1979	17	20	[L]	1992	29	24	[W]	2010	19	11	[W]		
1979 h 🎈	27	13	[W]	1992 h	21	20	[W]	2011 h	38	17	[W]		
1980 h	31	17	[W]	1993	3	23	[L]	2012	23	26	[L]		
1980	0	6	[L]	1993 h	17	26	[L]	2014	27	24	[W]		
1981 h	26	13	[W]	1994 h	30	14	[W]						
1981	20	21	[L]	1994	12	9	ot[W]						

Franchise moved from Houston to Tennessee after 1996 season. Franchise changed from Oilers to Titans after 1998 season.

WASHINGTON REDSKINS

STEE	STEELERS WON 33, LOST 43, TIED 4 (Home: 20-22-1, Road: 13-21-3)													
	STEELERS	REDSKINS			STEELERS	REDSKINS		9	TEELERS	REDSKINS				
1933 h	6	21	[L]	1947	26	27	[L]	1960 h	22	10	[W]			
1933	16	14	[W]	1947 h	21	14	[W]	1961 h	20	0	[W]			
1934 h	0	7	[L]	1948	14	17	[L]	1961	30	14	[W]			
1934	0	39	[L]	1948 h	10	7	[W]	1962 h	23	21	[W]			
1935 h	6	0	[W]	1949 h	14	27	[L]	1962	27	24	[W]			
1935	3	13	[L]	1949	14	27	[L]	1963 h	38	27	[W]			
1936 h	10	0	[W]	1950	26	7	[W]	1963	34	28	[W]			
1936	0	30	[L]	1950 h	7	24	[L]	1964 h	0	30	[L]			
1937	20	34	[L]	1951 h	7	22	[L]	1964	14	7	[W]			
1937 h	21	13	[W]	1951	20	10	[W]	1965 h	3	31	[L]			
1938 h	0	7	[L]	1952 h	24	28	[L]	1965	14	35	[L]			
1938	0	15	[L]	1952	24	23	[W]	1966 h	27	33	[L]			
1939	14	44	[L]	1953 h	9	17	[L]	1966	10	24	[L]			
1939 h	14	21	[L]	1953	14	13	[W]	1967 h	10	15	[L]			
1940 h	10	40	[L]	1954 h	37	7	[W]	1968	13	16	[L]			
1940	10	37	[L]	1954	14	17	[L]	1969 h	7	14	[L]			
1941 h	20	24	[L]	1955 h	14	23	[L]	1973 h	21	16	[W]			
1941	3	23	[L]	1955	17	28	[L]	1979 h	38	7	[W]			
1942	14	28	[L]	1956 h	30	13	[W]	1985 h	23	30	[L]			
1942 h	0	14	[L]	1956	23	0	[W]	1988	29	30	[L]			
1943 h	14	14	[T]	1957 h	28	7	[W]	1991 h	14	41	[L]			
1943	27	14	[W]	1957	3	10	[L]	1997 h	14	13	[W]			
1944	20	42	[L]	1958 h	24	16	[W]	2000 h O	24	3	[W]			
1945 h	0	14	[L]	1958	14	14	[T]	2004 h	16	7	[W]			
1945	0	24	[L]	1959 h	17	23	[L]	2008	23	6	[W]			
1946	14	14	[T]	1959	27	6	[W]	2012 h	27	12	[W]			
1946 h	14	7	[W]	1960	27	27	[T]							

Franchise moved from Boston to Washington after 1936 season.

O Final Game at Three Rivers Stadium

STEELERS VS. AFC Year-by-year results from 1970

	HOME	AWAY	OVERALL		HOME	AWAY	OVERALL		HOME	AWAY	OVERALL
1970	4-2	1-4	5-6	1986	2-4	2-4	4-8	2002	5-2	4-3	9-5•
1971	4-1	1-5	5-6	1987	3-2	3-3	6-5	2003	3-3	2-4	5-7
1972	7-1	3-2	10-3	1988	3-3	1-5	4-8	2004	7-1	5-1	12-2
1973	5-1	2-4	7-5	1989	3-3	4-4	7-7•	2005	3-3	7-2	10-5
1974	4-2	5-1-1	9-3-1	1990	4-2	2-4	6-6	2006	3-3	2-4	5-7
1975	7-1	5-0	12-1	1991	5-1	2-4	7-5	2007	5-2	2-4	7-6•
1976	6-1	4-3	10-4	1992	6-1	4-2	10-3●	2008	7-1	5-1	12-2
1977	4-1	3-5	7-6	1993	5-1	2-5	7-6•	2009	4-2	2-4	6-6
1978	7-1	6-0	13-1	1994	7-1●	4-2	11-3	2010	5-3	6-0	11-3
1979	8-0•	3-3	11-3	1995	9-1	4-2	13-3	2011	5-1	4-3	9-4
1980	4-2	1-5	5-7	1996	7-0	2-5	9-5●	2012	3-3	2-4	5-7
1981	4-2	1-5	5-7	1997	7-1	3-3	10-4	2013	4-2	2-4	6-6
1982	4-1	1-3	5-4	1998	3-3	2-4	5-7	2014	6-1	3-3	9-4
1983	3-3	5-2	8-5	1999	0-6	3-4	3-10	2015	4-2	4-4	8-6•
1984	4-2	3-5●	7-7•	2000	3-3	5-2	8-5	TOTAL:	217-85 1	44-147-1	361-227-1
1985	4-2	2-4	6-6	2001	7-1	5-2	12-3				

STEELERS VS. NFC Year-by-year results from 1970

	HOME	AWAY	OVERALL		HOME	AWAY	OVERALL		HOME	AWAY	OVERALL
1970	0-1	0-2	0-3	1986	2-0	0-2	2-2	2002	1-0-1	1-1	2-1-1
1971	1-1	0-1	1-2	1987	1-1	1-1	2-2	2003	1-1	0-2	1-3
1972	1-0	1-1	2-1	1988	1-1	0-2	1-3	2004	2-0	2-0	4-0
1973	2-0	1-0	3-0	1989	1-1	2-0	3-1	2005	2-0	2-0	5-0
1974	2-0	1-0	4-0	1990	2-0	1-1	3-1	2006	2-0	1-1	3-1
1975	1-0	1-1	3-1	1991	0-2	0-2	0-4	2007	2-0	1-1	3-1
1976	0-0	1-1	1-1	1992	1-1	0-2	1-3	2008	1-1	1-1	3-2
1977	2-0	0-0	2-0	1993	1-1	1-1	2-2	2009	2-0	1-1	3-1
1978	2-0	1-1	4-1	1994	1-1	1-1	2-2	2010	2-0	1-1	3-20
1979	2-0	1-1	4-1	1995	1-1	1-1	2-30	2011	2-0	1-1	3-1
1980	2-0	2-0	4-0	1996	1-1	1-1	2-2	2012	2-0	1-1	3-1
1981	1-1	2-0	3-1	1997	1-1	1-1	2-2	2013	1-1	1-1	2-2
1982	0-0	1-0	1-0	1998	2-0	0-2	2-2	2014	0-2	2-0	2-2
1983	1-1	1-1	2-2	1999	2-0	1-0	3-0	2015	2-0	1-1	3-1
1984	2-0	1-1	3-1	2000	1-1	0-1	1-2	TOTAL:	62-22-1	41-42	109-66-1
1985	1-1	0-2	1-3	2001	2-0	1-0	3-0				

Includes Super Bowl Win ○ Includes Super Bowl Loss
 Includes Playoffs
 Includes game at Wembley Stadium (London)

STEELERS HISTOR

STEELERS in the Pro Bowl

1951 3 Selections 1961 5 Selections HB Joe Geri (1) LB John Reger (2) I R Jerry Shipkey (1) Mike Sandusky (1) G ٢ Bill Walsh (1) ΠT Ernie Stautner (8) HB Tom Tracy (2) 1952 4 Selections Т Frank Varrichione (5) HB Joe Geri (2) 1962 5 Selections George Hughes (1) LB Jerry Shipkey (2) F Buddy Dial (1) С Bill Walsh (2) G John Nisby (2) LB Myron Pottios (1) 7 Selections 1953 John Reger (3) HB Lynn Chandnois (1) DT Ernie Stautner (9) 0B Jim Finks (1) 1963 5 Selections Ray Mathews (1) HR DE Bill McPeak (1) TE Preston Carpenter (1) Ε Elbie Nickel (1) FΒ John Henry Johnson (1) ΙR Jerry Shipkey (3) Gene Lipscomb (1) ΠT Ernie Stautner (1) DT DE Lou Michaels (1) С Buzz Nutter (1) 1954 8 Selections 1964 6 Selections HB Lynn Chandnois (2) Dale Dodril (1) MG Charley Bradshaw (1) G George Hughes (2) FΒ John Henry Johnson (2) LB Marv Matuszak (1) DT Joe Krupa (1) DE Bill McPeak (2) ΠT Lou Michaels (2) HB Ray Mathews (2) Myron Pottios (2) I R Ε Elbie Nickel (2) DB Clendon Thomas (1) Ernie Stautner (2) ΠT 1965 4 Selections 1955 3 Selections Gary Ballman (1) DB Paul Cameron (1) Charley Bradshaw (2) MG Dale Dodril (2) John Henry Johnson (3) ΗВ John Lattner (1) LB Myron Pottios (3) 5 Selections 1956 1966 1 Selection DR Jack Butler (1) Gary Ballman (2) MG Dale Dodril (3) 1967 3 Selections Ray Mathews (3) HB Ernie Stautner (3) Mike Clark (1) Т Frank Varrichione (1) Brady Keys (1) DE Ben McGee (1) 6 Selections 1957 1968 1 Selection DB Jack Butler (2) Bill McPeak (3) DE DB Mary Woodson (1) Elbie Nickel (3) F 4 Selections FB Fran Rogel (1) DT Ernie Stautner (4) ΗВ Dick Hoak (1) Frank Varrichione (2) Roy Jefferson (1) Ε DE Ben McGee (2) 1958 6 Selections LB Andy Russell (1) Jack Butler (3) 3 Selections MG Dale Dodril (4) 1970 Jack McClairen (1) Ε ΠT Joe Greene (1) ΠR Earl Morrall (1) Roy Jefferson (2) DT Ernie Stautner (5) Bob Walden (1) Frank Varrichione (3) 1971 2 Selections 5 Selections 1959 Joe Greene (2) DB Jack Butler (4) ΙR Andy Russell (2) Bobby Layne (1) Ernie Stautner (6) 1972 2 Selections DT ΗВ Tom Tracy (1) ΠT Joe Greene (3) Frank Varrichione (4) Т LB Andy Russell (3) 1960 6 Selections 1973 6 Selections Dean Derby (1) DB LB Henry Davis (1) OB Bobby Layne (2) PK Roy Gerela (1) G John Nisby (1) ΠT Joe Greene (4) Jimmy Orr (1) Franco Harris (1) RB LB John Reger (1) I R Andy Russell (4) Ernie Stautner (7) ΠT DE Dwight White (1)

	197	4 8 Selections
	DT	Joe Greene (5)
	DE	L.C. Greenwood (1)
	LB RB	Jack Ham (1) Franco Harris (2)
	LB	Andy Russell (5)
-	WR	Ron Shanklin (1)
	G	Bruce Van Dyke (1)
	DE	Dwight White (2)
	197	
	PK	Roy Gerela (2)
	DT DE	Joe Greene (6) L.C. Greenwood (2)
	LB	Jack Ham (2)
	RB	Franco Harris (3)
	LB	Andy Russell (6)
	197	6 11 Selections
	CB	Mel Blount (1)
	QB S	Terry Bradshaw (1) Glen Edwards (1)
	DT	Joe Greene (7)
	DE	L.C. Greenwood (3)
	LB	Jack Ham (3)
	RB	Franco Harris (4)
	LB LB	Jack Lambert (1) Andy Russell (7)
_	WR	Lynn Swann (1)
	S	Mike Wagner (1)
	197	0.0-1
	СВ	Mel Blount (2)
	CB S	Mel Blount (2) Glen Edwards (2)
	CB S DT	Mel Blount (2) Glen Edwards (2) Joe Greene (8)
	CB S DT DE LB	Mel Blount (2) Glen Edwards (2)
	CB S DT DE LB RB	Mel Blount (2) Glen Edwards (2) Joe Greene (8) L.C. Greenwood (4) Jack Ham (4) Franco Harris (5)
	CB S DT DE LB RB LB	Mel Blount (2) Glen Edwards (2) Joe Greene (8) L.C. Greenwood (4) Jack Ham (4) Franco Harris (5) Jack Lambert (2)
	CB S DT DE LB RB	Mel Blount [2] Glen Edwards [2] Joe Greene [8] L.C. Greenwood [4] Jack Ham [4] Franco Harris [5] Jack Lambert [2] J.T. Thomas [1]
	CB S DT DE LB RB LB CB	Mel Blount [2] Glen Edwards [2] Joe Greene [8] L.C. Greenwood [4] Jack Ham [4] Franco Harris [5] Jack Lambert [2] J.T. Thomas [1] Mike Wagner [2]
	CB S DT DE LB RB LB CB S	Mel Blount (2) Glen Edwards (2) Joe Greene (8) L.C. Greenwood (4) Jack Ham (4) Franco Harris (5) Jack Lambert (2) J.T. Thomas (1) Mike Wagner (2) 8 4 Selections
	CB S DT DE LB RB LB CB S 11977	Mel Blount [2] Glen Edwards [2] Joe Greene [8] L.C. Greenwood [4] Jack Ham [4] Franco Harris [5] Jack Lambert [2] J.T. Thomas [1] Mike Wagner [2] 8 4 Selections Jack Ham [5]
	CB S DT DE LB RB LB CB S	Mel Blount (2) Glen Edwards (2) Joe Greene (8) L.C. Greenwood (4) Jack Ham (4) Franco Harris (5) Jack Lambert (2) J.T. Thomas (1) Mike Wagner (2) B 4 Selections Jack Ham (5) Franco Harris (6)
	CB S DT DE LB RB LB CB S 1497	Mel Blount [2] Glen Edwards [2] Joe Greene [8] L.C. Greenwood [4] Jack Ham [4] Franco Harris [5] Jack Lambert [2] J.T. Thomas [1] Mike Wagner [2] 8 4 Selections Jack Ham [5]
	CB S DT DE LB RB LB CB S	Mel Blount (2) Glen Edwards (2) Joe Greene (8) L.C. Greenwood (4) Jack Ham (4) Franco Harris (5) Jack Lambert (2) J.T. Thomas (1) Mike Wagner (2) 8
	CB S DT DE LB RB CB S S 1197 LB RB LB	Mel Blount [2] Glen Edwards [2] Joe Greene [8] L.C. Greenwood [4] Jack Ham [4] Franco Harris [5] J.T. Thomas [1] Mike Wagner [2] 8
	CB S DT DE LB RB LB CB S 11977 LB RB LB WR	Mel Blount (2) Glen Edwards (2) Joe Greene (8) L.C. Greenwood (4) Jack Ham (4) Franco Harris (5) Jack Lambert (2) J.T. Thomas (1) Mike Wagner (2) 3
	CB S DT DE LB RB LB CB S 11977 LB RB LB WR 11977 CB OB DT	Mel Blount [2] Glen Edwards [2] Joe Greene [8] L.C. Greenwood [4] Jack Ham [4] Franco Harris [5] Jack Lambert [2] J.T. Thomas [1] Mike Wagner [2] 8
	CB S DT DE LB RB LB CB S 1.97 LB RB LB WR 1.97 CB OB DT DE	Mel Blount [2] Glen Edwards [2] Joe Greene [8] L.C. Greenwood [4] Jack Ham [4] Franco Harris [5] Jack Lambert [2] J.T. Thomas [1] Mike Wagner [2] 8
	CB S DT DE LB RB LB CB S 11977 LB RB LB WR 11977 CB OB DT	Mel Blount (2) Glen Edwards (2) Joe Greene (8) L.C. Greenwood (4) Jack Ham (4) Franco Harris (5) Jack Lambert (2) J.T. Thomas (1) Mike Wagner (2) 3
	CB S DT DE LB RB LB CB S S 197 CB QB QB DT DE LB LB LB DT DE LB LB LB DT DE LB	Mel Blount [2] Glen Edwards [2] Joe Greene [8] L.C. Greenwood [4] Jack Ham [4] Franco Harris [5] Jack Lambert [2] J.T. Thomas [1] Mike Wagner [2] 3
	CB S DT DE LB RB LB CB S T LB RB LB CB	Mel Blount (2) Glen Edwards (2) Joe Greene (8) L.C. Greenwood (4) Jack Ham (4) Franco Harris (5) Jack Lambert (2) J.T. Thomas (1) Mike Wagner (2) 3
	CB S DT DE LB LB CB S S LB WR LB CB	Mel Blount [2] Glen Edwards [2] Joe Greene [8] L.C. Greenwood [4] Jack Ham [4] Franco Harris [5] Jack Lambert [2] J.T. Thomas [1] Mike Wagner [2] 8
	CB S DT DE LB RB LB CB	Mel Blount [2] Glen Edwards [2] Joe Greene [8] L.C. Greenwood [4] Jack Ham [4] Franco Harris [5] Jack Lambert [2] J.T. Thomas [1] Mike Wagner [2] 8
	CB S DT DE LB RB LB CS S LB CB	Mel Blount [2] Glen Edwards [2] Joe Greene [8] L.C. Greenwood [4] Jack Ham [4] Franco Harris [5] Jack Lambert [2] J.T. Thomas [1] Mike Wagner [2] 8
	CB S DT DE LB RB LB CS S T1977 LB RB LB CS	Mel Blount [2] Glen Edwards [2] Joe Greene [8] L.C. Greenwood [4] Jack Ham [4] Franco Harris [5] Jack Lambert [2] J.T. Thomas [1] Mike Wagner [2] 3
	CB S DT DE LB RB LB CS S LB CB	Mel Blount [2] Glen Edwards [2] Joe Greene [8] L.C. Greenwood [4] Jack Ham [4] Franco Harris [5] Jack Lambert [2] J.T. Thomas [1] Mike Wagner [2] B 4 Selections Jack Ham [5] Franco Harris [6] Jack Lambert [3] Lynn Swann [2] JO Selections Mel Blount [3] Terry Bradshaw [2] Joe Greene [9] L.C. Greenwood [5] Jack Ham [6] Franco Harris [7] Jack Lambert [4] Donnie Shell [1] Lynn Swann [3] Mike Webster [1] O 10 Selections Mel Blount [4] Terry Bradshaw [3] *
	CB S DT LB RB LB LB WR LB LB WR CB OB DT LB RB LB CB	Mel Blount [2] Glen Edwards [2] Joe Greene [8] L.C. Greenwood [4] Jack Ham [4] Franco Harris [5] Jack Lambert [2] J.T. Thomas [1] Mike Wagner [2] 3

9	Olch Lawaras (1)
DT	Joe Greene (7)
DE	L.C. Greenwood (3)
LB	Jack Ham (3)
RB	Franco Harris (4)
LB	Jack Lambert (1)
LB	Andy Russell (7)
٧R	Lynn Swann (1)
S	Mike Wagner (1)
97	9 Selections
СВ	Mel Blount (2)
S	Glen Edwards (2)
DT	Joe Greene (8)
DE	L.C. Greenwood (4)
LB	Jack Ham (4)
RB	Franco Harris (5)
LB	Jack Lambert (2)
CB	J.T. Thomas (1)
S	Mike Wagner (2)
97	4 Selections
LB	Jack Ham (5)

Donnie Shell (1) Lynn Swann (3) Mike Webster (1) 10 Selections Mel Blount (4)

Terry Bradshaw (3) Joe Greene (10) L.C. Greenwood [6] LB Jack Ham (7) RB Franco Harris (8) LB Jack Lambert (5) Donnie Shell (2)

John Stallworth (1)

Mike Webster (2)

WR

() denotes number of Pro Bowl selections * Injured - did not play

STEELERS in the Pro Bowl

198	5 Selections	199	6 Selections	200	9 Selections
				RB	Jerome Bettis (6)
LB RB	Jack Ham (8) Franco Harris (9)	C TE	Dermontti Dawson (3) Eric Green (2)	G	Alan Faneca (4)
LB	Jack Lambert (6)	LB	Kevin Greene (2)	LB	James Farrior (1)
S	Donnie Shell (3)	S	Carnell Lake (1)	C	Jeff Hartings (1)
С	Mike Webster (3)	LB	Greg Lloyd (4)	S	Troy Polamalu (1)
		G	Duval Love (1)	LB	Joey Porter (2)
198	4 Selections	CB	Rod Woodson (6)	DE	Aaron Smith (1)
CB	Mel Blount (5)	199	5 Selections	OT	Marvel Smith (1)
LB	Jack Lambert (?)			WR	Hines Ward (4)
S	Donnie Shell (4)	С	Dermontti Dawson (4)	200	5 Selections
C	Mike Webster (4)	LB	Kevin Greene (3)	r	Alan Faneca (5)
198	S Selections	S LB	Carnell Lake (2)	G DT	Casey Hamtpon (2)
		WR	Greg Lloyd (5) Yancey Thigpen (1)	C	Jeff Hartings (2)
OT LB	Larry Brown (1) Jack Lambert (8)	AAL	Tancey mighem (1)	S	Troy Polamalu (2)
S	Donnie Shell (5)	199	7 6 Selections	LB	Joey Porter (3)
WR	John Stallworth (2)				
С	Mike Webster (5)	RB LB	Jerome Bettis (3)	500	7 4 Selections
	- ' '	C	Chad Brown (1) Dermontti Dawson (5)	G	Alan Faneca (6)
198	4 3 Selections	LB	Levon Kirkland (1)	DT	Casey Hampton (3)
PK	Gary Anderson (1)	S	Carnell Lake (3)	RB	Willie Parker (1)
LB	Jack Lambert (9)	CB	Rod Woodson (7)	S	Troy Polamalu (3)
С	Mike Webster (6)			200	8 6 Selections
100	E Coloctions	199	6 Selections		
198	5 Selections	RB	Jerome Bettis (4)	G	Alan Faneca (7)
LB	Robin Cole (1)	С	Dermontti Dawson (6)	DT LB	Casey Hampton (4)
WR	Louis Lipps (1)	LB	Levon Kirkland (2)	RB	James Harrison (1) Willie Parker (2) *
LB	Mike Merriweather (1)	S	Carnell Lake (4)	S	Troy Polamalu (4) *
WR	John Stallworth (3)	DT	Joel Steed (1)	QB	Ben Roethlisberger (1)
С	Mike Webster (7)	WR	Yancey Thigpen (2)		_
198	6 4 Selections	199	9 1 Selection	500	9 3 Selections
PK				LB	James Farrior (2)
WR	Gary Anderson (2)	С	Dermontti Dawson (7)	LB	James Harrison (2)
LB	Louis Lipps (2) Mike Merriweather (2)	200	0 Selections	S	Troy Polamalu (5)
C	Mike Webster (8)		None	201	0 4 Selections
			Notice		
19];	2 Selections	200	1 Selection	DT	Casey Hampton (5)
LB	Mike Merriweather (3)	LB	Jason Gildon (1)	LB	James Harrison (3)
RB	Earnest Jackson (2)			TE LB	Heath Miller (1) LaMarr Woodley (1)
198	1 Colontian	200	6 Selections	_	
1918	8 1 Selection	LB	Kendrell Bell (1)	50)	4 Selections
С	Mike Webster (9)	RB	Jerome Bettis (5) *	DE	Brett Keisel [1]
198	9 1 Selection	G	Alan Faneca (1)	S	Troy Polamalu (6)
		LB	Jason Gildon (2)	С	Maurkice Pouncey (1)
OT	Tunch Ilkin (1)	QB	Kordell Stewart (1)	LB	James Harrison (4)
199	2 Selections	WR	Hines Ward (1)	201	7 Selections
		200	8 4 Selections		
OT KR	Tunch Ilkin (2)	_		WR	Antonio Brown (1)
NR	Rod Woodson (1)	G LB	Alan Faneca (2)	S	Ryan Clark (1)
199	2 Selections	LB	Jason Gildon (3)	LB	James Harrison (5)
LB	David Little (1)	WR	Joey Porter (1) Hines Ward (2)	S	Troy Polamalu (7) *
CB	Rod Woodson [2]			QB	Maurkice Pouncey (2)* Ben Roethlisberger (2)
	•	500	4 3 Selections	WR	Mike Wallace (1)
199	2 Selections	G	Alan Faneca (3)		
LB	Greg Lloyd (1)	DT	Casey Hampton (1)	201	2 Selections
CB	Rod Woodson (3)	WR	Hines Ward (3)	TE	Heath Miller (2) *
				C	Maurkice Pouncey (3)
199	6 Selections		MAN NOW	0.0	_
С	Dermontti Dawson (1)		AVID 6.4	201	4 2 Selections
RB	Barry Foster (1)	>	JAVIJ	WR	Antonio Brown (2)
G	Carlton Haselrig (1)		TEC V CADU	S	Troy Polamalu (8)
LB	Greg Lloyd (2)	1	DI UNITRU	201	5 Selections
QB	Neil O'Donnell (1)	1			
CB	Rod Woodson (4)	Sec.	Arrial States	RB	Le'Veon Bell (1)*
199	4 6 Selections	1		C	Maurkice Pouncey (4)
		Ω	w/Q	QB LB	Ben Roethlisberger (3)*
PK C	Gary Anderson (3)			WR	Lawrence Timmons (1) Antonio Brown (3)
RB	Dermontti Dawson (2) Barry Foster (2) *	1		_	
TE	Eric Green (1)			201	6 3 Selections
I R	Great loud (3)			WD	Antonio Brown (4) *

Antonio Brown (4) *

David DeCastro (1)
Ben Roethlisberger (4)* () denotes number of Pro Bowl selections * Injured – did not play

LB

CB

Greg Lloyd (3)

Rod Woodson (5)

2000

RB Jerome Bettis

Steelers MVP, Pro Football Writers' "The Chief Award"

AFC Special Teams Player of the Week (Week 8)

LB Jason Gildo

AFC Defensive Player of the Week (Week 13), Selected to the Pro Bowl

LB Joey Porte

AFC Defensive Player of the Month (October)

C Dermontti Daw

Ed Block Courage Award

FB Dan Kreide

Joe Greene Great Performance Award

CB Hank Poteat

Pro Football Weekly All-Rookie Team (Punt-Returner)

2001

HEAD COACH Bill Cowher

The Football News AFC Coach of the Year

ASSISTANT COACH Mike Mularkey

PFW/PFWA Assistant Coach of the Year

RB Jerome Bettis

Walter Payton NFL Man of the Year, AFC Offensive Player of the Month (October), Miller Lite Steelers Man of the Year, Selected to the Pro Bowl

OG Alan Faneca

Associated Press All-Pro First Team, Selected to the Pro Bowl

QB Kordell Stewart

Steelers MVP, PFW/PFWA Most Improved Player of the Year, AFC Offensive Player of the Week (Week 14), Miller Lite NFL Player of the Week (Week 14), AFC Offensive Player of the Month (December), Selected to the Pro Bowl

LB Joey Porte

AFC Defensive Player of the Week (Week 6)

NFL Defensive Rookie of the Year, NFL Defensive Rookie of the Month (October), NFL Defensive Rookie of the Month (November), Associated Press All-Pro Second Team, Sporting News Defensive Rookie of the Year, The Football News Defensive Rookie of the Year, PFW/PFWA Defensive Rookie of the Year, Football Digest Defensive Rookie of the Year, Sports Illustrated Rookie of the Year, PFW/PFWA All-Rookie Team, Joe Greene Great Performance Award, Selected to the Pro Bowl

LB Jason Gildo

Associated Press All-Pro First Team, AFC Defensive Player of the Week (Week 9), Selected to the Pro Bowl

Troy Edward

AFC Special Teams Player of the Week (Week 11)

Pro Football Writers' "The Chief Award"

C Jeff Hartings

Associated Press All-Pro Second Team

WR Hines Ward

Selected to the Pro Bowl

2002

06 Alan Faneca


Associated Press All-Pro First Team, Pro Football Weekly All-AFC, Pro Football Weekly All-NFL, USA Today Sports Weekly All-Pro, Selected to the Pro Bowl

LB Jason Gild

AFC Defensive Player of the Month (December), Selected to the

QB Tommy Maddox

Associated Press Comeback Plauer of the Year, PFW/PFWA Comeback Player of the Year, Football Digest Most Improved Player



Associated Press All-Pro First Team, Steelers co-MVP, AFC Defensive Player of the Week (Week 2), Pro Football Weekly All-AFC, Pro Football Weekly All-NFL, Selected to the Pro Bowl

Pro Football Weekly All-Rookie Team (Punt Returner), AFC Special Teams Player of the Week (Week 8), AFC Special Teams Player of the Week (Wild Card Week)

AFC Special Teams Player of the Week (Week 13), AFC Special Teams Player of the Month (December)

06 Kendall Simmons

Joe Greene Great Performance Award, Pro Football Weekly All-Rookie Team

WR Hines Ward

Associated Press All-Pro Second Team, Steelers co-MVP, Pro Football Writers' "The Chief Award", Pro Football Weekly All-AFC, Selected to the Pro Bowl

CB Dewayne Washington

Steelers Walter Pauton Man of the Year

2003

OG Alan Faneca

Associated Press All-Pro Second Team, Selected to the Pro Bowl LB Jason Gild

AFC Defensive Player of the Week (Week 10)

Pro Football Writers' "The Chief Award"

AFC Offensive Player of the Week (Week 1)

Joe Greene Great Performance Award

WR Antwaan Randle El

AFC Special Teams Player of the Week (Week 8)

WR Hines Ward Associated Press All-Pro Second Team, Steelers MVP, Selected to

CB Dewayne Washington

Steelers Walter Pauton Man of the Year

NT Casey Hampton

Selected to the Pro Rowl

2004

HEAD COACH Bill Cowher

The Sporting News Coach of the Year, Football Digest Coach of the Year

DEFENSIVE COORDINATOR Dick Lei

Pro Football Weekly Assistant Coach of the Year

FedEx Ground Player of the Week (Week 9), AFC Offensive Player of the Week (Week 9), Levitra Play of the Week (10-yard TD pass to Jerame Tuman against the New York Jets in Week 14), Pro Football Writers' "The Chief Award", Selected to the Pro Bowl

Levitra Play of the Week (Four-yard touchdown reception against New England in Week 8)

OG Alan Fanec

Associated Press All-Pro First Team, Pro Football Weekly All-AFC, Pro Football Weekly All-NFL, Selected to the Pro Bowl

LB James Farrio Associated Press All-Pro First Team, Pro Football Weekly All-NFL, Pro Football Weekly All-AFC, AFC Defensive Player of the Week (Week 6), Steelers MVP, Selected to the Pro Bowl

AFC Special Teams Player of the Week (Week 11), AFC Special Teams Player of the Week (Week 14)

LB James Harriso

Levitra Play of the Week (18-yard fumble return for a touchdown against Buffalo in Week 17)

Associated Press All-Pro First Team, Pro Football Weekly All-NFL, Selected to the Pro Bowl

S Troy Polamalu

Associated Press All-Pro Second Team, Pro Football Weekly All-AFC, Levitra Play of the Week (26-yard INT return for a TD against Cincinnati in Week 4), AFC Defensive Player of the Week (Week 10), Selected to the Pro Bowl

LB Joey Porte

Associated Press All-Pro Second Team, Pro Football Weekly All-AFC, AFC Defensive Player of the Week (Week 8), Selected to the Pro Bowl

AFC Special Teams Player of the Week (Week 17), AFC Special Teams Player of the Month (Dec./Jan.)

QB Ben Roethlisberge

Associated Press Offensive Rookie of the Year, Sports Illustrated Rookie of the Year, The Sporting News Rookie of the Year, PFW/ PFWA Offensive Rookie of the Year, Football Digest Offensive Rookie of the Year, PFW/PFWA All-Rookie Team, Pepsi Rookie of the Year, Pepsi NFL Rookie of the Week (Weeks 3-6, 8, 9, 11, 13 & 16), AFC Offensive Player of the Week (Week 6), NFL Rookie of the Month (October), Joe Greene Great Performance Award

Steelers Walter Payton Man of the Year

DE Kimo von Oelhoffen

Levitra Play of the Week (21-yard fumble recovery vs. Dallas in Week 61

Associated Press All-Pro Second Team, AFC Player of the Month (September), Selected to the Pro Bowl

DE Aaron Smith Selected to the Pro Bowl

Selected to the Pro Bowl

2005

HEAD COACH Bill Cowher

Sunday ESPN NFL Primetime Game Ball (Week 7)

FedEx Ground Player of the Week (Week 14), AFC Offensive Player of the Week (Week 14), Sunday ESPN NFL Primetime Game Ball (Week 14)

06 Alan Faned

Associated Press All-Pro First Team, Pro Football Weekly All-NFL Team, Pro Football Writers' "The Chief Award", Selected to the Pro Bowl

NT Casey Hamptor

Co-Steelers MVP, Selected to the Pro Bowl

USA Today All-Joe Team

FB Dan Kreidi

USA Today All-Joe Team

AFC Offensive Rookie of the Month (October), AFC Offensive Rookie of the Week (Week 8), Diet Pepsi NFL Rookie of the Week (Week 8), PFW/PFWA All-Rookie Team, Joe Greene Great Performance Award

AFC Offensive Player of the Week (Week 1), FedEx Ground Player of the Week (Week 1)

Associated Press All-Pro Second Team, Pro Football Weekly All-NFL Team, Selected to the Pro Bowl

Associated Press All-Pro Second Team, AFC Defensive Player of the Week (Week 16), Selected to the Pro Bowl

WR/PR Antwaan Randle

Pro Football Weekly All-NFL Team (Punt Returner), USA Today All-Joe Team, Steelers Walter Payton Man of the Year

QB Ben Roethlisberger

Sunday ESPN NFL Primetime Game Ball (Wild Card Week), Sunday ESPN NFL Primetime Game Ball (Divisional Plauoffs), Sundau ESPN NFL Primetime Game Ball (AFC Championship Week)

Super Bowl XL MVP, Co-Steelers MVP, AFC Offensive Plauer of the Week (Week 10)

Selected to the Pro Bowl

2006

QB Charlie Batch

Steelers Walter Pauton Man of the Year

Associated Press All-Pro First Team, Pro Football Weekly All-NFL team, Pro Football Weekly All-AFC team, USA Today Sports Weekly All-Pro, Selected to the Pro Bowl

WR Santonio Holn

Joe Greene Great Performance Award, Diet Pepsi NFL Rookie of the Week (Week 6), Diet Pepsi NFL Rookie of the Week (Week 11)

DE Brett Keisel

Co-recipient of the Pro Football Writers' "The Chief Award"

Steelers MVP, AFC Offensive Player of the Week (Week 10),

Selected to the Pro Rowl

S Troy Polamali

AFC Defensive Player of the Week (Week 6), Selected to the Pro Bowl

Co-recipient of the Pro Football Writers' "The Chief Award"

NT Casey Hampton

Selected to the Pro Bowl



2007

HEAD COACH Mike Tomlin

Motorola Coach of the Week (Week 1), Motorola Coach of the Week (Week 3)

)G Alan Faneca

Associated Press All-Pro First Team, Pro Football Writers' "The Chief Award", PFW/PFWA All-AFC, Selected to the Pro Bowl

LB James Harrison

Steelers MVP, GMC Defensive Player of the Week (Week 9), AFC Defensive Player of the Month (November), Associated Press All-Pro Second Team, PFW/PFWA All-AFC, Selected to the Pro Bowl

RB Willie Parker

FedEx Ground Player of the Week (Week 8), PFW/PFWA All-AFC, Selected to the Pro Bowl

S Troy Polamalu

Associated Press All-Pro Second Team, Selected to the Pro Bowl

QB Ben Roethlisberge

FedEx Air Player of the Week (Week 9), FedEx Air Player of the Week (Week 16), AFC Offensive Player of the Week (Week 10), AFC Offensive Player of the Week (Week 16), Selected to the Pro Bowl

P Daniel Sepulveda

Joe Greene Great Performance Award, PFW/PFWA All-Rookie Team CB Ike Taylor

AFC Defensive Player of the Week (Week 5), GMC Defensive Player of the Week (Week 5)

WR Hines Ward

Steelers Walter Payton Man of the Year

NT Casey Hampton

Selected to the Pro Bowl

2008

HEAD COACH Mike Tomlin

Motorola Coach of the Week (Week 5), Motorola Coach of the Week (Week 9), Motorola Coach of the Week (Week 13), Motorola Coach of the Year

DEFENSIVE COORDINATOR Dick LeBeau

Pro Football Weekly Assistant Coach of the Year, USA Today All-Joe Team Defensive Coordinator

ASSISTANT COACH Keith Butler

Pro Football Weekly Linebackers Coach of the Year

LB Patrick Baile

Joe Greene Great Performance Award

S Tyrone Carte

AFC Defensive Player of the Week (Week 17), GMC Sierra Defensive Player of the Week (Week 17)

S Ryan Clark

Ed Block Courage Award, Pro Football Writers' "The Chief Award", USA Today All-Joe Team

LB James Farrior

Associated Press All-Pro Second Team, Selected to the Pro Bowl

USA Today All-Joe Team

LB James Harrison

Steelers MVP, Associated Press Defensive Player of the Year, Associated Press All-Pro First Team, PFW/PFWA Defensive Player of the Year, PFW/PFWA All-NFL, PFW/PFWA All-AFC, The Sporting News All-Pro, Sports Illustrated All-Pro, NFL Alumni Linebacker of the Year, GMC Sierra Defensive Player of the Year, AFC Defensive Player of the Week (Week 11), GMC Sierra Defensive Player of the Week (Week 11), GMC Sierra Defensive Player of the Week (Week 13), Selected to the Pro Bowl

C Justin Hartwig

USA Today All-Joe Team

WR Santonio Holmes

Super Bowl XLIII MVP

TE Heath Miller

USA Today All-Joe Team

RB Willie Parker

AFC Offensive Player of the Week (Week 1)

S Troy Polamali

Associated Press All-Pro First Team, AFC Defensive Player of the Week (Week 2), GMC Sierra Defensive Player of the Week (Week 2), Pro Football Weekly Midseason All-Pro Team, PFW/PFWA All-NFL, PFW/PFWA All-AFC, The Sporting News All-Pro, Sports Illustrated All-Pro, Selected to the Pro Bowl

K Jeff Reed

AFC Special Teams Player of the Week (Week 4)

QB Ben Roethlisberger

AFC Offensive Player of the Week (Week 5), FedEx Air Player of the Week (Week 5)

DE Aaron Smith

AFC Defensive Player of the Week (Week 15), USA Today All-Joe Team

B Deshea Townsen

GMC Sierra Defensive Player of the Week (Week 14)

K Hines Ward

Steelers Walter Payton Man of the Year

LB LaMarr Woodley

GMC Sierra Defensive Player of the Week (Week 1), GMC Sierra Defensive Player of the Week (Week 7)



2009

S Tyrone Carter

AFC Defensive Player of the Week (Week 9)

LB James Farrior

Pro Football Writers' "The Chief Award"

LB James Harrison

AFC Defensive Player of the Week (Week 5), AFC Defensive Player of the Month (October), Pro Football Weekly's Mid-Season All-Pro Team, Selected to the Pro Bowl

RB Rashard Mendenhali

AFC Offensive Player of the Week (Week 4)

K Jeff Reed

AFC Special Teams Player of the Week (Week 1)

QB Ben Roethlisberger

Steelers MVP, AFC Offensive Player of the Week (Week 15)

WR Mike Wallace

Joe Greene Great Performance Award, Pepsi NFL Rookie of the Week (Week 9), Pepsi NFL Rookie of the Week (Week 15)

OT Max Starks

Steelers Walter Payton Man of the Year

WR Hines Ward

Ed Block Courage Award

LB LaMarr Woodley

AFC Defensive Player of the Week (Week 16), Selected to the Pro Bowl

NT Casey Hampton

Selected to the Pro Bowl

TE Heath Miller

Selected to the Pro Bowl

2010

S Troy Polamalu

Steelers MVP, Pro Football Weekly's Midseason All-Pro Team, AFC Defensive Player of the Week (Week 13), AFC Defensive Player of the Week (Week 14), Steelers MVP and Walter Payton Man of the Year, Sporting News' All-Pro Defense, NFL 101 AFC Defensive Player of the Year, Associated Press All-Pro First Team, AP NFL Defensive Player of the Year, Sports Illustrated All-Pro, Selected to the Pro Bowl

LB James Harrison

AFC Defensive Player of the Week (Week 2), Pro Football Weekly's Midseason All-Pro Team, Sporting News' All-Pro Defense, Associated Press All-Pro First Team, PFW/PFWA All-NFL Team, Selected to the Pro Bowl

C Maurkice Pounce

Pro Football Weekly's Midseason All-Pro Team, Joe Greene Great Performance Award, Sporting News' All-Rookie Team, PFW/PFWA All-Rookie, Selected to the Pro Bowl

QB Ben Roethlisberger

Pro Football Writers' "The Chief Award", AFC Offensive Player of the

LB Lawrence Timmons

AFC Defensive Player of the Week (Week 6), Pro Football Weekly's Midseason All-Pro Team, Sports Illustrated All-Pro

WR Emmanuel Sande

AFC Special Teams Player of the Week (Week 7)

DE Brett Keisel

Selected to the Pro Bowl

2011

WR Antonio Brown

AFC Special Teams Player of the Week (Week 12), Steelers MVP, Selected to the Pro Bowl

Pro Football Writers' "The Chief Award"

OT Marcus Gilbert Joe Greene Great Performance Award

DE Brett Keisel

Steelers Walter Payton Man of the Year

RB Rashard Mendenhall

AFC Offensive Player of the Week (Week 6)

TE Heath Miller

USA Football's All-Fundamentals Team

S Trov Polamalu

Pro Football Weekly's Midseason All-Pro Team, AFC Defensive Player of the Week (Week 17), Associated Press All-Pro First Team, Pro Football Weekly/Professional Football Writers of America's All-NFL Team, Selected to the Pro Bowl

C Maurkice Pouncey

Associated Press All-Pro First Team, Pro Football Weekly/Professional Football Writers of America's All-NFL Team, Selected to the

OB Ben Roethlisberger

AFC Offensive Player of the Week (Week 5), AFC Offensive Player of the Week (Week 8), FedEx Air & Ground Player of the Week (Week 8), Selected to the Pro Bowl

LB LaMarr Woodl

AFC Defensive Player of the Month (October), Pro Football Weekly's Midseason All-Pro Team

S Rvan Clar

Selected to the Pro Bowl

LB James Harrison

Selected to the Pro Bowl

WR Mike Wallac

Selected to the Pro Bowl

2012

G Willie Colon

Ed Block Courage Award

haun Suisham

AFC Special Teams Player of the Week (Week 5), AFC Special Teams Player of the Week (Week 13)

Steelers Walter Payton Man of the Year

TE Heath Mille

Steelers MVP, Selected to the Pro Bowl

AFC Defensive Player of the Week (Week 9 at Giants)

C Maurkice Pouncey

2012 USA Football's All-Fundamentals Team, Associated Press All-Pro Second Team, Sporting News All-Pro, Selected to the Pro Bowl NT Casey Hampton

Pro Football Writers' "The Chief Award"

OT Mike Adams

Joe Greene Great Performance Award

LS Greg Warrer

2012 USA Football's All-Fundamentals Team

LB Lawrence Timmons

Sports Illustrated All-Pro

OR Charlie Ba

Byron "Whizzer" White Award (NFLPA)

2013

QB Ben Roethlisberger

AFC Offensive Player of the Week (Week 11), FedEx Air Player of the Week (Week 11), AFC Offensive Player of the Month (November), Steelers Walter Payton Man of the Year

AFC Special Teams Player of the Week (Week 7)

TE Heath Miller

Ed Block Courage Award

S Trov Polamali

AFC Defensive Player of the Week (Week 12), Selected to the Pro Bowl

RB Le'Veon Bell

Joe Greene Great Performance Award, Pepsi Next NFL Rookie of the Week (Week 16)

CB Ike Taylo

Pro Football Writers' "The Chief Award"

WR Antonio Brown

Steelers MVP, 2014, Associated Press All-Pro Second Team, PFWA All-AFC Team, Selected to the Pro Bowl

WR Jerricho Cotcher

USA Today All-Joe Team

CAMERON HEYWARD

> Steelers 2015 Walter Payton Man of the Year



2014

QB Ben Roethlisberger

AFC Offensive Player of the Week (Week 8), AFC Offensive Player of the Week (Week 9), FedEx Air Player of the Week (Week 9), Selected to the Pro Bowl, Selected to the Pro Bowl

RB Le'Veon Bell

FedEx Ground Player of the Week (Week 3), FedEx Ground Player of the Week (Week 11), AFC Offensive Player of the Week (Week 14), Steelers MVP, to Associated Press All-Pro First Team, PFWA All-NFL Team, PFWA All-AFC Team, PFWA Most Improved Player of the Year, NFL 101 AFC Co-Offensive Player of the Year, FedEx Ground Player of the Year, NFL.com Fantasy Player of the Year, ESPN.com AFC North Most Valuable Player, Selected to the Pro Bowl

WR Antonio Brow

Special Teams Player of the Week (Week 17), Offensive Player of the Month (December), Associated Press All-Pro First Team, PFWA All-NFL Team, PFWA All-AFC Team, NFL 101 AFC Co-Offensive Player of the Year, ESPN.com AFC North Offensive Player of the Year, Dapper Dan Sportsman of the Year, Selected to the Pro Bowl

Associated Press All-Pro First Team, Selected to the Pro Bowl

DE Cameron Heywar

Pro Football Writers' "The Chief Award"

WR Martavis Bryant

Joe Greene Great Performance Award

CB William Gay

Steelers Walter Payton Man of the Year

LB Sean Spence

Ed Block Courage Award

LB Lawrence Timmon

Associated Press All-Pro Second Team, Selected to the Pro Bowl

2015

QB Ben Roethlisberger

AFC Offensive Player of the Week (Week 2), AFC Offensive Player of the Week (Week 10), FedEx Air Player of the Week (Week 10), FedEx Air Player of the Week (Week 13), FedEx Air Player of the Week (Week 15), Selected to the Pro Bowl

Castrol Edge Clutch Performer of the Week (Week 9), AFC Special Teams Player of the Week (Week 13), AFC Offensive Player of the Month (November), AFC Offensive Player of the Week (Week 15), Castrol Edge Clutch Performer of the Week (Week 15), AFC Offensive Player of the Month (December/January), Associated Press All-Pro First Team, Sporting News first-team All-Pro, PFWA's All-NFL Team and All-AFC Team, NFL.com Fantasy Player of the Year, Courtyard's Greatness on the Road Award, Selected to the Pro Bowl G David DeCastro

Associated Press All-Pro First Team, PFWA's All-AFC Team, Selected to the Pro Bowl

RB DeAngelo Williams

FedEx Ground Player of the Week (Week 9), FedEx Ground Player of the Week (Week 13)

Steelers Walter Payton Man of the Year

G Ramon Foste Pro Football Writers' "The Chief Award"

CB William Gay

Ed Block Courage Award

AFC Special Teams Player of the Week (Week 6), AFC Special Teams Player of the Month (December/January)

Joe Greene Great Performance Award, Gil Brandt's NFL All-Rookie Team

STEELERS Honors & Awards (1969-Present)

"THE	CHIEF AWARD" W.	INNERS	
1988	Dan Rooney	2002	Hines Ward
1989	Dwayne Woodruff	2003	Mike Logan
1990	Merril Hoge	2004	Jerome Bettis
1991	Gerald Williams	2005	Alan Faneca
1992	Tunch Ilkin	2006	Brett Keisel
1993	D.J. Johnson		Deshea Townsend
1994	Rod Woodson	2007	Alan Faneca
1995	Levon Kirkland	2008	Ryan Clark
1996	Chad Brown	2009	James Farrior
1997	Darren Perry	2010	Ben Roethlisberger
1998	Jerome Bettis	2011	James Farrior
1999	Lee Flowers	2012	Casey Hampton
2000	Jerome Bettis	2013	lke Taylor
	Deshea Townsend	2014	Cam Heyward
2001	Lee Flowers	2015	Ramon Foster

")[1]	17:14	ENE GREAT PERFO	IRIMANU	JE AV	VARD" WINNERS
1984	WR	Louis Lipps	2001	LB	Kendrell Bell
1985	Р	Harry Newsome	2002	OG	Kendall Simmons
1986	LB	Anthony Henton	2003	S	Troy Polamalu
1987	CB	Delton Hall	2004	QВ	Ben Roethlisberger
1988	RB	Warren Williams	2005	TE	Heath Miller
1989	SS	Carnell Lake	2006	WR	Santonio Holmes
1990	TE	Eric Green	2007	Р	Daniel Sepulveda
1991	TE	Adrian Cooper	2008	LB	Patrick Bailey
1992	FS	Darren Perry	2009	WR	Mike Wallace
1993	LB	Chad Brown	2010	С	Maurkice Pouncey
1994	RB	Bam Morris	2011	OT	Marcus Gilbert
1995	QB	Kordell Stewart	2012	OT	Mike Adams
1996	FB	Jon Witman	2013	RB	Le'Veon Bell
1998	OG	Alan Faneca	2014	WR	Martavis Bryant
1999	WR	Troy Edwards	2015	LB	Bud Dupree
2000	FB	Dan Kreider			

STEE	LERS MVPS	
1969	WR	Roy Jefferson
1970	DT	Joe Greene
1971	LB	Andy Russell
1972	RB	Franco Harris
1973	WR	Ron Shanklin
1974	S	Glen Edwards
1975	CB	Mel Blount
1976	LB	Jack Lambert
1977	OB	Terry Bradshaw
1978	QB	Terry Bradshaw
1979	WR	John Stallworth
1980	SS	Donnie Shell
1981	LB	Jack Lambert
1982	CB	Dwayne Woodruff
1983	PK	Gary Anderson
1984	WR	John Stallworth
1985	WR	Louis Lipps
1986	LB	Bryan Hinkle
1987	LB	Mike Merriweather
1988	LB	David Little
1300	CB	Rod Woodson
1989	WR	Louis Lipps
1990	CB	Rod Woodson
1991	LB	Greg Lloyd
1992	RB	Barry Foster
1993	CB	Rod Woodson
1994	LB	Greg Lloyd
1995	QB	Neil O'Donnell
1996	RB	Jerome Bettis
1997	RB	Jerome Bettis
1998	LB	Levon Kirkland
1999	LB	Levon Kirkland
2000	RB	Jerome Bettis
2001	QB	Kordell Stewart
2002	LB	Joey Porter
2002	WR	Hines Ward
2003	WR	Hines Ward
2004	LB	James Farrior
2005	NT NT	Casey Hampton
2003	WR	Hines Ward
2006	RB	Willie Parker
2008	LB	James Harrison
2008	LB	James Harrison
2009	OB	Ben Roethlisberger
2010	S	Troy Polamalu
2010	WR	Antonio Brown
2011	TE	Heath Miller
2012	WR	Antonio Brown
		Le'Veon Bell
2014	RB	
2015	WR	Antonio Brown

Current players in bold.

A	
Abercrombie, Walter [RB], Baylor	1982-87
Adamchik, Ed [T], Pitt	1967
Adams, Bob [TE], Pacific	1969-71
Adams, Flozell (OT), Michigan State	2010
Adams, Mike (OT), Ohio State	2012-15
Adams, Mike [WR], Texas	1997
Adams, Paul [C], Morehead Teachers	1947
Agajanian, Ben [K], New Mexico	1945
Alban, Dick [E], Northwestern	1956-59
Alberghini, Tom [G], Holy Cross	1945
Albrecht, Art [C/OT], Wisconsin	1942
Alderton, John [E], Maryland	1953
Alexander, Brent [S], Tennessee State	2000-03
Allen, Chuck [LB], Washington	1970-71
Allen, Cortez [CB], The Citadel	2011-15
Allen, Dwane [LB], Santa Ana	1965
Allen, Jim [DB], UCLA	1974-77
Allen, Lou [T], Duke	1950-51
Allen, Will (S), Ohio State	2010-15
Alley, Don [WR], Adams State	1969
Allred, John [TE], Southern Cal.	2002
Alston, Lyneal [WR], Southern Mississip	
Andabaker, Rudy [G], Pitt	1952, 54
Anderson, Anthony [RB], Temple	1979
Anderson, Art [T], Idaho	1963
Anderson, Chet [E], Minnesota	1967
Anderson, Fred [DE], Prairie View A&M	1978
Anderson, Gary [K], Syracuse	1982-94
Anderson, Jesse [TE], Miss. State	1992
Anderson, Larry [DB], Louisiana Tech	1978-81
Anderson, Melvin [WR], Minnesota	1987
Anderson, Ralph [DB], West Texas State	1971-72
Apke, Steve [LB], Pitt	1987
Archer, Dri [WR/RB], Kent State	2014-15
Arndt, Al [G], South Dakota State	1935
Arndt, Dick [T], Idaho	1967-70
Arnfelt, Brian [DE], Northwestern	2013
Arnold, David [CB], Michigan	1989
Arnold, Jahine [WR], Fresno State	1996-98
Arnold, Jay [QB], Texas	1941
Artman, Corwan [T], Stanford	1933
Asbury, Willie [B], Kent State	1966-68
Askson, Burt [DE], Texas Southern	1971
Atkinson, Frank [T], Stanford	1963
August, Steve [OT], Tulsa	1984
Augusterfer, Gene [B], Catholic U.	1935
Austin, Ocie [DB], Utah State	1970-71
Avery, Steve [FB], Northern Michigan	1994-95
Aydelette, Buddy [OT/C], Alabama	1987
gasactte, budug [ul/c], Alabalild	1301
В	

В	
Badar, Rich [QB], North Carolina	1967
Bahr, Matt [K], Penn State	1979-80
Bailey, Henry [WR], UNLV	1997-98
Bailey, Patrick (LB), Duke	2008-09



Bailey, Rodney [DE], Ohio State	2001-03, 06
Baker, Conway [T], Centenary	1944**
Baker, Dallas (WR), Florida	2008
Baker, Ed [E], Washington State	1953
Baker, John [E], N. Carolina College	1963-67
Baker, Tim [WR], Texas Tech	2001
Baldacci, Lou [B], Michigan	1956
Ballman, Gary [B], Michigan State	1962-66
Balog, Bob [C], Denver	1949-50
Banaszak, John [DE/DT], Eastern Michiga	an 1975-81
Bankston, Warren [RB], Tulane	1969-72
Barbolak, Pete [T], Purdue	1949
Barnes, Johnnie [WR], Hampton	1995
Barnes, Reggie [LB], Oklahoma	1993
Barnett, Tom [B], Purdue	1959-60
Barry, Fred [DB], Boston College	1970
Bartaanen, Jim [C], Michigan	1938
Bartlett, Earl [B], Centre	1939
Basilio, Marchi [C], NYU	1934
Basrak, Mike [C], Duquesne	1937-38
Bassi, Dick [G], Santa Clara	1941
Batch, Baron [RB], Texas Tech	2011-12
Batch, Charlie [QB], Eastern Michigan	2002-12
Battaglia, Marco [TE], Rutgers	2002
Battle, Arnaz (WR), Notre Dame	2010-11
Battles, Ainsley [S], Vanderbilt	2000, 04
Beachum, Kelvin [T/G], SMU	2012-15
Beams, Byron [T], Notre Dame	1959-60
Beasley, Tom [DE/DT], Virginia Tech	1978-83
Beatty, Charles [DB], North Texas Stat	te 1969-72
Beatty, Ed [C], Mississippi	1957-61
Becker, Wayland [E], Marquette	1939
Behning, Mark [OT], Nebraska	1986
Bell, Kendrell [LB], Georgia	2001-04

Bell, Le'veon [RB], Michigan State

2013-15

Bell, Myron [S], Michigan State 1994-97, 2000-01
Bell, Richard [RB], Nebraska 1990
Bell, Theo [WR], Arizona 1976, 78-80
Bentley, Albert [RB], Miami (Fla.) 1992
Berger, Mitch (P), Colorado 2008
Bernet, Ed [E], SMU 1955
Berry, Jordan [P], Eastern Kentucky 2015
Best, Greg [S], Kansas State 1983
Bettis, Jerome [RB], Notre Dame 1996-05
Bettis, Tom [LB], Purdue 1962
Billock, Frank [G], St. Mary's of Minnessota 1937
Bingham, Craig [LB], Syracuse 1982-84, 87
Binotto, John [B], Duquesne 1942
Bishop, Don [B], Los Angeles College 1958-59
Bishop, Harold [TE], Louisiana State 1998
Bivins, Charles [B], Morris Brown 1967
Blackledge, Todd [QB], Penn State 1988-89
Blackwell, Will [WR], San Diego State 1997-01
Blake, Antwon [CB], UTEP 2013-15
Blanchflower, Rob [TE], Massachusetts 2015
Blankenship, Brian [G], Nebraska 1987-91
Blankenship, Greg [LB], Cal. St. (Hay.) 1976
Bleier, Rocky [RB], Notre Dame 1968, 1970-80
Blount, LeGarrette [RB], Oregon 2014
Blount, Mel [CB], Southern 1970-83
Bohannon, Fred [S/CB], Miss. Valley State 1982
Boiman, Rocky (LB), Notre Dame 2009
Bolkovac, Nick [T], Pitt 1953-54
Bond, Randall [QB], Washington 1939
Bonelli, Ernie [B], Pitt 1946
Bono, Steve [QB], UCLA 1987-88
Booth, Clarence [B], SMU 1944**
Boswell, Chris [K], Rice 2015
Botkin, Kirk [TE], Arkansas 1996-97
Boures, Emil [C/G], Pitt 1982-86



Bova, Tony [E], St. Francis 1942, 43*,	44**, 45-47	Brown, Ernie [DL], Syracuse	1999
Bowers, R.J. [RB], Grove City	2001	Brown, J. B. [DB], Maryland	1997
Bowman, Bill [B], William & Mary	1957	Brown, John [T], Syracuse	1967-72
Boyd, Sam [E], Baylor	1939-40	Brown, Justin [WR], Oklahoma	2014
Boykin, Brandon [CB], Georgia	2015	Brown, Kris [K], Nebraska	1999-01
Boyle, Jim [OT], Tulane	1987-88	Brown, Lance [CB], Indiana	1998-99
Boyle, Shorty [E]	1934	Brown, Larry (TE/OT), Kansas	1971-84
Bradley, Ed [LB], Wake Forest	1972-75	Brown, Levi [OT], Penn State	2013
Bradshaw, Charles [T], Baylor	1961-66	Brown, Tom [E], William & Mary	1942
Bradshaw, Jim [B], Chattanooga	1963-67	Brown, Tom [E], William & Mary	1942
Bradshaw, Terry [QB], La. Tech	1970-83	Brown, William [QB], Texas Tech	1945
Brady, Jeff [LB], Kentucky	1991	Browning, Greg [E], Denver	1947
Brady, Pat [B], Nevada	1952-54	Bruder, Henry [QB], Northwestern	1940
Brandau, Art [C], Tennessee	1945-46	Bruener, Mark [TE], Washington	1995-03
Brandt, Jim [B], St. Thomas	1952-54	Brumbaugh, Boyd [B], Duquesne	1939-41
Bray, Maurice [T], SMU	1935-36	Brumfield, Jim [RB], Ind. St. (Ind.)	1971
Breedlove, Rod [LB], Maryland	1965-68	Brundage, Dewey [E], Brigham You	ing 1954
Breedon, Bill [B], Oklahoma	1937	Bruney, Fred [B], Ohio State	1956-57
Breen, Gene [LB], Virginia Tech	1965-66	Bruno, John [P], Penn State	1987
Brett, Ed [E], Washington State	1936-37	Bryant, Corbin (DE), Northwestern	2011
Brewster, Pete [E], Purdue	1959-60	Bryant, Fernando (CB), Alabama	2008
Brister, Bubby [QB], Northeast La.	1986-92	Bryant, Hubie [WR], Minnesota	1970
Britt, Jessie [WR], North Carolina A&T	1986	Bryant, Martavis [WR], Clemson	2014-15
Britt, Ralph [TE], North Carolina State	1987	Bucek, Felix [G], Texas A & M	1946
Brooks, Barrett [T], Kansas State	2003-05	Buckner, Brentson [DE], Clemson	1994-96
Brooks, Dorian (G), James Madison	2010	Buda, Carl [G], Tulsa	1945
Broussard, Fred [C], Texas A & M	1955	Bukich, Rudy [QB], Southern Cal.	1960-61
Brovelli, Angelo [QB], St. Mary's (Cal.)	1933-34	Bulger, Chester [T], Auburn	1944**
Brown, Antonio (WR), Central Michigan	2010-15	Bullocks, Amos [B], Southern Illino	is 1966
Brown, Anthony [T], Utah	1999	Burleson, John [G], SMU	1933
Brown, Chad [LB], Colorado	1993-96, 06	Burnett, Joe (CB), Florida	2009
Brown, Chris [CB/S], Notre Dame	1974-85	Burnett, Len [DB], Oregon	1961
Brown, Curtis [CB], Texas	2011-13	Burnette, Tom [B], North Carolina	1938
Brown, Dante [RB], Memphis	2003-04	Burrell, John [E], Rice	1962-64
Brown, Dave [DB], Michigan	1975	Burress, Plaxico [WR], Michigan State	2000-04, 2012-13
Brown, Dee [RB], Syracuse	2003	Butler, Bill [DB/KR], Chattanooga	1961
Brown, Ed [QB], San Francisco	1962-65	Butler, Crezdon (CB), Clemson	2010

Butler, Drew [P], Georgia	2012
Butler, Jack [B], St. Bonaventure	1951-59
Butler, Jim [B], Edward Waters	1965-67
Butler, John [B], Tennessee	1943-44
Bykowski, Frank [G], Purdue	1940

5	
C	
Cabrelli, Larry [E], Colgate	1943
Calcagni, Ralph [T], Pennsylvania	1947
Caliguire, Dean [G/C], Pitt	1991-92
Call, John [B], Colgate	1959
Calland, Lee [DB], Louisville	1969-72
Calloway, Chris [WR], Michigan	1990-91
Calvin, Tom [B], Alabama	1952-54
Cameron, Paul [B], UCLA	1954
Campbell, Bob [RB], Penn State	1969
Campbell, Don [T], Carnegie Tech	1939-41
Campbell, Glenn [E], Emporia State	1935
Campbell, John [LB], Minnesota	1965-69
Campbell, Leon [B], Arkansas	1955
Campbell, Ray [LB], Marquette	1958-60
Campbell, Russ [TE], Kansas State	1992
Campbell, Scott [QB], Purdue	1984-86
Canale, Rocco [G], Boston College	1943
Capers, Wayne [WR], Kansas	1983-84
Capizzi, Jason (OT), Indiana (Pa.)	2007-08
Capp, Dick [E], Boston College	1968
Cara, Dom [E], North Carolina State	1937-38
Cardwell, Joe [T], Duke	1937-38
Carpenter, Preston [E], Arkansas	1960-63
Carr, Gregg [LB], Auburn	1985-88
Carter, Chris [LB], Fresno State	2011-13
Carter, Rodney [RB], Purdue	1987-89
Carter, Tyrone [S], Minnesota	2004-09
Cash, Keith [TE], Texas	1991
Casper, Charles [QB], TCU	1935
Catano, Mark [DE/DT], Valdosta State	1984-85
Cenci, John [C], Pitt	1956
Chamberlain, Garth [G], BYU	1945
Chandnois, Lynn [B], Michigan State	1950-56
	1950-56
Cheatham, Ernest [T], Loyola	1934
Cherry, Edgar [B], Hardin-Simmons	
Cherundolo, Chuck [C], Penn State 194:	2015
Chickillo, Anthony [LB], Miami	
Christy, Dick [B], North Carolina State	1958
Cibulas, Joe [T], Duquesne	1945
Ciccone, Ben [C], Duquesne	1934-35
Cichowski, Gene [B], Indiana	1957
Cifelli, Gus [T], Notre Dame	1954
Cifers, Bob [QB], Tennessee	1947-48
Clack, Jim [C/G], Wake Forest	1971-77
Clancy, Kendrick [NT], Mississippi	2000-04
Clark, Jim [B], Pitt	1933-34
Clark, Mike [K], Texas A & M	1964-67
Clark, Reggie [LB], North Carolina	1994
Clark, Ryan [S], LSU	2006-13
Clark, Spark [RB], Akron	1987

[•] Steelers combined with Philadelphia Eagles O Steelers combined with Chicago Cardinals.

ci i Indius	
Clay, John [RB], Wisconsin	2011
Clayton, Harvey [CB], Florida State	1983-86
Clear, Cameron [TE], Texas A&M	2015
Clement, Henry [TE], North Carolina	1961
Clement, John [B], SMU	1946-48•
Cline, Jackie [DE], Alabama	1987
Cline, Tony [TE], Stanford	1999
Clinkscales, Joey [WR], Tennessee	1987-88
Coates, Sammie [WR], Auburn	2015
Cobb, Marvin [DB], Southern Cal.	1970
Cobb, Patrick [RB], North Texas	2006
Cockrell, Ross [CB], Duke	2015
Codie, Nakia [S], Baylor	2000
Colclough, Ricardo [CB], Tusculum	2004-06
Cole, Robin [LB], New Mexico	1977-87
Cole, Terry [B], Indiana	1970
Coleman, Andre [WR], Kansas St.	1997-98
Collier, Mike [RB], Morgan State	1975
Collier, Reggie [QB], So. Mississippi	1987
Collins, Jack (RB), Texas	1962
Colon, Willie [OT] Hofstra	2006-12
	8-81, 83-84
Combs, Chris [DE], Duke	2000-01
Compagno, Tony [B], St. Mary's of Calif.	1946-48
Compton, Dick [E], McMurry	1967-68
Conaway, Doug [T], TCU	1952
Condit, Merlyn [B], Carnegie Tech	1940, 46
Conley, Steve [LB], Arkansas	1996-98
Conn, Dick [DB], Georgia	1974
Connelly, Mike [C], Utah State	1968
Conrad, Chris [T], Fresno State	1998-99
Conti, Enio [G], Bucknell	1943•
	941, 45-46
Cooper, Adrian [TE], Oklahoma	1991-93
Cooper, Marquis [LB], Washington	2006-07
Cooper, Sam [T], Geneva	1933
Cordileone, Lou [G], Clemson	1962-63
Corley, Anthony [RB], Nevada-Reno	1984
Coronado, Bob [E], Pacific	1961
Cotchery, Jerricho (WR), North Carolina Sta	te 2011-13
Cotton, Russell [B], Texas Mines	1942
Courson, Steve [G], South Carolina	1978-83
Cousino, Brad [LB], Miami (Ohio)	1987
Craft, Russ [B], Alabama	1954
Cregar, William [G], Holy Cross	1947-48
Crennel, Carl [LB], West Virginia	1970
Critchfield, Larry [G], Grove City	1933
Croft, Winfield [G], Utah	1936
Cromartie-Smith, Damon [S], UTEP	2011-12
Cropper, Marshall [E], Maryland	1967-69
Cunningham, Bennie [TE], Clemson	1976-85
Currivan, Don [E], Boston College	19440
Curry, Roy [B], Jackson State	1963
* ***	9, 2000-04
Cuthbert, Randy [RB], Duke	1993-94
4	3.

-	
D	
Dafney, Bernard, [OL], Tennessee	1996
Daigle, Anthony [RB], Fresno State	1994
Dailey, Ted [E], Pitt	1933
Daniel, Willie [B], Mississippi State	1961-66
Davenport, Najeh [RB], Miami(Fla.)	2006-08
Davenport, Charles [WR], N. C. State	1992-94
Davidson, Bill [B], Temple	1937-39
Davidson, Kenny [DE], Louisiana State	1990-93
Davis, Art [B], Mississippi State	1956
Davis, Bruce (LB), UCLA	2008
Davis, Carey (FB), Illinois	2007-09
Davis, Charlie [DT], TCU	1974
Davis, Dave [WR], Tennessee State	1973
Davis, Henry [LB], Grambling	1970-73
Davis, Lorenzo [WR], Youngstown State	1990
Davis, Paul [QB], Otterbein	1947-48
Davis, Robert [E], Penn State	1946-50
Davis, Russell [RB], Michigan	1980-83
Davis, Sam [G], Allen	1967-79
Davis, Steve [RB], Delaware State	1972-74
Dawkins, Tommy [DE], Appalachian State	1987
Davis, Travis [S], Notre Dame	1999
Dawson, Dermontti [C], Kentucky	1988-00
Dawson, Len [QB], Purdue	1957-59
DeCarbo, Nick [G], Duquesne	1933
DeCarlo, Art [B], Georgia	1953
DeCastro, David (G), Stanford	2012-15
Dekker, Jon (TE), Princeton	2007-08
Deloplaine, Jack [RB], Salem (W.Va.)	1976-79
Demko, George [T], Appalachian State	1961
Dempsey, John [T], Bucknell	1934
DePascal, Carmine [E], Wichita	1945
DePaul, Henry [G], Duquesne	1945
Derby, Dean [B], Washington	1957-61
Dess, Darrell [G], North Carolina State	1958
Dial, Buddy [E], Rice	1959-63
Dickey, Charlie [G], Arizona	1987
Dicus, Chuck [WR], Arkansas	1973
Didio, Mark [WR], Connecticut	1992
Dirden, Johnnie [WR], Sam Houston State	1981
Dixon, Dennis (QB), Oregon	2008-11
Dockery, John [DB], Harvard	1972-73
Dodrill, Dale [G], Colorado A & M	1951-59
Dodson, Les [B], Mississippi	1941
Doehring, John [B]	1935
Doering, Chris [WR], Florida	2003-04
Dolly, Dick [E], West Virginia	1941-45
Doloway, Cliff [E], Carnegie Tech	1935
Donelli, Allan [B], Duquesne	1941-42
Donnalley, Rick [C-G], North Carolina	1982-83
Dornbrook, Thom [G-C], Kentucky	1979
Douds, Forrest [T], Washington & Jefferson	1933-35
Dougherty, Bob [LB], Kentucky	1958
Douglas, Bob [B], Kansas State	1938


Doyle, Ted [T], Nebraska	1938-42, 43•, 440
Drulis, AI [B], Temple	1947
Druschel, Rick [G-OT], North Ca	arolina State 1974
Dudley, Bill [B], Virginia	1942, 45-46
Duffy, Roger [C-G], Penn State	1998-01
Dugan, Len [C], Wichita	1939
Duggan, Gil [T], Oklahoma	19440
Duhart, Paul [B], Florida	1945
Dunaway, Craig [TE], Michigan	1973
Dungy, Tony [DB], Minnesota	1977-78
Dunn, David [WR], Fresno Stat	e 1998
Dunn, Gary [DT-NT], Miami (Fla	a.) 1977-87
Dupree, Bud [LB], Kentucky	2015
Dutton, Bill [B], Pitt	1946
Dwyer, Jonathan (RB), Georgia	Tech 2010-13

E	
Eason, Nick (DE), Clemson	2007-10
Eaton, Vic [QB], Missouri	1955
Echols, Terry [LB], Marshall	1984
Edge, Shayne [P], Florida	1996
Edwards, Dave [S], Illinois	1985-87
Edwards, Troy [WR], Louisiana Tech	1999-01
Edwards, Glen [DB], Florida A & M	1971-77
Elder, Donnie [CB], Memphis State	1986
Elliott, Jim [K], Presbyterian	1967
Ellstrom, Marv [B], Oklahoma	1935
Elter, Leo [B], Duq. and Villa. 1953-	54, 58-59
Embernate, Nik [G], San Diego State	2013
Emmons, Carlos [LB], Arkansas State	1996-99
Engebretsen, Paul [G], Northwestern	1933
Engles, Rick [P], Tulsa	1987
Erenberg, Rich [RB], Colgate	1984-86
Ernster, Paul (P), Northern Arizona	2008
Essex, Trai [T], Northwestern	2005-11
Euhus, Tim [TE], Oregon State	2006
Evans, Donald [DE], Kentucky	1990-93
Evans, Jon [E], Oklahoma A & M	1958
Evans, Ray [QB], Kansas	1948
Everett, Thomas [FS], Baylor	1987-91

Faneca, Alan [G], Louisiana State	1998-07
Fangupo, Hebron [DT], Brigham Young	2012-13
Farquhar, John [TE], Duke	1996
Farrar, Venice [B], North Carolina State	1938-39
Farrior, James [LB], Virginia	2002-11
Farrell, Ed [B], Muhlenberg	1938
Farris, Kris [T], UCLA	1999
Farroh, Shipley [GB], Iowa	1938
Faumui, Taase [DL], Hawaii	1994-95
Fedell, Steve (LB), Pittsburgh	1981-82
Feher, Nick [G], Georgia	1955
Feniello, Garry [G], Wake Forest	1947
Ferguson, Bob [B], Ohio State	1962-63
Ferry, Lou [T], Villanova	1952-55

Doyle, Dick [B], Ohio State

1955



LOSI LICENSES POS	
Fiala, John [LB], Washington	1998-02
Fife, Ralph [C], Pitt	1946
Figures, Deon [CB], Colorado	1993-96
Fike, Dan [OL], Florida	1993
Filchock, Frank [QB], Indiana	1938
Finks, Jim [QB], Tulsa	1949-55
Finn, Mike [OT], ArkPine Bluff	1993
Fisher, Doug [LB], San Diego State	1969-70
Fisher, Everett [B], Santa Clara	1940
Fisher, Ray [T], Eastern Illinois	1959
Fiske, Max [B], DePaul	1936-39
Flanagan, Dick [G], Ohio State	1953-55
Flowers, Erik [DE], Louisiana State	2003
Flowers, Lee [DB], Georgia Tech	1995-02
Foggie, Fred [CB], Minnesota	1994
Folkins, Lee [E], Washington	1965
Foltz, Vernon [C], St. Vincent	1945
Foote, Larry [LB], Michigan 2002	-08, 2010-13
Ford, Darryl [LB], New Mexico State	1992
Ford, Henry [B], Pitt	1956
Ford, Moses [WR], Fayetteville State	1987
Fordham, Todd [T], Florida State	2003
Fort, L.J. [LB], Northern Iowa	2015
Foruria, John [B], Idaho	1967-68
Foster, Barry [RB], Arkansas	1990-94
Foster, Ramon (G), Tennessee	2009-15
Fournet, Sid [G], LSU	1957
Fox, Keyaron, (LB), Georgia Tech	2008-10
Francis, Sam [B], Nebraska	1939
Frank, Joe [T], Georgetown	1943
Frazier, Andre [LB], Cincinnati	2005, 07-09
Freeman, Lorenzo [NT/DT], Pitt	1987-90

French, Ernest [S], Alabama A&M	1972
Frketich, Len [T], Penn State	1945
Fuamatu-Ma'afala, Chris [RB], Utah	1998-02
Fugler, Dick [T], Tulane	1952
Fuller, Randy, [DB], Tennessee State	1995-97
Fullerton, Ed [B], Maryland	1953
Fuqua, John [B], Morgan State	1970-76
Furness, Steve [DT], Rhode Island	1972-80

Gage, Bob [B], Clemson 1949-50 Gagner, Larry [G], Florida 1966-69 Galloway, Joey (WR), Ohio State 2009 Gammon, Kendall [OL], Pittsburg State 1992-95 Gandy, Wayne [T], Auburn 1993-02 Gaona, Bob [T], Wake Forest 1953-56 Garnas, Wilford [B], Minnesota 1946-48 Gardocki, Chris [P], Clemson 2004-06 Garrett, Reggie [WR], Eastern Michigan 1974-75 Garrity, Gregg [WR], Penn State 1983 Garyin, Terence [LB], West Virginia 2013-15 Gary, Keith [DE], Oklahoma 1983-88 Gasparella, Joe [DB], Notre Dame 1948, 50-51 Gauer, Charles [E], Colgate 1943-51 Gauer, Charles [E], Colgate 2007-11, 2013-15 Geason, Cory [TE], Tulane 2000-11 Goer, Gorge, Matt [K], Chapman 1998-3 Gerit, De [B], Georgia 1945-51 Gilbson, Oliver [DT], Notre Dame 1995-98 Gibson, Dilver [DT], Notre Dame 1995-93 Gilbert, Marcus [OT], Florida 2011-15 Gildea, John [OB], St. Bonaventure 1995-37 Gildea,	G	
Gagner, Larry [G], Florida 1966-69 Galloway, Joey (WR), Ohio State 2009 Gammon, Kendall [OL], Pittsburg State 1992-95 Gandy, Wayne [T], Auburn 1993-02 Ganna, Bob [T], Wake Forest 1953-56 Gardasa, Wilford [B], Minnesota 1946-48 Gardocki, Chris [P], Clemson 2004-06 Garrett, Reggie [WR], Eastern Michigan 1974-75 Garrity, Gregg (WR], Penn State 1983 Garvin, Terence [LB], West Virginia 2013-15 Gary, Keith [DE], Oklahoma 1983-88 Gasparella, Joe [OB], Notre Dame 1943-95 Gauer, Charles [E], Colgate 1943-95 Gauy, William (CB), Louisville 2007-11, 2013-15 Geason, Cory [TE], Tulane 2000, 01 Geathers, Clifton [DE], Carolina 2014-15 Gentry, Byron [G], Southern Cal. 1937-39 Gerela, Roy [PK], New Mexico State 1971-78 Gerij, Dee [B], Georgia 1947-95 Gibson, Thaddeus [LB], Ohio State 2010 Gildea, John [OB], St. Bonaventure 1935-37 Gildea, John [OB], St. Bonaventure 1935-37	Gage, Bob [B], Clemson	1949-50
Galloway, Joey (WR), Ohio State 2009 Gammon, Kendall [OL], Pittsburg State 1992-95 Gandy, Wayne [T], Auburn 1999-02 Gaona, Bob [T], Wake Forest 1953-56 Garnaas, Wilford [B], Minnesota 1946-48 Gardocki, Chris [P], Clemson 2004-06 Garrett, Reggie [WR], Eastern Michigan 1974-75 Garrity, Gregg [WR], Penn State 1983 Garyin, Terence [LB], West Virginia 2013-15 Gary, Keith [DE], Oklahoma 1948, 50-51 Gauer, Charles [E], Colgate 1948, 50-51 Gau, William (EB), Louisville 2007-11, 2013-15 Geason, Cory [TE], Tulane 2000, 01 Geathers, Clifton [DE], Carolina 2014-15 Genge, Matt [K], Chapman 1998-3 Gerega, Roy [FK], New Mexico State 1971-78 Gerij, Joe [B], Georgia 1994-51 Gilbert, Marcus [OT], Florida 2011-15 Gildea, John [OB], St. Bonaventure 1995-32 Gildea, John [OB], St. Bonaventure 1994-03 Gillespie, Scoop [RB], Williams Jewell 1972-1975 Gildea, David [WR], Wisconsin 1997-21975 <td>•</td> <td></td>	•	
Gammon, Kendall [OL], Pittsburg State 1992-95 Gandy, Wayne [T], Auburn 1999-02 Gaona, Bob [T], Wake Forest 1953-56 Garnass, Wilford [B], Minnesota 1946-48 Gardocki, Chris [P], Clemson 2004-06 Garritt, Reggie [WR], Eastern Michigan 1974-75 Garritt, Gregg [WR], Penn State 1983 Garyin, Terence [LB], West Virginia 2013-15 Gary, Keith [DE], Oklahoma 1983-88 Gasparella, Joe [OB], Notre Dame 1948, 50-51 Gaug, Charles [E], Colgate 1943-8 Gasy, William (CB], Louisville 2007-11, 2013-15 Geason, Cory [TE], Tulane 2000, 01 Geathers, Clifton [DE], Carolina 2014-15 Gentry, Byron [G], Southern Cal. 1937-39 Gerela, Roy [PK], New Mexico State 1971-78 Geril, Joe [B], Georgia 1949-51 Gilbeon, Thaddeus [LB], Ohio State 2010 Gildea, John [OB], St. Bonaventure 1935-37 Gildea, John [OB], St. Bonaventure 1935-37 Gilden, Scoop [RB], William Jewell 1944 Gilden, David [WR], Wisconsin 2012		2009
Gandy, Wayne [T], Auburn 1999-02 Gaona, Bob [T], Wake Forest 1953-56 Garmaas, Wilford [B], Minnesota 1946-48 Gardocki, Chris [P], Clemson 2004-06 Garrett, Reggie [WR], Eastern Michigan 1974-75 Garrity, Gregg [WR], Penn State 1983 Gary, Keith [DE], Oklahoma 1983-88 Gasparella, Joe [OB], Notre Dame 1948, 50-51 Gauer, Charles [E], Colgate 1948, 50-51 Gauer, Charles [E], Louisville 2007-11, 2013-15 Geason, Cory [TE], Tulane 2000, 01 Geathers, Clifton [DE], Carolina 2014-15 Gentry, Byron [G], Southern Cal. 1937-39 George, Matt [K], Chapma 1998-39 Gerela, Rog [FK], New Mexico State 1971-78 Geril, Joe [B], Georgia 1949-51 Gibson, Dilver [DT], Notre Dame 1995-98 Gibson, Thaddeus [LB], Ohio State 2010 Gildea, John [OB], St. Bonaventure 1935-37 Gildea, John [OB], St. Bonaventure 1935-37 Gillespie, Scoop [RB], William Jewell 1984 Gillespie, Scoop [RB], William Jewell 1984-03		1992-95
Gaona, Bob [T], Wake Forest 1953-56 Garmaas, Wilford [B], Minnesota 1946-48 Gardocki, Chris [P], Clemson 2004-06 Garrett, Reggie [WR], Eastern Michigan 1974-75 Garritt, Gregg [WR], Penn State 1983 Gary, Keith [DE], Oklahoma 1948, 50-51 Gauer, Charles [E], Colgate 1948, 50-51 Gauer, Charles [E], Colgate 1943. Gay, William (CB), Louisville 2007-11, 2013-15 Geason, Cory [TE], Tulane 2000,01 Geathers, Clifton [DE], Carolina 2014-15 George, Matt [K], Chapman 1993-39 George, Matt [K], Chapman 1994-51 Giben, Joei [B], Georgia 1949-51 Gibson, Dliver [DT], Notre Dame 1995-98 Gibson, Thaddeus [LB], Ohio State 2010 Gildea, John [OB], St. Bonaventure 1935-37 Gildea, John [OB], St. Bonaventure 1935-37 Gildea, John [OB], St. Bonaventure 1994-03 Gillespie, Scoop [RB], William Jewell 1972-1975 Gilreath, David [WR], Wisconsin 1927-1975 Gilreath, David [WR], Wisconsin 1927-21975		
Garmaas, Wilford [B], Minnesota 1946-48 Gardocki, Chris [P], Clemson 2004-06 Garrett, Reggie [WR], Eastern Michigan 1974-75 Garritt, Gregg [WR], Penn State 1983 Garvin, Terence [LB], West Virginia 2013-15 Gary, Keith [DE], Oklahoma 1988-88 Gasparella, Joe [OB], Notre Dame 1948, 50-51 Gauer, Charles [E], Colgate 1943-8 Gay, William (CB), Louisville 2007-11, 2013-15 Geason, Cory [TE], Tulane 2000,01 Geathers, Clifton [DE], Carolina 2014-15 Gentry, Byron [G], Southern Cal. 1937-39 George, Matt [K], Chapman 1997-178 Gerela, Roy [PK], New Mexico State 1971-78 Geril, Joe [B], Georgia 1949-51 Gilbon, Oliver [DT], Notre Dame 1995-98 Gibson, Thaddeus [LB], Ohio State 2010 Gilder, John [OB], St. Bonaventure 1935-37 Gildon, Jason [LB], Oklahoma State 1994-03 Gillespie, Scoop [RB], William Jewell 1942-49 Gillespie, Scoop [RB], William Jewell 1947-49 Gillass, Glenn [B], Tennessee 1962-63		1953-56
Gardocki, Chris [P], Clemson 2004-06 Garrett, Reggie [WR], Eastern Michigan 1974-75 Garrity, Gregg [WR], Penn State 1983 Garvin, Terence [LB], West Virginia 2013-15 Gary, Keith [DE], Oklahoma 1948, 50-51 Gasparella, Joe [OB], Notre Dame 1948, 50-51 Gauer, Charles [E], Colgate 1943 Gauy, William (CB), Louisville 2007-11, 2013-15 Geason, Cory [TE], Tulane 2000,01 Geathers, Clifton [DE], Carolina 2014-15 Gentry, Byron [G], Southern Cal. 1937-39 George, Matt [K], Chapman 1998-98 Gerla, Roy [PK], New Mexico State 1971-78 Geri, Joe [B], Georgia 1949-51 Gibson, Thaddeus [LB], Ohio State 2010 Gildea, John [OB], St. Bonaventure 1935-37 Gildea, John [OB], St. Bonaventure 1935-37 Gildea, John [OB], St. Bonaventure 1972-1975 Gildea, John [OB], St. Bonaventure		
Garrett, Reggie [WR], Eastern Michigam 1974-75 Garrity, Gregg [WR], Penn State 1983 Garvin, Terence [LB], West Virginia 2013-15 Gary, Keith [DE], Oklahoma 1983-88 Gasparella, Joe [DB], Notre Dame 1948-50-18 Gauer, Charles [E], Colgate 1943-6 Gauy, William (CB), Louisville 2007-11, 2013-15 Geason, Cory [TE], Tulane 2000, 01 Geathers, Clifton [DE], Carolina 2014-15 George, Matt [K], Chapman 1998-39 Gerela, Roy [PK], New Mexico State 1971-78 Gribson, Oliver [DT], Notre Dame 1995-98 Gibson, Thaddeus [LB], Ghio State 2010 Gildea, John [OB], St. Bonaventure 1935-37 Gildea, John [OB], St. Bonaventure 1995-98 Gillean, Joaci [WR], Misconsin 1994-03 Gillean, Joe [OB], Tennessee State 1972-1975 Gillamp, Joe [OB], Tennessee State 1972-1975 Gilarath, Earl [B], Wisconsin 1957 Glass, Glenn [B], Tennessee 1962-63 Glass, Park [C], Westminster 1947-49 Glazs, Park [C], Westminster 1946 <td></td> <td></td>		
Garrity, Gregg [WR], Penn State 1983 Garvin, Terence [LB], West Virginia 2013-15 Gary, Keith [DE], Oklahoma 1983-88 Gasparella, Joe [DB], Notre Dame 1948, 50-51 Gauer, Charles [E], Colgate 1943-000,01 Gauy, William (CB), Louisville 2007-11, 2013-15 Geason, Cory [TE], Tulane 2000,01 Geathers, Clifton [DE], Carolina 2014-15 Gentry, Byron [G], Southern Cal. 1937-39 George, Matt [K], Chapman 1998 Gerela, Roy [PK], New Mexico State 1971-78 Geri, Joe [B], Georgia 1949-51 Gibson, Dliver [DT], Notre Dame 1995-98 Gibson, Dliver [DT], Notre Dame 1995-98 Gildea, John [DB], St. Bonaventure 1935-35 Gildea, John [DB], St. Bonaventure 1935-35 Gildea, John [DB], St. Bonaventure 1984-03 Gillespie, Scoop [RB], William Jewell 1984 Gillespie, Scoop [RB], William Jewell 1984 Gilrard, Earl [B], Wisconsin 1957 Girard, Earl [B], Wisconsin 1957 Glass, Glenn [B], Tennessee State 1962-63		
Garvin, Terence [LB], West Virginia 2013-15 Gary, Keith [DE], Oklahoma 1983-88 Gasparella, Joe [OB], Notre Dame 1948, 50-51 Gauer, Charles [E], Colgate 1943. Gay, William (CB], Louisville 2007-11, 2013-15 Geason, Cory [TE], Tulane 2000-01 Geathers, Clifton [DE], Carolina 2014-15 Gentry, Byron [G], Southern Cal. 1937-39 George, Matt [K], Chapman 1998 Gerela, Roy [PK], New Mexico State 1971-78 Geri, Joe [B], Georgia 1949-51 Gibson, Dilver [DT], Notre Dame 1995-98 Gibson, Thaddeus [LB], Ghio State 2011-15 Gildea, John [QB], St. Bonaventure 1935-32 Gildea, John [QB], St. Bonaventure 1994-03 Gillespie, Scoop [RB], William Jewell 1984-03 Gillespie, Scoop [RB], William Jewell 1984-03 Gillespie, Scoop [RB], William Jewell 1994-03 Gillespie, Scoop [RB], William Jewell 1994-03 Gillass, Park [C], Westminster 1952-63 Glass, Glenn [B], Tennessee 1962-63 Glass, Park [C], Westminster 1945-69 <td></td> <td></td>		
Gary, Keith [DE], Oklahoma 1983-88 Gasparella, Joe [DB], Notre Dame 1948, 50-51 Gaug, Charles [E], Colgate 1943 • Gay, William (CB], Louisville 2007-11, 2013-15 Geason, Cory [TE], Tulane 2000-01 Geathers, Clifton [DE], Carolina 2014-15 Gentry, Byron [G], Southern Cal. 1932-39 George, Matt [K], Chapman 1998 Gerela, Roy [PK], New Mexico State 1971-78 Geri, Joe [B], Georgia 1949-51 Gibson, Oliver [DT], Notre Dame 1995-98 Gibson, Thaddeus [LB], Ohio State 2010 Gildea, John [OB], St. Bonaventure 1995-39 Gildea, John [OB], St. Bonaventure 1994-03 Gilden, John [OB], St. Bonaventure 1994-03 Gillespie, Scoop [RB], William Jewell 1994-03 Gillespie, Scoop [RB], Wisconsin 2012 Girard, Earl [B], Wisconsin 1952 Glars, Glenn [B], Tennessee 1962-63 Glass, Glenn [B], Tennessee 1962-63 Glass, Park [C], Westminster 1942 Gliatz, Fred [E], Pitt 1956-59 Goff, Clark		2013-15
Gasparella, Joe [DB], Notre Dame 1948, 50-51 Gauer, Charles [E], Colgate 1943 ● Gay, William (CB), Louisville 2007-11, 2013-15 Geason, Cory [TE], Tulane 2000, 01 Geathers, Clifton [DE], Carolina 2014-15 Gentry, Byron [G], Southern Cal. 1937-39 George, Matt [K], Chapman 1998 Gerela, Rog [FK], New Mexico State 1971-78 Geri, Joe [B], Georgia 1949-51 Gibson, Oliver [DT], Notre Dame 1995-98 Gibson, Thaddeus [LB], Ohio State 2010 Gildea, John [OB], Fibrida 2011-15 Gildon, Jason [LB], Oklahoma State 1994-03 Gillespie, Scoop [RB], William Jewell 1984 Gillism, Joe [DB], Tennessee State 1972-1975 Gilreath, David [WR], Wisconsin 2012 Girard, Earl [B], Wisconsin 1957 Glass, Glenn [B], Tennessee 1962-63 Glass, Park [C], Westminster 1947-49 Glick, Gary [B], Colorado A & M 1956-59 Goff, Clark [T], Florida 1940 Golden, Robert [S], Arizona 2012-15 Goldsmith, Bi		
Gauer, Charles [E], Colgate 1943● Gay, William (CB), Louisville 2007-11, 2013-15 Geason, Cory [TE], Tulane 2000, 01 Geathers, Ciriton (DEJ, Carolina 2014-15 Gentry, Byron [G], Southern Cal. 1937-39 George, Matt [K], Chapman 1998 Gerela, Roy [PK], New Mexico State 1971-78 Geri, Joe [B], Georgia 1949-51 Gibson, Oliver [DT], Notre Dame 1995-98 Gibson, Thaddeus [LB], Ohio State 2010 Gildea, John [OB], St. Bonaventure 1935-37 Gildon, Jason [LB], Oklahoma State 1994-03 Gillespie, Scoop [RB], William Jewell 1984-03 Gillespie, Scoop [RB], William Jewell 1972-1975 Gilreath, David [WR], Wisconsin 2012 Girard, Earl [B], Wisconsin 1957 Glass, Glenn [B], Tennessee 1962-63 Glass, Park [C], Westminster 1947-49 Glaz, Fred [E], Pitt 1956-59 Goff, Clark [T], Florida 1940 Golden, Robert [S], Arizona 2012-15 Goldsmith, Bill [C], Emporia Tchrs 1942 Golson, Senquez	*	
Gay, William (CB), Louisville 2007-11, 2013-15 Geason, Cory [TE], Tulane 2000,01 Geathers, Clifton (DE), Carolina 2014-15 Gentry, Byron [G], Southern Cal. 1937-39 George, Matt [K], Chapman 1997-78 Gerela, Roy [PK], New Mexico State 1971-78 Geri, Joe [B], Georgia 1995-98 Gibson, Oliver [DT], Notre Dame 1995-98 Gibson, Thaddeus [LB], Ohio State 2010 Gilder, Marcus [0T], Florida 2011-15 Gildea, John [0B], St. Bonaventure 1995-38 Gildon, Jason [LB], Oklahoma State 1994-03 Gillespie, Scoop [RB], William Jewell 1948-03 Gillespie, Scoop [RB], William Jewell 1942-03 Gillespie, Scoop [RB], William Jewell 1947-49 Gilrad, Lari [B], Wisconsin 2012 Girard, Earl [B], Wisconsin 1957 Glass, Glenn [B], Tennessee 1962-63 Glass, Park [C], Westminster 1947 Glaz, Fred [E], Pitt 1956-59 Goff, Clark [T], Florida 1940 Golden, Robert [S], Arizona 2012-15 Goldsmith, Bill		
Geason, Cory [TE], Tulane 2000, 01 Geathers, Clifton [DE], Carolina 2014-15 Gentry, Byron [G], Southern Cal. 1937-39 George, Matt [K], Chapman 1998 Gerla, Roy [PK], New Mexico State 1971-78 Geri, Joe [B], Georgia 1949-51 Gibson, Oliver [DT], Notre Dame 1995-98 Gibson, Thaddeus [LB], Ohio State 2010 Gilbert, Marcus [OT], Florida 2011-15 Gildea, John [OB], St. Bonaventure 1935-37 Gildon, Jason [LB], Oklahoma State 1994-03 Gillespie, Scoop [RB], William Jewell 1942-1975 Gillean, Joe [OB], Tennessee State 1922-1975 Gilreath, David [WR], Wisconsin 2012 Girard, Earl [B], Wisconsin 1957 Glass, Glenn [B], Tennessee 1962-63 Glass, Park [C], Westminster 1947 Glatz, Fred [E], Pitt 1956-59 Glick, Gary [B], Colorado A & M 1956-59 Golf, Clark [T], Florida 1940 Golden, Robert [S], Arizona 2012-15 Goldsmith, Bill [C], Emporia Tchrs 1942 Golson, Senquez [CB], Ol	_	
Geathers, Clifton [DE], Carolina 2014-15 Gentry, Byron [G], Southern Cal. 1937-39 George, Matt [K], Chapman 1998 Gerla, Roy [PK], New Mexico State 1974-78 Geri, Joe [B], Georgia 1949-51 Gibson, Oliver [DT], Notre Dame 1995-98 Gibson, Dilver [DT], Notre Dame 2010-6 Gilbert, Marcus [OT], Florida 2011-15 Gildea, John [OB], St. Bonaventure 1935-37 Gildon, Jason [LB], Oklahoma State 1994-03 Gillespie, Scoop [RB], William Jewell 1984 Gilliam, Joe [OB], Tennessee State 1972-1975 Gilrard, Earl [B], Wisconsin 2012 Girard, Earl [B], Wisconsin 1957 Glass, Glenn [B], Tennessee 1962-63 Glass, Park [C], Westminster 1947 Glass, Park [C], Westminster 1947 Glick, Gary [B], Colorado A & M 1956-59 Goff, Clark [T], Florida 1940 Golden, Robert [S], Arizona 2012-15 Goldsmith, Bill [C], Emporia Tchrs 1947 Golsmith, Bill [C], Emporia Tchrs 1947 Golsmith, Bill [C], Empo		
Gentry, Byron [G], Southern Cal. 1937-39 George, Matt [K], Chapman 1998 Gerela, Roy [PK], New Mexico State 1971-78 Geri, Joe [B], Georgia 1949-51 Gibson, Oliver [DT], Notre Dame 1995-98 Gibson, Thaddeus [LB], Ohio State 2010 Gilbert, Marcus [0T], Florida 2011-15 Gildea, John [0B], St. Bonaventure 1935-37 Gildea, Joan [LB], Oklahoma State 1994-03 Gillespie, Scoop [RB], William Jewell 1984 Gilliam, Joe [0B], Tennessee State 1972-1975 Gilreath, David [WR], Wisconsin 2012 Girard, Earl [B], Wisconsin 1957-249 Glass, Gelenn [B], LSU 1947-49 Glass, Gelenn [B], Tennessee 1962-63 Glass, Park [C], Westminster 1942-63 Glick, Gary [B], Colorado A & M 1956-59 Goff, Clark [T], Florida 1940 Golden, Robert [S], Arizona 2012-15 Goldsmith, Bill [C], Emporia Tchrs 1947 Golson, Senquez [CB], Ole Miss 2015 Gondan, John [DE/DT], Oklahoma 1981-98 Goodson, John [P], Te		
George, Matt [K], Chapman 1998 Gerela, Roy [PK], New Mexico State 1971-78 Geri, Joe [B], Georgia 1949-51 Gibson, Oliver [DT], Notre Dame 1995-98 Gibson, Thaddeus [LB], Ohio State 2011-15 Gildea, John [OB], St. Bonaventure 1935-32 Gildea, John [OB], St. Bonaventure 1994-03 Gillespie, Scoop [RB], William Jewell 1984 Gilliam, Joe [OB], Tennessee State 1972-1975 Gilreath, David [WR], Wisconsin 2012 Girard, Earl [B], Wisconsin 1957 Glamp, Joe [B], LSU 1947-49 Glass, Glenn [B], Tennessee 1962-63 Glass, Park [C], Westminster 1942 Glatz, Fred [E], Pitt 1956-59 Giff, Clark [T], Florida 1940 Golden, Robert [S], Arizona 2012-15 Goldsmith, Bill [C], Emporia Tchrs 1942 Golson, Senquez [CB], Die Miss 2015 Gonda, George [B], Duquesne 1942 Goodman, John [DE/DT], Oklahoma 1981-85 Goodson, John [P], Texas 1992 Gorinski, Walt [B], LSU 1946		
Gerela, Roy [PK], New Mexico State 1971-78 Geri, Joe [B], Georgia 1949-51 Gibson, Oliver [DT], Notre Dame 1995-98 Gibson, Thaddeus [LB], Ohio State 2010 Gilbert, Marcus [OT], Florida 2011-15 Gildea, John [OB], St. Bonaventure 1993-03 Gildon, Jason [LB], Oklahoma State 1994-03 Gillespie, Scoop [RB], William Jewell 1984 Gilliam, Joe [OB], Tennessee State 1972-1975 Gilreath, David [WR], Wisconsin 2012 Girard, Earl [B], Wisconsin 1957 Glass, Glenn [B], Tennessee 1962-63 Glass, Park [C], Westminster 1942-63 Glatz, Fred [E], Pitt 1956-59 Goff, Clark [T], Florida 1940 Golden, Robert [S], Arizona 2012-15 Goldsmith, Bill [C], Emporia Tchrs 1942 Golson, Senquez [CB], Ole Miss 2015 Gonda, George [B], Duquesne 1942 Goodman, John [DE/DT], Oklahoma 1981-85 Goodson, John [P], Texas 1982 Gorinski, Walt [B], LSU 1946 Gothard, Preston [TE], Alabama <		
Geri, Joe [B], Georgia 1949-51 Gibson, Oliver [DT], Notre Dame 1995-98 Gibson, Thaddeus [LB], Ohio State 2010 Gilbert, Marcus [OT], Florida 2011-15 Gildea, John [OB], St. Bonaventure 1935-37 Gildon, Jason [LB], Oklahoma State 1994-03 Gillespie, Scop [RB], William Jewell 1984 Gilliam, Joe [OB], Tennessee State 1972-1975 Gilreath, David [WR], Wisconsin 2012 Girard, Earl [B], Wisconsin 1957 Glamp, Joe [B], LSU 1947-49 Glass, Glenn [B], Tennessee 1962-63 Glass, Park [C], Westminster 1942 Glatz, Fred [E], Pitt 1956-59 Giff, Clark [T], Florida 1940 Golden, Robert [S], Arizona 2012-15 Goldsmith, Bill [C], Emporia Tchrs 1947 Golson, Senquez [CB], Ole Miss 2015 Gonzalez, Pete [0B], Pitt 1998-99 Goodman, John [DE/DT], Oklahoma 1981-85 Goodson, John [P], Texas 1982 Gorinski, Walt [B], LSU 1946 Gothard, Preston [TE], Alabama 1985-88		
Gibson, Oliver [DT], Notre Dame 1995-98 Gibson, Thaddeus [LB], Ohio State 2010 Gildea, John [OB], St. Bonaventure 1935-37 Gildon, Jason [LB], Oklahoma State 1994-03 Gildespie, Scoop [RB], William Jewell 1984-03 Gillespie, Scoop [RB], William Jewell 1922-1975 Gillram, Joe [OB], Tennessee State 1972-1975 Gilreath, David [WR], Wisconsin 2012 Girard, Earl [B], Wisconsin 1957 Glass, Glenn [B], Tennessee 1962-63 Glass, Park [C], Westminster 1947 Glatz, Fred [E], Pitt 1956-59 Goff, Clark [T], Florida 1940 Golden, Robert [S], Arizona 2012-15 Goldsmith, Bill [C], Emporia Tchrs 1947 Golson, Senquez [CB], Ole Miss 2015 Gonda, George [B], Duquesne 1942 Gonzalez, Pete [OB], Pitt 1998-99 Goodson, John [P], Texas 1982 Gorinski, Walt [B], LSU 1946 Gothard, Preston [TE], Alabama 1985-88 Gowdy, Cornell [CB], Morgan State 1987-88	*	
Gibson, Thaddeus [LB], Ohio State 2010 Gilbert, Marcus [0T], Florida 2011-15 Gildea, John [0B], St. Bonaventure 1935-37 Gildon, Jason [LB], Oklahoma State 1994-03 Gillespie, Scoop [RB], William Jewell 1972-1975 Gillespie, Scoop [RB], William Jewell 1972-1975 Gilreath, David [WR], Wisconsin 2012 Girrard, Earl [B], Wisconsin 1957 Glamp, Joe [B], LSU 1947-49 Glass, Glenn [B], Tennessee 1962-63 Glass, Park [C], Westminster 1947 Glick, Gary [B], Colorado A & M 1956-59 Goff, Clark [T], Florida 1940 Golden, Robert [S], Arizona 2012-15 Goldsmith, Bill [C], Emporia Tchrs 1947 Golson, Senquez [CB], Ole Miss 2015 Gonda, George [B], Duquesne 1942 Gonzalez, Pete [DB], Pitt 1998-99 Goodson, John [P], Texas 1982 Gorinski, Walt [B], LSU 1946 Gothard, Preston [TE], Alabama 1908-98 Gowdy, Cornell [CB], Morgan State 1982-88		
Gilbert, Marcus [0T], Florida 2011-15 Gildea, John [0B], St. Bonaventure 1935-37 Gildon, Jason [LB], Oklahoma State 1994-03 Gillespie, Scoop [RB], William Jewell 1984 Gilliam, Joe [QB], Tennessee State 1972-1975 Gilreath, David [WR], Wisconsin 2012 Girard, Earl [B], Wisconsin 1957 Glamp, Joe [B], LSU 1947-49 Glass, Glenn [B], Tennessee 1962-63 Glass, Park [C], Westminster 1947 Glatz, Fred [E], Pitt 1956 Glick, Gary [B], Colorado A & M 1956-59 Goff, Clark [T], Florida 1940 Golden, Robert [S], Arizona 2012-15 Goldsmith, Bill [C], Emporia Tchrs 1947 Golson, Senquez [CB], Ole Miss 2015 Gonda, George [B], Duquesne 1942 Gonzalez, Pete [OB], Pitt 1998-99 Goodman, John [DE/DT], Oklahoma 1981-85 Goodson, John [P], Texas 1982 Gorinski, Walt [B], LSU 1946 Gothard, Preston [TE], Alabama 1985-88 Gowdy, Cornell [CB], Morgan State 1987-88		
Gildea, John [0B], St. Bonaventure 1935-37 Gildon, Jason [LB], Oklahoma State 1994-03 Gillespie, Scoop [RB], William Jewell 1984 Gilliam, Joe [0B], Tennessee State 1972-1975 Gilreath, David [WR], Wisconsin 2012 Girard, Earl [B], Wisconsin 1957-49 Glarap, Joe [B], LSU 1947-49 Glass, Glenn [B], Tennessee 1962-63 Glass, Park [C], Westminster 1947 Glatz, Fred [E], Pitt 1956-59 Goff, Clark [T], Florida 1940 Golden, Robert [S], Arizona 2012-15 Goldsmith, Bill [C], Emporia Tchrs 1947 Goldsmith, Bill [C], Emporia Tchrs 1947 Gonda, George [B], Duquesne 1949 Gonzalez, Pete [0B], Pitt 1998-99 Goodson, John [P], Texas 1982 Gorinski, Walt [B], LSU 1946 Gothard, Preston [TE], Alabama 1987-88 Gowdy, Cornell [CB], Morgan State 1987-88		2011-15
Gildon, Jason [LB], Oklahoma State 1994-03 Gillespie, Scoop [RB], William Jewell 1984 Gilliam, Joe [OB], Tennessee State 1972-1975 Gilradt, David [WR], Wisconsin 2012 Girard, Earl [B], Wisconsin 1957 Glamp, Joe [B], LSU 1947-49 Glass, Glenn [B], Tennessee 1962-63 Glass, Park [C], Westminster 1947 Glatz, Fred [E], Pitt 1956-59 Goff, Clark [T], Florida 1940 Golden, Robert [S], Arizona 2012-15 Goldsmith, Bill [C], Emporia Tchrs 1947 Golson, Senquez [CB], Ole Miss 2015 Gonda, George [B], Duquesne 1942 Goodman, John [DE/DT], Oklahoma 1981-85 Goodson, John [P], Texas 1982 Gorinski, Walt [B], LSU 1946 Gothard, Preston [TE], Alabama 1985-88 Gowdy, Cornell [CB], Morgan State 1987-88		
Gillespie, Scoop [RB], William Jewell 1984 Gilliam, Joe [0B], Tennessee State 1972-1975 Gilreath, David [WR], Wisconsin 2012 Girard, Earl [B], Wisconsin 1957 Glamp, Joe [B], LSU 1947-49 Glass, Glenn [B], Tennessee 1962-63 Glass, Park [C], Westminster 1946 Glatz, Fred [E], Pitt 1956-59 Golf, Clark [T], Florida 1940 Golden, Robert [S], Arizona 2012-15 Goldsmith, Bill [C], Emporia Tchrs 1947 Golson, Senquez [CB], Ole Miss 2015 Gonda, George [B], Duquesne 1942 Gonzalez, Pete [0B], Pitt 1998-98 Goodson, John [P], Texas 1982 Gorinski, Walt [B], LSU 1946 Gothard, Preston [TE], Alabama 1985-88 Gowdy, Cornell [CB], Morgan State 1987-88		
Gilliam, Joe [OB], Tennessee State 1972-1975 Gilreath, David [WR], Wisconsin 2012 Girard, Earl [B], Wisconsin 1957 Glamp, Joe [B], LSU 1947-49 Glass, Glenn [B], Tennessee 1962-63 Glass, Park [C], Westminster 1946 Glatz, Fred [E], Pitt 1956-59 Golfc, Garg [B], Colorado A & M 1956-59 Goff, Clark [T], Florida 1940 Golden, Robert [S], Arizona 2012-15 Goldsmith, Bill [C], Emporia Tchrs 1942 Golson, Senquez [CB], Ole Miss 2015 Gonda, George [B], Duquesne 1942 Gonzalez, Pete [OB], Pitt 1998-99 Goodson, John [P], Texas 1982 Gorinski, Walt [B], LSU 1946 Gothard, Preston [TE], Alabama 1985-88 Gowdy, Cornell [CB], Morgan State 1987-88		
Gilreath, David [WR], Wisconsin 2012 Girard, Earl [B], Wisconsin 1957 Glamp, Joe [B], LSU 1947-49 Glass, Glenn [B], Tennessee 1962-63 Glass, Park [C], Westminster 1947 Glatz, Fred [E], Pitt 1956-59 Glick, Gary [B], Colorado A & M 1956-59 Goff, Clark [T], Florida 1940 Golden, Robert [S], Arizona 2012-15 Goldsmith, Bill [C], Emporia Tchrs 1947 Golson, Senquez [CB], Ole Miss 2015 Gonzalez, Pete [0B], Pitt 1998-99 Goodman, John [De/DT], Oklahoma 1981-85 Goodson, John [P], Texas 1982 Girinski, Walt [B], LSU 1946 Gothard, Preston [TE], Alabama 1985-88 Gowdy, Cornell [CB], Morgan State 1987-88	, ,,,,	
Girard, Earl [B], Wisconsin 1957 Glamp, Joe [B], LSU 1947-49 Glass, Glenn [B], Tennessee 1962-63 Glass, Park [C], Westminster 1947 Glatz, Fred [E], Pitt 1956-59 Glick, Gary [B], Colorado A & M 1956-59 Goff, Clark [T], Florida 1940 Golden, Robert [S], Arizona 2012-15 Goldsmith, Bill [C], Emporia Tchrs 1947 Golson, Senquez [CB], Ole Miss 2015 Gonda, George [B], Duquesne 1942 Goordman, John [DE/DT], Oklahoma 1981-85 Goodson, John [P], Texas 1982 Gorinski, Walt [B], LSU 1946 Gothard, Preston [TE], Alabama 1985-88 Gowdy, Cornell [CB], Morgan State 1987-88		
Glamp, Joe [B], LSU 1947-49 Glass, Glenn [B], Tennessee 1962-63 Glass, Park [C], Westminster 1947 Glatz, Fred [E], Pitt 1956 Glick, Gary [B], Colorado A & M 1956-59 Goff, Clark [T], Florida 1940 Golden, Robert [S], Arizona 2012-15 Goldsmith, Bill [C], Emporia Tchrs 1947 Golson, Senquez [CB], Ole Miss 2015 Gonda, George [B], Duquesne 1942 Gonzalez, Pete [0B], Pitt 1998-99 Goodman, John [DE/DT], Oklahoma 1981-85 Goodson, John [P], Texas 1982 Gorinski, Walt [B], LSU 1946 Gothard, Preston [TE], Alabama 1985-88 Gowdy, Cornell [CB], Morgan State 1987-88		1957
Glass, Glenn [B], Tennessee 1962-63 Glass, Park [C], Westminster 1947 Glatz, Fred [E], Pitt 1956 Glick, Gary [B], Colorado A & M 1956-59 Goff, Clark [T], Florida 1940 Golden, Robert [S], Arizona 2012-15 Goldsmith, Bill [C], Emporia Tchrs 1947 Golson, Senquez [CB], Ole Miss 2015 Gonda, George [B], Duquesne 1942 Gonzalez, Pete [OB], Pitt 1998-99 Goodman, John [DE/DT], Oklahoma 1981-85 Goodson, John [P], Texas 1982 Gorinski, Walt [B], LSU 1946 Gothard, Preston [TE], Alabama 1985-88 Gowdy, Cornell [CB], Morgan State 1987-88		
Glass, Park [C], Westminster 1947 Glatz, Fred [E], Pitt 1956 Glick, Gary [B], Colorado A & M 1956-59 Goff, Clark [T], Florida 2042-15 Golden, Robert [S], Arizona 2012-15 Goldsmith, Bill [C], Emporia Tchrs 1947 Golson, Senquez [CB], Ole Miss 2015 Gonda, George [B], Duquesne 1942 Gonzalez, Pete [OB], Pitt 1998-99 Goodman, John [DE/DT], Oklahoma 1981-85 Goodson, John [P], Texas 1982 Gorinski, Walt [B], LSU 1946 Gothard, Preston [TE], Alabama 1985-88 Gowdy, Cornell [CB], Morgan State 1987-88		
Glatz, Fred [E], Pitt 1956 Glick, Gary [B], Colorado A & M 1956-59 Goff, Clark [T], Florida 1940 Golden, Robert [S], Arizona 2012-15 Goldsmith, Bill [C], Emporia Tchrs 1947 Golson, Senquez [CB], Ole Miss 2015 Gonda, George [B], Duquesne 1942 Gonzalez, Pete [DB], Pitt 1998-99 Goodman, John [DE/DT], Oklahoma 1981-85 Goodson, John [P], Texas 1982 Gorinski, Walt [B], LSU 1946 Gothard, Preston [TE], Alabama 1985-88 Gowdy, Cornell [CB], Morgan State 1987-88		
Glick, Gary [B], Colorado A & M 1956-59 Goff, Clark [T], Florida 1940 Golden, Robert [S], Arizona 2012-15 Goldsmith, Bill [C], Emporia Tchrs 1947 Golson, Senquez [CB], Ole Miss 2015 Gonda, George [B], Duquesne 1942 Gonzalez, Pete [0B], Pitt 1998-99 Goodman, John [DE/0T], Oklahoma 1981-85 Goodson, John [P], Texas 1982 Gorinski, Walt [B], LSU 1946 Gothard, Preston [TE], Alabama 1985-88 Gowdy, Cornell [CB], Morgan State 1987-88		1956
Goff, Clark [T], Florida 1940 Golden, Robert [S], Arizona 2012-15 Goldsmith, Bill [C], Emporia Tchrs 1947 Golson, Senquez [CB], Ole Miss 2015 Gonda, George [B], Duquesne 1948-9 Gonzalez, Pete [DB], Pitt 1998-9 Goodman, John [DE/DT], Oklahoma 1981-85 Goodson, John [P], Texas 1982 Gorinski, Walt [B], LSU 1946 Gothard, Preston [TE], Alabama 1985-88 Gowdy, Cornell [CB], Morgan State 1987-88		
Golden, Robert [S], Arizona 2012-15 Goldsmith, Bill [C], Emporia Tchrs 1947 Golson, Senquez [CB], Ole Miss 2015 Gonda, George [B], Duquesne 1942 Gonzalez, Pete [0B], Pitt 1998-99 Goodman, John [DE/DT], Oklahoma 1981-95 Goodson, John [P], Texas 1982 Gorinski, Walt [B], LSU 1946 Gothard, Preston [TE], Alabama 1985-88 Gowdy, Cornell [CB], Morgan State 1987-88		
Goldsmith, Bill [C], Emporia Tchrs 1947 Golson, Senquez [CB], Ole Miss 2015 Gonda, George [B], Duquesne 1942 Gonzalez, Pete [0B], Pitt 1998-99 Goodman, John [DE/DT], Oklahoma 1981-85 Goodson, John [P], Texas 1982 Gorinski, Walt [B], LSU 1946 Gothard, Preston [TE], Alabama 1985-88 Gowdy, Cornell [CB], Morgan State 1987-88		2012-15
Golson, Senquez [CB], Ole Miss 2015 Gonda, George [B], Duquesne 1942 Gonzalez, Pete [0B], Pitt 1998-99 Goodman, John [DE/DT], Oklahoma 1981-85 Goodson, John [P], Texas 1982 Gorinski, Walt [B], LSU 1946 Gothard, Preston [TE], Alabama 1985-88 Gowdy, Cornell [CB], Morgan State 1987-88		
Gonda, George [B], Duquesne 1942 Gonzalez, Pete [0B], Pitt 1998-99 Goodman, John [DE/DT], Oklahoma 1981-85 Goodson, John [P], Texas 1982 Gorinski, Walt [B], LSU 1946 Gothard, Preston [TE], Alabama 1985-88 Gowdy, Cornell [CB], Morgan State 1987-88		
Gonzalez, Pete [0B], Pitt 1998-99 Goodman, John [DE/DT], Oklahoma 1981-85 Goodson, John [P], Texas 1982 Gorinski, Walt [B], LSU 1946 Gothard, Preston [TE], Alabama 1985-88 Gowdy, Cornell [CB], Morgan State 1987-88		
Goodman, John [DE/DT], Oklahoma 1981-85 Goodson, John [P], Texas 1982 Gorinski, Walt [B], LSU 1946 Gothard, Preston [TE], Alabama 1985-88 Gowdy, Cornell [CB], Morgan State 1987-88		
Goodson, John [P], Texas 1982 Gorinski, Walt [B], LSU 1946 Gothard, Preston [TE], Alabama 1985-88 Gowdy, Cornell [CB], Morgan State 1987-88		1981-85
Gorinski, Walt [B], LSU 1946 Gothard, Preston [TE], Alabama 1985-88 Gowdy, Cornell [CB], Morgan State 1987-88		
Gothard, Preston [TE], Alabama 1985-88 Gowdy, Cornell [CB], Morgan State 1987-88		
Gowdy, Cornell [CB], Morgan State 1987-88		
	Grabinski, Ted [C], Duquesne	1939-40

Grabowski, Ted [C], Duquesne	1939-40
Gradkowski, Bruce [QB], Toledo	2013-15
Graff, Neil [QB], Wisconsin	1976-77
Graham, Jeff [WR], Ohio State	1991-93
Graham, Ken [DB], Washington State	1970
Graham, Kent [QB], Ohio State	2000
Graham, Shayne (K), Virginia Tech	2013
Grant, Doran [CB], Ohio State	2015
Gravelle, Gordon [OT], BYU	1972-76
Graves, Ray [C], Tennessee	1943
Graves, Tom [LB], Michigan State	1979
Gray, Sam [E], Tulsa	1946-47
Green, Bob [K], Florida	1960-61
Green, Eric [TE], Liberty	1990-94
Green, Isaiah [CB], Fresno State	2013
Greene, Joe [DT], North Texas State	1969-81
Greene, Kevin [LB], Auburn	1993-95
Greene, Tracy [TE], Grambling	1995
Greeney, Norm [G], Notre Dame	1934-35
Greenwood, L.C. [DE], Ark. AM&N	1969-81
Griffin, Larry [CB/S], North Carolina	1987-93
Grigas, John [B], Holy Cross	19440
Grisham, Tyler (WR) Clemson	2009-10
Gros, Earl [B], LSU	1967-69
Grossman, Randy [TE], Temple	1974-81
Gunderman, Bob [B], Virginia	1957
Gunnels, Riley [T], Georgia	1956-66

Н	
Hackney, Elmer [B], Kansas State	1941
Haggans, Clark [LB], Colorado State	2000-07
Haggerty, Mike [G], Miami	1967-70
Haines, Byron [B], Washington	1937
Hairston, Russell [WR], Kentucky	1987
Haley, Dick [B], Pitt	1961-64
Hall, Delton [CB], Clemson	1987-91
Hall, Ron [B], Missouri Valley	1959
Haller, Alan [CB], Michigan State	1992,93
Ham, Jack [LB], Penn State	1971-82
Hamilton, Ray [TE], Iowa	2015
Hampton, Casey [NT], Texas	2001-12
Hanlon, Bob [B], Loras	1949
Hanneman, Craig [DE], Oregon State	1972-73
Hanratty, Terry [QB], Notre Dame	1969-75
Hanson, Tom [B], Temple	1938
Harkey, Lem [B], Emporia	1955
Harper, Maurice [C], Austin	1941
Harris, Bill [E], Hardin-Simmons	1937
Harris, Franco [RB], Penn State	1972-83
Harris, Josh [RB], Wake Forest	2014
Harris, Lou [B], Kent State	1968
Harris, Sunny (DE), Oregon	2009-10
Harris, Tim [RB], Washington State	1983
Harrison, Arnold [LB], Georgia	2006-09
Harrison, James [LB], Kent State 2002,	04-12, 14
Harrison, Nolan [DE], Indiana	1997-99
Harrison Reggie [RB], Cincinnati	1974-77

Harrison, Richard [E], Boston College	1964	Holm, Bernard [B], Alabama	1933	Johnson, Jason [WR], Illinois State	1979
Harrison, Robert [LB], Oklahoma	1964	Holmer, Walt [B], Northwestern	1933	Johnson, John Henry [B], St. Mary's	
Hartings, Jeff [C], Penn State	2001-06	Holmes, Earl [LB], Florida A&M	1996-01	(Cal.) and Arizona State	1960-65
Hartley, Garrett [K], Oklahoma	2015	Holmes, Ernie [DT], Texas Southern	1972-77	Johnson, Jovon [CB], Iowa	2006
Hartley, Howard [B], Duke	1949-52	Holmes, Mel [OT], N. Carolina A & T	1971-73	Johnson, Malcolm [WR], Notre Dame	
Hartwig, Justin (C), Kansas	2008-09	Holmes, Santonio [WR], Ohio State	2006-09	Johnson, Norm [PK], UCLA	1995-98
Haselrig, Carlton [G], Pitt-Johnstown	1990-93	Hood, Frank [B], Pitt	1933	Johnson, Ron [CB], Eastern Michigan	
Hastings, Andre [WR], Georgia	1993-96	Hood, Ziggy (DE), Missouri	2009-13	Johnson, Tim [DE/DT], Penn State	1987-89
Hatchie, Micah [G], Washington	2015	Hope, Chris [S], Florida State	2002-05	Johnson, Troy [WR], Southern	1988
Hawkins, Courtney [WR], Michigan State		Hornick, Bill [T], Tulane	1947	Johnson, Wesley [OL], Vanderbilt	2014
Hawthorne, Greg [RB], Baylor	1979-83	Howe, Garry [NT], Colorado	1992	Johnson, Will [FB], West Virginia	2012-15
Hayduk, Henry [G], Washington State	1935	Howe, Glen [OT], So. Mississippi	1985	Johnston, Chet [B], Elmhurst & Marque	
*	959-60, 62	Hoyer, Brian [QB], Michigan State	2012	Johnston, Rex [B], Southern Cal.	1960
Hayes, Jonathan [TE], Iowa	1994-96	Hubbard, Cal [T], Geneva & Centenary	1936	Jones, Aaron [DE/LB], E. Kentucky	1988-92
Haynes, Verron [RB], Georgia	2002-07	Hubbard, Chris [G], UAB	2014-15	Jones, Art [B], Richmond	1941,45
Hays, George [E], St. Bonaventure	1950-52	Hubka, Gene [B], Bucknell	1947	Jones, Bruce [SS], Northern Alabama	
Hebert, Ken [E & K], Houston	1968	Huff, Alan [NT], Marshall	1987	Jones, Donta [LB], Nebraska	1995-98
Hegarty, Bill [T], Villanova	1953	Hughes, David [RB], Boise State	1986	Jones, Felix [RB], Arkansas	2013
Held, Paul [QB], San Jose State	1954	Hughes, Dennis [TE], Georgia	1970-71	*	90-91, 93-94
Heller, Warren [B], Pitt	1934-36	Hughes, Dick [B], Tulsa	1957	Jones, George [RB], San Diego State	1997
Henderson, Jon [B], Colorado State	1968-69	Hughes, George [G], William & Mary	1950-54	Jones, Jacoby [KR/WR], Lane	2015
Hendley, Dick [QB], Clemson	1951	Hunter, Art [C], Notre Dame	1965	Jones, Jarvis [LB], Georgia	2013-15
Henry, Kevin [DE], Mississippi State	1993-00	Hunter, Hal [G], Pitt	1956	Jones, Jim [G], Notre Dame	2004
Henry, Mike [LB], Southern Cal.	1959-61	Huntley, Richard [RB], Winston-Salem State	1998-00	Jones, Landry [QB], Oklahoma	2013-15
Henry, Urban [T], Georgia Tech	1964			Jones, Mike [LB], Missouri	2001,02
Hensley, Dick [E], Kentucky	1952	'		Jones, Victor [FB], Louisiana State	1993-94
Henson, Ken [C], TCU	1965	Ilkin, Tunch [OT], Indiana State	1980-92	Jordan, Darin [LB], Northeastern	1988
Henton, Anthony [LB], Troy State	1986, 88	Itzel, John [B], Pitt	1945	Jorden, Tim [TE], Indiana	1992-93
Hewitt, Bill [E], Michigan	1943•	lvy, Corey (CB), Oklahoma	2009	К	
Heyward, Cameron [DE], Ohio State	2011-15	lvy, Frank [E], Oklahoma	1940	IV.	
Heyward-Bey, Darrius [WR], Maryland	2014-15	Ivy, Mortty [LB], West Virginia	2011	Kahler, Royal [T], Nebraska	1941
Hickey, Howard [E], Arkansas	1941	Iwuoma, Chidi [CB], California	2002-06	Kakasic, George [G], Duquesne	1936-39
Hill, Derek [WR], Arizona	1989-90	Izo, George [QB], Notre Dame	1966	Kalina, Dave [WR], Miami (Fla.)	1970
Hill, Harlon [E], Florence State	1962			Kalis, Todd [G], Arizona State	1994
Hill, Jim [B], Tennessee	1955	J		Kapele, John [T], BYU	1960-62
Hillebrand, Jerry [LB], Colorado	1968-70	Jackson, Alonzo [LB], Florida State	2003-04	Kapinos, Jeremy (P), Penn State	2010-11
Hills, Tony (OT), Texas	2008-10	Jackson, Earnest [RB], Texas A&M	1986-88	Kaplan, Phil [G], Miami (Fla.)	1947
Hilton, John [E], Richmond	1965-69	Jackson, John [OT], Eastern Kentucky	1988-97	Karcis, John [B], Carnegie Tech	1936-38
Hines, Glen Ray [OT], Arkansas	1973	Jackson, Lenzie [WR], Arizona State	2001-02	Karpowich, Ed [T], Catholic U.	1936-39
Hinkle, Bryan [LB], Oregon	1982-93	James, Dan [T], Ohio State	1960-66	Karras, Ted [T], Indiana	1958-59
Hinkle, John [B], Syracuse	1943	James, Jesse [TE], Penn State	2015	Kase, George [G], Duquesne	1939
Hinnant, Mike [TE], Temple	1988-89	Janecek, Clarence [G], Purdue	1933, 35	Kavel, George [B], Carnegie Tech	1934
Hinte, Hale [E], Pitt	1942	Jansante, Val [E], Duquesne	1946-51	Keating, Tom [DT], Michigan	1973
Hinton, Chuck [T], North Carolina College	1964-71	Jarvi, Toimi [B], Northern Illinois	1945	Keisel, Brett [DE], BYU	2002-14
Hipps, Claude [B], Georgia	1952-53	Jecha, Ralph [G], Northwestern	1956	Keith, Craig [TE], Lenoir-Rhyne	1993-94
Hoague, Joe [B], Colgate 19	941-42, 46	Jefferson, Roy [E], Utah	1965-69	Kelley, Jim [E], Notre Dame	1964
Hoak, Dick [B], Penn State	1961-70	Jelley, Tom [E], Miami	1951	Kellum, Marv [LB], Wichita State	1974-76
Hoel, Bob [G], Minnesota	1935	Jenkins, A.J. [LB/DE], Cal State-Fullerton	1989-90	Kelsay, Chad [LB], Nebraska	1999
Hoffmann, Dave [LB], Washington	1993	Jenkins, John [S], Pittsburgh	1998	Kelsch, Mose [B], Christian	1933-34
Hogan, Darrell [G], Trinity-Texas	1949-53	Jenkins, Ralph [C], Clemson	1947	Kemoeatu, Chris [G], Utah	2006-11
Hoge, Merril [RB], Idaho State	1987-93	Jeter, Tony [E], Nebraska	1966,68	Kemp, Jack [QB], Occidental	1957
Hohn, Bob [B], Nebraska	1965-69	Johnson, Bill [DE], Michigan State	1995-96	Kemp, Ray [T], Duquesne	1933
Hoke, Chris [DT], BYU	2001-11	Johnson, Brandon [LB], Louisville	2012	Kenerson, John [G], Kentucky State	1962
Holcomb, Bill [T], Texas Tech	1937	Johnson, Charles [WR], Colorado	1994-98	Kerkorian, Gary [QB], Stanford	1952
Holler, Ed [LB], South Carolina	1964	Johnson, David [CB], Kentucky	1989-93	Keys, Brady [B], Colorado State	1961-67
Holliday, Corey [WR], North Carolina	1995-97	Johnson, David [TE], Arkansas State	2009-13		1940-42, 440
Hollingsworth, Joe [B], East Kansas State	1949-51	, , ,		Kielbasa, Max [B], Duquesne	1946

Kiesling, Walt [G], St. Thomas	1937-38	Law, Hubbard [C], Sam Houston	1942, 45	Madison, Anthony [CB], Alabama	2006-11
Kiick, George [B], Bucknell	1940, 45	Lawrence, Ben [G], Indiana (Pa.)	1987	Magac, Mike [G], Missouri	1965-66
Killorin, Pat [C], Syracuse	1966	Layne, Bobby [QB], Texas	1958-62	Magulick, George [B], St. Francis	19440
Kilroy, Frank [T], Temple	1943	Lea, Paul [T], Tulane	1951	Mahan, Sean (C), Notre Dame	2007
Kimble, Frank [E], West Virginia	1945	Leahy, Bob [QB], Emporia State	1971	Maher, Francis [B], Toledo	1941
King, Carlos [FB], North Carolina State	1998	Leahy, Gerald [T], Colorado	1957	Malkovich, Joe [C], Duquesne	1935
King, Justin [CB], Penn State	2012	Lee, Bernard [B], Villanova	1938	Malecki, John [G], Pittsburgh	2012
King, Phil [B], Vanderbilt	1964	Lee, Danzell [TE], Lamar	1987	Mallick, Francis [T]	1965
Kirchner, Mark [OT], Baylor	1973	Lee, Greg [DB], Arkansas State	1988	Malone, Mark [QB], Arizona State	1980-87
Kirk, Ken [LB], Mississippi	1960	Lee, Herman [T], Florida A & M	1957	Mandich, Jim [TE], Michigan	1978
Kirkland, Levon [LB], Clemson	1992-00	Lee, John [B], Carnegie Tech	1939	Mansfield, Ray [C], Washington	1964-76
Kirschke, Travis [DE], UCLA	2004-09	Leftridge, Dick [B], West Virginia	1966	Manske, Edgar [E], Northwestern	1938
Kish, Ben [B], Pitt	1943•	Leftwich, Byron (QB), Marshall	2008, 2010-12	Manuel, Rod [DE], Oklahoma	1997-98
Kissell, Ed [B], Wake Forest	1952-54	Legursky, Doug (C), Marshall	2009-12, 15	Maples, Bob [C], Baylor	1971
Klapstein, Earl [T], Pacific	1946	Lemek, Ray [G], Notre Dame	1962-65	Maras, Joe [C], Duquesne	1938-40
Klein, Dick [T], Iowa	1961	Lester, Tim [FB], Eastern Kentucky	1995-98	Marchibroda, Ted [QB], St. Bon'ture & Detroit	
Klumb, John [E], Washington State	1940	Letsinger, Jim [G], Purdue	1933	Marion, Jerry [B], Wyoming	1967
Knox, Darryl [LB], UNLV	1987	Levanti, Lou [G], Illinois	1951-52	Marker, Henry [B], West Virginia	1934
Kohrs, Bob [LB], Arizona State	1981-85	Levey, Jim [B]	1934-36	Markland, Jeff [TE], Illinois	1988
Kolb, Jon [OT], Oklahoma State	1969-81	Lewis, Frank [WR], Grambling	1971-77	Marotti, Lou [G], Toledo	19440
Kolberg, Elmer [E], Oregon State	1941	Lewis, Joe [T], Compton Junior	1958-60	Marsh, Curtis [WR], Utah	1997
Kolodziejski, Chris [TE], Wyoming	1984	Lewis, Roy (CB), Washington	2008	Martha, Paul [B], Pitt	1964-69
Kondrla, John [T], St. Vincent	1945	Lewis, Keenan (CB), Oregon State	2009-12	Martin, John [B], Oklahoma	1944
Kortas, Ken [T], Louisville	1965-68	Liddick, Dave [T], George Washingto		Martin, Tee [QB], Tennessee	2000-01
Kosanovich, Bronco [C], Penn State	1947	Lind, Mike [B], Notre Dame	1965-66	Martin, Vernon [B], Texas	1942,440
Koshlap, Jules [B], Georgetown	1945	Lipps, Louis [WR/KR], So. Mississipp		Mason, Grant (CB), Michigan	2007
Kotite, Dick [TE], Wagner	1968	Lipscomb, Gene [T]	1961-62	Masters, Bob [B], Baylor	1939, 43
Kottler, Martin [B], Centre	1933	Little, David [LB], Florida	1981-92	Masters, Walt [B], Penn	19440
Kranchick, Matt [TE], Penn State	2004-05	Littlefield, Carl [B], Washington State		Mastrangelo, John [G], Notre Dame	1947-48
	2000-07		1988-97	Matesic, Ed [B], Pitt	1936
Kreider, Dan [FB], New Hampshire		Lloyd, Greg [LB], Fort Valley State			1936
Kresky, Joe [G], Wisconsin	1935	Lockett, Charles [WR], Long Beach S		Matesic, Joe [T], Arizona State	
Kriewaldt, Clint [LB], WiscStevens Poil		Logan, Charles [E], Northwestern	1964 2001-06	Mathews, Ray [B], Clemson	1951-59 2002
Krisher, Bill [G], Oklahoma	1958	Logan, Mike [S], West Virginia		Mathis, Terance [WR], New Mexico	
Kruczek, Mike [QB], Boston College	1976-79	Logan, Stefan (WR), South Dakota	2009	Mattioli, Fran [G], Pitt	1946
Krupa, Joe [OT], Purdue	1956-64	Long, Bill [E], Oklahoma A & M	1949-50		1953, 55-56
Krutko, Larry [RB], West Virginia	1958-60	Long, Terry [G], East Carolina	1984-91	Maxson, Alvin [RB], So. Methodist	1977-78
Kuhn, John [RB], Shippensburg	2006	Longnecker, Ken [T], Lebanon Valle		May, Ray [LB], Southern Cal.	1967-69
Kurpeikis, Justin [LB], Penn State	2001-02	Looney, Don [E], TCU	1941-42	Mayhew, Hayden [G], Tex. Mines	1936-38
Kurrasch, Roy [E], UCLA	1948	Lott, Andre [S], Tennessee	2006	Mays, Alvoid [CB], West Virginia	1995
Kvaternik, Cvonimir [G], Kansas	1934	Lott, John [C/G], North Texas State	1987	Mays, Lee [WR], Texas-El Paso	2002-06
I.		Loud, Kamil [WR], Cal-Poly San Luis		Mazzanti, Jerry [E], Arkansas	1967
1.		Love, Duval [G], UCLA	1992-94	McAfee, Fred [RB], Mississippi College	1994-98
Lach, Steve [B], Duke	1946-47	Love, John [T], Pitt	1934	McBean, Ryan (DE), Oklahoma State	2007
LaCrosse, Dave [LB], Wake Forest	1987	Lowe, Reggie [LB], Troy State	1999	McBriar, Mat (P), Hawaii	2013
Ladygo, Pete [G], Maryland	1952, 54	Lowther, Russ [B], Detroit	1945	McCabe, Richie [B], Pitt 19	55, 1957-58
Lajousky, Bill [G], Catholic U.	1936	Lucas, Jeff [OT], West Virginia	1987	McCaffray, Art [T], Pacific	1946
Lake, Carnell [SS], UCLA	1989-98	Lucente, John [B], West Virginia	1945	McCain, Brice [CB], Utah	2014
Lamas, Joe [G], Mount St. Mary's	1942	Luna, Bob [B], Alabama	1959	McCall, Don [RB], Southern Cal.	1969
Lambert, Frank [K], Mississippi	1965-66	Lusteg, Booth [K], Connecticut	1968	McCarthy, John [B], St. Francis	19440
Lambert, Jack [LB], Kent State	1974-84	Lyons, Cashaud [DE], Tusculum	2015	McClairen, Jack [E], Bethune-Cookmar	1955-60
Lantz, Montgomery [C], Grove City	1933	Lyons, Mitch [TE], Michigan State	1997-99	McClung, Willie [T], Florida A & M	1955-57
Lanza, Chuck [C], Notre Dame	1988-89	17.17		McComrs, Glenn (TE), Central Florida	1986-87
Larose, Dan [T], Missouri	1964	IVI		McConnell, Dewey [E], Wyoming	1954
Lassann, Lou [E], Western Maryland	1938	Mack, Red [B], Notre Dame	1961-63, 65	McCoy, Jamie [TE], Texas A&M	2012
Lasse, Dick [LB], Syracuse	1958-59	Mack, Rico [LB], Appalachian State	1993	McCullers, Daniel [DL], Tennessee	2014-15
Lattner, John [B], Notre Dame	1954	Mackrides, Bill [QB], Nevada	1953	McCullough, Hugh [B], Oklahoma	1939, 43•
Laux, Ted [B], St. Joseph (Pa.)	1943•	Maddox, Tommy [QB], UCLA	2001-05	McDade, Karl [C], Portland	1938

[•] Steelers combined with Philadelphia Eagles O Steelers combined with Chicago Cardinals.


McDonald, Ed [B], Duquesne	1936
	1939-41, 440
McDonough, Paul [E], Utah	1938
McFadden, Bryant [CB], Florida State 20	05-08, 2010-11
McFadden, Marshall [LB], S.C. State	2012
McFadden, Marv [G], Michigan State	1953, 56
McGee, Ben [E], Jackson State	1964-72
McGovern, Rob [LB], Holy Cross	1991
McGriff, Tyrone [G], Florida A & M	1980-82
McHugh, Sean (TE), Penn State	2008-09
McKyer, Tim [CB], Texas-Arlington	1994
McLendon, Steve (NT), Troy	2010-15
McMakin, John [TE], Clemson	1972-74
McNally, Johnny "Blood" [B],	101211
St. John of Minnesota	1934, 37-39
McNamara, Ed [T], Holy Cross	1945
McPeak, Bill [E], Pitt	1949-57
McWilliams, Tom [B], Mississippi Sta Meadows, Ed [E], Duke	1955
Meeks, Bryant [C], South Carolina	1947-48
Mehelich, Chuck [E], Duquesne	1946-51
Meilinger, Steve [E], Kentucky	1961
Mendenhall, Rashard (RB), Illinois	2008-12
Meredith, Jamon (G), South Carolina	2011
*	19440, 45-46
Merriweather, Mike [LB], Pacific	1982-87
Messner, Max [LB], Cincinnati	1964-65
Meyer, Dennis [DB], Arkansas State	1973
Meyer, Ron [QB], S. Dakota State	1966
Michael, Bill [G], Ohio State	1957
Michaels, Ed [G], Villanova	1943•
Michaels, Lou [E], Kentucky	1961-63
Michalik, Art [G], St. Ambrose	1955-56
Middleton, Kelvin [SS], Wichita State	1987
Midler, Lou [G], Minnesota	1939
Miles, Eddie [LB], Minnesota	1990
Miller, Heath [TE], Virginia	2005-15
Miller, Jim [QB], Michigan State	1995-96
Miller, Josh [P], Arizona	1996-03
Miller, Tom [E], Hampden Sydney	1943•
Mills, Ernie [WR], Florida	1991-96
Milons, Freddie [WR], Alabama	2003
Minarik, Henry [E], Michigan State	1951
Miner, Tom [E], Tulsa	1958
Mingo, Gene [K] no college	1969-70
Minni, Frank [B], San Jose State	1949
Mitchell, Mike [S], Ohio	2014-15
Minter, Michael [DT], North Texas Sta	te 1987
Moats, Arthur [LB], James Madison	2014-15
Modzelewski, Dick [T], Maryland	1955
Modzelewski, Ed [B], Maryland	1952
Moegle, Dick [B], Rice	1960
Momsen, Tony [C], Michigan	1951
Moore, Bill [B], Loyola of New Orlean	
Moore, Lance [WR], Toledo	2014
Moore, Mewelde (RB), Tulane	2008-11
Moore, Red [G], Penn State	1947-49
	1011-10

Morales, Gonzales [B], St. Mary's of California	1947-48
Morey, Sean [WR], Brown	2004-06
Morgan, Bob [B], New Mexico	1967-68
Morgan, Quincy [WR], Kansas State	2005
Moriarty, Tom [S], Bowling Green	1970
Morrall, Earl [QB], Michigan State	1957-58
Morris, Byron "Bam" [RB], Texas Tech	1994-95
Morris, John [B], Oregon	1960
Morse, Steve [RB], Virginia	1975
Moser, Rick [RB], Rhode Island 1978-	79, 81-82
Mosher, Clure [C], Louisville	1942
Mosley, Norm [B], Alabama	1948
Moss, Paul [E], Purdue	1933
Motley, Marion [B], Nevada	1955
Mott, Norm [B], Georgia	1934
Moye, Derek [WR], Penn State	2013
Mularkey, Mike [TE], Florida	1989-91
Mulleneaux, Lee [C], Northern Arizona	1935-36
Mullins, Gerry [G/OT], Southern Cal.	1971-79
Mundy, Ryan [S], West Virginia	2009-12
Murley, Dick [T], Purdue	1956
Murphy, Tyler [WR/QB], Boston College	2015
Murray, Earl [G], Purdue	1952
Musulin, George, Pitt	1938
Myslinski, Tom [OL], Tennessee 1996	-97, 2000
N	

N	
Nagler, Gern [E], Santa Clara	1959
Naiota, John [B], St. Francis	1942,45
Nardi, Dick [B], Ohio State	1939
Nelsen, Bill [QB], Southern Cal.	1963-67
Nelson, Darrell [TE], Memphis State	1984-85
Nelson, David [WR], Florida	2015
Nelson, Edmund [NT/DE], Auburn	1982-87
Nery, Carl [G], Duquesne	1940-41
Newberry, Tom [G], Wisconsin-La Crosse	1995
Newsome, Harry [P], Wake Forest	1985-89
Niccolai, Armand [T/K], Duquesne	1934-42
Nichols, Allen [B], Temple	1945
Nicholas, Bob [T], Stanford	1965
Nickel, Elbie [TE], Cincinnati	1947-57
Nickerson, Hardy [LB], California	1987-92
Nicksich, George [G], St. Bonaventure	1950
Nisby, John [G], Pacific	1957-61
Nix, Kent [QB], TCU	1967-69
Nix, Roosevelt [FB], Kent State	2015
Nixon, Mike [B], Pitt	1935
Nkwenti, Mathias [OT], Temple	2001-03
Nobile, Leo [G], Penn State	1948-49
Nofsinger, Terry [QB], Utah	1961-64
Noppenberg, John [B], Miami	1940-41
Nosich, John [T], Duquesne	1938
Nua, Shaun [DE], BYU	2005
Nutter, "Buzz" [C], VPI	1961-64
Nuzum, Jerry [B], New Mex. A & M	1948-51

0	
O'Brien, Fran [T], Michigan State	1966-67
O'Brien, John [E], Florida	1954-56
O'Delli, Mel [B], Duquesne	1944 <mark>0</mark> , 45
Odom, Henry [RB], South Carolina State	1983
O'Donnell, Neil [QB], Maryland	1990-95
Okobi, Chukky [C/G], Purdue	2001-06
Oehler, John [C], Purdue	1933-34
Oelerich, John [B], St. Ambrose	1938
O'Leary, Dan [TE], Notre Dame	2002
Oldham, Chris [CB], Oregon	1995-99
Oldham, Ray [DB], Middle Tennessee St	t. 1978
Olejniczak, Stan [T], Pitt	1935
Oliver, Clarence [DB], San Diego State	1969-70
Olsavsky, Jerry [LB], Pitt	1989-97
Olsen, Eric [C], Notre Dame	2013
Olszewski, Al [E], Penn State & Pitt	1945
O'Malley, Joe [E], Georgia	1955-56
O'Neil, Bob [G], Notre Dame	1956-57
Oniskey, Dick [G], Chattanooga	1955
Opfar, Dave [DE/NT], Penn State	1987
Orlando, Bo [S], West Virginia	1998
Orr, Jim [E], Georgia	1958-60
Ortmann, Chuck [QB], Michigan	1951
O'Shea, Terry [TE], California (Pa.)	1989-90
Oswald, Paul [C], Kansas	1987
Owens, Darrick [WR], Mississippi	1992

P	
Palelei, Si'ulagi [G], Nevada-Las Vegas	1993
Palko, Tyler (QB), Pittsburgh	2009
Palmer, Kelvin [OT], Baylor	2015
Palmer, Michael [TE], Clemson	2013-14
Palmer, Tom [T], Wake Forest	1953-54
Papach, George [B], Purdue	1948-49
Parker, Frank [DT], Oklahoma State	1968-69
Parker, Willie [RB], North Carolina	2004-09
Parquet, Jeremy (OL), Southern Miss	2007-08
Parrish, James [OL], Temple	1995



				_
Paschell, Bill [B]	1940	Radosevich, George [C], Pitt	1953	F
Pascka, Gordon [G], Minnesota	1943	Ragunas, Vince [B], VMI	1949	F
Pastin, Frank [G], Waynesburg	1942	Rainey, Chris [RB], Florida	2012	F
Patrick, John [B], Penn State	1941, 45-46	Rajkovich, Pete [B], Detroit	1934	F
Patterson, Bill [QB], Baylor	1940	Randle El, Antwaan [WR], Indiana 20	002-05, 2010	F
Paulson, David [TE], Oregon	2012-13	Randour, Hub, Pitt	1935	F
Pavia, Ralph [G], Dayton	1947	Rankin, Walt [B], Texas Tech	19440	F
Pavkov, Stonko [G], Idaho	1939-40	Rasby, Walter [TE], Wake Forest	1994, 2004	F
Paxson, Scott (DT), Penn State	2008	Raskowski, Leo [T], Ohio State	1933	F
Pead, Isaiah [RB], Cincinnati	2015	Rasmussen, Randy [C-G], Minnesota	1984-86	
Peaks, Clarence [B], Michigan State	1964-65	Ravotti, Eric [LB], Penn State	1994-96	
Pearson, Barry [WR], Northwestern	1972-73	Raybon, Israel [DE], North Alabama	1996	
Pearson, Preston [B], Illinois	1970-74	Reavis, Dave [OT], Arkansas	1974-75	1
Pegram, Erric [RB], North Texas State	1995-96	Rechichar, Bert [B], Tennessee	1960	
Pense, Leon [QB], Arkansas	1945	Recutt, Ray [E], VMI	1943•	ı
Perko, John [G], Duq. 1937-4	0, 440, 45-47	Redman, Isaac (RB), Bowie State	2010-12	
Perry, Darren [FS], Penn State	1992-98	Reed, Jeff [K], North Carolina	2002-10	
Perry, Lowell [B], Michigan	1956	Reeder, Dan [RB], Delaware	1986, 87	
Petchel, John [QB], Duquesne	1945	Reese, Jerry [DE], Kentucky	1988	- 5
Petersen, Ted [OT/C], E. Illinois	1977-83, 87	Reger, John [LB], Pitt	1955-63	
Peterson, Todd [K], Georgia	2002	Reid, Willie (WR), Florida State	2006-07	
Petrella, John [B], Penn State	1945	Renfro, Will [G], Memphis State	1960	
Philip, Marvin [C], California	2006	Repko, Joe [T], Boston College	1946-47	1
Pierre, John [E], Pitt	1945	Retkofsky, Jared (LS), TCU	2008-09	
Pillath, Roger [T], Wisconsin	1966	Reutershan, Randy [WR], Pitt	1978	
Pine, Ed [LB], Utah	1965	Reynolds, Billy [B], Pitt	1958	
	78,80-82,85-87	Reynolds, Jim [B], Oklahoma A & M	1946	1
Pirro, Rocco [G], Catholic U.	1940-41	Rhodes, Don [T], W & J	1933	
Pittman, Mel [C], Hardin-Simmons	1935	Ribble, Loran [G], Hardin-Simmons	1934-35	1
Platukas, George [E], Duquesne	1938-41	Richards, Perry [E], Detroit	1957	
Pokorny, Frank [WR], Youngstown Sta		Richardson, Huey [LB/DE], Florida	1991	1
Polamalu, Troy [S], Southern Cal.	2003-14	Richardson, Terry [RB], Syracuse	1996	
Pollard, Frank [RB], Baylor	1980-88	Richmond, Rock [DB], Oregon	1987	-
Pope, Leonard [TE], Georgia	2012	Ricketts, Tom [OT], Pitt	1989-91	
Popovich, John [B], St. Vincent	19440-45	Riemersma, Jay [TE], Michigan	2003-04	-
Porter, Joey [LB], Colorado State	1999-06	Rienstra, John [G], Temple	1986-90	
Postus, Al [B], Villanova	1945	Riffle, Dick [B], Albright	1941-42	
Poteat, Hank [CB], Pitt	2000-02	Riley, Avon [LB], UCLA	1987	
Pottios, Myron [LB], Notre Dame	1961-65	Riley, Cameron [DB], Missouri	1987	
Potts, Bill [B], Villanova	1934	Rivera, Gabe [DT], Texas Tech	1983	:
Pough, Ernest [WR], Texas Southern	1976-77		1938	1
Pouncey, Maurkice (C), Florida	2010-15	Rizzo, Tony, Duquesne	1934	
•	1999-00	Roberts, John [B], Georgia Robinson, Adrian [LB], Temple	2012	
Pourdanesh, Shar [T], Nevada	1999-00	Robinson, Adrian [LB], Temple Robinson, Ed [LB], Florida		
Powell, Tim [E], Northwestern			1994	
Powers, John [E], Notre Dame	1962-66	Robinson, Gil [E], Catawba	1933	
Priatko, Bill [LB], Pitt	1957	Robinson, Jack [T], N.E. Missouri State		•
Putzier, Rollin [DT], Oregon	1988	Robnett, Marshall [C], Texas A & M	19440	
D		Rodak, Mike [B], Western Reserve	1942	1
Ų		Rodenhauser, Mark [LS/C], Illinois Sta		
Quatse, Jesse [T], Pitt	1933-34	Rodgers, John [TE], Louisiana Tech	1982-84	
Quick, Jerry [OT/G], Wichita State	1987	Roethlisberger, Ben [QB], Miami (OH)	2004-15	
Quinn, Mike [QB], Stephen F. Austin	1997	Rogel, Fran [B], Penn State	1950-57	
		Rogers, Cullen [B], Texas A & M	1946	
R		Rogers, Eli [WR], Louisville	2015	
Raborn, Carroll [C], SMU	1936-37	Rorison, Jim [T], Southern Cal.	1938	9
Rado, Alex [B], New River State	1934-35	Rosepink, Marty [G], Pitt	1947	9
Rado, George [G], Duquesne	1935-37	Ross, Oliver [OL], Iowa State	2000-04	9

Rossum, Allen (PR/KR/CB), Notre D	ame 2007
Rostosky, Pete [OT], Connecticut	1984-86
Rouen, Tom [P], Colorado	2002
Rowley, Bob [LB], Virginia	1963
Rowser, John [DB], Michigan	1970-73
Royals, Mark [P], Appalachian State	e 1992-94
Roye, Orpheus [DE], Florida State	1996-99,08
Rozzell, Aubrey [LB], Delta State	1957
Rucinski, Ed [E], Indiana	19440
Ruff, Guy [LB], Syracuse	1982
Ruple, Ernie [T], Arkansas	1968-69
Russell, Andy [LB], Missouri	1963, 1966-76
Russell, Gary (RB), Minnesota	2007-08
Ryan, Ed [E], St. Mary's (Cal.)	1948

S	
Sader, Steve [B] no college	1943•
Sadowski, Troy [TE], Georgia	1997-98
Salata, Paul [E], Southern Cal.	1950-51
Sample, John [B], Maryland State	1961-62
Samuel, Don [B], Oregon State	1949-50
Samuelson, Carl [T], Nebraska	1948-51
Sanchez, Lupe [CB/KR], UCLA	1986-88
Sandberg, Sigurd [T], Iowa Wesleyan	1935-37
Sandefur, Wayne [B], Purdue	1936-37
Sanders, Chuck [RB], Slippery Rock	1986-87
Sanders, Emmanuel (WR), SMU	2010-13
Sanders, John [G], SMU	1940-42
Sandig, Curt [B], St. Mary of Texas	1942
Sandusky, Mike [G], Maryland	1957-65
Sapp, Theron [B], Georgia	1963-65
Saul, Bill [LB], Penn State	1964, 66-68
Saumer, Sylvester [B], St. Olaf	1934
Saunders, Weslye [TE], South Carolina	2011
Scales, Charles [B], Indiana	1960-61
Scarbath, Jack [QB], Maryland	1956
Scales, Charles [B], Indiana	1960-61
Scherer, Bernard [E], Nebraska	1939
Schiechl, John [C], Santa Clara	1941-42
Schmidt, John [C], Carnegie Tech	1940
Schmitz, Bob [LB], Montana State	1961-66
Schneck, Mike [LS], Wisconsin	1999-04
Schnelker, Bob [E], Bowling Green	1961
Schuelke, Karl [B], Wisconsin	1939
Schultz, Eberle [G], Oregon State	1941-42
Schwartz, Elmer [B], Wash. State	1933
Schweder, John [G], Penn	1951-55
Scobee, Josh [K], Louisiana Tech	2015
Scolnik, Glenn [WR], Indiana	1973
Scot, Wilbert [LB], Indiana	1961
Scott, Chad [CB], Maryland	1997-04
Scott, Chris (OT), Tennessee	2010-11
Scott, Jonathan (OT), Texas	2010-11
Scudero, Joe [B], San Francisco	1960
Seabaugh, Todd [LB], San Diego State	1984
Seabright, Charles [QB], West Virginia	1946-50
Seals, Ray [DE], no college	1994-95

Searcy, Leon [OT], Miami (Fla.)	1992-95	Smith, Laverne [RB], Kansas	1977	Strugar, George [T], Washii
Sears, Vic [T], Oregon State	1943•	Smith, Marvel [OT], Arizona State	2000-08	Strutt, Art [B], Duquesne
Sebastian, Mike [B], Pitt	1935	Smith, Ron [QB], Richmond	1966	Stryzinski, Dan [P], Indian
Seigler, Richard [LB], Oregon State	2006	Smith, Steve [E], Michigan	1966	Strzelczyk, Justin [OT], Ma
Seitz, Warren [TE], Missouri	1986	Smith, Stu [QB], Bucknell	1937-38	Stuvaints, Russell [S], Your
Semes, Bernard [B], Duquesne	19440	Smith, Truett [QB], Wyoming & Mississippi St.	1950-51	Suhey, Steve [G], Penn Sta
Sepulveda, Daniel (P), Baylor	2007-11	Smith, Warren [T], Kansas Wes.	1948	Sulima, George [E], Bostor
Sexton, Brent [DB], Elon	1977	Snell, Ray [OT], Wisconsin	1984-85	Suisham, Shaun (K), Bowl
Shaffer, George [B], Washington & Jeffers	on 1933	Snow, David [C/G], Texas	2013	Sullivan, Chris [DE], Bosto
Shanklin, Ron [WR], North Texas State	1970-74	Snyder, Bill [G], Ohio U.	1934-35	Sullivan, Frank [C], Loyola
Sharp, Rick [T], Washington	1970-71	Sodaski, John [DB], Villanova	1970	Sullivan, Robert [B], Holy I
Shaw, Bobby [WR], California	1998-01	Soleau, Bob [LB], William & Mary	1964	Summers, Frank (RB), UNL
Shazier, Ryan [LB], Ohio State	2014-15	Solomon, Ariel [G/OT], Colorado	1991-95	Sutherin, Don [B], Ohio Sta
Sheffield, Chris [CB], Albany State	1986-87	Somers, George [T], LaSalle	1941-42	Sutton, Ricky [DL], Auburn
Shell, Donnie [SS], South Carolina State	1974-87	Sorce, Ross [T], Georgetown	1945	Swain, John [CB], Miami (F
Shelton, Richard [CB], Liberty	1990-93	Sortet, Wilbur [E], West Virginia	1933-40	Swann, Lynn [WR], Southe
Shepard, Charles [B], North Texas State	1956	Souchak, Frank [E], Pitt	1939	Sweed, Limas (WR), Texas
Sheriff, Stan [LB], Cal. Polytech	1954	Spaeth, Matt (TE), Minnesota 2007-1	0, 2013-15	Sweeney, Calvin [WR], So
Sherman, Alex [QB], Brooklyn	1943	Spann, Chad [RB], Northern Illinois	2012	Sweeney, Jim [C/G], Pitt
Sherman, Bob [B], Iowa	1964-65	Spence, Sean [LB], Miami	2012-15	Sydnor, Willie [WR/KR], Sy
Shields, Burrell [B], John Carroll	1954	Spencer, Todd [RB], Sothern Cal.	1984-85	Sylvester, Stevenson (LB)
Shields, Scott [S], Weber State	1999-00	Spinks, Jack [G], Alcorn A & M	1952	Szot, Walter [T], Bucknell
Shiner, Dick [QB], Maryland	1968-69	Spizak, Charley [QB], Carnegie Tech	1938	
Shipkey, Jerry [B], UCLA	1948-52	St. Pierre, Brian [QB], Boston College 200	3-04, 06-07	
Shorter, Jim [B], Detroit	1969	Staat, Jeremy [DE], Arizona State	1998-00	Ta'amu, Alameda [NT], Wa
Shugarts, Bret [DE], Indiana (Pa.)	1987	Staggers, Jon [WR], Missouri	1970-71	Tanguay, Jim [B], NYU
Shurtz, Hubert [T], LSU	1948	Stai, Brenden [G], Nebraska	1995-99	Tarasovic, George [E], LSU
Shy, Don [B], San Diego State	1967-68	Staley, Duce [RB], South Carolina	2004-06	Tate, Ben [RB], Auburn
Simerson, John [T], Purdue	1958	Stallworth, John [WR], Alabama A&M	1974-87	Tatum, Jesse [E], North Ca
Simien, Tracy [LB], Texas Christian	1989	Stanley, Ron [LB], Michigan State	2006	Taylor, Ike [CB], Louisiana
Simington, Milt [B], Arkansas	1942	Stanton, John [B], North Carolina State	1961	Taylor, Jim [LB], Baylor
Simmons, Jason [CB], Arizona State	1998-01	Stapleton, Darnell (G/C), Rutgers	2007-09	Taylor, Mike [T], Southern
Simmons, Jerry [WR], Bethune-Cookman	1965-66	Stark, Rohn [P], Florida State	1995	Tepe, Lou [C], Duke
Simmons, Kendall [G], Auburn	2002-08	Starks, Max [T], Florida	2004-12	Terry, Nat [CB], Florida Sta
Simms, Bob [E], Rutgers	1962	Starret, Ben [B], St. Mary's of California	1941	Tesser, Ray [E], Carnegie
Simpson, Jack [B], Florida	1961-62	Station, Larry [LB], Iowa	1986	Tharpe, Larry [OT], Tennes
Simpson, Tim [G/C], Illinois	1994	Stautner, Ernie [T], Boston College	1950-63	Thelwell, Ryan [WR], Minn
Sims, Darryl [DE], Wisconsin	1985-86	Steed, Joel [NT], Colorado	1992-99	Thigpen, Yancey [WR], Winst
Sinkovitz, Frank [C], Duke	1947-52	Steele, Ernie [B], Washington	1943•	Thomas, Ben [DE/DT], Aut
Sirochman, George [G], Duquesne	1942	Stehouwer, Ron [B], Colorado State	1960-64	Thomas, Cam [DT], North
Sites, Vince [E], Pitt	1936-37	Stenger, Brian [LB], Notre Dame	1969-72	Thomas, Clendon [B], Okl
Skansi, Paul [WR], Washington	1983	Stenn, Paul [T], Villanova	1947	Thomas, J.T. [CB/S], Florid
Skladany, Joe [E], Pitt	1934	Stephens, Jamain [OT], North Carolina A&T	1996-98	Thomas, Shamarko [S], Si
Skorich, Nick [G], Cincinnati	1946-48	Stephens-Howling, LaRod [RB], Pittsbur		Thompson, Clarence [B], I
Skoronski, Ed [E], Purdue	1935-36	Steward, Denn [B], Ursinus	1943•	Thompson, Donnel [LB], V
Skulos, Mike [G], Washington & Jefferso		Stewart, Kordell [QB], Colorado	1995-02	Thompson, Leroy [RB], Pe
Slater, Walt [B], Tennessee	1947	Stingily, Byron [OT], Louisville	2015	Thompson, Tommy [QB],
Small, Fred [LB], Washington	1985	Stock, John [E], Pitt	1956	Thompson, Weegie [WR],
Smaltz, Joe [RB], John Carroll	1960-62	Stock, Mark [WR], Virginia Military	1989	Thornton, Sidney [RB], No
Smith, Aaron [DE], Northern Colorado	1999-11	Stofko, Ed [B], St. Francis	1945	*
Smith, Anthony [S], Syracuse	2006-08	Stone, Dwight [WR/RB/KR], Middle Tennessee Star		Thurbon, Bob [B], Pitt
Smith, Ben [E], Alabama	1934-35	Stoudt, Cliff [QB], Youngstown State	1977-83	Tiller, Morgan [E], Denver
Smith, Billy Ray [T], Arkansas	1958-60	Stough, Glen [T], Duke	1945	Timmons, Lawrence (LB),
Smith, Bob [B], North Texas State		Stowe, Tyronne [LB], Rutgers	1987-90	Tinsley, Sid [B], Clemson
	1966	Stowe, Tyronne [LB], Rutgers Strand, Eli [G], Iowa State College		Titus, George [C], Holy Cro
Smith, Dave [WR], Indiana (Pa.) Smith, Jim [WR], Michigan	1970-72		1966 1989-93	Titus, Silas [E], Holy Cross
	1977-82	Strom, Rick [QB], Georgia Tech	1989-93	Todman, Jordan [RB], Con
Smith, Kevin [S], Rhode Island	1991	Strosser, Walter	1942	Toews, Loren [LB], Californ

Strugar, George [T], Washington	1962
Strutt, Art [B], Duquesne	1935-36
Stryzinski, Dan [P], Indiana	1990-91
Strzelczyk, Justin [OT], Maine	1990-99
Stuvaints, Russell [S], Youngstown State	2003-05
Suhey, Steve [G], Penn State	1948-49
Sulima, George [E], Boston U.	1952-54
Suisham, Shaun (K), Bowling Green	2010-15
Sullivan, Chris [DE], Boston College	2000
Sullivan, Frank [C], Loyola (New Orleans)	1940
Sullivan, Robert [B], Holy Cross Iowa	1947
Summers, Frank (RB), UNLV	2009
Sutherin, Don [B], Ohio State	1959-60
Sutton, Ricky [DL], Auburn	1993
Swain, John [CB], Miami (Fla.)	1985-86
Swann, Lynn [WR], Southern Cal.	1974-82
Sweed, Limas (WR), Texas	2008-10
Sweeney, Calvin [WR], Southern Cal.	1980-87
Sweeney, Jim [C/G], Pitt	1996-99
Sydnor, Willie [WR/KR], Syracuse	1982
Sylvester, Stevenson (LB), Utah	2010-13
Szot, Walter [T], Bucknell	1949-50
_	

·					
Ta'amu, Alameda [NT], Washington	2012				
Tanguay, Jim [B], NYU	1933				
Tarasovic, George [E], LSU 1952-	53, 56-63				
Tate, Ben [RB], Auburn	2014				
Tatum, Jesse [E], North Carolina State	1938				
Taylor, Ike [CB], Louisiana-Lafayette	2003-14				
Taylor, Jim [LB], Baylor	1956				
Taylor, Mike [T], Southern Cal.	1968-69				
Tepe, Lou [C], Duke	1953-55				
Terry, Nat [CB], Florida State	1988				
Tesser, Ray [E], Carnegie Tech	1933-34				
Tharpe, Larry [OT], Tennessee State	2000				
Thelwell, Ryan [WR], Minnesota	1999				
Thigpen, Yancey [WR], Winston-Salem State	1992-97				
Thomas, Ben [DE/DT], Auburn	1988				
Thomas, Cam [DT], North Carolina	2014-15				
Thomas, Clendon [B], Oklahoma	1962-68				
Thomas, J.T. [CB/S], Florida St. 1973-77, 79-81					
Thomas, Shamarko [S], Syracuse	2013-15				
Thompson, Clarence [B], Minnesota	1937-38				
Thompson, Donnel [LB], Wisconsin	2000				
Thompson, Leroy [RB], Penn State	1991-93				
Thompson, Tommy [QB], Tulsa	1940				
Thompson, Weegie [WR], Florida State	1984-89				
Thornton, Sidney [RB], Northwestern La.	1977-82				
Thurbon, Bob [B], Pitt 19	43•-440				
Tiller, Morgan [E], Denver	1945				
Timmons, Lawrence (LB), Florida State	2007-15				
Tinsley, Sid [B], Clemson	1945				
Titus, George [C], Holy Cross	1946				
Titus, Silas [E], Holy Cross	1945				
Todman, Jordan [RB], Connecticut	2015				
Toews, Loren [LB], California	1973-83				

Tomasetti, Lou [B], Bucknell	1939-40				2009
omasic, Andy [B], Temple	1942-46	Ward, Hines [WR], Georgia	1998-11	Williams, Vince [LB], Florida State	2013-15
omczak, Mike [QB], Ohio State	1993-99	Warren, Buist [B], Tennessee	1945	Williams, Warren [RB], Miami (Fla.)	1988-92
omlinson, Dick [G], Kansas	1950-51	Warren, Greg [LS], North Carolina	2005-15	Williams, Willie [CB], Western Car. 1993-96	
fommerson, Clarence [B], Wisconsin	1938-39	Warren, Xavier [DE/DT], Tulsa	1987	Williamson, Fred [B], Northwestern	1960
Tosi, John [B], Niagara	1939	Washington, Anthony [CB], Fresno State			87, 89-91
Totten, Erik [S], Western Washington	2002	Washington, Clarence [DT], Arkansas AM & N	1969-70	Wilson, Bill [E], Gonzaga	1938
Toussaint, Fitzgerald [RB], Michigan	2015	Washington, Dewayne [CB], N.C. State	1998-03	Wilson, Cedrick [WR], Tennessee	2005-07
Townsend, Deshea [CB], Alabama	1998-08	Washington, Nate [WR], Tiffin	2005-08	Wilson, Frank [TE], Rice	1982
Tracy, Tom [B], Tennessee	1958-63	Washington, Robert [OT], Alcorn State	1987	Wilson, Kion [LB], South Florida	2013
Trout, Dave [PK], Pitt	1981, 87	Washington, Sam [CB], Miss. Val. State	1982-85	Winfrey, Carl [LB], Wisconsin	1972
Isoutsouvas, Lou [C], Stanford	1938	Watkins, Tom [B], Iowa State	1968	Wing, Brad [P], LSU	2014
Tuggle, Anthony [CB/S], Nicholls State	1985, 87	Watson, Allen [K], Newport (Wales)	1970	Wingle, Blake [G], UCLA	1983-85
Tuitt, Stephon [DE], Notre Dame	2014-15	Webb, B.W. [CB], William & Mary	2014	Winston, Dennis [LB], Arkansas 1977-	81,85-86
Tuman, Jerame [TE], Michigan	1999-06	Watson, Sid [B], Northeastern	1955-57	Withycombe, Mike [C], Fresno State	1991
Turk, Dan [C], Wisconsin	1985-86	Webster, Elnardo [LB], Rutgers	1992	Witman, Jon [FB], Penn State	1996-01
Turley, John [QB], Ohio Wesleyan	1935-36	Webster, George [LB], Michigan State	1972-73	Wolf, Jim [DE], Prairie View	1974
「ylski, Rich [G], Utah State	2000-01	Webster, Mike [C], Wisconsin	1974-88	Wolfley, Craig [G/OT], Syracuse	
Tyrrell, Tim [RB], Northern Illinois	1989	Weed, Thurlow [K], Ohio State	1955	Wolford, Will [G/T], Vanderbilt	1996-98
		Weinberg, Henry [G], Duquesne	1934	Womack, Joe [B], Los Angeles State	1962
U		Weinstock, Izzy [B], Pitt	1937-38	Woodard, Ken [LB], Tuskegee Institute	1987
Jrbik, Kraig (G), Wisconsin	2009	Weisenbaugh, Henry [B], Pitt	1935	Woodley, David [QB], LSU	1984-85
, 8(-),		Wells, Billy [B], Michigan State	1957	Woodley, LaMarr (LB), Michigan	2007-13
V		Wendlick, Joe [E], Oregon State	1941	Woodruff, Dwayne [CB], Louisville 1979	-85, 87-90
Valentine, Zack [LB], East Carolina	1979-81	Wenzel, Ralph [E], Tulane	1942	Woods, AI (DE), LSU	2011-13
Van Dyk, Mitchell [OT], Portland	2015	Wenzel, Ralph [G], San Diego State	1966-70	Woods, Donovan (LB), Oklahoma State	2008-09
*	1967-73	Westerman, Jamaal [LB], Rutgers	2013	Woods, Rick [S/CB], Boise State	1982-86
Van Dyke, Bruce [G], Missouri		Westfall, Ed [B], Ohio Wesleyan	1933	Woodson, Marv [B], Indiana	1964-69
/an Dyke, DeMarcus [CB], Miami	2012	Wetzel, Damon [B], Ohio State	1935	Woodson, Rod [DB/KR], Purdue	1987-96
Varrichione, Frank [T], Notre Dame	1955-60	Wheaton, Markus [WR], Oregon State	2013-15	Woolford, Donnell [CB], Clemson	1997
/aughan, John [QB], Indiana (Pa.)	1933-34	Wheeler, Ernie [B], North Dakota State	1939	Worilds, Jason (LB), Virginia Tech	2010-14
Veals, Elton [RB], Tulane	1984	Whelan, Tom [B], Catholic U.	1933		89-91,93
Veasey, Craig [DL], Houston	1990-91	Whimper, Guy [OT], East Carolina	2013	Woudenbeg, John [T], Denver	1940-42
Velasco, Fernando [C/G], Georgia	2013	White, Byron [B], Colorado	1938	Wren, Lowe [B], Missouri	1960
Ventrone, Ross [S], Villanova	2014-15	White, Dwight [DE], East Texas State	1971-80	Wright, Anthony [QB], South Carolina	1999
Vick, Mike [QB], Virginia Tech	2015	White, Paul [B], Michigan	1947	Wukits, Al [C], Duquesne 1943•-4	
Victorian, Josh [CB], Louisiana Tech	2012	Wiehl, Joe [T], Duquesne	1935	Wydo, Frank [T], Cornell	1947-51
Vidoni, Vic [E], Duquesne	1935-36	Wiggins, Paul [OT], Oregon	1997		1011 01
Villanueva, Alejandro [OT], Army	2015	Wilburn, J. R. [WR], South Carolina	1966-70	У	
Vincent, Keydrick [G], Mississippi	2001-04	Wilcots, Solomon [S], Colorado	1992	V Albumb C at C 11 Co.	4074 70
Vincent, Shawn [CB], Akron	1991	Wiley, Jack [T], Waynesburg	1946-50	Young, Al [WR], South Carolina State	1971-72
von Oelhoffen, Kimo [DL], Boise State	2000-05	Wilkerson, Eric [RB/WR], Kent State	1989	Young, Dick [B], Chattanooga	1957
Voss, Lloyd [T], Nebraska	1966-71	Williams, Albert [LB], UTEP	1987	Young, Theo [TE], Arkansas	1987
Vrabel, Mike [LB], Ohio State	1997-00	Williams, Dave [WR], Washington		Young, Walter [WR], Illinois	2006
187			1973	Younger, Paul [B], Grambling	1958
M		Williams, DeAngelo [RB], Memphis	2015	Yurchey, John [B], Duquesne	1940
Wade, Bob [DB], Morgan State	1968	Williams, Don [G], Texas	1941	Z	
Wade, Tom [QB], Texas	1964-65	Williams, Eric [S], North Carolina State	1983-86	2	
Wager, Clint [E], St. Mary's Minn.	19440	Williams, Erwin [WR], Maryland State	1969	Zaninelli, Silvio [B], Duquesne	1934-37
Wagner, Mike [S], Western Illinois	1971-80	Williams, Gerald [NT/DE], Auburn	1986-94	Zereoue, Amos [RB], West Virginia	1999-03
Walden, Bob [P], Georgia	1968-77	Williams, Jerrol [LB], Purdue	1989-92	Zgonina, Jeff [DL], Purdue	1993-94
Walker, Sammy [CB], Texas Tech	1991-92	Williams, Joe [LB], Grambling	1987	Zimmerman, Leroy [QB], San Jose State	1943
Wallace, Cody (G), Texas A & M	2013-15	Williams, Joe [B], Ohio State	1939	Zombek, Joe [E], Pitt	1954
Wallace, Mike (WR), Mississippi	2009-12	Williams, John L. [FB], Florida	1994-95	Zoppetti, Frank [B], Duquesne	1941
Wallace, Ray [RB], Purdue	1989	Williams, Nick [DE], Samford	2013	Zumwalt, Jordan [LB], UCLA	2014-15
Wallace, Rian [LB], Temple	2005-06	Williams, Ray [CB], Rhode Island	1987		
Walsh, Bill [C], Notre Dame	1949-55	Williams, Robert [S], Eastern Illinois	1974		
		Williams, Sidney [LB], Southern	1969		

¹⁹⁴⁰⁻⁴² 1960 rolina 1999 1943 - 44-45 1947-51 1971-72 1957 1987 2006 1958 1940 1934-37 1999-03 1993-94 ose State 1943 1954 1941 2014-15

ALL-TIME HEAD COACHES Coach (Years) Overall Record** Austin, Bill (1966-68) 11-28-3 [.298] Bach, Joe [1935-36, 52-53] 21-27-0 (.438) Bell, Bert (1941) 0-2-0 (.000) Cowher, Bill [1992-06] 161-99-1 [.619] 2-10-0 (.167) DiMelio, Luby (1934) Donelli, Aldo (1941) 0-5-0 (.000) Douds, Forrest (1933) 3-6-2 (.364) Kiesling, Walt (1939-40, 41-44*, 54-56) 30-55-5 (.361) Leonard, Jim (1945) 2-8-0 (.200) McNally, Johnny "Blood" [1937-39] 6-19-0 [.240] Michelosen, Johnny (1948-51) 20-26-2(.438) 2-12-0(.143) Nixon, Mike [1965] Noll, Chuck (1969-1991) 209-156-1(.572) Parker, Raymond "Buddy" (1957-64) 51-47-6 (.490) Sutherland, Jock [1946-47] 13-10-1[.563] Tomlin, Mike (2007-15) 98-57(.632)

*Kiesling was co-head coach with Greasy Neale in 1943 (Phil.-Pitt.) and with Phil Handler in 1944 (Card.-Pitt.). ** Record includes postseason.

629-567-21(.525)

Total



ALL-TIME ASSISTANT	COACHES				
Anderson, Ken	2007-09	Handler, Phil	o1944	Patrick, Frank	1948
April, Bobby	1994-95	Harrison, Bob	1992-93	Perles, George	1972-81
Archer, Mike	1996-02	Haslett, Jim	1997-99	Perry, Darren	2003-06
Arians, Bruce	2004-11	Hayes, Jay	1999-01	Perry, Lowell	1957
Bach, Joe	1935-36	Hefferle, Ernie	1965	Plasman, Dick	1958-61
Ball, Herman	1955	Heinrich, Don	1966-68	Porter, Joey	2014-15
Bicknell, Jr., Jack	2013	Henry, Jack	1990-91	Radakovich, Dan	1971, 74-77
Blackledge, Ron	1982-91	Hoak, Dick	1972-06	Ramsey, Buster	1962-64
Bratkowski, Bob	1999-00	Hodgson, Pat	1992-95	Reese, Cad	1934-36
Brazil, Dave	1989-91	Horton, Ray	2004-10	Riecke, Lou	1970-79
Bridgers, John	1969	Hughes, Jed	1984-88	Robinson, Willy	2001-03
Butler, Jack	1961-63	Hunter, Hal	1985-88	Ronzani, Gene	1954
Butler, Keith	2003-15	Jackson, Kenny	2001-03	Rooker, Harvey	1948
Capers, Dom	1992-94	Jones, Amos	2007-12	Rooney, JP	1934-35
Carson, Bud	1972-77	Jones, Edgar	1953	Rust, Rod	1989
Cherundolo, Charles	1948-57, 61	Keane, Tom	1965	Sarrett, Shaun	2012-15
Clements, Tom	2001-03	Kiesling, Walt	1938-39, 41, 49-54, 57-61	Saxon, James	2014-15
Coley, Max	1969-71	Kolb, Jon	1982-91	Sherman, Ray	1998
Craft, Russ	1956	Kugler, Sean	2010-12	Skladany, Joseph	1947
Culley, David	1996-98	Kuharich, Joe	1946	Skorich, Nick	1955-57
Daniel, James	2004-15	Lake, Carnell	2011-15	Smith, Danny	2013-15
Davis, Robert	1951	Layne, Bobby	1964-65	Snyder, Bob	1955
DePasqua, Carl	1968	LeBeau, Dick	1992-96, 04-14	Sortet, Wilbur	1940
DiMancheff, Boris	1958-59	Leonard, Jim	1942	Souchak, Frank	1946
Dorais, Gus	1952	Lewis, Art	1960-61	Spencer, Kevin	2002-06
Doran, Jim	1964-65	Lewis, Marvin	1992-95	Spezzaferro, John	1976
Dotsch, Rollie	1978-81	Lewis, Tim	1995-03	Stautner, Ernie	1963-64
Dudley, Bill	1956	Ligashesky, Bob	2007-09	Stephenson, Kent	1992-00
Dungy, Tony	1981-88	Mann, Richard	2013-15	Stewart, George	1989-91
Eatman, Irv	2000	McGraw, Thurman	1958-61	Stilley, Ken	1959-63
Erhardt, Ron	1992-95	Meyer, Steve	2015	Sumner, Charley	1969-72
Evans, Walt	1982-88	McLaughlin, Leon	1966-68	Taylor, Hugh	1966-68
Everest, Al	2010-12	McNally, Johnny "Bloo	d" 1936	Taylor, Lionel	1970-76
Fichtner, Randy	2007-15	McPeak, Bill	1956-58	Torgeson, LaVerne	1962-68
Fitzgerald, Dennis	1982-88	Meyers, Bill	1984	Uram, Paul	1972-81
Fletcher, Tom	1966-68	Michelosen, John	1946-47	Valesente, Bob	1990-91
Fox, John	1989-91	Mitchell, John	1994-15	Walker, Dick	1978-81
Fry, Bob	1969-73	Montgomery, Scottie	2010-12	Walls, Will	1962-63
Furness, Steve	1992-93	Moore, Tom	1977-89	Walton, Frank	1947
Gailey, Chan	1994-97	Mularkey, Mike	1996-03	Walton, Joe	1990-91
Gilbride, Kevin	1999-00	Munchak, Mike	2014-15	Whipple, Mark	2004-06
Gilmer, Harry	1957-60	Neale, Greasy	•1943	Whisenhunt, Ken	2001-06
Greene, Joe	1987-91	Nixon, Mike	1961-65	Widenhofer, Woody	1973-83
Grimm, Russ	2001-06	Olsavsky, Jerry	2010-15	Wilson, Kirby	2007-13
Guy, John	1992-93	Ormiston, Ken	1948-50	Wray, Lud	1945
Hackett, Walter	1969-70	Painter, Dwain	1988-91	Zierlein, Larry	2007-09
Haley, Todd	2012-15	Parilli, Babe	1971-73	Zook, Ron	1996-1998

[•] Kiesling and Neale were co-head coaches of Phil-Pitt in 1943 • Kiesling and Handler were co-head coaches of Card-Pitt in 1944 Current coaches in bold

Johnny Clement (46-48)

Jack Collins (62) Johnny Clement (46-48)

Anthony Wright (99), Gary Anderson (82-94), Dave Trout (81), Merlyn Condit (40), Warren Heller (36), Zeher (35)

Mike Vick (15), Dennis Dixon (08-09), Brian St. Pierre (03-04, 06-07), Todd Peterson (02), Matt George (98), Jon Staggers (70-72), Bill Lajousky [36], Sigurd Sandberg [35]

Landry Jones (13-15), Brian Hoyer (12), Jeff Reed (02-10), Kris Brown (99-01), Rohn Stark (95), Mark Royals (92-94), Andy Tomasic (42), Bill Dudley (42), Thomas Thompson (40), Maurice Bray (35)

Jordan Berry (15), Byron Leftwich (08, 10-12), Tyler Palko (09), Josh Miller (96-03), Dan Stryzinski (90-91), Andy Tomasic (42), Frank Bykowski (40), Mel Pittman (35)

Bruce Gradkowski (13-15), Paul Ernster (08), David Trout (87r), Craig Colquitt (78-81, 83-84), Terry Hanratty (69-76), John Binotto (42), Henry Bruder (40), George Rado (36), Gene Augustferner (35)

Shaun Suisham (10-15), Bubby Brister (86-92), Jim Elliott (67), Chester Johnson (40), Thomas Cosgrove (35)

Ben Roethlisberger (04-15), Pete Gonzalez (98-99), Reggie Collier (87r), Jack Kemp (57), John Lyle (56), James Finks (51-52, 54-55), Leroy Zimmerman (43), Reggie Coldagelli (40), Joseph Reznichak (35)

Josh Scobee (15), Tommy Maddox (01-05), Everett Fisher (40), Joseph Yurcic (40), Albert DeLuca (35)

Chris Boswell (15), Brad Wing (14), Drew Butler (12), Daniel Sepulveda [07-11], Norm Johnson [95-98], Matt Bahr (79-80), Dick Brown (69), John Foruria (67-68), George Kiick (40), Chas Bush (35)



Martavis Bryant [14-15], Mat McBriar (13), Dennis Dixon (10-11) Santonio Holmes (06-09), Kordell Stewart (95-02), John Bruno (87r), Scott Campbell (84-86), Roy Gerela (71-78), Kent Nix (67-69), Ron Smith (66), Rudy Bukich (60-61), Dan Nolan (59), Earl Morrall (57-58), Alex Sherman (43), Russell Cotton (42), Boyd Brumbaugh (40), Byron (Whizzer) White (38), Dom Cara (37), Wayne Sandefur (36), Stan Olejniczak (35), Mary Ellstrom (35)

Markus Wheaton [13-15], Stefan Logan (09), Quincy Morgan (05), Kent Graham (00), Mike Quinn (97), Rick Strom (89-93), Jeff Quinn (82), Gene Mingo (69), Rich Badar (67), Ron Meyer (65), Howard Hartley (49-51), Norm Mosley (48), Curtis Sandig (42), John Schmidt (40), John Yurchey (40), Mike Basrak (37), Maurice Bray (36), John Valenti (35), Van Horn (35)

Terry Bradshaw (70-83), Terry Nofsinger (63-64), Jack Scarbath (56-57), Vic Eaton (55), Stan Zajdel (51), Nick Skorich (48), Dick Riffle (42), Morgan Tiller (42), William Patterson (40), Bill Davidson (37), Henry Weisenbaugh (35), Alex Rado (35)

Jacoby Jones (15), Dri Archer [14-15], Jeremy Kapinos (10-11), Bill Mackrides (54), Lee Mulleneaux (36), Raymond Redding (35), Earl Harbes (35)

Sammie Coates (15), Derek Moye (13), Limas Sweed (08-09), Tom Rouen (02), Shane Edge (96), Neil O'Donnell (90-95), Todd Blackledge (88-89), Alan Watson (70), Bill Shockley (68), Bill Nelsen (63-67), Vic Eaton (54), Ed Kissell (52-54), Lynn Chandnois (51), Ernest Bonelli (46), Joseph Maras (40), George Kase (36-37), George Nicksich (35), John Gildea (35)

Josh Brown (14), Willie Reid (06-07), Bobby Shaw (98), Steve Bono (87-88), Mike Kruczek (76-79), George Izo (65), Ed Brown (62-64), Ted Laux (43), Vernon Martin (42), John Blood McNally (37), Vic Vidoni (35), Warren Heller (35)

Tyler Murphy (15), Lance Moore (14), Charlie Batch (02-12), Jim Miller (94-96), Mark Malone (80-87), Neil Graff (76-77), Dock Mosley (69), Ken Hebert (68), Tommy Wade (64-65), John Green (60), Len Dawson (57-59), Dave Andrzojewski (56), Gonzales Morales (47-48), Allan Donelli (42), Carroll Raborn (36-37), Clarence Janecek (35), Ben Ciccone (35)

Nayne Graham (13), Mike Wallace (09-12), Mitch Berger (08), Chris Gardocki (04-06), Tee Martin (00-01), Curtis Marsh (97), John Goodson (82), Joe Gilliam (72-75), Dick Shiner (68-69), Ted Marchibrodd (55), Paul Held (54), Maurice Duncan (54), Gary Kerkorian (52), Joe Glamp (47-49), Joe Hogue (42), Armand Niccolai (35-37, 40), Bob Hall (35)

David Gilreath (12), Walter Young (06), Mike Tomczak (93-99), Harry Newsome (85-89), Cliff Stoudt (77-83), Terry Nofsinger (61-62), Jack Stephans (59), Jack Kemp (57-58), Ted Marchibroda (55-57), Pat Brady (54), Chuck Ortmann (52), Alex Lukachik (42), Frank Sullivan (40), Max Fiske (37), Loran Ribble (35), George Rado (35)

19 Tyler Grisham (09), Andre Coleman (97), David Woodley (84-85), Maury Duncan (56), Pat Stark (56), George Somers (42), Max Fiske (37), Vic Vidoni (36), Alfred Turner (35), Thomas Johnson (35)

Will Allen (13-15), Baron Batch (12), Bryant McFadden (05-08, 10-11), Keenan Lewis (09), Dewayne Washington (98-03), Erric Pegram (95-96), Dwight Stone (87-94), Ernest French (82), Rocky Bleier (71-80), Paul Martha (64-69), Jack Stanton (61-62), Bill Butler (61), Jack Morris (60), Don Sutherin (59), Jack Call (59), Dick Christy (58-59), Eugene Cichowski (57-58), John Howle (56), Gene Rossi (56), Pat Stark (54), Howard Hartley (52), George Sirochman (42), Elmer Hackney (42), George Rondour (35), Wilbur Sortet (34-37, 40)

Robert Golden (12-15), Mewelde Moore (08-11), Ricardo Colclough (04-06), Amos Zereoue (99-03), Bo Orlando (98), Donnell Woolford (97), Deon Figures (93-96), Richard Bell (90), Greg Lee (88), Eric Williams (83-86), Tony Dungy (77-78), Glenn Scolnick (73), Gene Mingo (70), Jim Shorter (69), Jim Bradshaw (64), Karl Karlivacz (61), Lou Levanti (51), Chuck Cherundolo (42,48), Lou Tomasetti (40), John Vaughan (35)

22 William Gay (07-11, 14-15),
Chris Rainey (12), Duce Staley (04-06), Dee Brown (03), Hank Poteat (00-02), Terrance Joseph (98), John L. Williams (94-95), Larry Griffin (87-93), Rick Woods (82-85), Ernie Pough (76), Dick Conn (74), Bobby Layne (58-62), Richie McCabe (58), Fred Bruney (57), Lowell Lander (56), Jack Zachary (54), Harold Payne (52), Jerry Nuzum (48-49,51-52), Ralph Wenzel (42), John Klumb (40), Frank Ivy (40), Silvio Zaninelli (35-37)

Mike Mitchell (14-15), Felix Jones (13), Keenan Lewis (10-12), Tyrone Carter (04-09), Jason Simmons (98-01), Anthony Daigle (94-95), Sammy Walker (91-92), Tim Tyrrell (89), Spark Clark (87r), Chris Brown (83-85), Fred Bohannon (82), Mike Wagner (71-80), Bob Campbell (69), Jim "Cannonball" Butler (65-67), Bill "Red" Mack (61-63), Harold Payne (52), Joe Gasparella (51), Ed Paskey (51), Bill Pavlikowski (51), Armand Niccolai (42), John Berdelli (42), Rocco Pirro (40), John Gildea (36), _Oliver (35)

Doran Grant (15), Ike Taylor (03-14), Nakia Codie (00), Chris Oldham (95-99), Tim McKyer (94), Richard Shelton (91-93), Rodney Carter (88-89), Rich Erenberg (84-86), J.T. Thomas (73-81), Kenny Graham (70), Jon Henderson (68-69), Jim Bradshaw (64-65), John Sample (61-62), Bob Luna (59), Clive Bullion (59), Billy Wells (57-58), Dick Hughes (57), Henry Ford (56-57), Richie McCabe (55, 58), Russ Craft (54), Claude Hipps (52), Ed Brett (37), John Turley (36), Victor Saufley (35)

25 Brandon Boykin (15), Brice
McCain (14), Ryan Clark (0613), B.J. Tucker (03), Fred McAfee (9598), Gary Jones (90-91, 93-94), David
Arnold (89), Anthony Tuggle (85-87),
Greg Best (83), Marvin Cobb (80), Ray
Oldham (78), Ron Shanklin (70-74),
Don Shy (67-69), Jerry Simmons (63,
66), Kraig Lofquist (65), Roy Curry
(63), David Ames (60), Ray Mathews
(52, 54-59), Dick Hendley (51), Jack
Butler (50), John Naiota (42), Coley
McDonough (40), Vince Sites (36-37),
Bill Snyder (35), Ben Smith (34)

26 Le'Veon Bell (13-15), Will Allen (10-12) Deshea Townsend (98-09), Rod Woodson (87-96), John Swain (85-86), Scoop Gillespie (84), Preston Pearson (70-74), John Sodaski (69), Rocky Bleier (68), Brady Keys (61-67), Joe Scudero (60), Ron Hall (59-60), Gary Glick (57-59), Lou Baldeci (56), Dewey McConnell (54-55), Art DeCarlo (54), Bill Robinson (52), Bill Holcomb (37), Ed Skoronski (36), Joe Wiehl (35), John Oehler (34)

27 Jonathan Dwyer (10-13), Joe Burnett (109), Anthony Smith (106-08), Willie Williams (104-05), Brent Alexander (100-03), Travis Davis (199), Willie Williams (193-96), Thomas Everett (198-91), Greg Hawthorne (19-83), Glen Edwards (19-77), Clarence Oliver (19-70), Bill Mack (19-70), District (19-70), District (19-70), Ted Wegert (19-70), Gary (19-70), Jim Brandt (19-70), Fran Rogel (19-70), Jim Brandt (19-70), Fran Rogel (19-70), John Butler (19-70), Lick Riffle (19-70), Charles Casper (19-70), George Kavel (19-70), Charles Casper (19-70), George Kavel (19-70), Charles Casper (19-70), Fran Rogel (19-70), George Kavel (19-70), Charles Casper (19-70), George Kavel (19-70), Charles Casper (19-70), Fran Rogel (19-70), George Kavel (19-70), Charles Casper (19-70), George Kavel (19-70), Fran Rogel (19-70), George Kavel (19-70), Charles Casper (19-70), George Kavel (19-70), George Kavel (19-70), Fran Rogel (19-70), George Kavel (19-70), Charles Casper (19-70), George Kavel (19-70), G



Cortez Allen (11-15), Crezdon Butler (10), Jovon Johnson (06), Chris Hope (02-05), Ainsley Battles (00), John Jenkins (98), Alvoid Mays (95), Lupe Sanchez (86-88), Robert Williams (84), Alvin Maxson (77-78), Ocie Austin (70-71), Clendon Thomas (62-68), Henry Clement (61-62), Rex Johnston (60), Don Nikles (60), Don Bishop (59), Jim Smith (59), George Volkert (58), Dick Hughes (57), Lou Cimarolli (56), Leon Campbell (55), Ed Kissell (55), Al Brosky (54), Pat Brady (52), Tony Momsen (51), John Gruble (51), Bob Davis (48-49), Theo Doyle (40-42), Sigurd Sandberg (36-37), Chase (35)

Shamarko Thomas (13-15), Ryan Mundy (09-12), Chidi Iwuoma (02-06), Lance Brown (98-99), Randy Fuller (95-97), Barry Foster (90-94), Cornell Gowdy (87-88), Ron Johnson (77-84), Brent Sexton (77), John Dockery (72-73), Fred Barry (70), Bob Hohn (65-69), Joe Smaltz (60-63), Walt Williamson (59), Lowell Lander (56), Joe Lamas (42), Don Campbell (40), Stu Smith (37), Ben Smith (35)

Jordan Todman (15), DeMarcus Van Dyke (12), Chad Spann (11), Roy Lewis (08), Allen Rossum (07), Chad Scott (97-04), Victor Jones (93), Frank Pollard (83-88), Larry Anderson (78-81), Terry Cole (70), Bill Asbury (66-69), Bob Harrison (64), Tom Tracy (58-63), Ed Sears (58), Stan Zajdel (52), Truett Smith (51), Vince Ragunas (49), Bill Garnaas (48), George Gonda (42), Don Looney (42), Stan Pavkov (40), Joe Cardwell (37), John Karcis (36), Norm Greeney (35)

Ross Cockrell (15), Curtis Brown (11-13), Fernando Bryant (08), Mike Logan (01-06), Donnie Shell (74-87), Al Young (72), Carl Crennel (70), Ed Holler (64), C.R. Roberts (59), Larry Krutko (58), Bill Hewitt (43), Bob Masters (43), Tony Bova (42)

🚺 Franco Harris (72-83), Hubie Bryant (70), Ken Liberto (69), Byron McCabe (68), Joe Womack (62-63), Willie Simpson (61), Ted Wianowski (56), Charles Gauer (43), Tom Brown (42), Ben Vaznelis (42), Henry Marker (34)

Fitzgerald Toussaint (15), Isaac Redman (10-12), Gary Russell (07-08), Russell Stuvaints (03-05), R.J. Bowers (01), Richard Huntley (98-00), Byron "Bam" Morris (94-95), Merril Hoge (87-93), Harvey Clayton (83-86), Anthony Anderson (79), John Fuqua [70-76], Walt Mitchell [69], Theron Sapp (63-65), Dick Young (58), Fran Rogel (54-57), Jerry Shipkey (51-52), George Murphy (51), Charles Seabright (48-49), Stephen Sader (43), Allan Donelli (42), Walter Lamas (42), Walter Strosser (42), George Piatukis (40), John Gildea (37), Joe Malkovich (35), Silvio Zaninelli (34)

DeAngelo Williams (15), Ben Tate (14), LaRod Stephens-Howling (13), Rashard Mendenhall (08-12), Verron Haynes (02-07), Tim Lester (95-98), Leroy Thompson (91-93), Walter Abercrombie (82-87), Andy Russell (66-76), Bob Soleau (64), Bob Simms (62), Charles Scales (60-61), Leo Elter (58-59), Lem Harkey (55), Paul Cameron (54), Fran Rogel (52), Hubbard Law (42), Warren Heller (34)

Ross Ventrone (14-15), Josh Victorian (12), Baron Batch (11), Trae Williams (09), Corey Ivy (09), Dan Kreider (00-07), Carlos King (98), Fred McAfee (94), Delton Hall (87-91), Ray Williams (87r), Jack Deloplaine (76-79), Steve Davis (72-74), Booth Lusteg (68), Tom Watkins (68), John Henry Johnson (60-65), Rudy Hayes (59), Paul Younger (58), Dick Young (57), Charles Shepard (56), Sam Pino (56), Tom Calvin (52, 54-55), Joe Geri (49-51), Bill Dudley (42), John Schiehl (42), Walt Kiesling (37), Ed Karp (36), John Blood McNally (34)

Jerome Bettis (96-05), Fred Foggie (94), David Hughes (86), Todd Spencer (84-85), Guy Ruff (82), Wentford Gaines (77), Dave Brown (75), Jim Brumfield (71), Don McCall (69), Charlie Blvins (67), Clarence Peaks (64-65), Andy Russell (64), Wilbert Scott (61), Rudy Hayes (60, 62), Marion Motley (55), Don Samuel (49-50), John Woudenberg (40, 42), Ed Karp (36-37, 40), Basilio Marchi (34)

Justin King (12), Anthony Madison (06-11), Ainsley Battles (04), Carnell Lake (89-98), Kelvin Middleton (87r), Donnie Elder [86], Frank Wilson [82], Laverne Smith (77), Bill Cahill (73), Charles Beatty (69-70, 72), Bob Morgan (67), Bob Smith (66), Ken Kirk (62), Mike Henry (60-61), Bo Dickinson (59), Dale Atkinson (57-58), Marion Motley (55), Burrell Shields (54), Jack Wagner (54), Jack Spinks (52), Joe Hollingsworth (51), Henry Minarik (51), Bill McPeak [49], Ernest Steele [43], Clure Mosher (42), Mose Kelsch (34).

🔰 🚺 John Clay (11), Carey Davis (07-09), Jon Witman (96-01), Tim Worley (89-91, 93), Rock Richmond (87r), Elton Veals (84), Sidney Thornton (77-81), Ed Bradley (72-75), Earl Gros (67-69), Mike Lind (65-66), Frank Pastin (42), John Love (34)

B.W. Webb (14), Isaiah Green (13), Willie Parker (04-09), Erik Totten (02), Darren Perry (92-98), Rick Moser (79-82), Sidney Thornton (78), Bobby Walden (68-77), Larry Krutko (58-61), Allan Cann (58), Sid Watson (55-57), Leo Elter (54), Ed Modzelewski (52), David Bernard (42), George Dobash (42), John Perko (37, 40), Max Fiske (36), Armand Niccolai (34)

Josh Harris (14), Marshall McFadden (12), Patrick Cobbs (06), Myron Bell (94-97, 01), Stan Smagala (92), Richard Shelton (90), Eric Wilkerson (89), Dan Reeder [86-87], Anthony Corley [84], Randy Reutershan (78), Preston Carpenter (60-63), Russ Craft (54), George Hughes (51), Mike Rodak (42), Carl Nery (40), Hayden Mayhew (37), Rudy Tesser (34-35)

Antwon Blake [13-15], Grant Mason (07), Andre Lott (06), Lee Flowers (95-02), Solomon Wilcots (92), Kevin Smith (91), Chris Sheffield (86-87), Sam Washington (82-85), Tom Moriarty (80), Nat Terry (78), Dennis Meyer (72-73), Larry Elkins (69), Bernie Wyatt (62), Earl Girard (57-58), Fred Bruney (56), Lowell Perry (56), Dick Doyle (55), Johnny Lattner (54), Tony Bova (42)


42 DaMon Cromartie-Smith (11-12),
John Kuhn (06), Myron Bell
(00), Randy Cuthbert (93), Warren
Williams (88-92), Dave Edwards
(85-87), Anthony Washington (81-82),
Dick Hoak (61-70), Lowe Wren (60),
Dick Alban (56-59), Jim Hill (55),
Jack Collins (52), Pat Brady (52), Joe
Hollingsworth (49-51), Harry Sweesy
(51), Ray Evans (48), Walter Kichefski
(42), Samuel Boud (40)

Troy Polamalu (03-14), George Jones (97), Steve Avery (94-95), Shawn Vincent (91), Ray Wallace (89), Earnest Jackson (87-88), Tim Harris (83), Frank Lewis (71-77), Erwin Williams (69), Glen Glass (63), Overton Curtis (61), Tom Barnett (59-60), Fay Mitchell (58), William Bowman (57), Jim Hill (55), Jack Hinkle (43)

44 Isaiah Pead (15), Jamaal
Westerman (13), Frank
Summers (09-10), Najeh Davenport
(06-08), Terry Richardson (96), D.J.
Johnson (89-93), Rodney Carter (87),
Henry Odom (83), Frank Pollard (8082), Mike Collier (75-76), Lee Calland
(69-72), Bob Wade (68), Bill Daniels
(61-66), Bert Rechichar (60), Art Davis
(58), Earl Girard (57), Vic Pollock (52),
Ray Mathews (51), Dick Hensley (51),
Tony Compagno (48), John Sanderson
(42), Stu Smith (40), Carl Littlefield
(411), Bill Breedon (37), Forrest Douds
(34-35)

45 Roosevelt Nix (15), Leonard Pope (12), Chris Fuamatu-Ma'afala (98-02), Chuck Sanders (86-87), Russell Davis (80-83), Jim Allen (74-77), John Nice (69), Dick Compton (67-68), Ralph Felton (58), Brad Myers (57), Art Davis (56), Paul Cameron (54), Bob Cifers (47-48), Walter Kichefski (40, 42), Norm Greeney (34)

46 Will Johnson (12-15), Arnold Harrison (05), Dante Brown (03), Troy Sadowski (97-98), Reggie Harrison (74-77), Warren Bankston (69-73), Chet Anderson (67), Frank Lambert (65-66), Phil King (64), Bob Ferguson (62-63), Bob Coronado (61), Fred Williamson (60-61), Charley Tolar (59), Billy Reynolds (58), Bill Walsh (49-51), Ed Ryan (48), Arthur Albrecht (42)



47 Ron Stanley (06), Scott Shields (99-00), Bruce Jones (87r), Cameron Riley (87), Steve Morse (85), Mel Blount (70-83), Marv Woodson (64-69), Jackie Simpson (61-62), Dick Moegle (60), Izzy Weinstock (37), Ed Matesic (36)

48 Bud Dupree (15), Matt Cushing (00-04), A.J. Ofodile (95), David Little (81), John Rowser (70-73), Gary Ballman (62), Leroy Reed (58), Lionel Reed (56), Joe Gasparella (48,51), Eberle Schultz (42), Jesse Quatse (34)

49 Sean McHugh (08-09), Barron Miles (95), Dwayne Woodruff (79-90), Ralph Anderson (71-72), John Sodaski (70), Lou Harris (68-69), Amos Bullock (66), Bob Sherman (64-65), Ronnie Hall (59), William Bowman (57), Lynn Chandnois (52, 54-56), Charles Ortman (51), Jerry Shipkey (48-49), Bob Thurban (43)

Ryan Shazier (14-15), Larry Foote (02-08, 10-13), Rocky Boiman (09), Earl Holmes (96-01), Reggie Barnes (93), David Little (80-92), Darryl Knox (87r), Tom Graves (79), Jim Clack (69-77), Bill Saul (64, 66-68), John Reger (55-63), Stan Sheriff (54), Melvin Fulwyler (54), George Tarasovic (52), Al Wukits (43), Harold Hinte (42), Nick Studen (42), John Noppenburg (40)

5 Sean Spence (12-15), James Farrior (02-11), Mike Jones (01), Carlos Emmons (96-99), Ed Robinson (94), Chuck Lanza (88-89), Paul Oswald (87), John Lott (87r), Dan Turk (85-86), Loren Toews (73-83), Bob Maples (71), Jim Powell (66), Ken Henson (65), Buzz Nutter (61-64)

52 Mike Webster (74-89), Jim O'Shea (71), Sid Williamson (69), Mike Connelly (68), Gene Breen (65), Jack Klotz (59), George Tarasovic (57-58), Charles Lattimer (54), Ray Graves (43)

Maurkice Pouncey (10-15),
Bruce Davis (08), Clark Haggans
(00-07), Steven Conley (96-98),
Bryan Hinkle (81-93), Dennis Winston
(77-81), Greg Blankenship (76), Ray
Pinney (76), Henry Davis (70-73),
John Campbell (65-69), Ken Kirk (62),
George Tarasovic (56), Theo Grabinski
(40), Byron Haines (37)

54 L.J. Fort (15), Chris Carter (11-13), Andre Frazier (07-09), Rian Wallace (05-06), Mike Schneck (99-04), Donta Jones (95-98), Hardy Nickerson (87-92), Fred Small (85), Craig Bingham (82-84, 87r), Zack Valentine (79-81), Dave LaCrosse (77), Marv Kellum (74-76), Doug Fisher (69-70), Max Messner (64-65), Val Jansante (46-51)

Arthur Moats (14-15), Stevenson Sylvester (10-13), Patrick Bailey (08-09), Marquis Cooper (07), Joey Porter (99-06), Jerry Olsavsky (90-97), Darin Jordan (88), Ken Woodard (87), Dennis Winston (85-86), Rick Donnalley (82-83), Jon Kolb (69-81), Pat Killorin (66), Dan James (60), Buck Grover (59), John Cenci (56), Lou Tepe (55), Tony Momsen (51), Charles Mehelich (46-51), Milt Simington (42)

Anthony Chickillo (15), Jordan Zumwalt (14), LaMarr Woodley (07-13), Chukky Okobi (01-06), Mike Vrabel (98-00), Patrick Scott (95-96), Rico Mack (93-94), Rob McGovern (91), Tyronne Stowe (87), Robin Cole (77-87), Ray Mansfield (68-76), Bob Rowley (63), George Tarasovic (56), Marvin Matuszak (55), Fred Broussard (55), Bill Walsh (51-52, 54), Bob Balog (49-50,51)

Terence Garvin (13-15), Adrian Robinson (12), Mortty Ivy (11), Keyaron Fox (08-10), Clint Kriewaldt (03-07), John Fiala (98-02), Eric Ravotti (94-96), Jerrol Williams (90-92), Mike Merriweather (82-87), Sam Davis (67-79), Art Hunter (65), Ed Beatty (57-61), Jim Taylor (56-57), Dick Flanagan (54-55), Frank Sinkovitz (47-52)

Jack Lambert (74-84), Chuck Allen (70-71), Ed Pine (65), Gail Clark (63), Roger Pillath (60)



Todd Seabaugh (84), Jack Ham (71-82), Ray May (67-69), Lou Levanti (51-52), Paul O'Brien (51)

Greg Warren (05-15), Oliver Ross (00), Anthony Brown (99), Mark Rodenhauser (98), Kendall Gammon (92-95), Brian Blankenship (87-91), Randy Rasmussen (86), Ben McGee (64-72), Rudy Hayes (61), Don Rohrer (60), Dale Dodrill (51-52, 54-59), Paul Salata (51), Leo Nobile (48-49), Ed Michaels (43)

Fernando Velasco (13), Chris Scott (10), Jared Retkofsky (08-09), Sean Mahan (07), Jeff Smith (02), Tom Myslinski (00), Greg Black (95), Tim Simpson (94), Dean Caliguire (91), Charlie Dickey (87r), Blake Wingle (83-85), Tyrone McGriff (80-82), Brian Stenger (69-73), Jerry Mazzanti (67), Eli Strand (66), Fran Mallick (65), Riley Gunnels (65), Ed Meyer (60), Ted Karras (58-59), Marv McFadden (56), Marv Matuszak (55), Lou Tepe (54-55), Dick Miller (52), Gordon Paschka (43)

Daniel McCullers (14-15), Eric Olsen (13), John Malecki (12), Justin Hartwig (08-09), Marvin Philip (06), Roger Duffy (98-01), Tom Myslinski (96-97), Todd Kalis (94), Tunch Ilkin (80-92), Jim Wolf (74-75), Ralph Welzel (66-71), Mike Sandusky (57-65), Art Michalik (55-57), Pete Ladygo (54), Dick Tomlinson (51-52), Steve Suhey (48-49)

Dermontti Dawson (88-00), Robert Washington (87), Pete Rostosky (84-86), Thom Dornbrook (79), Ernie Holmes (72-77), Rod Breedlove (65-67), Art Anderson (63), Pete Perrault (62), Jim Palmer (61), John Perkins (59), Bob Dougherty (58), George Tarasovic (56), Hal Hunter (56), Al Maier (55), Bill Pearman (54), Darrell Hogan (49,51-52), Dick Mace (51)

> JACK **I AMRFRT**

Doug Legursky (15), Nik Embernate (13), Doug Legursky (09-12), Jeff Hartings (01-06), Kenny Davidson (90-93), Jerry Reese (88), Alan Huff (87r), Edmund Nelson (82-87), Steve Furness (72-80), Chuck Hinton (64-71), John Kapele (60-62), Bill Krisher (58-59), Bill Priatko (57), Bill Michael (57), Marv Matuszak (56-57), Don Penza (56), Don Earley (56), Joe Tyrell (55), Rudy Andabaker (52-54), Bryant Meeks (47-48), Clark Goff (40), John Karcis (37)

Al Woods (11-13), Kraig Urbik (09), Jeremy Parquet (07-08), Rich Tylski (00-01), Alan Faneca (98-99), John Jackson (88-97), Jim Boyle (87), Ray Pinney (85-87), Tom Beasley (78-83), Lloyd Voss (66-71), Bob Nichols (65), Tom Bettis (62), John Nisby (57-61), Bob O'Neil (57), Ralph Jecha (56), Wayne Edmonds (56), George Hughes (51-52, 54-55), Louis Allen (51), John Mastrangelo (48)

David DeCastro (12-15), Tony U Hills (08-10), Alan Faneca (98-07), Jim Sweeney (96-99), Tom Newberry (95), Siulagi Palelei (94), Donald Evans (90-93), Mark Behning (86), Ted Petersen (77-83), Bruce Van Dyke (67-73), Myron Pottios (61-63, 65), Dick Campbell (58-60), Aubrey Rozelle (57), Gerald Leahy (57), George Kennard (57), Marv Matuszak (56), John Schweder (54-55), Pete Ladygo (52), Don Samuel (49,51)

Wesley Johnson (14), Levi Brown (13), Kimo von Oelhoffen (00-05), Shar Pourdanesh (99), Jamain Stephens (96-98), Duval Love (92-94), Mike Hinnant (89), Gary Dunn (76, 78-87), Craig Hanneman (72-73), Clarence Washington (69-70), Dick Capp (68), Bob Schmitz (61-64, 66), Earl Butler (60), Claude Billingsley (59), John Nisby (57), Ralph Freeman (57), Jerry Jacobs (56), Nick Feher (55), George Oneskey (55), Truett Smith (52), Enio Conti (43)


Kelvin Beachum (12-15), Chris Kemoeatu (05-11), Keydrick Vincent (01-04), Shar Pourdanesh (00), Brenden Stai (95-99), Lonnie Palelei (93), Mike Withycombe (91), Lorenzo Freeman (87-90), Jeff Lucas (87), L.C. Greenwood (69-81), Mike Magac (65-66), Ron Stehower (60-64), Mike Henry (59), Bob Dougherty (58), Ed Beatty (57), Frank Palmisano (54), John Schweder (51-52), Alex Aurilio (51), Floyd Simpson (51)

69 Brian Arnfelt (13), Hebron Fangupo (12), Jamon Meredith (11), Steve McLendon (10), Jason Capizzi (07-08), Ariel Solomon (91-95), Ben Thomas (88), David Opfar (87), Gabe Rivera (83), Fred Anderson (78), Jerry Hillebrand (68-70), Buck Grover (60), Bob Stark (59), Mike lannucci (56)

70 Ernie Stautner (51-63), Darwin Horn (51)

Clifton Geathers (14), David Snow (13), Chris Scott (11), Flozell Adams (10), Scott Paxson (08), Todd Fordham (03), Larry Tharpe (00), Orpheus Roye (96-99), Dan Fike (93), Tom Ricketts (89-91), Ted Petersen (87r), Emil Boures (83-84), Gordon Gravelle (72-76), Dick Amott (67-70), Charles Bradshaw (61-66), Ken Longenecker (61), Joe Lewis (58-60), John Coyne (56), Frank Kilroy (43)

72 Cody Wallace (13-15), Jonathan Scott (10-11), Darnell Stapleton (07-09), Barrett Brooks (03-05), Wayne Gandy (99-02), Bernard Dafney (96), Leon Searcy (92-95), Buddy Aydelette (87), Ray Snell (84-85), Gerry Mullins (71-79), Joe Greene (69), Fran O'Brien (66-68), Ray Lemek (62-65), Dick Klein (61), Byron Beams (59-60), John Simerson (59), Darrell Dess (58), Bill Schmitt (58), Willie Lee (57), Sid Fournet (57), Bob Gaona (54-57), Earl Murray (52), Alex Smail (52), Paul Lea (51), Dale Dodrill (51), Red Moore (47-49), Ted Doyle (43)



Ramon Foster (09-15), Kendall Simmons (02-08), Chris Combs (00-01), Justin Strzelczyk (90-99), Craig Wolfley (80-89), Rick Druschel (74-75), Rick Sharp (70-71), Ernie Ruple (68-69), Ray Mansfield (63-67), Frank Atkinson (63), John Baker (62), George Balthazar (61), Will Renfro (60), Ray Fisher (59), Fran Holohan (56), Carl Holben (54), Joseph Fagan (54), Frank Letteri (52), Louis Allen (51-52), Darrell Hogan (51), Bill Cregar (48)

74 Chris Hubbard (14-15), Willie Colon (06-12), Jim Jones (04), Chris Sullivan (00), Nolan Harrison (97-99), Terry Long (84-91), Mark Kirchner (83), Ray Pinney (76-82), Dave Reavis (74-75), Tom Keating (73), John Brown (67-71), Riley Gunnels (65-66), Urban Henry (64), Lou Cordileone (62-63), John Kenerson (62), George

Strugar (62), George Denko (61), Frank Varrichione (55-60), John Lapsley (54), Pete Ladygo (52)

75 Joe Greene (69-82), Ken Kortas (65-69), Joe Krupa (56-64), Nick Bolkovac (54), Dick Fugler (52), Jack Gearding (52), George Hays (51), John Schweder (51), Jack Wiley (48-49)

Mike Adams (12-15), Chris Hoke (01-11), Kevin Henry (93-00), Rollin Putzier (88), Jerry Quick (87), Glen Howe (85), John Banaszak (75-81), Glen Ray Hines (73), Burt Askson (71), Mike Haggerty (67, 69-70), Gene Lipscomb (61-62), Ken Longenecker (60), George Belotti (59), Bill McClung (55-58), Pete Ladygo (54-55), Don Tasotti (54), Doug Conaway (52), Tom Brown (42)

Marcus Gilbert (11-15), Dorian Brooks (10), Sunny Harris (09), Marvel Smith (00-08), Kris Farris (99), Will Wolford (96-98), Carlton Haselrig (90-93), Jim Boule (87-88), Mark Smith (87r), Steve August (84), Steve Courson (78-83), Charlie Davis (74-75), Mel Holmes (71-73), Mike Taylor (68-69), Dan James (61-66), Billy Ray Smith (58-60), Tom O'Brien (58), Gus Cifelli (54), Tom Palmer (54-55), John Schweder (52), Walter Szot (52), Ray Mathews (51), Bob Gage (49-50), Paul Davis (48)

Alejandro Villanueva (15), Guy Whimper (13), Max Starks (04-12), Mathias Nkwenti (01-03), Chris Conrad (98-99), Taase Faumui (94-95), Garry Howe (92), Tim Johnson (87-89), Mark Catano (84-85), Dwight White (71-80), Frank Parker (68-69), John Baker (63-67), Dick Loncar (60), Dave Liddick (57), John Muldowney (56), Lou Ferry (52, 54-55), George Nicksich (52), Carl Samuelson (51), Nick DeRosa (51)

Byron Stingily (15), Trai Essex (05-11), Oliver Ross (01-04), Paul Wiggins (97), James Parrish (95), John Rienstra (86-90), Larry Brown (77-84), Larry Gagner (66-69), Lou Michaels (61-63), John Scott (60), Riley Gunnels (59), John Simerson (58), Tom Gulan (57), Dick Murley (56), Jim Emmons (56), Dick Modzelewski (55), Ernie Cheatham (54), Walter Barnes (52), Frank Wydo (47-51), Vic Sears (43)

Plaxico Burress (00-04, 12-13), Limas Sweed (10), Cedrick Wilson (05-07), Matt Cushing (99), Jahine Arnold (96-98), Johnnie Barnes (95), Charles Davenport (92-94), Mark Stock (89), Theo Young (87), Russell Hairston (87r), Warren Seitz (86), Frank Pokorny (85), Wayne Capers (83-84), Joe Fowlkes (60), Jack Butler (51-59), George Hays (51)

Jesse James (15), David Paulson (12-13), Arnaz Battle (10-11), Dallas Baker (08), Sean Morey (04-06), Freddie Milons (03), Marco Battaglia (02), Dan O'Leary (02), Troy Edwards (99-01), Charles Johnson (94-98), Jeff Graham (91-93), Mike Hinnant (88), Lyneal Alston (87), Darrell Nelson (84-85), Paul Skansi (83), Elbie Nickel (48-49,51-57)

Michael Palmer (13-14), Jamie McCoy (12), Weslye Saunders (11), Antwaan Randle El (02-05, 10), Bobby Shaw (99-01), Henry Bailey (98), Yancey Thigpen (92-97), Derek Hill (89-90), John Stallworth (74-87), Dave Williams (73), Dennis Hughes (70-71), John Hilton (65-69), Chuck Logan (64), Tom Miner (58), Bob Gunderman (57), Don Fritz (56), Ed Meadows (55), Pat Brady (55), Joe Zombek (44), Ernie Cheatham (54), Bill Pearman (54), George Hays (52), Henry Minarik (51), Bill Long (49-50)

Heath Miller (05-15), Chris Doering (03-04), Lenzie Jackson (01-02), Kamil Loud (00), Malcolm Johnson (99-00), David Dunn (98), Andre Coleman (98), Corey Holiday (95-97), Louis Lipps (84-91), Melvin Anderson (87), Willie Sydnor (82), Theo Bell (76-80), Barry Pearson (72-73), Don Alley (69), Mike Clark (64-67), John Brown (61), Buddy Dial (59), Dick Lucas (59), Ed Bernet (58), John Nisby (57), Leo Bigbie (57), Fred Glatz (56), Ed Bernet (55), Dewey Brundage (54), Kirk Hinderlider (54), Roger Bradford (54)

Antonio Brown (10-15), Joey Galloway (09), Jerame Tuman (99-07), Harold Bishop (98), Kirk Botkin (96-97), Tracey Greene (95), Walter Rasby (94), Tim Jorden (92-93), Mike Mularkey (89-91), Jeff Markland (88), Danzell Lee (87), Glenn McCombs (86-87), Chris Kolodziejski (84), Randy Grossman (74-80), Chuck Dicus (73), Tony Jeter (66-68), Lee Folkins (65), Buddy Dial (60-63), Gern Nagler (59), R.K. Brown (59), Bill McPeak (51-52, 54-57), Larry Cabrelli (43)

Darrius Heyward-Bey (14), David Johnson (09-13), Nate Washington (05-08), Jay Riemersma (03-04), John Allred (02), Cory Geason (00-01), Mitch Lyons (97-99), Jonathan Hayes (94-96), Craig Keith (93), Russ Campbell (92), Terry O'Shea (89-90), Troy Johnson (88), Calvin Sweeney (80-87), Ernie Pough (76-77), Dave Davis (73), Bob Adams (69-71), Jerry Marion (67), Gary Ballman (63-66), Bob Schnelker (62), Clayton Tave (60), Don Bishop (58-59), Bill Michael (57), Joe O'Malley (55-56), Joe Zombek (54-55), Dick Hensley (52), Val Jansante (51), Fred Smith (51), Tony Bova (43)

Hines Ward (98-11), John Farquhar (96), Damon Mays (95), Eric Green (90-94), Preston Gothard (85-88), Ralph Britt (87r), Gregg Garrity (83-84), Jim Smith (77-82), Reggie Garrett (74-75), Glenn Scolnick (73), J.R. Wilburn (66-70), John Burrell (62-64), Len Burnett (61), Jimmie Orr (58-60), Jon Evans (58), Perry Richards (57), Bob O'Neil (56-57), Ed Meadows (55), Pat O'Donohue (55), Don Fritz (54), Tom Jelley (51-52), Charles Mehelich (51), Carl Samuelson [49,51]

Matt Spaeth (13), Tim Euhus (06), Walter Rasby (04), Mark Bruener (95-03), Craig Keith (94), Adrian Cooper (91-93), Weegie Thompson (84-89), John Rodgers (82-83), Johnny Dirden (81), Jim Mandich (78), Larry Brown (71-76), Roy Jefferson (65-69), Don Larose (64), Glen Glass (62), Harlon Hill (62), John Simko (61), Jack McClairen (55-60), Leo Davis (54)

Darrius Heyward-Bey (15), Emmanuel Sanders (10-13), Jon Dekker (07-08), Matt Kranchick (04), Terance Mathis (02), Tim Baker (01), Courtney Hawkins (97-00), Andre Hastings (93-96), Mark Didio (92), Chris Calloway (90-91), Jason Johnson (89), Joey Clinkscales (87-88), Jessie Britt (86), John Rodgers (84), Craig Dunaway (83), Lynn Swann (74-82), Dave Smith (70-72), Dick Kotite (68), Steve Smith (66), John Powers (61-65), Bob Schnelker (61), Steve Meilinger (61), Gary Chestang (61), Pete Brewster (59-60), Tom Miner (58-59), Hal Smith (58), John Stock (56), George Sulima (52, 54, 56), George Nicksich (51)

Matt Spaeth (14-15), Jerricho Cotchery (11-13), Matt Spaeth (07-10), Lee Mays (02-06), Will Blackwell (97-01), Ernie Mills (91-96), Charles Lockett (87-88), Bennie Cunningham (76-85), John McMakin (72-74), Marsh Cropper (67-69), Jim Kelly (64), Bobby Joe Green (60-61), Tom Barnett (59-60), Dick Lasse (58-59), Perry Richards (57), Jack O'Brien (54-57), Pat Smithwick (52), Ernie Stautner (51), Pete Barbolak (49), Tom Miller (43)

90 Steve McLendon (11-15), Thaddeus Gibson (10), Travis Kirschke (04-09), Erik Flowers (03), Justin Kurpeikis (01-02), Donnel Thompson (00), Reggie Lowe (99), Bill Johnson (95-96), Jeff Zgonina (93-94), Huey Richardson (91-92), Tyronne Stowe (87-90), Steve Apke (87), Bob Kohrs (81-85), George Webster (72-73), Dick Lasse (58), Leon Jamison [58), John Howle [56]

9 Stephon Tuitt (14-15), Nick Williams (13), Brandon Johnson (12), Aaron Smith (99-11), Israel Raybon (96), Kevin Greene (93-95), Craig Veasey (91), Jerrol Williams (89), Gregg Carr (85-88), Dan McBride (56)

92 James Harrison (04-12, 14-15), Hebron Fangupo (13), Jason Gildon (94-03), Elnardo Webster (92), Jerry Olsavsky (89), Michael Minter (87r), Keith Gary (83-88), Larry Aldrich (58), Dom Penza (56)

93 (an Thomas (15), Jason Worilds (11-14), Nick Eason (07-10), Rodney Bailey (06), James Harrison (02), Joel Steed (92-99), Keith Willis (81-87, 89-91), John Stock (56)

94 Lawrence Timmons (07-15), Chad Brown (93-96, 06), Andre Frazier (05), Rodney Bailey (01-03), Jeremy Staat (98-00), Jeff Brady (91), Albert Williams (87r), Terry Echols (84), Dick Murley (56)

95 Jarvis Jones (13-15), Alameda Ta'amu (12), Corbin Bryant (11), Donovan Woods (08-09), Ryan McBean (07), Richard Siegler (06), Marquis Cooper (06), Alonzo Jackson (03-04), Mike Jones (02), Greg Lloyd (88-97), Jackie Cline (87), Xavier Warren (87), John Goodman (81-85)

96 L.T. Walton (15), Cam Thomas (14), Ziggy Hood (09-13), Orpheus Roye (08), Shaun Nua (05), Kendrick Clancy (00-04), Mike Vrabel (97), Brentson Buckner (94-96), Ricky Sutton (93), Jackie Cline (87), Anthony Henton (86, 88)

97 Cameron Heyward (11-15), Jason Worilds (10), Arnold Harrison (06-09), Kendrell Bell (01-04), Chad Kelsay (99),Rod Manuel (97-98), Ray Seals (94-96), Aaron Jones (88-92), Joe Williams (87)

98 Vince Williams (14-15), Casey Hampton (01-12), Ernie Brown (99), Oliver Gibson (95-98), Gerald Williams (86-94)

Caushaud Lyons (15), Brett Keisel (02-14), Levon Kirkland (92-00), A.J. Jenkins (89-90), Darryl Sims (85-86), Avon Riley (87r), Michael Minter (87)



> LAWRENCE TIMMONS

201	.6 - 25th Overall (<mark>2 offens</mark>	ive, 5 defensive)	
Rd	Player	School	Pk(Overall)
1.	Artie Burns (CB)	Miami (Fla.)	25
2.	Sean Davis (S)	Maryland	58
3.	Javon Hargrave (DT)	S. Carolina State	89
4.	Jerald Hawkins (OT)	LSU	123
6.	Travis Feeney (LB)	Washington (Compensatory)	220
7a.	Demarcus Ayers (WR)	Houston	229
7b.	Tyler Matakevich (LB)	Temple	246
201	5 - 15th Overall <mark>(2 offens</mark> i	ive, 6 defensive)	
Rd	Player	School	Pk(Overall)
1.	Bud Dupree (LB)	Kentucky	22
2.	Senquez Golson (CB)	Mississippi	56
3.	Sammie Coates (WR)	Auburn	87
4.	Doran Grant (CB)	Ohio State	121
5.	Jesse James (TE)	Penn State	160
6a.	Leterrius Walton (DE)	Central Michigan	199
6b.	Anthony Chickillo (LB)	Miami	212
		(Compensatory se	election)
7.	Gerod Holliman (S)	Louisville	218
201	.4 - 15th Overall <mark>(4 offens</mark> i	ive, 5 defensive)	
Rd	Player	School	Pk(Overall)
1	Ruan Shazier (LR)	Nhin State	15

2014	- 15th Overall (4 offensive,	5 defensive)	
Rd	Player	School Pk(0	verall)
1.	Ryan Shazier (LB)	Ohio State	15
2.	Stephon Tuitt (DE)	Notre Dame	46
3.	Dri Archer (WR/RB)	Kent State	97
		(Compensatory selection)
4.	Martavis Bryant (WR)	Clemson	118
5a.	Shaquille Richardson (CB)	Arizona	157
5b.	Wesley Johnson (OL)	Vanderbilt	173
		(Compensatory selection)
6a.	Jordan Zumwalt (LB)	UCLÁ	192
6b.	Daniel McCullers (DL)	Tennessee	215
		(Compensatory selection)
7.	Rob Blanchflower (TE)	Massachusetts	230
	1746 Ossamil (4. 11		

2013 - 17th Overall (4 offensive, 5 defensive)				
Player	School Pk(Overall)		
Jarvis Jones (LB)	Georgia	17		
Le'Veon Bell (RB)	Michigan State	48		
Markus Wheaton (WR)	Oregon State	79		
Shamarko Thomas (S)	Syracuse*	111		
Landry Jones (QB)	Oklahoma	115		
Terry Hawthorne (CB)	Illinois	150		
Justin Brown (WR)	Oklahoma	186		
Vince Williams (LB)	Florida State	206		
	(Compensatory selection	in)		
Nick Williams (DT)	Samford	223		
*Acquired 14th pick in the fourth round (111th overall) via a trade with				
	Player Jarvis Jones (LB) Let'Veon Bell (RB) Markus Wheaton (WR) Shamarko Thomas (S) Landry Jones (DB) Terry Hawthorne (CB) Justin Brown (WR) Vince Williams (LB) Nick Williams (DT) red 14th pick in the fourth round (-	Player School Pk(Jarvis Jones [LB] Georgia Let'veon Bell [RB] Michigan State Markus Wheaton [WR] Oregon State Shamarko Thomas [S] Syracuse* Jandry Jones (IB) Oklahoma Terry Hawthorne (CB) Illinois Justin Brown [WR] Oklahoma Vince Williams (LB) Florida State (Compensatory selectic Nick Williams [DT] Samford		

Cleveland. The Steelers traded their 2014 third-round selection to Cleveland in return.

2012 - 24th Overall (6 offensive, 3 defensive)			
Rd	Player	School Pk(0	verall)
1.	DeCastro, David (OG)	Stanford	24
2.	Adams, Mike (OT)	Ohio State	56
3.	Spence, Sean (LB)	Miami (Fla.)	86
4.	Ta'amu, Alameda (DT)	Washington*	109
5.	Rainey, Chris (RB)	Florida	159
7a.	Clemons, Toney (WR)	Colorado	231
7b.	Paulson, David (TE)	Oregon	240
		(Compensatory selection	n)
7c.	Frederick, Terrence (CB)	Texas A&M	246
		(Compensatory selection	n)
7d.	Beachum, Kelvin (OG)	SMU	248
		(Compensatory selection	
* Traded original fourth round calection (110th overall) and givth round se			

Traded original fourth-round selection (119th overall) and sixth-round selection (193rd overall) to Washington in return for the 109th overall pick

2011 - 31st Overall (3 offensive, 4 defensive)				
Rd	Player	School	Pk(Overall)	
1.	Heyward, Cameron (DE)	Ohio State	31	
2.	Gilbert, Marcus (OT)	Florida	63	
3.	Brown, Curtis (CB)	Texas	95	
4.	Allen, Cortez (CB)	The Citadel	128	
5.	Carter, Chris (LB)	Fresno State	162	
6.	Williams, Keith (OG)	Nebraska	196	
7.	Batch, Baron (RB)	Texas Tech	232	
2010 - 18th Overall (5 offensive 5 defensive)				

7.	Batch, Baron (RB)	Texas Tech	232	
2010	- 18th Overall (<mark>5</mark> offensive,	5 defensive)		
Rd	Player	School Pk(Ove	erall)	
1.	Pouncey, Maurkice (C)	Florida	18	
2.	Worilds, Jason (LB)	Virginia Tech	52	
3.	Sanders, Emmanuel (WR)	Southern Methodist	82	
4.	Gibson, Thaddeus (DE)	Ohio State	116	
5a.	Scott, Chris (OT)	Tennessee	151	
5b.	Butler, Crezdon (CB)	Clemson	164	
		(Compensatory selection)		
5c.	Sylvester, Stevenson (LB)	Utah	166	
		(Compensatory selection)		
6a.	Dwyer, Jonathan (RB)	Georgia Tech	188	
6b.	Brown, Antonio (WR)*	Central Michigan	195	
7.	Worthington, Doug (DT)	Ohio State	242	
		(Compensatory selection)		
* A in- data - 1054b lastina and CD Data - Maffeddan Crass Adena - in-				

Acquired the 195th selection and CB Bryant McFadden from Arizona in exchange for the Steelers' 155th overall selection.

** Pittsburgh traded its seventh-round pick (225th overa	II) to Tampa Bay for
QB Byron Leftwich.	

200	2009 - 32nd Overall (5 offensive, 4 defensive)				
Rd	Player	School	Pk(Overall)		
1.	Hood, Evander "Ziggy" (DE/DT)	Missouri	32		
2.	Choice to Denver				
3a.	Urbik, Kraig (OG)	Wisconsin (Choice from Denve	79 er)		
3b.	Wallace, Mike (WR)	Mississippi (Choice from Denve	84 er)		
3c.	Lewis, Keenan (CB)	Oregon State	96		
4.	Choice to Denver				
5a.	Burnett, Joe (CB)	Central Florida	168		
5b.	Summers, Frank (RB/FB)	UNLV (Compensatory se	169 lection)		
6.	Harris, Ra'Shon "Sunny" (DT)	Oregon	205		
7a.	Shipley, A.Q. (C)	Penn State (Choice from Tamp	226 a Bay)		
7b.	Johnson, David (TE)	Arkansas State	241		
200	2008 - 23rd Overall (4 offensive, 3 defensive)				

	, ,,	(Choice from Tam	pa Bay)	
7b.	Johnson, David (TE)	Arkansas State	241	
200	18 - 23rd Overall <mark>(4 offens</mark> i	ve, 3 defensive)		
Rd	Player	School	Pk(Overall)	
1.	Mendenhall, Rashard (RB)	Illinois	23	
2.	Sweed, Limas (WR)	Texas	53	
3.	Davis, Bruce (LB)	UCLA	88	
4.	Hills, Tony (OL)	Texas*	130	
5.	Dixon, Dennis (QB)	Oregon	156	
6a.	Humpal, Mike (LB)	lowa	188	
6b.	Mundy, Ryan (S)	West Virginia	194	
7.	Choice to Atlanta	•		
Traded from 123rd to 130th with the NY Giants Received Giants' 6th				

round choice

2007 - 15th Overall (3 offensive, 4 defensive, I punter)			
Rd	Player	School Pk	(Overall)
1.	Timmons, Lawrence (LB)	Florida State	15
2.	Woodley, LaMarr (LB)	Michigan	46
3.	Spaeth, Matt (TE)	Minnesota	77
4a.	Sepulveda, Daniel (P)	Baylor*	112
4b.	McBean, Ryan (DE)	Oklahoma State (Compensatory select	132 ion)
5a.	Stephenson, Cameron (OG)	Rutgers	156
5b.	Gay, William (CB)	Louisville (Compensatory select	170 ion)
6.	Choice to Green Bay		
7.	Baker, Dallas (WR)	Florida	277

^{*} Acquired via a trade with Green Bay for Steelers' 4th and 6th round picks.

Rd	Player	School	Pk(Overall)
1.	Holmes, Santonio (WR)	Ohio State *	25
2.	Choice to Minnesota		
3a.	Smith, Anthony (FS)	Syracuse (Choice from Min	83 nesota)
3b.	Reid, Willie (WR)	Florida State (Choice from Min	95 nesota)
4a.	Colon, Willie (OT)	Hofstra (Compensatory s	131 selection)
4b.	Harris, Orien (DE)	Miami (Fla.) (Compensatory s	133 selection)
5a.	Jacobs, Omar (QB)	Bowling Green	164
5b.	Davis, Charles (TE)	Purdue (Compensatory s	167 selection)
6.	Philip, Marvin (C)	California	201
7. Trade	Humes, Cedric (RB) I up to 25th from 32nd with N.Y.	Virginia Tech Giants	240

200	2005 - 30th Overall (5 offensive, 3 defensive)			
Rd	Player	School	Pk(Overall)	
1.	Miller, Heath (TE)	Virginia	30	
2.	McFadden, Bryant (CB)	Florida State	62	
3.	Essex, Trai (OT)	Northwestern	93	
4.	Gibson, Fred (WR)	Georgia	131	
5.	Wallace, Rian (LB)	Temple	166	
6.	Kemoeatu, Chris (OG)	Utah	204	
7a.	Nua, Shaun (DE)	Brigham Young (Choice from Care	228 olina)	
7b.	Herron, Noah (RB)	Northwestern	244	
200/ 11th Overell (E. Marrier O. defending)				

Rd	Player	School	Pk(Overall
1.	Roethlisberger, Ben (QB)	Miami (OH)	1:
	Colclough, Ricardo (CB)	Tusculum*	31
	Starks, Max (OT)	Florida	7
ŀ.	Choice to Indianapolis		
	Adibi, Nathaniel (LB)	Virginia Tech	14
a.	Lacy, Bo (OT)	Arkansas	17
b.	Kranchick, Matt (TE)	Penn State (Choice from St. L	19: Louis)
C.	Caylor, Drew (C/LS)	Stanford (Choice from Nev	19: w England)
	Taylor, Eric (DE)	Memphis	217

200	03 - 27th Overall <mark>(2</mark> offen	isive, 3 defensive)	
Rd	Player	School	Pk(Overall)
1.	Polamalu, Troy (S)	USC*	16
2.	Jackson, Alonzo (LB)	Florida State	59
3.	Choice to Kansas City		
4.	Taylor, Ivan "Ike" (CB)	Louisiana-Lafa	yette 125
5.	St. Pierre, Brian (QB)	Boston College	163
6.	Choice to Kansas City	•	
7.	Wall, J.T. (FB)	Georgia	242
* Trade	d up to 16th from 27th with K	ansas City	

ı	2001	2 - 30th Overall <mark>(4 offensive</mark>	, 4 defensive)	
	Rd	Player	School P	k(Overall)
	1.	Simmons, Kendall (OG)	Auburn	30
	2.	Randle El, Antwaan (WR)	Indiana	62
	3.	Hope, Chris (S)	Florida State	94
	4.	Foote, Larry (LB)	Michigan	128
	5.	Haynes, Verron (FB)	Georgia	166
	6.	Mays, Lee (WR)	UTEP	202
	7a.	Glover, LaVar (CB)	Cincinnati (Compensatory selec	212 ction)
	7b.	Keisel, Brett (DE)	Brigham Young	242

Rd	Player	School	Pk(Overall)
1.	Hampton, Casey (DT)	Texas*	19
2.	Bell, Kendrell (LB)	Georgia **	39
		(Choice from Ne	ew England)
3.	Forfeited		
4.	Nkwenti, Mathias (OT)	Temple *	111
		(Choice from N.)	Y. Jets)
5.	Okobi, Chukky (C/OG)	Purdue	146
6a.	Bailey, Rodney (DE)	Ohio State *	181
	•	(Choice from N.)	Y. Jets)
6b.	Knight, Roger (LB)	Wisconsin	182
7.	Taylor, Chris (WR)	Texas A&M	218
Trade	d from 16th to 19th with N.Y. Je	ets. Also received Jet	s' 4th and 6th
	choices.		
* Trade	ed 50th and 112th picks to Ne	w England for their 3	19th nick

** Traded 50th and 112th pic	ks to New England	for their 39th p	oio
------------------------------	-------------------	------------------	-----

200	10 - 8th Overall <mark>(4 offens</mark> i	ive, 5 defensive)	
Rd	Player	School	Pk(Overall)
1.	Burress, Plaxico (WR)	Michigan State	8
2.	Smith, Marvel (DT)	Arizona State	38
3a.	Clancy, Kendrick (DE)	Mississippi	72
3b.	Poteat, Hank (CB)	Pittsburgh (Choice from Oakle	77 and)
4.	Farmer, Danny (WR)	UCLA	103
5a.	Haggans, Clark (LB)	Colorado State	137
5b.	Martin, Tee (QB)	Tennessee (Compensatory se	163 election)
6a.	Combs, Chris (DT)	Duke	173
6b.	Gavadza, Jason (TE)	Kent State (Compensatory se	204 election)
7.	Choice to Washington	. ,	-

Rd	Player	School	Pk(Overa	all)
1.	Edwards, Troy (WR)	Louisiana Tech		13
2a.	Choice to Minnesota			
b.	Shields, Scott (S)	Weber State (Choice from Mir	nnesota)	59
a.	Porter, Joey (LB)	Colorado State (Choice from Wo	shington)	73
b.	Farris, Kris (T)	UCLA	•	74
С.	Zereoue, Amos (RB)	West Virginia (Compensatory	selection)	95
	Smith, Aaron (DE)	Northern Color	ado 1	109
a.	Tuman, Jerame (TE)	Michigan (Choice from Inc	_	136
b.	Choice to Oakland			
ic.	Johnson, Malcolm (WR)	Notre Dame (Compensatory	_	166
i	Choice to N.Y. Jets			
'a.	Dingle, Antonio (DT)	Virginia (Choice from Sai	_	214
b.	Kelsay, Chad (LB)	Nebraska	2	219
C.	Brown, Kris (K)	Nebraska (Choice from Aria	_	228

Rd	Player	School Pk(Ov	erall]
1.	Faneca, Alan (G)	LSU	26
2a.	Staat, Jeremy (DE)	Arizona State (Choice from Philadelphia)	41
2a.	Choice to N.Y. Jets		
За.	Conrad, Chris (T)	Fresno State (Choice from San Diego)	66
3b.	Choice to N.Y. Jets		
3c.	Ward, Hines (WR)	Georgia (Compensatory selection)	92
4a.	Townsend, Deshea (CB)	Alabama	117
4b.	King, Carlos (RB)	North Carolina State (Compensatory selection)	123
5a.	Simmons, Jason (CB)	Arizona State	137
5b.	Choice to N.Y. Jets		
6a.	Fuamatu-Ma'afala, Chris (RB)	Utah	178
6b.	Olson, Ryan (LB)	Colorado (Compensatory selection)	186
7a.	Choice to San Fransisco		
7b.	Rubio, Angel (DE)	Southeast Missouri State (Compensatory selection)	221

90	97 - 24th Overall <mark>(4 offens</mark> i	ive, 4 defensive)		199	12 - 11th Overall <mark>(8</mark> offensiv	re, 6 defensive)	
1	Player	School Pk(Ov	erall)	Rd	Player	School Pk(Ov	eral
	Scott, Chad (DB)	Maryland	24	1.	Searcy, Leon (T)	Miami (FL)	1
	Blackwell, Will (WR)	San Diego State	53	2.	Kirkland, Levon (LB)	Clemson	3
а.	Wiggins, Paul (T)	Oregon	82	3.	Steed, Joel (NT)	Colorado	6
).	Vrabel, Mike (DE)	Ohio State	91	4.	Davenport, Charles (WR)	North Carolina State	9
	,	(Compensatory selection)		5.	Haller, Alan (DB)	Michigan State	12
	Choice to Miami	, , , ,		6.	Choice to San Francisco	0	
	Jones, George (RB)	San Diego State	154	7a.	Campbell, Russ (TE)	Kansas State	17
а.	Porter, Daryl (DB)	Boston College	186	7b.	Graham, Scottie (RB)	Ohio State	18
٥.	Manuel, Rod (DE)	Oklahoma	199		,,,,,,,,,,,,,,,,,,,,,,,,,,,,,,,,,,,,,,,	(Choice from San Fransisc	
		(Compensatory selection)		8a.	Perry, Darren (DB)	Penn State	20
	Adams, Michael (WR)	Texas	223			(Choice from Green Bay)	
	. ,			8b.	Ismail, Hesham (G)	Florida	20
99	16 - 29th Overall <mark>(4 offens</mark> i	ive, 5 defensive)		8c.	Williams, Nate (DT)	Mississippi State	2:
1	Plauer	School Pk(Ov				(Choice from San Fransisc	
	•			9.	Webster, Elnardo (LB)	Rutgers	23
	Stephens, Jamain (T)	North Carolina A&T	29	10.	Saunders, Mike (RB)	lowa	21
	Choice to St. Louis		70	11.	Gammon, Kendall (G)	Pittsburg State	29
١.	Conley, Steve (LB)	Arkansas	72	12.	Benton, Cornelius (QB)	Connecticut	3
	111111111111111111111111111111111111111	(Choice from St. Louis)			Benton, comenas (45)	comiconcat	-
).	Witman, Jon (RB)	Penn State	92	199	1 - 15th Overall (7 offensiv	re, 5 defensive)	
ì.	Holmes, Earl (LB)	Florida A&M	126				
١.	Arnold, Jahine (WR)	Fresno State	132	Rd	Player	School Pk(Ov	
		(Compensatory selection)		1.	Richardson, Huey (DE)	Florida	
	Raybon, Israel (DE)	North Alabama	163	2.	Graham, Jeff (WR)	Ohio State	
	Roye, Orpheus (DE)	Florida State	200	3.	Mills, Ernie (WR)	Florida	
	Fischer, Spence (QB)	Duke	203	4a.	Walker, Sammy (DB)	Texas Tech	
		(Compensatory selection)				(Choice from Denver)	
	Emmons, Carlos (LB)	Arkansas State	242	4b.	Choice to L.A. Raiders		
				4c.	Cooper, Adrian (TE)	Oklahoma	1
1	95 - 27th Overall (4 offensi	ive, 5 defensive, 1 kicker)				(Choice from Washington	n)
1	Player	School Pk(Ov	erall)	5.	Choice to San Diego		
	Bruener, Mark (TE)	Washington	27	6.	Thompson, Leroy (RB)	Penn State	1
	Stewart, Kordell (QB)	Colorado	60	7.	Jones, Andre (LB)	Notre Dame	1
		Nebraska	91	8.	Dingman, Dean (G)	Michigan	2
	Stai, Brenden (G) Gibson, Oliver (DE)	Notre Dame	120	9.	McGonnigal, Bruce (TE)	Virginia	2
	GIDSUII, UIIVEI (DE)			10.	Solomon, Ariel (T)	Colorado	2
	(1.0)	(Choice from New England		11.	Thomas, Efrum (DB)	Alabama	29
ο.	Jones, Donta (LB)	Nebraska	125	12.	Brady, Jeff (LB)	Kentucky	3
э.	Flowers, Lethon (DB)	Georgia Tech	151		5144g;5011 (25)	nemacng	٠.
	D 1 (DD)	(Choice from Chicago)	161	199	10 - 21st Overall (7 offensiv	ve. 6 defensive)	
).	Brown, Lance (DB)	Indiana	199	Rd	· · · · · · · · · · · · · · · · · · ·		
ı.	Miles, Barron (DB)	Nebraska UNLV	235	1a.	Player	School Pk(Ov	era
).	Bailey, Henry (WR)	UNLV USC	235	1a. 1b.	Choice to Dallas	1.9	
١.	Ford, Cole (K)		241	ID.	Green, Eric (TE)	Liberty	, ;
		(Compensatory selection)		2	D :1 1/ (DE)	(Choice from Minnesota)	١.
o c	34 - 17th Overall (<mark>5</mark> offensi	vo E defensivo)		2.	Davidson, Kenny (DE)	LSU	
7				3a.	O'Donnell, Neil (QB)	Maryland	
ı	Player	School Pk(Ov	erall)	3b.	Veasey, Craig (DT)	Houston	, :
	Johnson, Charles (WR)	Colorado	17			(Choice from San Fransisc	
	Buckner, Brentson (DE)	Clemson	50	4.	Calloway, Chris (WR)	Michigan	
	Gildon, Jason (LB)	Oklahoma State	88	5.	Foster, Barry (RB)	Arkansas	1
		(Choice from Minnesota)		6.	Heard, Ron (WR)	Bowling Green	1
	Morris, Bam (RB)	Texas Tech	91	7.	Grayson, Dan (LB)	Washington State	1
				8.	Dunbar, Karl (DT)	LSU	2
			122				2
	Faumui, Ta'ase (DE)	Hawaii	122 140	9.	Jones, Gary (DB)	Texas A&M	
		Hawaii Michigan State	122 140	9. 10.	Jones, Gary (DB) Miles, Eddie (LB)	Minnesota	2
	Faumui, Ta'ase (DE) Bell, Myron (DB)	Hawaii Michigan State (Choice from Chicago)	140	9. 10. 11.	Jones, Gary (DB)		2
	Faumui, Ta'ase (DE) Bell, Myron (DB) Brown, Gary (T)	Hawaii Michigan State (Choice from Chicago) Georgia Tech	140 148	9. 10.	Jones, Gary (DB) Miles, Eddie (LB)	Minnesota	2
	Faumui, Ta'ase (DE) Bell, Myron (DB) Brown, Gary (T) Miller, Jim (QB)	Hawaii Michigan State (Choice from Chicago) Georgia Tech Michigan State	140 148 178	9. 10. 11. 12.	Jones, Gary (DB) Miles, Eddie (LB) Strzelczyk, Justin (T) Bell, Richard (RB)	Minnesota Maine Nebraska	2
	Faumui, Ta'ase (DE) Bell, Myron (DB) Brown, Gary (T)	Hawaii Michigan State (Choice from Chicago) Georgia Tech Michigan State Penn State	140 148	9. 10. 11. 12.	Jones, Gary (DB) Miles, Eddie (LB) Strzelczyk, Justin (T)	Minnesota Maine Nebraska	2
	Faumui, Ta'ase (DE) Bell, Myron (DB) Brown, Gary (T) Miller, Jim (DB) Ravotti, Eric (LB)	Hawaii Michigan State (Choice from Chicago) Georgia Tech Michigan State Penn State (Choice from Minnesota)	148 178 180	9. 10. 11. 12.	Jones, Gary (DB) Miles, Eddie (LB) Strzelczyk, Justin (T) Bell, Richard (RB)	Minnesota Maine Nebraska 2, <mark>8 defensive</mark>)	2 3
	Faumui, Ta'ase (DE) Bell, Myron (DB) Brown, Gary (T) Miller, Jim (QB)	Hawaii Michigan State (Choice from Chicago) Georgia Tech Michigan State Penn State	140 148 178	9. 10. 11. 12. 198	Jones, Gary (DB) Miles, Eddie (LB) Strzelczyk, Justin (T) Bell, Richard (RB) 19 - 7th Overall (5 offensive	Minnesota Maine Nebraska 2, 8 defensive) School Pk(Ov	2 3
	Faumui, Ta'ase (DE) Bell, Myron (DB) Brown, Gary (T) Miller, Jim (DB) Ravotti, Eric (LB) Abrams, Brice (RB)	Hawaii Michigan State (Choice from Chicago) Georgia Tech Michigan State Penn State (Choice from Minnesota) Michigan State	148 178 180	9. 10. 11. 12. 198 Rd 1a.	Jones, Gary (DB) Miles, Eddie (LB) Strzelczyk, Justin (T) Bell, Richard (RB) 9 - 7th Overall (5 offensive Player Worley, Tim (RB)	Minnesota Maine Nebraska 8 defensive School Georgia	2 3 vera
	Faumui, Ta'ase (DE) Bell, Myron (DB) Brown, Gary (T) Miller, Jim (OB) Ravotti, Eric (LB) Abrams, Brice (RB) 33 - 23rd Overall (4 offens	Hawaii Michigan State (Choice from Chicago) Georgia Tech Michigan State Penn State (Choice from Minnesota) Michigan State	140 148 178 180 209	9. 10. 11. 12. 198	Jones, Gary (DB) Miles, Eddie (LB) Strzelczyk, Justin (T) Bell, Richard (RB) 19 - 7th Overall (5 offensive	Minnesota Maine Nebraska 2, 8 defensive) School Pk(On Georgia Pittsburgh	2 2 3 /era
	Faumui, Ta'ase (DE) Bell, Myron (DB) Brown, Gary (T) Miller, Jim (DB) Ravotti, Eric (LB) Abrams, Brice (RB) 13 - 23rd Overall (4 offens) Player	Hawaii Michigan State (Choice from Chicago) Georgia Tech Michigan State Penn State (Choice from Minnesota) Michigan State ive, 6 defensive) School Pk(Ovi	140 148 178 180 209	9. 10. 11. 12. 198 Rd 1a. 1b.	Jones, Gary (DB) Miles, Eddie (LB) Strzelczyk, Justin (T) Bell, Richard (RB) 19 - 7th Overall (5 offensive Player Worley, Tim (RB) Ricketts, Tom (T)	Minnesota Maine Nebraska 2, 8 defensive) School Pk(Ov Georgia Pittsburgh (Choice from Minnesota)	2 3 vera
	Faumui, Ta'ase (DE) Bell, Myron (DB) Brown, Gary (T) Miller, Jim (OB) Ravotti, Eric (LB) Abrams, Brice (RB) 23 - 23rd Overall (4 offens) Player Figures, Deon (DB)	Hawaii Michigan State (Choice from Chicago) Georgia Tech Michigan State Penn State (Choice from Minnesota) Michigan State ive, 6 defensive) School Pk(Ovi Colorado	140 148 178 180 209 erall) 23	9. 10. 11. 12. 198 Rd 1a. 1b.	Jones, Gary (DB) Miles, Eddie (LB) Strzelczyk, Justin (T) Bell, Richard (RB) 9 - 7th Overall (5 offensive Player Worley, Tim (RB) Ricketts, Tom (T) Lake, Carnell (S)	Minnesota Maine Nebraska 2, 8 defensive) School Pk(Ov Georgia Pittsburgh (Choice from Minnesota) UCLA	2 3 vera
	Faumui, Ta'ase (DE) Bell, Myron (DB) Brown, Gary (T) Miller, Jim (DB) Ravotti, Eric (LB) Abrams, Brice (RB) 13 - 23rd Overall (4 offens) Player	Hawaii Michigan State (Choice from Chicago) Georgia Tech Michigan State Penn State (Choice from Minnesota) Michigan State ive, 6 defensive) School Pk(Ovi Colorado	140 148 178 180 209	9. 10. 11. 12. 198 Rd 1a. 1b.	Jones, Gary (DB) Miles, Eddie (LB) Strzelczyk, Justin (T) Bell, Richard (RB) 19 - 7th Overall (5 offensive Player Worley, Tim (RB) Ricketts, Tom (T) Lake, Carnell (S) Hill, Derek (WR)	Minnesota Maine Nebraska 8, 8 defensive) School Pk(Ov Georgia Pittsburgh (Choice from Minnesota) UCLA Arizona	2 3 vera
	Faumui, Ta'ase (DE) Bell, Myron (DB) Brown, Gary (T) Miller, Jim (DB) Ravotti, Eric (LB) Abrams, Brice (RB) 33 - 23rd Overall (4 offens) Player Figures, Deon (DB) Brown, Chad (LB)	Hawaii Michigan State (Choice from Chicago) Georgia Tech Michigan State Penn State (Choice from Minnesota) Michigan State ive, 6 defensive) School Pk(Ovi Colorado	140 148 178 180 209 erall) 23	9. 10. 11. 12. 193: Rd 1a. 1b. 2. 3.	Jones, Gary (DB) Miles, Eddie (LB) Strzelczyk, Justin (T) Bell, Richard (RB) 19 - 7th Overall (5 offensive Player Worley, Tim (RB) Ricketts, Tom (T) Lake, Carnell (S) Hill, Derek (WR) Williams, Jerol (LB)	Minnesota Maine Nebraska 2, 8 defensive) School Pk(0) Georgia Pittsburgh (Choice from Minnesota) UCLA Arizona Purdue	2 2 3 /era
	Faumui, Ta'ase (DE) Bell, Myron (DB) Brown, Gary (T) Miller, Jim (OB) Ravotti, Eric (LB) Abrams, Brice (RB) 23 - 23rd Overall (4 offens) Player Figures, Deon (DB)	Hawaii Michigan State (Choice from Chicago) Georgia Tech Michigan State Penn State (Choice from Minnesota) Michigan State ive, 6 defensive) School Pk(Ovi Colorado	140 148 178 180 209 erall) 23 44	9. 10. 11. 12. 198 Rd 1a. 1b. 2. 3. 4.	Jones, Gary (DB) Miles, Eddie (LB) Strzelczyk, Justin (T) Bell, Richard (RB) 19 - 7th Overall (5 offensive Player Worley, Tim (RB) Ricketts, Tom (T) Lake, Carnell (S) Hill, Derek (WR) Williams, Jerrol (LB) Arnold, David (S)	Minnesota Maine Nebraska 2, 8 defensive) School Pk(Ov Georgia Pittsburgh (Choice from Minnesota) UCLA Arizona Purdue Michigan	2 2 3 vera
	Faumui, Ta'ase (DE) Bell, Myron (DB) Brown, Gary (T) Miller, Jim (OB) Ravotti, Eric (LB) Abrams, Brice (RB) 33 - 23rd Overall (4 offens) Player Figures, Deon (DB) Brown, Chad (LB) Choice to Indianapolis	Hawaii Michigan State (Choice from Chicago) Georgia Tech Michigan State Penn State (Choice from Minnesota) Michigan State ive, 6 defensive) School Pk(Ovi Colorado Colorado (Choice from Indianapolis)	140 148 178 180 209 erall) 23	9. 10. 11. 12. 198 Rd 1a. 1b. 2. 3. 4. 5. 6.	Jones, Gary (DB) Miles, Eddie (LB) Strzelczyk, Justin (T) Bell, Richard (RB) 19 - 7th Overall (5 offensive Player Worley, Tim (RB) Ricketts, Tom (T) Lake, Carnell (S) Hill, Derek (WR) Williams, Jerrol (LB) Arnold, David (S) Stock, Mark (WR)	Minnesota Maine Nebraska 8, 8 defensive) School Pk (Or Georgia Pittsburgh (Choice from Minnesota) UCLA Arizona Purdue Michigan Virginia Military	2 2 3 /era
	Faumui, Ta'ase (DE) Bell, Myron (DB) Brown, Gary (T) Miller, Jim (DB) Ravotti, Eric (LB) Abrams, Brice (RB) 33 - 23rd Overall (4 offens Player Figures, Deon (DB) Brown, Chad (LB) Choice to Indianapolis Hastings, Andre (WR)	Hawaii Michigan State (Choice from Chicago) Georgia Tech Michigan State Penn State (Choice from Minnesota) Michigan State ive, 6 defensive) School Colorado (Choice from Indianapolis) Georgia	140 148 178 180 209 erall) 23 44	9. 10. 11. 12. 198 Rd 1a. 1b. 2. 3. 4. 5. 6. 7.	Jones, Gary (DB) Miles, Eddie (LB) Strzelczyk, Justin (T) Bell, Richard (RB) 9 - Tth Overall (5 offensive Player Worley, Tim (RB) Ricketts, Tom (T) Lake, Carnell (S) Hill, Derek (WR) Williams, Jerrol (LB) Arnold, David (S) Stock, Mark (WR) Johnson, D.J. (CB)	Minnesota Maine Nebraska 2, 8 defensive) School Pk(0) Georgia Pittsburgh (Choice from Minnesota) UCLA Arizona Purdue Michigan Virginia Military Kentucky	2 2 3 /era 1 1
	Faumui, Ta'ase (DE) Bell, Myron (DB) Brown, Gary (T) Miller, Jim (DB) Ravotti, Eric (LB) Abrams, Brice (RB) 13 - 23rd Overall (4 offens) Player Figures, Deon (DB) Brown, Chad (LB) Choice to Indianapolis Hastings, Andre (WR) Henry, Kevin (DE)	Hawaii Michigan State (Choice from Chicago) Georgia Tech Michigan State Penn State (Choice from Minnesota) Michigan State ive, 6 defensive) School Pk[Ov. Colorado Colorado (Choice from Indianapolis) Georgia Mississippi State	140 148 178 180 209 erall) 23 44 76 108	9. 10. 11. 12. 198 Rd 1a. 1b. 2. 3. 4. 5. 6. 7.	Jones, Gary (DB) Miles, Eddie (LB) Strzelczyk, Justin (T) Bell, Richard (RB) 19 - 7th Overall (5 offensive Player Worley, Tim (RB) Ricketts, Tom (T) Lake, Carnell (S) Hill, Derek (WR) Williams, Jerrol (LB) Arnold, David (S) Stock, Mark (WR) Johnson, D.J. (CB) Asbeck, Chris (NT)	Minnesota Maine Nebraska 2, 8 defensive) School Pk(Ov Georgia Pittsburgh (Choice from Minnesota) UCLA Arizona Purdue Michigan Virginia Military Kentucky Cincinnati	2 2 3 /era 1 1 1 2
	Faumui, Ta'ase (DE) Bell, Myron (DB) Brown, Gary (T) Miller, Jim (OB) Ravotti, Eric (LB) Abrams, Brice (RB) O3 - 23rd Overall (4 offens) Player Figures, Deon (DB) Brown, Chad (LB) Choice to Indianapolis Hastings, Andre (WR) Henry, Kevin (DE) Palelei, Lonnie (G)	Hawaii Michigan State (Choice from Chicago) Georgia Tech Michigan State Penn State (Choice from Minnesota) Michigan State ive, 6 defensive) School Pk(Ov. Colorado Colorado (Choice from Indianapolis) Georgia Mississippi State UNLV	140 148 178 180 209 erall) 23 44 76 108 135	9. 10. 11. 12. 198 Rd 1a. 1b. 2. 3. 4. 5. 6. 7.	Jones, Gary (DB) Miles, Eddie (LB) Strzelczyk, Justin (T) Bell, Richard (RB) 9 - Tth Overall (5 offensive Player Worley, Tim (RB) Ricketts, Tom (T) Lake, Carnell (S) Hill, Derek (WR) Williams, Jerrol (LB) Arnold, David (S) Stock, Mark (WR) Johnson, D.J. (CB)	Minnesota Maine Nebraska 2, 8 defensive) School Pk(0) Georgia Pittsburgh (Choice from Minnesota) UCLA Arizona Purdue Michigan Virginia Military Kentucky	2 2 3 /era 1 1 1 2
	Faumui, Ta'ase (DE) Bell, Myron (DB) Brown, Gary (T) Miller, Jim (DB) Ravotti, Eric (LB) Abrams, Brice (RB) 13 - 23rd Overall (4 offens) Player Figures, Deon (DB) Brown, Chad (LB) Choice to Indianapolis Hastings, Andre (WR) Henry, Kevin (DE)	Hawaii Michigan State (Choice from Chicago) Georgia Tech Michigan State Penn State (Choice from Minnesota) Michigan State Ver, 6 defensive) School Pk(Ov. Colorado Colorado (Choice from Indianapolis) Georgia Mississippi State UNLV Mississispipi State	140 148 178 180 209 erall) 23 44 76 108	9. 10. 11. 12. 198 Rd 1a. 1b. 2. 3. 4. 5. 6. 7.	Jones, Gary (DB) Miles, Eddie (LB) Strzelczyk, Justin (T) Bell, Richard (RB) P3 - 7th Overall (5 offensive Player Worley, Tim (RB) Ricketts, Tom (T) Lake, Carnell (S) Hill, Derek (WR) Williams, Jerrol (LB) Arnold, David (S) Stock, Mark (WR) Johnson, D. J. (CB) Asbeck, Chris (NT) Jenkins, A. J. (DE)	Minnesota Maine Nebraska 2, 8 defensive) School Pk(Ov Georgia Pittsburgh (Choice from Minnesota) UCLA Arizona Purdue Michigan Virginia Military Kentucky Cincinnati	2 2 3 vera 1 1 1 1 2 2
	Faumui, Ta'ase (DE) Bell, Myron (DB) Brown, Gary (T) Miller, Jim (OB) Ravotti, Eric (LB) Abrams, Brice (RB) 33 - 23rd Overall (4 offens) Player Figures, Deon (DB) Brown, Chad (LB) Choice to Indianapolis Hastings, Andre (WR) Henry, Kewin (DE) Palelei, Lonnie (G) Woodard, Marc (LB)	Hawaii Michigan State (Choice from Chicago) Georgia Tech Michigan State Penn State (Choice from Minnesota) Michigan State ive, 6 defensive) School Colorado Colorado (Choice from Indianapolis) Georgia Mississippi State UNLV Mississippi State (Choice from Dallas)	140 148 178 180 209 erall) 23 44 76 108 135 140	9. 10. 11. 12. 198 Rd 1a. 1b. 2. 3. 4. 5. 6. 7. 8. 9.	Jones, Gary (DB) Miles, Eddie (LB) Strzelczyk, Justin (T) Bell, Richard (RB) 9 - 7th Overall (5 offensive Player Worley, Tim (RB) Ricketts, Tom (T) Lake, Carnell (S) Hill, Derek (WR) Williams, Jerrol (LB) Arnold, David (S) Stock, Mark (WR) Johnson, D.J. (CB) Asbeck, Chris (NT) Jenkins, A.J. (DE) Olsavsky, Jerry (LB)	Minnesota Maine Nebraska 2, 8 defensive) School Pk (Or Georgia Pittsburgh (Choice from Minnesota) UCLA Arizona Purdue Michigan Virginia Military Kentucky Cincinnati Cal State Fullerton Pittsburgh	2 2 3 vera 1 1 1 1 2 2 2
	Faumui, Ta'ase (DE) Bell, Myron (DB) Brown, Gary (T) Miller, Jim (DB) Ravotti, Eric (LB) Abrams, Brice (RB) 33 - 23rd Overall (4 offens) Player Figures, Deon (DB) Brown, Chad (LB) Choice to Indianapolis Hastings, Andre (WR) Henry, Kevin (DE) Palelei, Lonnie (G) Woodard, Marc (LB) Williams, Willie (DB)	Hawaii Michigan State (Choice from Chicago) Georgia Tech Michigan State Penn State (Choice from Minnesota) Michigan State Penn State (Choice from Minnesota) Michigan State School Pk(Ovi Colorado (Choice from Indianapolis) Georgia Mississippi State UNLY Mississippi State (Choice from Dallas) Western Carolina	140 148 178 180 209 erall) 23 44 76 108 135 140 162	9. 10. 11. 12. 198 Rd 1a. 1b. 2. 3. 4. 5. 6. 7. 8. 9.	Jones, Gary (DB) Miles, Eddie (LB) Strzelczyk, Justin (T) Bell, Richard (RB) 19 - 7th Overall (5 offensive Player Worley, Tim (RB) Ricketts, Tom (T) Lake, Carnell (S) Hill, Derek (WR) Williams, Jerrol (LB) Arnold, David (S) Stock, Mark (WR) Johnson, D. J. (CB) Asbeek, Chris (NT) Jenkins, A. J. (DE) Olsavsky, Jerry (LB) Slater, Brian (WR)	Minnesota Maine Nebraska 8, 8 defensive) School Pk(Ov Georgia Pittsburgh (Choice from Minnesota) UCLA Arizona Purdue Michigan Virginia Military Kentucky Cincinnati Cal State Fullerton Pittsburgh Washington	2 2 3 3 vera
	Faumui, Ta'ase (DE) Bell, Myron (DB) Brown, Gary (T) Miller, Jim (OB) Ravotti, Eric (LB) Abrams, Brice (RB) 33 - 23rd Overall (4 offens) Player Figures, Deon (DB) Brown, Chad (LB) Choice to Indianapolis Hastings, Andre (WR) Henry, Kewin (DE) Palelei, Lonnie (G) Woodard, Marc (LB)	Hawaii Michigan State (Choice from Chicago) Georgia Tech Michigan State Penn State Penn State (Choice from Minnesota) Michigan State ive, 6 defensive) School Pk(Ov. Colorado Colorado (Choice from Indianapolis) Georgia Mississippi State UNLV Mississispipi State (Choice from Dallas) Western Carolina Purdue	140 148 178 180 209 erall) 23 44 76 108 135 140 162 185	9. 10. 11. 12. 198 Rd 1a. 1b. 2. 3. 4. 5. 6. 7. 8. 9. 10. 11.	Jones, Gary (DB) Miles, Eddie (LB) Strzelczyk, Justin (T) Bell, Richard (RB) 9 - 7th Overall (5 offensive Player Worley, Tim (RB) Ricketts, Tom (T) Lake, Carnell (S) Hill, Derek (WR) Williams, Jerrol (LB) Arnold, David (S) Stock, Mark (WR) Johnson, D.J. (CB) Asbeck, Chris (NT) Jenkins, A.J. (DE) Olsavsky, Jerry (LB)	Minnesota Maine Nebraska 2, 8 defensive) School Pk (Or Georgia Pittsburgh (Choice from Minnesota) UCLA Arizona Purdue Michigan Virginia Military Kentucky Cincinnati Cal State Fullerton Pittsburgh	2 2 3
	Faumui, Ta'ase (DE) Bell, Myron (DB) Brown, Gary (T) Miller, Jim (DB) Ravotti, Eric (LB) Abrams, Brice (RB) 33 - 23rd Overall (4 offens) Player Figures, Deon (DB) Brown, Chad (LB) Choice to Indianapolis Hastings, Andre (WR) Henry, Kevin (DE) Palelei, Lonnie (G) Woodard, Marc (LB) Williams, Willie (DB)	Hawaii Michigan State (Choice from Chicago) Georgia Tech Michigan State Penn State (Choice from Minnesota) Michigan State Penn State (Choice from Minnesota) Michigan State School Pk(Ovi Colorado (Choice from Indianapolis) Georgia Mississippi State UNLY Mississippi State (Choice from Dallas) Western Carolina	140 148 178 180 209 erall) 23 44 76 108 135 140 162 185	9. 10. 11. 12. 198 Rd 1a. 1b. 2. 3. 4. 5. 6. 7. 8. 9. 10. 11.	Jones, Gary (DB) Miles, Eddie (LB) Strzelczyk, Justin (T) Bell, Richard (RB) 19 - 7th Overall (5 offensive Player Worley, Tim (RB) Ricketts, Tom (T) Lake, Carnell (S) Hill, Derek (WR) Williams, Jerrol (LB) Arnold, David (S) Stock, Mark (WR) Johnson, D. J. (CB) Asbeek, Chris (NT) Jenkins, A. J. (DE) Olsavsky, Jerry (LB) Slater, Brian (WR)	Minnesota Maine Nebraska 8, 8 defensive) School Pk(Ov Georgia Pittsburgh (Choice from Minnesota) UCLA Arizona Purdue Michigan Virginia Military Kentucky Cincinnati Cal State Fullerton Pittsburgh Washington	/er

STEELERS HISTORY

198	8 - 18th Overall (7 offensi	ive, 6 defensive)		198	34 - 23rd Overall (<mark>10</mark> offens	ive, 2 defensive)	
Rd	Player	School Pk(Overall)	Rd	Player	School	Pk(Overall)
1.	Jones, Aaron (DE)	Eastern Kentucky	18	1.	Lipps, Louis (WR)	Southern Miss	23
2.	Dawson, Dermontti (G)	Kentucky	44	2.	Kolodziejski, Chris (TE)	Wyoming	52
3.	Lanza, Chuck (C)	Notre Dame	70	3.	Choice to Buffalo through Mi	ami	
4.	Choice to Kansas			4a.	Thompson, Weegie (WR)	Florida State	108
5a.	Jordan, Darin (LB)	Northeastern	121	4b.	Long, Terry (G)	East Carolina	111
		(Choice from Phoenix)				(Choice from Wash	
5b.	Reese, Jerry (NT)	Kentucky	128	5.	Hughes, Van (DT)	Texas State	135
6.	Williams, Warren (RB)	Miami (FL)	155	6.	Brown, Chris (DB)	Notre Dame	164
7.	Zeno, Marc (WR)	Tulane	182	7.	Campbell, Scott (QB)	Purdue	191
8a.	Nichols, Mark (NT)	Michigan State	209	8.	Rasmussen, Randy (C)	Minnesota	220
Bb.	Hinnant, Mike (TE)	Temple	211	9.	Erenberg, Rich (RB)	Colgate	247
		(Choice from San Diego		10.	McJunkin, Kirk (T)	Texas	276
Э.	Lockbaum, Gordie (RB)	Holy Cross	236	11.	Veals, Elton (RB)	Tulane	30:
10.	Jackson, John (T)	Eastern Kentucky	252	12.	Gillespie, Fernandars (RB)	William Jewell	337
11.	Dawson, Bobby (DB)	Illinois	295	100	22 21st Overell (O offension	. Edeteration	
12.	Earle, James (LB)	Clemson	322		33 - 21st Overall (<mark>9</mark> offensiv	· · ·	
198	7 - 10th Overall (6 offensi	ive. 7 defensive)		Rd	Player		Pk(Overall
	,		011)	1.	Rivera, Gabe (DT)	Texas Tech	2:
Rd	Player		Overall)	2.	Capers, Wayne (WR)	Kansas	57
L.	Woodson, Rod (DB)	Purdue	10	3.	Seabaugh, Todd (LB)	San Diego State	79
2.	Hall, Delton (DB)	Clemson	38	4.	Metcalf, Bo (DB)	Baylor	100
3.	Lockett, Charles (WR)	Long Beach State	66	5a.	Skansi, Paul (WR)	Washington	13:
4.	Everett, Thomas (DB)	Baylor	94	5b.	Garrity, Gregg (WR)	Penn State	140
5.	Nickerson, Hardy (LB)	California	122	•	5 : (22)	(Choice from Wash	
àa.	Johnson, Tim (NT)	Penn State	141	6.	Williams, Eric (DB)	North Carolina Sta	
		(Choice from Tampa Ba		7.	Kirchner, Mark (G)	Baylor	19:
6b.	Lloyd, Greg (LB)	Fort Valley State	150	8a.	Odom, Henry (RB)	South Carolina Sta	
?.	Kelley, Chris (TE)	Akron	178		0 (75)	(Choice from Denvi	
3.	Buchanan, Charles (DE)	Tennessee State	205	8b.	Dunaway, Craig (TE)	Michigan	21
3.	Clinkscales, Joey (WR)	Tennessee	233	9.	Wingle, Blake (G)	UCLA	24
10.	Hoge, Merril (RB)	Idaho State	261	10.	Straughter, Roosevelt (DB)	Louisiana-Monroe	
11.	Oswald, Paul (C)	Kansas	289	11.	Raugh, Mark (TE)	West Virginia	30
12.	Young, Theo (TE)	Arkansas	317	12.	Wiley, Roger (RB)	Sam Houston Stat	e 330
198	6 - 9th Overall <mark>(6 offensiv</mark>	re, 7 defensive)		198	32 - 12th Overall <mark>(6 offensi</mark> v	e, 7 defensive, 1 kick	(er)
Rd	Player	School Pk(Overall)	Rd	Player	School	Pk(Overall)
1.	Rienstra, John (G)	Temple	9	1.	Abercrombie, Walter (RB)	Baylor	12
2.	Williams, Gerald (DE)	Auburn	36	2.	Meyer, John (T)	Arizona State	4:
3.	Brister, Bubby (QB)	Louisiana-Monroe	67	3.	Merriweather, Mike (LB)	Pacific	7
4.	Callahan, Bill (DB)	Pittsburgh	94	4.	Woods, Rick (DB)	Boise State	9
āa.	Tucker, Erroll (DB)	Utah	122	5.	Dallafior, Ken (T)	Minnesota	124
5b.	Jones, Brent (TE)	Santa Clara	135	6a.	Perko, Mike (DT)	Utah State	15
		(Choice from L.A. Raide		6b.	Bingham, Craig (LB)	Syracuse	167
6.	Bryant, Domingo (DB)	Texas A&M	148			(Choice from San Fr	
7.	Carter, Rodney (RB)	Purdue	175	7a.	Nelson, Edmund (DT)	Auburn	177
3.	Boso, Cap (TE)	Illinois	207	7b.	Boures, Emil (C)	Pittsburgh	18
9.	Henton, Anthony (LB)	Troy	234	8.	Goodson, John (P)	Texas	209
10.	Seitz, Warren (WR)	Missouri	260	9.	Hirn, Mike (TE)	Central Michigan	23
11.	Station, Larry (LB)	lowa	287	10.	Sunseri, Sal (LB)	Pittsburgh	26
12.	Williams, Mike (LB)	Tulsa	314	11.	Abdul-Saboor, Mikal (G)	Morgan State	29
100	5 - 20th Overall <mark>(4 offens</mark>	iva 8 dafanciva I nuntar		12.	Hughes, AI (DE)	Western Michigan	32
Rd	Player		Overall)	198	31 - 17th Overall (6 offensiv	e, 5 defensive)	
ta L.	Sims, Darryl (DE)	Wisconsin PK(20	Rd	Player	School	Pk(Overall
2.	Behning, Mark (T)	Nebraska	47	1.	Gary, Keith (DE)	Oklahoma	1
		LSU	74	2.		Fresno State	4.
			74	3.	Washington, Anthony (DB)	North Carolina	7
3.	Hobley, Liffort (DB)		101		Donnalley, Rick (C)		
3. I.	Turk, Dan (C)	Wisconsin	101		M C D LL: (MD)		
3. 1. 5a.	Turk, Dan (C) Choice to Seattle	Wisconsin		4.	Martin, Robbie (WR)	Cal Poly	
3. 1. 5a.	Turk, Dan (C)	Wisconsin Kentucky	136	4. 5.	Martin, Ricky (WR)	Cal Poly New Mexico	12
l. l. ia. ib.	Turk, Dan (C) Choice to Seattle Jacobs, Cam (LB)	Wisconsin Kentucky (Choice from Washingt	136 on)	4. 5. 6.	Martin, Ricky (WR) Hinkle, Bryan (LB)	Cal Poly New Mexico Oregon	12 15
3. 4. 5a. 5b.	Turk, Dan (C) Choice to Seattle Jacobs, Cam (LB) Carr, Gregg (LB)	Wisconsin Kentucky (Choice from Washingt Auburn	136 on) 160	4. 5. 6. 7.	Martin, Ricky (WR) Hinkle, Bryan (LB) Little, David (LB)	Cal Poly New Mexico Oregon Florida	12 15 18
3. 4. 5a. 5b. 6.	Turk, Dan (C) Choice to Seattle Jacobs, Cam (LB) Carr, Gregg (LB) Andrews, Alan (TE)	Wisconsin Kentucky (Choice from Washingt Auburn Rutgers	136 on) 160 187	4. 5. 6. 7. 8.	Martin, Ricky (WR) Hinkle, Bryan (LB) Little, David (LB) Wilson, Frank (RB)	Cal Poly New Mexico Oregon Florida Rice	12 15 18 20
3. 1. 5a. 5b. 5.	Turk, Dan (C) Choice to Seattle Jacobs, Cam (LB) Carr, Gregg (LB) Andrews, Alan (TE) Newsome, Harry (P)	Wisconsin Kentucky (Choice from Washingt Auburn Rutgers Wake Forest	136 on) 160 187 214	4. 5. 6. 7. 8. 9.	Martin, Ricky (WR) Hinkle, Bryan (LB) Little, David (LB) Wilson, Frank (RB) Hunter, James (T)	Cal Poly New Mexico Oregon Florida Rice USC	12 15 18 20 23
3. 4. 5a. 5b. 6. 7. 3.	Turk, Dan (C) Choice to Seattle Jacobs, Cam (LB) Carr, Gregg (LB) Andrews, Alan (TE) Newsome, Harry (P) Small, Fred (LB)	Wisconsin Kentucky (Choice from Washingt Auburn Rutgers Wake Forest Washington	136 on) 160 187 214 241	4. 5. 6. 7. 8. 9.	Martin, Ricky (WR) Hinkle, Bryan (LB) Little, David (LB) Wilson, Frank (RB) Hunter, James (T) Mayock, Mike (DB)	Cal Poly New Mexico Oregon Florida Rice USC Boston College	12 15 18 20 23 26
3. 4. 5a. 5b. 6. 7. 3.	Turk, Dan (C) Choice to Seattle Jacobs, Cam (LB) Carr, Gregg (LB) Andrews, Alan (TE) Newsome, Harry (P)	Wisconsin Kentucky (Choice from Washingt Auburn Rutgers Wake Forest Washington Minnesota	136 on) 160 187 214 241 242	4. 5. 6. 7. 8. 9. 10.	Martin, Ricky (WR) Hinkle, Bryan (LB) Little, David (LB) Wilson, Frank (RB) Hunter, James (T) Mayock, Mike (DB) Trocano, Rick (0B)	Cal Poly New Mexico Oregon Florida Rice USC	12 15 18 20 23 26
3. 1. 5a. 5b. 5. 7. 3. 9a.	Turk, Dan (C) Choice to Seattle Jacobs, Cam (LB) Carr, Gregg (LB) Andrews, Alan (TE) Newsome, Harry (P) Small, Fred (LB) Harris, Andre (DB)	Wisconsin Kentucky (Choice from Washingt Auburn Rutgers Wake Forest Washington Minnesota (Choice from New Engle	136 on) 160 187 214 241 242 and)	4. 5. 6. 7. 8. 9.	Martin, Ricky (WR) Hinkle, Bryan (LB) Little, David (LB) Wilson, Frank (RB) Hunter, James (T) Mayock, Mike (DB)	Cal Poly New Mexico Oregon Florida Rice USC Boston College	12 15 18 20 23 26
3. 4. 5a. 5b. 6. 7. 3. 9a.	Turk, Dan (C) Choice to Seattle Jacobs, Cam (LB) Carr, Gregg (LB) Andrews, Alan (TE) Newsome, Harry (P) Small, Fred (LB) Harris, Andre (DB) White, Oliver (TE)	Wisconsin Kentucky (Choice from Washingt Auburn Rutgers Wake Forest Washington Minnesota (Choice from New Engli	136 on) 160 187 214 241 242 and) 268	4. 5. 6. 7. 8. 9. 10.	Martin, Ricky (WR) Hinkle, Bryan (LB) Little, David (LB) Wilson, Frank (RB) Hunter, James (T) Mayock, Mike (DB) Trocano, Rick (0B)	Cal Poly New Mexico Oregon Florida Rice USC Boston College	12 15 18 20 23 26
3. 4. 5a. 5b. 6. 7. 8. 9a. 9b.	Turk, Dan (C) Choice to Seattle Jacobs, Cam (LB) Carr, Gregg (LB) Andrews, Alan (TE) Newsome, Harry (P) Small, Fred (LB) Harris, Andre (DB)	Wisconsin Kentucky (Choice from Washingt Auburn Rutgers Wake Forest Washington Minnesota (Choice from New Engle	136 on) 160 187 214 241 242 and)	4. 5. 6. 7. 8. 9. 10.	Martin, Ricky (WR) Hinkle, Bryan (LB) Little, David (LB) Wilson, Frank (RB) Hunter, James (T) Mayock, Mike (DB) Trocano, Rick (0B)	Cal Poly New Mexico Oregon Florida Rice USC Boston College	100 122 151 183 209 233 261 293

Rd	Player	ive, <mark>5 defensive)</mark> School Pk(Ov	torcil)
1.	Malone, Mark (QB)	Arizona State	erall) 28
2a.	Kohrs, Bob (LB)	Arizona State	35
Za.	Konrs, Bob (LB)		35
2b.	Candanan Jaha (DE)	(Choice from N.Y. Giants) Oklahoma	56
2b. 3.	Goodman, John (DE)		83
4.	Sydnor, Ray (TE)	Wisconsin	110
	Hurley, Bill (QB)	Syracuse	
5.	Wolfley, Craig (G)	Syracuse	138
6.	Ilkin, Tunch (C)	Indiana State	165
7.	Johnson, Nate (WR)	Hillsdale	193
8.	Walton, Ted (DB)	Connecticut	221
9.	McCall, Ron (WR)	Arkansas-Pine Bluff	249
10a.	Wilson, Woodrow (DB)	North Carolina State (Choice from San Fransisc	
10b.	Fritz, Ken (G)	Ohio State	277
11.	Pollard, Frank (RB)	Baylor	305
12a.	Vaclavik, Charles (DB)	Texas	306
		(Choice from San Fransisc	
12b.	McGriff, Tyrone (G)	Florida A&M	333
197	9 - 28th Overall (<mark>8</mark> offensiv	e 6 defensive 1 kicker)	
Rd	Player	<u> </u>	/erall)
1.	Hawthorne, Greg (RB)	Baylor PK(U)	eraii) 28
2.			56
3.	Valentine, Zack (LB)	East Carolina	50
	Forfeited	14: 1:	00
4a.	Davis, Russell (RB)	Michigan (Choice from Tampa Bay)	86
4b.	Sweeney, Calvin (WR)	USC	110
5.	Board, Dwaine (DE)	North Carolina A&T	137
6a.	Murrell, Bill (TE)	Winston-Salem (Choice from San Diego)	157
6b.	Woodruff, Dwayne (DB)	Louisville (Choice from New England	161)
6c.	Bahr, Matt (K)	Penn State	165
7.	Kimball, Bruce (G)	Massachusetts	192
8.	Graves, Tom (LB)	Michigan State	220
9.	Kirk, Richard (DE)	Denison	248
10.	Thompson, Tod (TE)	Brigham Young	275
11.	Moore, Charlie (C)	Wichita State	303
12a.	Smith, Ed (LB)	Vanderbilt	322
		(Choice from Philadelphia)	
12b.	Almond, Mike (WR)	Northwestern State	330
1978	8 - 22nd Overall <mark>(6</mark> offensiv	ve, 6 defensive, 2 kicker)	
D-1	Bloom	School Pk(Ov	/erall)
ĸα	Player		
Rd 1.	Johnson, Ron (DB)	Eastern Michigan	
1. 2.		Eastern Michigan Notre Dame	22 49
1.	Johnson, Ron (DB)		22 49
1. 2. 3. 4.	Johnson, Ron (DB) Fry, Willie (DE)	Notre Dame	22 49
1. 2. 3.	Johnson, Ron (DB) Fry, Willie (DE) Colquitt, Craig (P)	Notre Dame Tennessee	22 49 76
1. 2. 3. 4.	Johnson, Ron (DB) Fry, Willie (DE) Colquitt, Craig (P) Anderson, Larry (DB)	Notre Dame Tennessee Louisiana Tech	22 49 76 101
1. 2. 3. 4. 5.	Johnson, Ron (DB) Fry, Willie (DE) Colquitt, Craig (P) Anderson, Larry (DB) Choice to Green Bay	Notre Dame Tennessee	22 49 76 101
1. 2. 3. 4. 5.	Johnson, Ron (DB) Fry, Willie (DE) Colquitt, Craig (P) Anderson, Larry (DB) Choice to Green Bay Reutershan, Randy (WR)	Notre Dame Tennessee Louisiana Tech Pittsburgh Nebraska Rhode Island	22 49 76
1. 2. 3. 4. 5. 6. 7.	Johnson, Ron (DB) Fry, Willie (DE) Colquitt, Craig (P) Anderson, Larry (IDB) Choice to Green Bay Reutershan, Randy (WR) Dufresne, Mike (TE) Moser, Rick (RB)	Notre Dame Tennessee Louisiana Tech Pittsburgh Nebraska Rhode Island (Choice from St. Louis)	22 49 76 101 160 187 208
1. 2. 3. 4. 5. 6. 7. 8a.	Johnson, Ron (DB) Fry, Willie (DE) Colquitt, Craig (P) Anderson, Larry (DB) Choice to Green Bay Reutershan, Randy (WR) Dufresne, Mike (TE) Moser, Rick (RB) Keys, Andre (WR)	Notre Dame Tennessee Louisiana Tech Pittsburgh Nebraska Rhode Island (Choice from St. Louis) Cal Poly	22 49 76 101 160 187 208
1. 2. 3. 4. 5. 6. 7. 8a.	Johnson, Ron (DB) Fry, Willie (DE) Colquitt, Craig (P) Anderson, Larry (DB) Choice to Green Bay Reutershan, Randy (WR) Dufresne, Mike (TE) Moser, Rick (RB) Keys, Andre (WR) Reynolds, Lance (T)	Notre Dame Tennessee Louisiana Tech Pittsburgh Nebraska Rhode Island (Choice from St. Louis) Cal Poly Brigham Young	22 49 76 101 160 187 208 214 241
1. 2. 3. 4. 5. 6. 7. 8a. 8b. 9.	Johnson, Ron (DB) Fry, Willie (DE) Colquitt, Craig (P) Anderson, Larry (DB) Choice to Green Bay Reutershan, Randy (WR) Dufresne, Mike (TE) Moser, Rick (RB) Keys, Andre (WR) Reynolds, Lance (T) Becker, Doug (LB)	Notre Dame Tennessee Louisiana Tech Pittsburgh Nebraska Rhode Island (Choice from St. Louis) Cal Poly Brigham Young Notre Dame	22 49 76 101 160 187 208 214 241 268
1. 2. 3. 4. 5. 6. 7. 8a. 8b. 9. 10a.	Johnson, Ron (DB) Fry, Willie (DE) Colquitt, Craig (P) Anderson, Larry (DB) Choice to Green Bay Reutershan, Randy (WR) Dufresne, Mike (TE) Moser, Rick (RB) Keys, Andre (WR) Reynolds, Lance (T) Becker, Doug (LB) Jurich, Tom (K)	Notre Dame Tennessee Louisiana Tech Pittsburgh Nebraska Rhode Island (Choice From St. Louis) Cal Poly Brigham Young Notre Dame Northern Arizona (Choice From Dokland)	22 49 76 101 160 187 208 214 241 268 276
1. 2. 3. 4. 5. 6. 7. 8a. 8b. 9.	Johnson, Ron (DB) Fry, Willie (DE) Colquitt, Craig (P) Anderson, Larry (DB) Choice to Green Bay Reutershan, Randy (WR) Dufresne, Mike (TE) Moser, Rick (RB) Keys, Andre (WR) Reynolds, Lance (T) Becker, Doug (LB)	Notre Dame Tennessee Louisiana Tech Pittsburgh Nebraska Rhode Island (Choice from St. Louis) Cal Poly Brigham Young Notre Dame Northern Arizona (Choice from Oakland) Florida State	22 49 76 101 160 187 208 214 241 268 276
1. 2. 3. 4. 5. 6. 7. 8a. 8b. 9. 10a.	Johnson, Ron (DB) Fry, Willie (DE) Colquitt, Craig (P) Anderson, Larry (DB) Choice to Green Bay Reutershan, Randy (WR) Dufresne, Mike (TE) Moser, Rick (RB) Keys, Andre (WR) Reynolds, Lance (T) Becker, Doug (LB) Jurich, Tom (K)	Notre Dame Tennessee Louisiana Tech Pittsburgh Nebraska Rhode Island (Choice From St. Louis) Cal Poly Brigham Young Notre Dame Northern Arizona (Choice From Dokland)	22 49 76 101 160 187 208 214 241

Rd	Player	School Pk(Ov	erall
1.	Cole, Robin (LB)	New Mexico	2:
2.	Thornton, Sidney (RB)	Northwestern State	48
3a.	Beasley, Tom (DT)	Virginia Tech	60
		(Choice from N.Y. Jets)	
ßb.	Smith, Jim (WR)	Michigan	75
1a.	Petersen, Ted (C)	Eastern Illinois	93
		(Choice from Green Bay)	
4b.	Smith, Laverne (RB)	Kansas	99
		(Choice from Chicago)	
ŀc.	Audick, Dan (G)	Hawaii	108
5a.	Stoudt, Cliff (QB)	Youngstown State	12:
	c c (c)	(Choice from Kansas City)	401
ōb.	Courson, Steve (G)	South Carolina	12
Sc.	Winston, Dennis (LB)	(Choice from Detroit)	137
5C. 5.	Harris, Paul (LB)	Arkansas Alabama	159
).	Frisch, Randy (DT)	Missouri	18
r. 3.	August, Phil (WR)	Miami (FL)	21
o. 9.	Kelly, Roosevelt (TE)	Eastern Kentucky	24
o. 10a.	Cowans, Alvin (DB)	Florida	25
IOu.	cowans, Aivin (bb)	(Choice from Buffalo)	LJ.
10b.	LaCrosse, Dave (LB)	Wake Forest	27
11.	West, Lou (DB)	Cincinnati	291
12.	Stephens, Jimmy (TE)	Florida	310
		(Choice from Seattle)	
197	6 - 28th Averall (13 offensi	ve 9 defensive)	
	6 - 28th Overall (13 offensi	<u> </u>	
Rd	Player	School Pk(Ov	
Rd 1.	Player Cunningham, Bennie (TE)	School Pk(Ov Clemson	21
Rd 1.	Player	School Pk(Ov Clemson Washington	erall 28 37
Rd 1. 2a.	Player Cunningham, Bennie (TE) Pinney, Ray (C)	School Pk(Ov Clemson Washington (Choice from Chicago)	31
Rd 1. 2a.	Player Cunningham, Bennie (TE)	School Pk(Ov Clemson Washington (Choice from Chicago) Boston College	31
Rd 1. 2a. 2b.	Player Cunningham, Bennie (TE) Pinney, Ray (C) Kruczek, Mike (QB)	School Pk(Ov Clemson Washington (Choice from Chicago) Boston College (Choice from Baltimore)	28
Rd 1. 2a. 2b. 2c.	Player Cunningham, Bennie (TE) Pinney, Ray (C) Kruczek, Mike (QB) Files, James (C)	School Pk(Ov Clemson Washington (Choice from Chicago) Boston College (Choice from Baltimore) McNeese State	21 31 41
Rd 1. 2a. 2b. 2c.	Player Cunningham, Bennie (TE) Pinney, Ray (C) Kruczek, Mike (QB)	School Pk(Ov Clemson Washington (Choice from Chicago) Boston College (Choice from Baltimore) McNeese State Penn State	21 31 41
Rd 1. 2a. 2b. 2c. 3a.	Player Cunningham, Bennie (TE) Pinney, Ray (C) Kruczek, Mike (QB) Files, James (C)	School Pk(Ov Clemson Washington (Choice from Chicago) Boston College (Choice from Baltimore) McNeese State	21 31 41
Rd 1. 2a. 2b. 2c. 3a.	Player Cunningham, Bennie (TE) Pinney, Ray (C) Kruczek, Mike (DB) Files, James (C) Coder, Ron (DT)	School Pk{Ov Clemson Washington (Choice from Chicago) Boston College (Choice from Battimore) McNeese State Penn State (Choice from Green Bay)	21 31 41 51 71
Rd 1. 2a. 2b. 2c. 3a.	Player Cunningham, Bennie (TE) Pinney, Ray (C) Kruczek, Mike (OB) Files, James (C) Coder, Ron (DT) Pough, Ernest (WR)	School Pk[Ov Clemson Washington (Choice from Chicago) Boston College (Choice from Baltimore) McNeese State Penn State (Choice from Green Bay) Texas Southern	21 31 41 51 71
Rd 1. 2a. 2b. 2c. 3a. 3b.	Player Cunningham, Bennie (TE) Pinney, Ray (C) Kruczek, Mike (OB) Files, James (C) Coder, Ron (DT) Pough, Ernest (WR)	School Pk(Ov Clemson Washington (Choice from Chicago) Boston College (Choice from Baltimore) McNeese State Penn State (Choice from Green Bay) Texas Southern Nebrasska	21 33 43 51 71 81
Rd 1. 2a. 2b. 2c. 3a. 3b. 4a.	Player Cunningham, Bennie (TE) Pinney, Ray (C) Kruczek, Mike (0B) Files, James (C) Coder, Ron (DT) Pough, Ernest (WR) Monds, Wonder (DB)	School Pk[Ov Clemson Washington (Choice from Chicago) Boston College (Choice from Baltimore) McNeese State Penn State (Choice from Green Bay) Texas Southern Nebraska (Choice from Baltimore)	21 33 43 51 71 81 113
Rd 1. 2a. 2b. 2c. 3a. 3b. 4a. 4b.	Player Cunningham, Bennie (TE) Pinney, Ray (C) Kruczek, Mike (OB) Files, James (C) Coder, Ron (DT) Pough, Ernest (WR) Monds, Wonder (DB) Bell, Theo (WR)	School Pk(Ov Clemson Washington (Choice from Chicago) Boston College (Choice from Baltimore) McNeese State Penn State (Choice from Green Bay) Texas Southern Nebraska (Choice from Baltimore) Arizona	21 33 41 50 70 81 113 120 156
Rd 1. 2a. 2b. 2c. 3a. 3b. 4a. 4b.	Player Cunningham, Bennie (TE) Pinney, Ray (C) Kruczek, Mike (0B) Files, James (C) Coder, Ron (DT) Pough, Ernest (WR) Monds, Wonder (DB) Bell, Theo (WR) Norton, Rodney (LB)	School Pk(Ov Clemson Washington (Choice from Chicago) Boston College (Choice from Baltimore) McNeese State Penn State (Choice from Green Bay) Texas Southern Nesses Southern Arizona Rice	21 33 41 50 70 81 113 120 156
Rd 1. 22a. 22b. 22c. 33a. 34b. 44a. 44b. 55. 65a.	Player Cunningham, Bennie (TE) Pinney, Ray (C) Kruczek, Mike (0B) Files, James (C) Coder, Ron (DT) Pough, Ernest (WR) Monds, Wonder (DB) Bell, Theo (WR) Norton, Rodney (LB)	School Pk[Ov Clemson Washington (Choice from Chicago) Boston College (Choice from Baltimore) McNeese State Penn State (Choice from Green Bay) Texas Southern Nebraska (Choice from Baltimore) Arizona Rice Miami (FL)	29 33 47 50 70 88 111 120 155
Rd 11. 22a. 22b. 22c. 33a. 33b. 44a. 44b. 55. 66a. 66b.	Player Cunningham, Bennie (TE) Pinney, Ray (C) Kruczek, Mike (OB) Files, James (C) Coder, Ron (DT) Pough, Ernest (WR) Monds, Wonder (DB) Bell, Theo (WR) Norton, Rodney (LB) Dunn, Gary (DT)	School Pk[Ov Clemson Washington (Choice from Chicago) Boston College (Choice from Bultimore) McNeese State Penn State (Choice from Green Bay) Texas Southern Nebraska (Choice from Bultimore) Arizona Rice Miami [FL] (Choice from San Diego)	29 33 44 50 70 88 113 120 155 185
Rd 11. 22a. 22b. 22c. 33a. 34b. 44b. 55. 66a. 66b. 77.	Player Cunningham, Bennie (TE) Pinney, Ray (C) Kruczek, Mike (DB) Files, James (C) Coder, Ron (DT) Pough, Ernest (WR) Monds, Wonder (DB) Bell, Theo (WR) Norton, Rodney (LB) Dunn, Gary (DT) Deloplaine, Jack (RB)	School Pk[Ov Clemson Washington (Choice from Chicago) Boston College (Choice from Battimore) McNeese State Penn State (Choice from Green Bay) Texas Southern Nebraska (Choice from Battimore) Arizona Rice Miami (FL) (Choice from San Diego) None	29 33 44 50 70 88 113 120 155 183 209
Rd 1. 22a. 22b. 22c. 33a. 44b. 55. 66a. 66b. 77. 88. 99.	Player Cunningham, Bennie (TE) Pinney, Ray (C) Kruczek, Mike (0B) Files, James (C) Coder, Ron (DT) Pough, Ernest (WR) Mondos, Wonder (DB) Bell, Theo (WR) Norton, Rodney (LB) Dunn, Gary (DT) Deloplaine, Jack (RB) Burton, Barry (TE) McAleney, Ed (DT) Gains, Wentford (DB)	School Pk[Ov Clemson Washington (Choice from Chicago) Boston College (Choice from Baltimore) McNeese State Penn State (Choice from Green Bay) Texas Southern Nebraska (Choice from Baltimore) Arizona Rice Miami (FL) (Choice from San Diego) None Vanderbilt Massachusetts Cincinnati	21 33 41 51 71 81 111 121 153 153 183 209 233 261
Rd 1. 22a. 22b. 22c. 33a. 33b. 44b. 55. 66a. 66b. 77. 88. 99.	Player Cunningham, Bennie (TE) Pinney, Ray (C) Kruczek, Mike (OB) Files, James (C) Coder, Ron (DT) Pough, Ernest (WR) Monds, Wonder (DB) Bell, Theo (WR) Norton, Rodney (LB) Dunn, Gary (DT) Deloplaine, Jack (RB) Burton, Barry (TE) McAleney, Ed (DT) Gains, Wentford (DB) Campbell, Gary (LB)	School Pk(Ov Clemson Washington (Choice from Chicago) Boston College (Choice from Baltimore) McNeese State Penn State (Choice from Green Bay) Texas Southern Nebraska (Choice from Baltimore) Arizona Rice Miami (FL) (Choice from San Diego) None Vanderbilt Massachusetts Cincinnati Colorado	24 33 44 56 77 88 111 121 155 155 188 209 233 263 299
Rd 1. 2a. 2b. 2c. 3a. 4b. 5. 6a. 6b. 7. 8. 9. 110.	Player Cunningham, Bennie (TE) Pinney, Ray (C) Kruczek, Mike (DB) Files, James (C) Coder, Ron (DT) Pough, Ernest (WR) Monds, Wonder (DB) Bell, Theo (WR) Norton, Rodney (LB) Dunn, Gary (DT) Deloplaine, Jack (RB) Burton, Barry (TE) McAleney, Ed (DT) Gains, Wentford (DB) Campbell, Gary (LB) Fuchs, Rolland (RB)	School Pk[Ov Clemson Washington (Choice from Chicago) Boston College (Choice from Battimore) McNeese State Penn State (Choice from Green Bay) Texas Southern Nebraska (Choice from Battimore) Arizona Rice Miami [FL] (Choice from San Diego) None Vanderbilt Massachusetts Cincinnati Colorado Arkansas	24 33 44 56 77 88 111 120 155 159 200 233 266 293 319
Rd 11. 22a. 22b. 22c. 33a. 3b. 44a. 4b. 5. 66a. 66b. 77. 88. 99. 110. 111. 112.	Player Cunningham, Bennie (TE) Pinney, Ray (C) Kruczek, Mike (0B) Files, James (C) Coder, Ron (DT) Pough, Ernest (WR) Monds, Wonder (DB) Bell, Theo (WR) Norton, Rodney (LB) Dunn, Gary (DT) Deloplaine, Jack (RB) Burton, Barry (TE) McAleney, Ed (DT) Gains, Wentford (DB) Campbell, Gary (LB) Fuchs, Rolland (RB) Carroll, Bill (WR)	School Pk[Ov Clemson Washington (Choice from Chicago) Boston College (Choice from Battimore) McNeese State Penn State (Choice from Green Bay) Texas Southern Nebraska (Choice from Battimore) Arizona Rice Miami (FL) (Choice from San Diego) None Vanderbilt Massachusetts Cincinnati Colorado Arkansas Texas A&M-Commerce	24 3 4 5 7 8 11 12 15 15 15 15 20 23 26 29 31 34
Rd 22a. 22b. 22c. 33a. 3b. 44a. 4b. 55. 66a. 110. 111. 112. 113.	Player Cunningham, Bennie (TE) Pinney, Ray (C) Kruczek, Mike (DB) Files, James (C) Coder, Ron (DT) Pough, Ernest (WR) Monds, Wonder (DB) Bell, Theo (WR) Norton, Rodney (LB) Dunn, Gary (DT) Deloplaine, Jack (RB) Burton, Barry (TE) McAleney, Ed (DT) Gains, Wentford (DB) Campbell, Gary (LB) Fuchs, Rolland (RB) Carroll, Bill (WR) Kain, Larry (TE)	School Pk(Ov Clemson Washington (Choice from Chicago) Boston College (Choice from Baltimore) McNeese State Penn State (Choice from Green Bay) Texas Southern Nebraska (Choice from Baltimore) Arizona Rice Miami (FL) (Choice from San Diego) None Vanderbilt Massachusetts Cincinnati Colorado Arkansas Texas A&M-Commerce Ohio State	25 3 4 5 7 8 111 122 155 15 18 20 23 26 29 31 34 37
Rd 1. 22a. 22b. 22c. 33a. 34b. 45. 66a. 77. 8. 99. 111. 112. 113. 114.	Player Cunningham, Bennie (TE) Pinney, Ray (C) Kruczek, Mike (DB) Files, James (C) Coder, Ron (DT) Pough, Ernest (WR) Monds, Wonder (DB) Bell, Theo (WR) Norton, Rodney (LB) Dunn, Gary (DT) Deloplaine, Jack (RB) Burton, Barry (TE) McAleney, Ed (DT) Gains, Wentford (DB) Campbell, Gary (LB) Fuchs, Rolland (RB) Carroll, Bill (WR) Kain, Larry (TE) Fields, Wayne (DB)	School Pk[Ov Clemson Washington (Choice from Chicago) Boston College (Choice from Battimore) McNeese State Penn State (Choice from Green Bay) Texas Southern Nebraska (Choice from Battimore) Arizona Rice Miami (FL) (Choice from San Diego) None Vanderbilt Massachusetts Cincinnati Colorado Arkansas Texas A&M-Commerce Ohio State Florida	20 33 41 51 70 88 111 120 155 155 203 223 26 29 311 34 37 40
Rd 1. 22a. 2b. 2c. 3a. 3b. 4a. 4b. 5. 6a. 77. 8. 9. 110. 111. 112. 113. 114. 115.	Player Cunningham, Bennie (TE) Pinney, Ray (C) Kruczek, Mike (0B) Files, James (C) Coder, Ron (DT) Pough, Ernest (WR) Monds, Wonder (DB) Bell, Theo (WR) Norton, Rodney (LB) Dunn, Gary (DT) Deloplaine, Jack (RB) Burton, Barry (TE) McAleney, Ed (DT) Gains, Wentford (DB) Campbell, Gary (LB) Fuchs, Rolland (RB) Carroll, Bill (WR) Kain, Larry (TE) Fields, Wayne (DB) Davis, Mel (DE)	School Pk(Ov Clemson Washington (Choice from Chicago) Boston College (Choice from Baltimore) McNeese State Penn State (Choice from Green Bay) Texas Southern Nebraska (Choice from Baltimore) Arizona Rice Miami (FL) (Choice from San Diego) None Vanderbilt Massachusetts Cincinnati Colorado Arkansas Texas A&M-Commerce Ohio State Florida North Texas	20 33 47 56 70 88 112 155 155 185 203 26 29 314 37 40 43
Rd 11. 22a. 22b. 22c. 33a. 3b. 44a. 4b. 55. 66a. 110. 111. 112. 113. 114.	Player Cunningham, Bennie (TE) Pinney, Ray (C) Kruczek, Mike (DB) Files, James (C) Coder, Ron (DT) Pough, Ernest (WR) Monds, Wonder (DB) Bell, Theo (WR) Norton, Rodney (LB) Dunn, Gary (DT) Deloplaine, Jack (RB) Burton, Barry (TE) McAleney, Ed (DT) Gains, Wentford (DB) Campbell, Gary (LB) Fuchs, Rolland (RB) Carroll, Bill (WR) Kain, Larry (TE) Fields, Wayne (DB)	School Pk[Ov Clemson Washington (Choice from Chicago) Boston College (Choice from Battimore) McNeese State Penn State (Choice from Green Bay) Texas Southern Nebraska (Choice from Battimore) Arizona Rice Miami (FL) (Choice from San Diego) None Vanderbilt Massachusetts Cincinnati Colorado Arkansas Texas A&M-Commerce Ohio State Florida	20 33 41 51 70 88 111 120 155 155 203 223 26 29 311 34 37 40

STEELERS HISTORY

STEELERS All-Time Draft Picks

Hunt, Larry (DT) Morgan, Octavus (LB)

Moore, Larry (DE)

Iowa State

Angelo State

Illinois

15.

17.

16.

Rd	Player	School Pk(Ove	erall)	Rd	Player	School Pk(O	vera
1.	Brown, Dave (DB)	Michigan	26	1.	Thomas, J.T. (DB)	Florida State	
2.	Barber, Bob (DE)	Grambling State	51	2.	Phares, Ken (DB)	Mississippi State	
3.	White, Walter (TE)	Maruland	78	3.	Bernhardt, Roger (G)	Kansas	
l.	Evans, Harold (LB)	Houston	104	4.	Clark, Gail (LB)	Michigan State	1
5.	Sexton, Brent (DB)	Elon	130	5a.	Reavis, Dave (DE)	Arkansas	1
i.	Crenshaw, Marvin (T)	Nebraska	156			(Choice from New Orlean	ns)
	Mattingly, Wayne (T)	Colorado	182	5b.	Clark, Larry (LB)	Northern Illinois	1
a.	Kropp, Tom (LB)	Nebraska-Kearney (Choice from Kansas City)	190	6a.	Bell, Ron (RB)	Illinois State (Choice from Denver)	1
b.	Humphrey, Al (DE)	Tulsa	208	6b.	Scolnik, Glenn (WR)	Indiana	1
a.	Clark, Eugene (G)	UCLA	222	7.	Dorsey, Nate (DE)	Mississippi Valley State	1
		(Choice from New England)		8a.	Toews, Loren (LB)	California	1
b.	Reimer, Bruce (RB)	North Dakota State	234			(Choice from Denver)	
0a.	Heyer, Kirt (DT)	Nebraska-Kearney	247	8b.	Janssen, Bill (T)	Nebraska	2
		(Choice from New England)		9.	Bonham, Bracey (G)	North Carolina Central	2
Ͻb.	Gray, Archie (WR)	Wyoming	260	10.	Wunderly, Don (DT)	Arkansas	2
1.	Little, Randy (TE)	West Liberty State	286	11.	White, Bob (DB)	Arizona	2
2.	Murphy, Greg (DE)	Penn State	312	12.	Lee, Willie (RB)	Indiana State	3
3.	Gaddis, Robert (WR)	Mississippi Valley State	337	13.	Fergerson, Rick (WR)	Kansas State	3
4.	Collier, Mike (RB)	Morgan State	364	14.	Cowan, Roger (DE)	Stanford	3
āa.	Thatcher, James (WR)	Langston	371	15.	Cross, Charles (DB)	lowa	3
		(Choice from Kansas City)		16.	Nardi, Glen (DT)	Navy	4
δb.	Smith, Marty (DT)	Louisville	390	17.	Shannon, Mike (DT)	Oregon State	4
6.	Bassler, Miller (TE)	Houston	415			-	
7.	Hegener, Stan (G)	Nebraska	442	197	2 - 13th Overall (II offens	ive, 9 defensive)	
07	4 - 21st Overall (II offensive,	(A defensive)		Rd	Player	School Pk(0	ver
	· · · · · ·			1.	Harris, Franco (RB)	Penn State	
d	Player	School Pk(Ove	erall)	2.	Gravelle, Gordon (T)	Brigham Young	
	Swann, Lynn (WR)	USC	21	3.	McMakin, John (TE)	Clemson	
	Lambert, Jack (LB)	Kent State	46	4a.	Brinkley, Lorenzo (DB)	Missouri	
	Choice to Oakland					(Choice from N.Y. Giants))
a.	Stallworth, John (WR)	Alabama A&M	82	4b.	Bradley, Ed (LB)	Wake Forest	
		(Choice from Chicago)		5.	Furness, Steve (DE)	Rhode Island	
b.	Allen, Jim (DB)	UCLA	100	6.	Meyer, Dennis (DB)	Arkansas State	1
	Webster, Mike (C)	Wisconsin	125	7a.	Colquitt, Joe (DE)	Kansas State	1
а.	Wolfe, Jim (DE)	Prairie View A&M	149			(Choice from N.Y. Giants)	
		(Choice from Cleveland)		7b.	Kelly, Robert (DB)	Jackson State	
).	Druschel, Rick (G)	North Carolina State	150	8.	Vincent, Stahle (RB)	Rice	1
a.	Sitterle, Allen (T)	North Carolina State	165	9.	Kelley, Don (DB)	Clemson	- 2
		(Choice from New England)		10.	Brown, Bob (DT)	Tampa	2
b.	Garske, Scott (TE)	Eastern Washington	179	11.	Gilliam, Joe (QB)	Tennessee State	2
	Gefert, Mark (LB)	Purdue	204	12.	Curl, Ron (T)	Michigan State	2
а.	Reamon, Tommy (RB)	Missouri	223	13.	Messmer, Ernie (T)	Villanova	3
		(Choice from Denver)		14.	Durrance, Tom (RB)	Florida	3
٥.	Davis, Charles (T)	TCU	229	15a.	Hulecki, John (G)	Massachusetts	3
) -	Kregel, Jim (G)	Ohio State	243			(Choice from Houston)	
Ja.		(Choice from New England)		15b.	Harrington, Charles (G)	Wichita State	3
Ja.			25.4	16.	Hawkins, Nate (WR)	UNLV	4
	Atkinson, Dave (DB)	Brigham Young	254	10.			
Db.	Atkinson, Dave (DB) Morton, Dick (RB)	Brigham Young Arkansas	283	17.	Linehan, Ron (LB)	Idaho	
Ob. 1.							
0b. L. 2.	Morton, Dick (RB)	Arkansas	283				
0a. 0b. 1. 2. 3. 4.	Morton, Dick (RB) Lickiss, Hugh (LB)	Arkansas Simpson	283 308				4

387

412

437

	1 - 8th Overall (12 offensive				68 - 10th Overall (8 offensive, 6 def	
₹d	Player	School Pk(Ov		Rd	Player	Scho
	Lewis, Frank (WR)	Grambling State	8	1.	Taylor, Mike (OT)	Southern Californ
<u>.</u>	Ham, Jack (LB)	Penn State	34	2.	Ruple, Ernie (OT)	Arkans
١.	Davis, Steve (RB)	Delaware State	60	3a.	Choice to Cleveland	
la.	Mullins, Gerry (TE)	USC	86	3b.	Henderson, Jon (WR)	Colorado Sta
b.	White, Dwight (DE)	Texas A&M-Commerce	104		(choice from Minnesota)	
		(Choice from Baltimore)		3c.	Herbert, Ken (K)	Houst
a.	Brown, Larry (TE)	Kansas	106		(choice from Los Angeles)	
		(Choice from New Orleans	5)	4.	Choice to Green Bay	
b.	Holmes, Mel (T)	North Carolina A&T	112	5.	Choice to Green Bay	
c.	Anderson, Ralph (DB)	West Texas A&M	126	6.	Choice to Atlanta	
		(Choice from Miami)		7a.	Dalton, Doug (RB)	New Mexico Sta
d.	Brister, Fred (LB)	Mississippi	128	7b.	Glennon, Bill (DT)	Washingt
		(Choice from Minnesota)			(choice from Los Angeles)	•
	Hanneman, Craig (T)	Oregon State	138	8.	Holman, Danny (QB)	San Jose Sta
	McClure, Worthy (T)	Mississippi	164	9.	Knight, John (DE)	Weber Sta
а.	Crowe, Larry (RB)	Texas Southern	184	10.	Choice to Cleveland	
۵.	cronc, carry (no)	(Choice from New Orleans		11.	King, Kim (RB)	Georgia Te
b.	Rogers, Paul (K)	Nebraska	190	12.	Wheeler, Sam (LB)	Wiscons
D.			203	13.		
C.	Holmes, Ernie (DT)	Texas Southern	203		Roundy, Joe (G)	Puget Sou
		(Choice from Miami)	0.4.0	14.	Harris, Lou (DB)	Kent Sta
	Anderson, Mike (LB)	LSU	216	15.	Lanning, Bob (DE)	North Monta
0.	O'Shea, Jim (TE)	Boston College	242	16.	Bleier, Rocky (RB)	Notre Dar
1.	Wagner, Mike (DB)	Western Illinois	268	17.	Cole, Bob (LB)	South Caroli
2.	Choice to Baltimore					
3.	Young, AI (WR)	South Carolina State	320	196	67 - 9th Overall (II offensive, 3 d	efensive)
4.	Evans, McKinney (DB)	New Mexico Highlands	346	Rd	Player	Scho
5.	Makin, Ray (G)	Kentucky	372	1.	Choice to Green Bay	Jein
6.	Huntley, Walter (DB)	Trinity (TX)	398	2.	Shy, Don (RB)	San Diego Sta
7.	Ehle, Dan (RB)	Howard Payne	424			Sali Diego Sta
•••	2.110, 2411 (112)	nonara ragne		3a.	Choice to San Francisco	
97	O - 1st Overall (10 offensive	9 defensive)		3b.	Freitas, Rockne (C),	Oreg
	<u> </u>				(choice from Philadelphia)	
d	Player	School Pk(Ov	erallj	4.	May, Ray (LB)	Southern Califor
	Bradshaw, Terry (QB)	Louisiana Tech	1	5.	Choice to Green Bay	
	Shanklin, Ron (WR)	North Texas	28	6.	Choice to Atlanta	
	Blount, Mel (DB)	Southern University	53	6a.	Haggerty, Mikey (OT)	Miami (Fl
a.	George, Ed (T)	Wake Forest	80	7.	Choice to Washington	,
b.	Evenson, Jim (RB)	Oregon	93	8a.	Barnes, Mike (OT)	Purd
	Staggers, Jon (DB)	Missouri	105	8b.	Foruria, John (QB)	lda
a.	Barrera, Manuel (LB)	Kansas State	132		(choice from Minnesota)	
b.	Kegler, Clarence (T)	South Carolina State	155	9.	Otis, Paul (DT)	Houst
υ.	region, charence (1)	(Choice from Minnesota)	133	10.	Wilsey, Bill (LB)	Fresno Sta
	Griffin, Danny (RB)		157	11.	Whitcomb, Jim (WR)	Emporia State (Ka
		Texas-Arlington	184	12.	Choice to Baltimore	Ellipulia State (Ka
	Smith, Dave (WR)	Indiana (PA)				C 41 C 116
	Crennel, Carl (LB)	West Virginia	209	13.	Homan, Jim (G)	Southern Califor
٥.	Brown, Isaiah (DB)	Stanford	236	14.	Anderson, Chet (TE)	Minnes
1.	Hunt, Calvin (C)	Baylor	261	15.	Love, Mike (RB)	Abilene Christi
2.	Sharp, Rick (DT)	Washington	288	16.	Smith, Bill (C)	Oreg
3.	Main, Billy (RB)	Oregon State	313	17.	Davenport, Mike (RB)	Wyomi
4.	Askon, Bert (LB)	Texas Southern	340		•	
5.	Keppy, Glen (DT)	Wisconsin-Platteville	365	196	66 - 3rd Overall (14 offensive, 1 d	efensive)
ŝ.	Yanossy, Frank (DT)	Tennessee	392	Rd	Player	Sch
2.	Key, Harry (TE)	Mississippi Valley State	417			
•				1.	Leftridge, Dick (RB)	West Virgi
96	9 - 4th Overall (9 offensive, 7	defensive Lkicker)		2.	Gagner, Larry (G)	Flor
				3.	Killorin, Pat (C)	Syracu
d	Player		chool	4.	Choice to Chicago	
	Greene, Joe (DT)	North Texas		5.	Choice to Detroit	
а.	Hanratty, Terry (QB)	Notre	Dame	6.	Choice to Minnesota	
b.	Bankston, Warren (RB)	1	ulane	7.	Boozer, Emerson (RB)	Maryland St
	(choice from San Francisco)			8.	Choice to New York	-
	Kolb, Jon (C)	Oklahoma	State	9.	Stewart, Dale (WR)	Pittsbu
	Campbell, Bob (RB)		State	10.	Marion, Jerry (RB)	Wyom
	Choice to St.Louis		_	11.	Washington, Charley (RB)	Grambl
	Choice to Green Bay		_	12.	Choice to Dallas	Olding
а.		North Texas	Ctata	13.		Footore Now May
	Beatty, Charles (DB)				Dial, Benjy (QB)	Eastern New Mex
b.	Brown, Chadwick (OT)	East Texas		14.	Novogratz, Joe (LB)	Pittsbu
	Cooper, Joe (WR)	Tennessee		15.	Dobson, Joe (OT)	Ida
	Sodaski, John (DB)		anova	16.	Long, Jim (WR)	Puro
0.	Greenwood, L.C.(DE)	Arkansas A		17.	Brundage, Mike (QB)	Oreş
1.	Washington, Clarence (DT)	Arkansas A	M & N	18.	Lucas, Kenny (QB)	Pittsbu
2.	Fisher, Doug (LB)	San Diego		19.	Neilson, Dave (QB)	Alb
3.	Lynch, John (LB)		Drake	20.	Springer, Ron (OT)	Alb
4.	Houmard, Bob (RB)		Ohio U		-1 0-11-11-11-11	7415
5.	Liberto, Ken (WR)	Louisian				
			A & M			
ŝ.	Mosley, Dock (WR)					

1965 - 3rd Overall		
Rd	Player	School
1.	Choice to Chicago	_
2.	Jefferson, Roy (WR)	Utah
3.	Choice to New York	_
4.	Choice to Detroit	_
5.	Choice to Green Bay	_
6.	Choice to Green Bay	_
7.	Browning, Charlie (RB)	Washington
8.	Howley, Bill (E)	Pittsburgh
9.	Neville, Tom (T)	Mississippi State
10.	Tobey, Dave (C)	Oregon
11.	Molden, Frank (T)	Jackson State
12.	Lofquist, Craig (B)	Minnesota
13.	Wilburn, J.R.(B)	South Carolina
14.	Butler, Jim (B)	Edward Waters
15.	Carrell, John (T)	Texas Tech
16.	Dusenbury, Doug (K)	Kansas State
17.	Canale, Whit (B)	Tennessee
18.	Howard, Bob (B)	Stanford
19.	Price, Lonnie (B)	Southwestern Louisiana
20.	Fertig, Craig (QB)	South Carolina

700	4 - 10th overall	
Rd	Player	School
1.	Martha, Paul (B)	Pittsburgh
2a.	Choice to Chicago	_
2b.	Kelly, Jim (E)	Notre Dame
	(Choice from Chicago)	
3.	Baker, Ralph (LB)	Penn State
4.	McGee, Ben (T)	Jackson State
5.	Alley, T. W.(T)	William & Mary
6.	Gibson, Tom (G)	South Carolina
7.	Smith, Bobby (B)	North Texas State
8.	Currington, Bob (B)	North Carolina College
9.	Nichols, Bob (T)	Stanford
10.	Choice to Cleveland	_
11.	Soleau, Bob (G)	William & Mary
12.	Sherman, Bob (B)	lowa
13.	Baker, Glenn (T)	Washington State
14.	Jenkins, Tom (G)	Ohio State
15.	Brown, Barry (E)	Florida
16.	Kesler, Ed (B)	North Carolina
17.	Shaw, Dennis (C)	Detroit
18.	Dobbins, Oliver (B)	Morgan State
19.	Marshall, Don (T)	Lehigh
20.	Generalovich, Brian (E)	Pittsburgh

Rd	Player	School
1.	Choice to Chicago	_
2.	Choice to Baltimore	_
3.	Choice to Green Bay	_
4.	Choice to Chicago	_ _ _ _
5.	Choice to Los Angeles	_
6.	Choice to Chicago	_
7.	Choice to Green Bay	_
8.	Atkinson, Frank (T)	Stanford
9.	Carrington, Gene (T)	Boston College
10.	Nelsen, Bill (QB)	Southern California
11.	Dixon, Hewritt (B)	Florida A & M
12.	Curry, Roy (B)	Jackson State
13.	Gray, Hal (LB)	Los Angeles State
14.	Dickerson, Bob (E)	Bethune-Cookman
15.	Szykowny, Matt (QB)	lowa
16.	Russell, Andy (LB)	Missouri
17.	Stein, Tim (C)	Miami (Ohio)
18.	Bradshaw, Jim (B)	Chattanooga
19.	Berg, Roger (T)	St. Thomas (Minn.)
20.	Traficant, Jim (OB)	Pittsburgh

196	32 - 5th Overall	
Rd	Player	School
1.	Ferguson, Bob (B)	Ohio State
2.	Choice to Chicago	_
3.	Choice to Los Angeles	_
4.	Choice to Detroit	_
5.	Choice to Baltimore	_ _ _
6.	Choice to San Francisco	_
7.	Collins, Jack (B)	Texas
8.	Ballman, Gary (B)	Michigan State
9.	Powers, John (E)	Notre Dame
10.	Vignali, Larry (G)	Pitt
11.	Willis, Bob (E)	California
12.	Mudie, Sam (QB)	Rutgers
13.	Woodward, Dave (T)	Auburn
14.	Whittaker, Jim (E)	Nevada
15.	Hatch, Vern (E)	North Carolina College
16.	Ply, Bobby (QB)	Baylor
17.	Tucker, Nat (B)	Florida A & M
18.	Yarbrough, Darrell (T)	Northwest Louisiana State
19.	Kuprok, John (E)	Pittsburgh
20.	Knight, John (B)	Valparaiso

196	31 - 6th Overall	
Rd	Player	School
1.	Choice to San Francisco	_
2.	Pottios, Myron (LB)	Notre Dame
3.	Choice to Detroit	_
4.	Choice to San Francisco	_
5.	Choice to Baltimore	_
6.	Choice to Los Angeles	_
7.	Hoak, Dick (B)	Penn State
8.	Balthazar, George (T)	Tennessee A & I
9.	Choice to San Francisco	_
10.	Mack, Bill (B)	Notre Dame
11.	Clement, Henry (B)	North Carolina
12.	Jackunas, Frank (T)	Detroit
13.	Choice to San Francisco	_
14.	Schmitz, Bob (LB)	Montana State
15.	McCown, Ray (B)	West Texas State
16.	Scott, Wilbert (B)	Indiana
17.	Nofsinger, Terry (QB)	Utah
18.	Simko, John (E)	Augustana (S.D.)
19.	Wyatt, Bernie (B)	lowa
20.	Jones, Mike (B)	San Jose State

196	1960 - 6th Overall		
Rd	Player	School	
1.	Spikes, Jack (B)	TCU	
2.	Choice to Cleveland	_	
3.	Choice to Los Angeles	=	
4.	Choice to Detroit	_	
5.	Choice to Chicago Cardinals	_	
6.	Choice to Los Angeles	_	
7.	Dennis, Lonnie (G)	Brigham Young	
8.	Lanphear, Dan (G)	Wisconsin	
9.	Harris, Marshall (B)	TCU	
10.	Kapele, John (T)	Brigham Young	
11.	Choice to San Francisco	_	
12.	Butler, Earl (T)	North Carolina	
13.	Womack, Joe (B)	Los Angeles State	
14.	Keys, Brady (B)	Colorado State	
15.	Essenmacker, Larry (T)	Alma	
16.	Ames, Dave (B)	Richmond	
17.	Chamberlain, Dale (B)	Miami (Ohio)	
18.	Lee, Charley (T)	lowa	
19.	Turley, Howard (E)	Louisville	
20.	Harshberger, George (T)	Wichita	

-	59 - 5th Overall		195	57 - 5th Overall	
₹d	Player	School	Rd	Player	Schoo
1.	Choice to San Francisco	_	1.	Dawson, Lenny (QB)	Purdu
	Choice to Detroit	_	2.	Michael, Bill (T)	Ohio Stat
3.	Choice to Los Angeles	_	3.	Owens, Don (T)	Mississippi Souther
	Choice to Los Angeles	_	4.	Choice to Washington	
	Choice to Green Bay	_	5.	Richards, Perry (E)	Detro
i.	Choice to Detroit	_	6.	Volkert, George (B)	Georgia Teo
	Choice to Washington	_	7.	Johnson, Curley (B)	Housto
3.	Barnett, Tom (B)	Purdue	8.	Choice to Chicago Bears	
١.	Davis, Hal (G)	Houston	9.	Hutchings, Charley (T)	Miami (Fla
0.	Gunnels, Riley (T)	Georgia	10.	Jelic, Ralph (B)	Pittsburg
1.	Curtis, Overton (B)	Utah State	11.	Hughes, Dick (B)	Tul
2.	Pavliska, Bill (B)	Baylor	12.	Ellison, Vern (G)	Oregon Sta
3.	Bohling, Dewey (B)	Hardin-Simmons	13.	Underwood, Dwaine (T)	Oklahoma A &
4.	Peppercorn, John (E)	Kansas	14.	Crawford, Jim (B)	Wyomi
5.	Brodnax, John (B)	LSU	15.	Canil, Herman (T)	Pittsbur
6.	Carrico, Bill (G)	North Texas State	16.	Choice to Baltimore	i ittobui
7.	Leeka, Bill (T)	UCLA	17.	Salvaterra, Corny (B)	Pittsbur
8.	Seinturier, John (T)	Southern California	18.	Bigbee, Len (E)	East Texas Sta
9.		Wisconsin	19.		
9. 0.	Kocourek, Dave (E)	Clemson	20.	Bennett, Phil (E) Szuchan, John (T)	Miami (Fl North Carolina Sta
1.	Hayes, Rudy (B)				
	Green, Johnny (QB)	Chattanooga	21.	Cichowski, Gene (QB)	India
2.	Polk, Burley (T)	Hardin-Simmons	22.	Thomas, Aurelius (G)	Ohio Sta
3.	Davie, Ernye (B)	McMurry (Tex.)	23.	Pollock, Bob (T)	Pittsbur
4.	Farmer, Wayne (T)	Purdue	24.	Francis, Gary (E)	Illino
5.	Miller, Ron (E)	Vanderbilt	25.	Hinesley, Jim (E)	Michigan Sta
6.	Scott, John (T)	Ohio State	26.	Swann, Bob (T)	Vanderb
7.	Tolar, Charley (B)	Northwestern Louisiana	27.	Konkoly, Bob (B)	Xav
8.	Hall, Ronnie (B)	Missouri Valley	28.	Kolinsky, Frank (T)	Tenness
9.	Loncar, Dick (T)	Notre Dame	29.	Ramage, Tom (G)	Utah Sta
30.	Fjerstad, Willus (B)	Minnesota	30.	Serier, Don (E)	Arkansas Sta
19!	58 - 9th Overall		195	56 - 5th Overall	
		School			Scho
d	Player	School —	Rd	Player	
d	Player Choice to San Francisco	_	Rd Bonu	Player us Choice: Glick, Gary (B)	Scho Colorado Sta Mississippi Sta
d	Player Choice to San Francisco Krutko, Larry (B)	— West Virginia	Rd Bonu 1.	Player us Choice: Glick, Gary (B) Davis, Art (B)	Colorado Sta Mississippi Sta
d	Player Choice to San Francisco Krutko, Larry (B) Krisher, Bill (G)	_	Rd Bonu 1. 2.	Player us Choice: Glick, Gary (B) Davis, Art (B) Krupa, Joe (T)	Colorado Sta Mississippi Sta Purd
d	Player Choice to San Francisco Krutko, Larry [B] Krisher, Bill [G] Choice to Los Angeles	West Virginia Oklahoma —	Rd Bonu 1. 2. 3.	Player us Choice: Glick, Gary (B) Davis, Art (B) Krupa, Joe (T) Taylor, Jim (C)	Colorado Sta Mississippi Sta Purd Bay
d	Player Choice to San Francisco Krutko, Larry [B] Krisher, Bill [G] Choice to Los Angeles Choice to Los Angeles	West Virginia Oklahoma —	Rd Bonu 1. 2. 3. 4.	Player us Choice: Glick, Gary (B) Davis, Art (B) Krupa, Joe (T) Taylor, Jim (C) Murley, Dick (G)	Colorado Sta Mississippi Sta Purd Bay Purd
d	Player Choice to San Francisco Krutko, Larry [B] Krisher, Bill [G] Choice to Los Angeles Choice to Los Angeles Lasse, Dick [E]	West Virginia Oklahoma —	Rd Bonu 1. 2. 3. 4.	Player sc Choice: Glick, Gary (B) Davis, Art (B) Krupa, Joe (T) Taylor, Jim (C) Murley, Dick (G) Murakowski, Bill (B)	Colorado Sta Mississippi Sta Purd Bay Purd Purd
d	Player Choice to San Francisco Krutko, Larry [8] Krisher, Bill [6] Choice to Los Angeles Choice to Los Angeles Lasse, Dick [E] Choice to Bultimore	West Virginia Oklahoma —	Rd Bonu 1. 2. 3. 4. 5.	Player us Choice: Glick, Gary (B) Davis, Art (B) Krupa, Joe (T) Taylor, Jim (C) Murley, Dick (G) Murley, Dick (B) Taylor, Ray (B)	Colorado Ste Mississippi Sta Purd Bay Purd Purd
d	Player Choice to San Francisco Krutko, Larry [B] Krisher, Bill [G] Choice to Los Angeles Choice to Los Angeles Lasse, Dick [E] Choice to Battimore Choice to Detroit	West Virginia Oklahoma — — Syracuse —	Rd Bonu 1. 2. 3. 4. 5. 6. 7.	Player Schoice: Glick, Gary (B) Davis, Art (B) Krupa, Joe (T) Taylor, Jim (C) Murley, Dick (G) Murakowski, Bill (B) Taylor, Ray (B) Gaspari, Dick (C)	Colorado Sta Mississippi Sta Purd Bay Purd Purd T George Washingt
d	Player Choice to San Francisco Krutko, Larry [8] Krisher, Bill [6] Choice to Los Angeles Choice to Los Angeles Lasse, Dick [F] Choice to Bottimore Choice to Detroit Choice to Detroit	West Virginia Oklahoma — Syracuse —	Rd Bonu 1. 2. 3. 4. 5. 6. 7.	Player Schoice: Glick, Gary (B) Davis, Art (B) Krupa, Joe (T) Taylor, Jim (C) Murley, Dick (G) Murakowski, Bill (B) Taylor, Ray (B) Gaspari, Dick (C) Wellman, Vere (G)	Colorado Sta Mississippi Sta Purd Bay Purd Purd T George Washingt Wich
d	Player Choice to San Francisco Krutko, Larry [8] Krisher, Bill [6] Choice to Los Angeles Choice to Los Angeles Lasse, Dick [E] Choice to Baltimore Choice to Betroit Choice to Detroit Campbell, Dick [D]	West Virginia Oklahoma — Syracuse — — Marquette	Rd Bonu 1. 2. 3. 4. 5. 6. 7. 8. 9.	Player schoice: Glick, Gary (B) Davis, Art (B) Krupa, Joe (T) Taylor, Jim (C) Murley, Dick (G) Murakowski, Bill (B) Taylor, Ray (B) Gaspari, Dick (C) Wellman, Vere (G) Edmonds, Wayne (G)	Colorado Sta Mississippi Sta Purd Bay Purd T George Washingt Wich
d	Player Choice to San Francisco Krutko, Larry [B] Krisher, Bill [G] Choice to Los Angeles Choice to Los Angeles Lasse, Dick [E] Choice to Baltimore Choice to Betroit Choice to Detroit Campbell, Dick [D] Aldrich, Larry [E]	West Virginia Oklahoma	Rd Bonu 1. 2. 3. 4. 5. 6. 7. 8. 9. 10.	Player Schoice: Glick, Gary (B) Davis, Art (B) Krupa, Joe (T) Taylor, Jim (C) Murley, Dick (G) Murakowski, Bill (B) Taylor, Ray (B) Gaspari, Dick (C) Wellman, Vere (G) Edmonds, Wayne (G) Baldacci, Lou (B)	Colorado Sta Mississippi Sta Purd Bay Purd T George Washingt Wich
d	Player Choice to San Francisco Krutko, Larry [8] Krisher, Bill [6] Choice to Los Angeles Choice to Los Angeles Lasse, Dick [F] Choice to Bottimore Choice to Detroit Campbell, Dick [D] Aldrich, Larry [F] Reed, Leroy [8]	West Virginia Oklahoma — Syracuse — — Marquette	Rd Bonu 1. 2. 3. 4. 5. 6. 7. 8. 9. 10. 11.	Player schoice: Glick, Gary (B) Davis, Art (B) Krupa, Joe (T) Taylor, Jim (C) Murley, Dick (G) Murley, Dick (G) Murley, Dick (G) Easpari, Dick (C) Wellman, Vere (G) Edmonds, Wayne (G) Baldacci, Lou (B) Choice to Detroit	Colorado Sta Mississippi Sta Purd Bay Purd T George Washingt Wich Notre Dar
d	Player Choice to San Francisco Krutko, Larry [B] Krisher, Bill [G] Choice to Los Angeles Choice to Los Angeles Lasse, Dick [E] Choice to Battimore Choice to Betroit Choice to Betroit Campbell, Dick [D] Aldrich, Larry [E] Reed, Leroy [B]	West Virginia Oklahoma — Syracuse — — Marquette Idaho Mississippi	Rd Bonu 1. 2. 3. 4. 5. 6. 7. 8. 9. 10. 11. 12.	Player Schoice: Glick, Gary (B) Davis, Art (B) Krupa, Joe (T) Taylor, Jim (C) Murley, Dick (G) Murakowski, Bill (B) Taylor, Ray (B) Gaspari, Dick (C) Wellman, Vere (G) Edmonds, Wayne (G) Baldacci, Lou (B) Choice to Detroit Tarasovic, Phil (E)	Colorado St Mississippi St Purd Bay Purd Purd T George Washing Wich Notre Da Michig
d.	Player Choice to San Francisco Krutko, Larry [8] Krisher, Bill [6] Choice to Los Angeles Choice to Los Angeles Lasse, Dick [F] Choice to Baltimore Choice to Betroit Choice to Detroit Campbell, Dick (D) Aldrich, Larry [F] Reed, Leroy [8] Choice to San Francisco Jennings, Doyle [T]	West Virginia Oklahoma	Rd Bonu 1. 2. 3. 4. 5. 6. 7. 8. 9. 10. 11. 12. 13.	Player Schoice: Glick, Gary (B) Davis, Art (B) Krupa, Joe (T) Taylor, Jim (C) Murley, Dick (G) Murakowski, Bill (B) Taylor, Ray (B) Gaspari, Dick (C) Wellman, Vere (G) Edmonds, Wayne (G) Baldacci, Lou (B) Choice to Detroit Tarasovic, Phill (E) Holley, Weldon (B)	Colorado Sta Mississippi Sta Purd Bay Purd T George Washing Wich Notre Dar Michig
d	Player Choice to San Francisco Krutko, Larry [B] Krisher, Bill [G] Choice to Los Angeles Choice to Los Angeles Lasse, Dick [E] Choice to Bottimer Choice to Detroit Campbell, Dick [D] Aldrich, Larry [E] Reed, Leroy [B] Choice to San Francisco Jennings, Doyle [T] Sears, Ed [B]	West Virginia Oklahoma	Rd Bonu 1. 2. 3. 4. 5. 6. 7. 8. 9. 10. 11. 12. 13. 14.	Player sc Choice: Glick, Gary (B) Davis, Art (B) Krupa, Joe (T) Taylor, Jim (C) Murley, Dick (G) Murakowski, Bill (B) Taylor, Ray (B) Gaspari, Dick (C) Wellman, Vere (G) Edmonds, Wayne (G) Baldacci, Lou (B) Choice to Detroit Tarasovic, Phill (E) Holley, Weldon (B) Emmons, Jim (T)	Colorado Sta Mississippi Sta Purd Bay Purd T George Washing Wich Notre Dar Michig
d	Player Choice to San Francisco Krutko, Larry [B] Krisher, Bill [G] Choice to Los Angeles Choice to Los Angeles Lasse, Dick [E] Choice to Bathimore Choice to Detroit Choice to Betroit Campbell, Dick [D] Aldrich, Larry [E] Reed, Leroy [B] Choice to San Francisco Jennings, Doyle [T] Sears, Ed [B] Perkins, John [T]	West Virginia Uklahoma	Rd Bonu 1. 2. 3. 4. 5. 6. 7. 8. 9. 10. 11. 12. 13. 14. 15.	Player schoice: Glick, Gary (B) Davis, Art (B) Krupa, Joe (T) Taylor, Jim (C) Murley, Dick (G) Murakowski, Bill (B) Taylor, Ray (B) Gaspari, Dick (C) Wellman, Vere (G) Edmonds, Wayne (G) Baldacci, Lou (B) Choice to Detroit Tarasovic, Phil (E) Holley, Weldon (B) Emmons, Jim (T) Choice to San Francisco	Colorado Sta Mississippi Sta Purd Bay Purd Purd Ti George Washing Wich Notre Dar Michig Ya Bay
d	Player Choice to San Francisco Krutko, Larry [B] Krisher, Bill [G] Choice to Los Angeles Choice to Los Angeles Lasse, Dick [E] Choice to Baltimore Choice to Betroit Choice to Betroit Campbell, Dick (D) Aldrich, Larry [E] Reed, Leroy [B] Choice to San Francisco Jennings, Doyle [T] Sears, Ed [B] Perkins, John [T] Lewis, Joe [T]	West Virginia Oklahoma	Rd Bonu 1. 2. 3. 4. 5. 6. 7. 8. 9. 10. 11. 12. 13. 14. 15. 16.	Player Schoice: Glick, Gary (B) Davis, Art (B) Krupa, Joe (T) Taylor, Jim (C) Murley, Dick (G) Murakowski, Bill (B) Taylor, Ray (B) Gaspari, Dick (C) Wellman, Vere (G) Edmonds, Wayne (G) Baldacci, Lou (B) Choice to Detroit Tarasovic, Phil (E) Holley, Weldon (B) Emmons, Jim (T) Choice to San Francisco Reed, Lionel (B)	Colorado Sta Mississippi Sta Purd Bay Purd T George Washing Wich Notre Dar Michig Ya Bay Alabar
d	Player Choice to San Francisco Krutko, Larry [B] Krisher, Bill [G] Choice to Los Angeles Choice to Los Angeles Lasse, Dick [E] Choice to Battimore Choice to Betroit Choice to Betroit Campbell, Dick [D] Aldrich, Larry [E] Reed, Leroy [B] Choice to San Francisco Jennings, Doyle [T] Sears, Ed [B] Perkins, John [T] Lewis, Joe [T] Lohoice to Detroit	West Virginia Oklahoma Syracuse Marquette Idaho Mississippi Oklahoma Florida Mississippi Southern Compten JC (Calit.)	Rd Bonu 1. 2. 3. 4. 5. 6. 7. 8. 9. 10. 11. 12. 13. 14. 15. 16. 17.	Player sc Choice: Glick, Gary (B) Davis, Art (B) Krupa, Joe (T) Taylor, Jim (C) Murley, Dick (G) Murakowski, Bill (B) Taylor, Ray (B) Gaspari, Dick (C) Wellman, Vere (G) Edmonds, Wayne (G) Baldacci, Lou (B) Choice to Detroit Tarasovic, Phil (E) Holley, Weldon (B) Emmons, Jim (T) Choice to San Francisco Reed, Lionel (B) Schmitt, Bill (G)	Colorado Ste Mississippi Ste Purd Bay Purd T George Washingi Wich Notre Da Michig Ya Bay Alabar Central Oklahoma Ste
d	Player Choice to San Francisco Krutko, Larry [B] Krisher, Bill [G] Choice to Los Angeles Choice to Los Angeles Lasse, Dick [E] Choice to Baltimore Choice to Betroit Choice to Betroit Campbell, Dick (D) Aldrich, Larry [E] Reed, Leroy [B] Choice to San Francisco Jennings, Doyle [T] Sears, Ed [B] Perkins, John [T] Lewis, Joe [T]	West Virginia Uklahoma	Rd Bonu 1. 2. 3. 4. 5. 6. 7. 8. 9. 10. 11. 12. 13. 14. 15. 16. 17. 18.	Player Schoice: Glick, Gary (B) Davis, Art (B) Krupa, Joe (T) Taylor, Jim (C) Murley, Dick (G) Murakowski, Bill (B) Taylor, Ray (B) Gaspari, Dick (C) Wellman, Vere (G) Edmonds, Wayne (G) Baldacci, Lou (B) Choice to Detroit Tarasovic, Phil (E) Holley, Weldon (B) Emmons, Jim (T) Choice to San Francisco Reed, Lionel (B)	Colorado Ste Mississippi Ste Purd Bay Purd T George Washingi Wich Notre Da Michig Ya Bay Alabar Central Oklahoma Ste
d	Player Choice to San Francisco Krutko, Larry [B] Krisher, Bill [G] Choice to Los Angeles Choice to Los Angeles Lasse, Dick [E] Choice to Bottimer Choice to Detroit Campbell, Dick [D] Aldrich, Larry [E] Reed, Leroy [B] Choice to San Francisco Jennings, Doyle [T] Sears, Ed [B] Perkins, John [T] Lewis, Joe [T] Choice to Detroit Keady, Gene [B] Johnson, George [T]	West Virginia Oklahoma Syracuse Marquette Idaho Mississippi Oklahoma Florida Mississippi Southem Compten JC (Calif.) Kansas State Wake Forest	Rd Bonu 1. 2. 3. 4. 5. 6. 7. 8. 9. 10. 11. 12. 13. 14. 15. 16. 17.	Player schoice: Glick, Gary (B) Davis, Art (B) Krupa, Joe (T) Taylor, Jim (C) Murley, Dick (G) Murakowski, Bill (B) Taylor, Ray (B) Gaspari, Dick (C) Wellman, Vere (G) Edmonds, Wayne (G) Baldacci, Lou (B) Choice to Detroit Tarasovic, Phil (E) Holley, Weldon (B) Emmons, Jim (T) Choice to Son Francisco Reed, Lione (B) Schmitt, Bill (G) Stephans, John (B) Jacobs, Jerry (G)	Colorado Ste Mississippi Ste Purd Bay Purd T George Washingt Wich Notre Dar Michig Ye Bay Alabar Central Oklahoma Ste Pittsbur Holy Cro
d	Player Choice to San Francisco Krutko, Larry [B] Krisher, Bill [G] Choice to Los Angeles Choice to Los Angeles Lasse, Dick [E] Choice to Bothimore Choice to Betroit Choice to Betroit Campbell, Dick [D] Aldrich, Larry [E] Reed, Leroy [B] Choice to San Francisco Jennings, Doyle [T] Sears, Ed [B] Perkins, John [T] Lewis, Joe [T] Choice to Detroit Keady, Gene [B]	West Virginia Oklahoma Syracuse Marquette Idaho Mississippi Oklahoma Florida Mississippi Southern Compten JC (Calif.)	Rd Bonu 1. 2. 3. 4. 5. 6. 7. 8. 9. 10. 11. 12. 13. 14. 15. 16. 17. 18.	Player Schoice: Glick, Gary (B) Davis, Art (B) Krupa, Joe (T) Taylor, Jim (C) Murley, Dick (G) Murakowski, Bill (B) Taylor, Ray (B) Gaspari, Dick (C) Wellman, Vere (G) Edmonds, Wayne (G) Baldacci, Lou (B) Choice to Detroit Tarasovic, Phil (E) Holley, Weldon (B) Emmons, Jim (T) Choice to Son Francisco Reed, Lionel (B) Schmitt, Bill (G) Stephans, John (B)	Colorado Ste Mississippi Ste Purd Bay Purd T George Washingt Wich Notre Dar Michig Ye Bay Alabar Central Oklahoma Ste Pittsbur Holy Cro
d	Player Choice to San Francisco Krutko, Larry [B] Krisher, Bill [G] Choice to Los Angeles Choice to Los Angeles Lasse, Dick [E] Choice to Bottimer Choice to Detroit Campbell, Dick [D] Aldrich, Larry [E] Reed, Leroy [B] Choice to San Francisco Jennings, Doyle [T] Sears, Ed [B] Perkins, John [T] Lewis, Joe [T] Choice to Detroit Keady, Gene [B] Johnson, George [T]	West Virginia Oklahoma	Rd Bonu 1. 2. 3. 4. 5. 6. 7. 8. 9. 10. 11. 12. 13. 14. 15. 16. 17.	Player schoice: Glick, Gary (B) Davis, Art (B) Krupa, Joe (T) Taylor, Jim (C) Murley, Dick (G) Murakowski, Bill (B) Taylor, Ray (B) Gaspari, Dick (C) Wellman, Vere (G) Edmonds, Wayne (G) Baldacci, Lou (B) Choice to Detroit Tarasovic, Phil (E) Holley, Weldon (B) Emmons, Jim (T) Choice to Son Francisco Reed, Lione (B) Schmitt, Bill (G) Stephans, John (B) Jacobs, Jerry (G)	Colorado Sta Mississippi Sta Purd Bay Purd Purd Ti George Washing Wich Notre Dar Michig Ya Bay Alabar Central Oklahoma Sta Pittsbur Holy Cro Florida Sta
d	Player Choice to San Francisco Krutko, Larry [B] Krisher, Bill [G] Choice to Los Angeles Choice to Los Angeles Lasse, Dick [E] Choice to Bot Sangeles Lasse, Dick [E] Choice to Betroit Choice to Betroit Campbell, Dick [D] Aldrich, Larry [E] Reed, Leroy [B] Choice to San Francisco Jennings, Doyle [T] Sears, Ed [B] Perkins, John [T] Lewis, Joe [T] Choice to Detroit Keady, Gene [B] Johnson, George [T] Johnes, Everett [G]	West Virginia Uklahoma	Rd Bonu 1. 2. 3. 4. 5. 6. 7. 8. 9. 10. 11. 12. 13. 14. 15. 16. 17. 18. 19. 20.	Player schoice: Glick, Gary (B) Davis, Art (B) Krupa, Joe (T) Taylor, Jim (C) Murley, Dick (G) Murakowski, Bill (B) Taylor, Ray (B) Gaspari, Dick (C) Wellman, Vere (G) Edmonds, Wayne (G) Baldacci, Lou (B) Choice to Detroit Tarasovic, Phil (E) Holley, Weldon (B) Emmons, Jim (T) Choice to Son Francisco Reed, Lionel (B) Stephans, John (B) Jacobs, Jerry (G) Glatz, Fred (E)	Colorado Sta Mississippi Sta Purd Purd Purd T George Washingi Wich Notre Dar Michig Y Bay Alabar Central Oklahoma Sta Pittsbur Holly Cre Florida Sta Pittsbur
d	Player Choice to San Francisco Krutko, Larry [8] Krisher, Bill [6] Choice to Los Angeles Choice to Los Angeles Lasse, Dick [E] Choice to Bothimore Choice to Detroit Campbell, Dick [D) Aldrich, Larry [E] Reed, Leroy [8] Choice to San Francisco Jennings, Doyle [1] Sears, Ed [8] Perkins, John [1] Lewis, Joe [1] Choice to Detroit Keady, Gene [8] Johnson, George [7] Jones, Everett [6] Thompson, Bill [E]	West Virginia Oklahoma	Rd Bont 1. 2. 3. 4. 5. 6. 7. 8. 9. 10. 11. 12. 13. 14. 15. 16. 17. 18. 19. 20. 21.	Player sc Choice: Glick, Gary (B) Davis, Art (B) Krupa, Joe (T) Taylor, Jim (C) Murley, Dick (G) Murakowski, Bill (B) Taylor, Ray (B) Gaspari, Dick (C) Wellman, Vere (G) Edmonds, Wayne (G) Baldacci, Lou (B) Choice to Detroit Tarasovic, Phil (E) Holley, Weldon (B) Emmons, Jim (T) Choice to San Francisco Reed, Lionel (B) Schmitt, Bill (G) Stephans, John (B) Jacobs, Jerry (G) Glatz, Fred (E) Martell, Gene (T)	Colorado Ste Mississippi Ste Purd Bay Purd Purd George Washingi Wich Notre Dar Bay Alabar Central Oklahoma Ste Florida Ste Pittsbur Notre Dar Flittsbur Notre Dar
d	Player Choice to San Francisco Krutko, Larry [B] Krisher, Bill [G] Choice to Los Angeles Choice to Los Angeles Lasse, Dick [E] Choice to Battimore Choice to Bettroit Choice to Bettroit Campbell, Dick [D] Aldrich, Larry [E] Reed, Leroy (B) Choice to San Francisco Jennings, Doyle [T] Sears, Ed [B] Perkins, John [T] Lewis, Joe [T] Choice to Detroit Keady, Gene [B] Johnson, George [T] Jones, Everett [G] Thompson, Bill [E] Trowbridge, Ken [B]	West Virginia Oklahoma	Rd Bonu 1. 2. 3. 4. 5. 6. 7. 8. 9. 10. 11. 12. 13. 14. 15. 16. 17. 18. 19. 20. 21. 22.	Player schoice: Glick, Gary (B) Davis, Art (B) Krupa, Joe (T) Taylor, Jim (C) Murley, Dick (G) Murakowski, Bill (B) Taylor, Ray (B) Taylor, Ray (B) Gaspari, Dick (C) Wellman, Vere (G) Edmonds, Wayne (G) Baldacci, Lou (B) Choice to Detroit Tarasovic, Phil (E) Holley, Weldon (B) Emmons, Jim (T) Choice to San Francisco Reed, Lionel (B) Stephans, John (B) Jacobs, Jerry (G) Glatz, Fred (E) Martell, Gene (T) DilPasquale, Ray (B)	Colorado Sta Mississippi Sta Purd Bay Purd Purd George Washing' Wich Notre Dar Michig Ya Bay Alabar Central Oklahoma Sta Pittsbur Holy Cro Florida Sta Pittsbur
d	Player Choice to San Francisco Krutko, Larry [B] Krisher, Bill [G] Choice to Los Angeles Choice to Los Angeles Lasse, Dick [E] Choice to Bustimore Choice to Detroit Choice to Betroit Campbell, Dick [D] Aldrich, Larry [E] Reed, Leroy [B] Choice to San Francisco Jennings, Doyle [T] Sears, Ed [B] Perkins, John [T] Lewis, Joe [T] Choice to Detroit Keady, Gene [B] Johnson, George [T] Johnes, Everett [G] Thompson, Bill [E] Trowbridge, Ken [B] Roberts, Norm [E]	West Virginia Oklahoma Syracuse Marquette Idaho Mississippi Oklahoma Florida Mississippi Southern Compten JC (Calif.) Kansas State Wake Forest Utah Duke North Carolina State East Texas State	Rd Bond 1. 2. 3. 4. 5. 6. 7. 8. 9. 10. 11. 12. 13. 14. 15. 16. 17. 18. 19. 20. 21. 22. 23.	Player Schoice: Glick, Gary (B) Davis, Art (B) Krupa, Joe (T) Taylor, Jim (C) Murley, Dick (E) Murakowski, Bill (B) Taylor, Ray (B) Gaspari, Dick (C) Wellman, Vere (G) Edmonds, Wayne (G) Baldacci, Lou (B) Choice to Detroit Tarasovic, Phil (E) Holley, Weldon (B) Emmons, Jim (T) Choice to San Francisco Reed, Lionel (B) Stephans, John (B) Jacobs, Jerny (G) Glatz, Fred (E) Martell, Gene (T) DiPasquale, Ray (B) Neft, Pete (DB)	Colorado Ste Mississippi Ste Purd Bay Purd Purd George Washingi Wich Notre Dar Alabar Central Oklahoma Ste Pittsbur Holy Cro Florida Ste Pittsbur Notre Dar Pittsbur Notre Dar Pittsbur Pittsbur Pittsbur Pittsbur Pittsbur
d	Player Choice to San Francisco Krutko, Larry [B] Krisher, Bill [G] Choice to Los Angeles Choice to Los Angeles Lasse, Dick [E] Choice to Bos Angeles Lasse, Dick [E] Choice to Betroit Choice to Betroit Campbell, Dick [D] Aldrich, Larry [E] Reed, Leroy [B] Choice to San Francisco Jennings, Doyle [T] Sears, Ed [B] Perkins, John [T] Lewis, Joe [T] Choice to Detroit Keady, Gene [B] Johnson, George [T] Johnse, Everett [G] Thompson, Bill [E] Trowbridge, Ken [B] Roberts, Norm [E] Grean, Jon [E]	West Virginia Oklahoma Syracuse Syracuse Marquette Idaho Mississippi Oklahoma Florida Mississippi Southern Compten JC (Calif;) Kansas State Wake Forest Utah Duke North Carolina State East Texas State North Texas State Oklahoma A & M	Rd Bond 1. 2. 3. 4. 5. 6. 7. 8. 9. 10. 11. 12. 13. 14. 15. 16. 17. 18. 19. 20. 21. 22. 23. 24. 25.	Player schoice: Glick, Gary (B) Davis, Art (B) Krupa, Joe (T) Taylor, Jim (C) Murley, Dick (G) Murakowski, Bill (B) Taylor, Ray (B) Gaspari, Dick (C) Wellman, Vere (G) Edmonds, Wayne (G) Baldacci, Lou (B) Choice to Detroit Tarasovic, Phill (E) Holley, Weldon (B) Emmons, Jim (T) Choice to San Francisco Reed, Lionel (B) Stephans, John (B) Jacobs, Jerry (G) Glatz, Fred (E) Martell, Gene (T) DiPasquale, Ray (B) Neft, Pete (DB) Engram, Bryan (E) O'Dell, Bill (B)	Colorado Sta Mississippi Sta Purdr Bay Purdr Purd Ti George Washingi Wich Notre Dar Bay Alabar Central Oklahoma Sta Pittsbur Holy Cro Florida Sta Pittsbur Notre Dar Pittsbur
d	Player Choice to San Francisco Krutko, Larry [B] Krisher, Bill [G] Choice to Los Angeles Choice to Los Angeles Lasse, Dick [E] Choice to Bothimore Choice to Detroit Choice to Detroit Campbell, Dick [D] Aldrich, Larry [E] Reed, Leroy [B] Choice to San Francisco Jennings, Doyle [T] Sears, Ed [B] Perkins, John [T] Lewis, Joe [T] Choice to Detroit Keady, Gene [B] Johnson, George [T] Johnes, Everett [G] Thompson, Bill [E] Trowbridge, Ken [B] Roberts, Norm [E] Groce, Bill [B] Evans, Jon [E] Dellinger, Floyd [B]	West Virginia Oklahoma	Rd Bond 1. 2. 3. 4. 5. 6. 7. 8. 9. 10. 11. 12. 13. 14. 15. 16. 17. 18. 19. 20. 21. 22. 23. 24.	Player Schoice: Glick, Gary (B) Davis, Art (B) Krupa, Joe (T) Taylor, Jim (C) Murley, Dick (G) Murakowski, Bill (B) Taylor, Ray (B) Gaspari, Dick (C) Wellman, Vere (G) Edmonds, Wayne (G) Baldacci, Lou (B) Choice to Detroit Tarasovic, Phil (E) Holley, Weldon (B) Emmons, Jim (T) Choice to Son Francisco Reed, Lionel (B) Schmitt, Bill (G) Stephans, John (B) Jacobs, Jerry (G) Glatz, Fred (E) Martell, Gene (T) DiPasquale, Ray (B) Neft, Pete (DB) Engram, Bryan (E) O'Weeney, Frank (G)	Colorado Sta Mississippi Sta Purd Purd Purd Purd George Washingt Wich Notre Dar Michig Ya Bay Alabar Central Oklahoma Sta Pittsbur Holy Cro Florida Sta Pittsbur Notre Dar Pittsbur Notre Dar Pittsbur
d	Player Choice to San Francisco Krutko, Larry [B] Krisher, Bill [G] Choice to Los Angeles Choice to Los Angeles Lasse, Dick [E] Choice to Bos Angeles Lasse, Dick [E] Choice to Betroit Choice to Betroit Campbell, Dick [D] Aldrich, Larry [E] Reed, Leroy [B] Choice to San Francisco Jennings, Doyle [T] Sears, Ed [B] Perkins, John [T] Lewis, Joe [T] Choice to Detroit Keady, Gene [B] Johnson, George [T] Johnse, Everett [G] Thompson, Bill [E] Trowbridge, Ken [B] Roberts, Norm [E] Grean, Jon [E]	West Virginia Oklahoma Syracuse Syracuse Marquette Idaho Mississippi Oklahoma Florida Mississippi Southern Compten JC (Calif;) Kansas State Wake Forest Utah Duke North Carolina State East Texas State North Texas State Oklahoma A & M	Rd Bond 1. 2. 3. 4. 5. 6. 7. 8. 9. 10. 11. 12. 13. 14. 15. 16. 17. 18. 19. 20. 21. 22. 23. 24. 25. 26.	Player schoice: Glick, Gary (B) Davis, Art (B) Krupa, Joe (T) Taylor, Jim (C) Murley, Dick (G) Murakowski, Bill (B) Taylor, Ray (B) Gaspari, Dick (C) Wellman, Vere (G) Edmonds, Wayne (G) Baldacci, Lou (B) Choice to Detroit Tarasovic, Phill (E) Holley, Weldon (B) Emmons, Jim (T) Choice to San Francisco Reed, Lionel (B) Stephans, John (B) Jacobs, Jerry (G) Glatz, Fred (E) Martell, Gene (T) DiPasquale, Ray (B) Neft, Pete (DB) Engram, Bryan (E) O'Dell, Bill (B)	

195	55 - 6th Overall	
Rd	Player	School
1.	Varrichione, Frank (T)	Notre Dame
2.	Choice to Los Angeles	_
3.	Bernet, Ed (E)	SMU
4.	Broussard, Fred (C)	Texas A & M &
		Northwestern Louisiana
5.	Mason, George (T)	Alabama
6.	Harkey, Lem (B)	Emporia
7.	Reeve, Hal (T)	Oregon
8.	Choice to Detroit	_
9.	Unitas, John (QB)	Louisville
10.	Boyle, Terry (T)	Cincinnati
11.	Eaton, Vic (QB)	Missouri
12.	Cooke, Jim (E)	Lincoln (Pa.)
13.	Whitmer, Jim (B)	Purdue
14.	Byrne, John (G)	John Carroll
15.	Duckett, Ellis (B)	Michigan State
16.	Vincent, Frank (C)	Glenville State (W. Va.)
17.	Merchant, Ed (B)	Miami (Ohio)
18.	Maier, George (G)	Marshall
19.	Smith Ed (B)	Texas Southern
20.	Matykiewicz, Lou (E)	lowa
21.	Phenix, Rees (T)	Georgia Tech
22.	McCabe, Richie (B)	Pittsburgh
23.	Holz, Gordy (T)	Minnesota
24.	Mayock, Mike (E)	Villanova
25.	Bull, Charlie (G)	Missouri
26.	Soltau, Jim (E)	Minnesota
27.	Sanford, Bill (B)	Hofstra
28.	Williams, Dave (G)	Ohio State
29.	Sinclair, Bernie (E)	Texas A & M
30.	Caruzzi, Jim (B)	Marquette

1. Lattner, John (B) Notre Dame 2. Stark, Pat (B) Syracuse 3. Miner, Tom (E) Tulsas 4. Choice to Los Angeles — 5. Choice to Son Francisco — 6. Pepper, Laurin (B) Mississippi Southern 7. O'Brien, Jack (E) Florida 8. Cameron, Paul (B) UCLA 9. Zombeck, Joe (E) Pittsburgh 10. Fisher, Bob (T) Tennessee 11. Cimarolli, Lou (B) Pittsburgh 12. Fritz, Don (E) Cincinnati 13. Lattimer, Charley (C) Maryland 14. Bradford, Roger (E) Waynesburg & Duquesne 15. Krol, Cas (T) Detroin 16. Krol, Cas (T) Detroin 17. Fulwyler, Joe (C) Oregon State 18. Penza, Don (E) Notre Dame 19. Rydalch, Don (B) West Chester State 20. Trender, Fred (B) West Chester State	50.	Carazzi, Siiri (D)	manquette
1. Lattner, John (B) Notre Dame 2. Stark, Pat (B) Syracuse 3. Miner, Tom (E) Tulsas 4. Choice to Los Angeles — 5. Choice to San Francisco — 6. Pepper, Laurin (B) Mississippi Southern 7. O'Brien, Jack (E) Florida 8. Cameron, Paul (B) UCLA 9. Zombeck, Joe (E) Pittsburgh 10. Fisher, Bob (T) Tennessee 11. Cimarolli, Lou (B) Pittsburgh 12. Fritz, Don (E) Cincinnati 13. Lattimer, Charley (C) Maryland 14. Bradford, Roger (E) Waynesburg & Duquesne 15. Drake, Tom (G) Chattanooga 16. Krol, Cas (T) Detroin 17. Fulwyler, Joe (C) Oregon State 18. Penza, Don (E) Notte Dame 19. Rydalch, Don (B) Utah 20. Prender, Fred (B) West Chester State	195	4 - 7th Overall	
2. Stark, Pat [B] Syracuse 3 3. Miner, Tom [E] Tulsa 4. Choice to Los Angeles — 5. Choice to San Francisco — 6. Pepper, Laurin [B] Mississippi Southerm 7. O'Brien, Jack [E] B 8. Cameron, Paul [B] UCLA 9. Zombeck, Joe [E] Pittsburgh 10. Fisher, Bob [T] Tennessee 11. Cimarolli, Lou [B] Pittsburgh 12. Fritz, Don [E] Cincinnati 13. Lattimer, Charley [C] Maryland 14. Bradford, Roger [E] Waynesburg & Duquesne 15. Drake, Tom [G] Chattanooga 16. Krol, Cast [T) Oegon State 17. Fulwyler, Joe [C] Oregon State 18. Penza, Don [E] Notre Dame 19. Rydaich, Don [B] Utah 20. Lyasie, Loe [T] Northeastern 21. Tasscrit, Dan [T] Mismi [Fla.]	Rd	Player	School
3. Miner, Tom (E) Tulsa 4. Choice to Los Angeles — 5. Choice to Son Francisco 6. Pepper, Laurin (B) Mississippi Southern 7. O'Brien, Jack (E) Floridata 8. Cameron, Paul (B) UCLA 9. Zombeck, Joe (E) Pittsburgh 10. Fisher, Bob (T) Tennessee 11. Cimarolli, Lou (B) Pittsburgh 12. Fritz, Don (E) Waynesburg & Duquesne 13. Lattimer, Charley (C) Maynesburg & Duquesne 14. Bradford, Roger (E) Waynesburg & Duquesne 15. Drake, Tom (G) Chattanooga 16. Krol, Cas (T) Detroit 17. Fulwyler, Joe (C) Dregon State 18. Penza, Don (E) Notre Dame 19. Rydalch, Don (B) Utah 19. Prender, Fred (B) West Chester State 21. Tassotti, Dan (T) Mismi (Fla.) 22. Lapsley, John (G) Northeastern 23. Pascarella, Joe (T) Penn State 24. Flangagan, Jack (E) Detroit 25. Barron, Jim (T) Mississippi State & Tulsa 26. Varaits, Joe (B) Penn 27. Yewcic, Tom (B) Michigan State 28. Bush Joe (G) Notre Dame		Lattner, John (B)	Notre Dame
4. Choice to Los Angeles Choice to San Francisco Repper, Laurin (B) Nississippi Southem O'Brien, Jack (E) Scambeck, Joe (E		Stark, Pat (B)	Syracuse
5. Choice to San Francisco 6. Pepper, Laurin (B) Mississippi Southem 7. O'Brien, Jack (E) Florida 8. Cameron, Paul (B) UCLA 9. Zombeck, Joe (E) Pittsburgh 10. Fisher, Bob (T) Tennessee 11. Cimarolli, Lou (B) Pittsburgh 12. Fritz, Don (E) Cincinnati 13. Lattimer, Charley (C) Maryland 14. Bradford, Roger (E) Waynesburg & Duquesne 15. Drake, Tom (G) Chattanooga 16. Krol, Cas (T) Detroit 17. Fulwyler, Joe (C) Oregon State 18. Perza, Don (E) Notre Dame 19. Perade, Fred (B) West Chester State 20. Prender, Fred (B) West Chester State 21. Lapsley, John (G) Northeastern 22. Lapsley, John (G) Northeastern 23. Pascarella, Joe (T) Penn State 24. Flangagan, Jack (E) Detroit		Miner, Tom (E)	Tulsa
6. Pepper, Laurin [B] Mississippi Southern 7. O'Brien, Jack (E) Florida 8. Cameron, Paul (B) UCLA 9. Zombeck, Joe (E) Pittsburgh 10. Fisher, Bob (T) Tennessee 11. Cimarolli, Lou (B) Pittsburgh 12. Fritz, Don (E) Cincinnati 13. Lattimer, Charley (C) Maynesburg & Duquesne 14. Bradford, Roger (E) Waynesburg & Duquesne 15. Drake, Tom (G) Chattanooga 16. Krol, Cas (T) Detroit 17. Fulwyler, Joe (C) Oregon State 18. Penza, Don (E) Notre Dame 19. Rydalch, Don (B) Utah 20. Prender, Fred (B) West Chester State 21. Tassouti, Dan (T) Mismi (Fla.) 22. Lapsley, John (G) Northeastern 23. Pascarella, Joe (T) Penn State 24. Flangagan, Jack (E) Detroit 25. Barron, Jim (T) Mississippi State & Tulse 26. Varaits, Joe (B) Penn 27. Yewcic, Tom (B) Michigan State 28. Bush Joe (G) Notre Dame			_
7. 0'Brien, Jack (E) Florida 8. Cameron, Paul (B) UCLA 9. Zombeck, Joe (E) Pittsburgh 10. Fisher, Bob (I) Tennessee 11. Cimarolli, Lou (B) Pittsburgh 12. Fritz, Don (E) Cincinnati 13. Lattimer, Charley (C) Maryland 14. Bradford, Roger (E) Waynesburg & Duquesne 15. Drake, Tom (G) Chattanooga 16. Krol, Cast (I) Detroin 17. Fulwyler, Joe (C) Oregon State 18. Penza, Don (E) Notre Dame 19. Rydalch, Don (B) Utah 20. Prender, Fred (B) West Chester State 21. Tassorti, Dan (T) Mismi (Fla.) 22. Lapsley, John (G) Northeastern 23. Pascarella, Joe (T) Penn 24. Flangagan, Jack (E) Detroin 25. Varaits, Joe (B) Michigan State 26. Varaits, Joe (B) Michigan State			_
8. Cameron, Paul (B) UCLA 2 Zombeck, Joe (E) Pittsburgh 10. Fisher, Bob (T) Tennessee 11. Cimarolli, Lou (B) Pittsburgh 12. Fritz, Don (E) Cincinnati 13. Lattimer, Charley (C) Maryland 14. Bradford, Roger (E) Waynesburg & Duquesne 15. Drake, Tom (G) Chattanooga 16. Krol, Cas (T) Detroit 17. Fulwyler, Joe (C) Oregon State 18. Penza, Don (E) Notre Dame 19. Rydalch, Don (B) Utah 20. Prender, Fred (B) West Chester State 21. Tassotti, Dan (T) Miamin (Fra.) 22. Lapsley, John (G) Northeastern 23. Pascarella, Joe (T) Penn State 24. Flangagan, Jack (E) Detroit 25. Barron, Jim (T) Mississispipi State & Tulsa 27. Yewcic, Tom (B) Michigan State 28. Bush Joe (G) Notre Dame	6.	Pepper, Laurin (B)	Mississippi Southern
9. Zombeck, Joe (E) Pittsburgh 10. Fisher, Bob (T) Tennessee 11. Cimarolli, Lou (B) Pittsburgh 12. Fritz, Don (E) Cincinnati 13. Lattimer, Charley (C) Maryland 14. Bradford, Roger (E) Waynesburg & Duquesne 15. Drake, Tom (G) Chattanooga 15. Drake, Tom (G) Chattanooga 16. Krol, Cas (T) Detroit 17. Fulwyler, Joe (C) Oregon State 18. Penza, Don (E) Notre Dame 19. Rydalch, Don (B) West Chester State 19. Rydalch, Don (B) West Chester State 19. Lapsley, John (G) Northeastern 22. Lapsley, John (G) Northeastern 23. Pascarella, Joe (T) Penn State 24. Flangagan, Jack (E) Detroit 25. Barron, Jim (T) Mississippi State & Tulsa 26. Varaits, Joe (B) Michigan State 27. Yewcic, Tom (B) Michigan State 28. Bush Joe (G) John Carnel 29. Fagan, Joe (T) John Carnel 20. John Carnel 20. John Carnel 20. Fagan, Joe (T) John Carnel 20. John Carnel 20. Fagan, Joe (T) John Carnel 20. John Carnel 21. John Carnel 22. John Carnel 23. John Carnel 24. John Carnel 25. John Carnel 26. John Carnel 27. John Carnel 28. John Carnel 29. John Carnel 20.	7.	O'Brien, Jack (E)	Florida
10. Fisher, Bob (T) Tennessee		Cameron, Paul (B)	
11. Cimarolli, Lou (B) Pittsburgh 12. Fritz, Don (E) Cincinnati 13. Lattimer, Charley (C) Maryland 14. Bradford, Roger (E) Waynesburg & Duquesne 15. Drake, Tom (G) Chattanooga 16. Krol, Cas (T) Detroin 17. Fulwyler, Joe (C) Oregon State 18. Penza, Don (E) Notre Dame 19. Rydalch, Don (B) Utah 20. Prender, Fred (B) West Chester State 21. Tassotti, Dan (T) Miami (Fla.) 22. Lapsley, John (G) Northeastern 23. Pascarella, Joe (T) Penn State 24. Flangagan, Jack (E) Detroin 25. Barron, Jim (T) Mississippi State & Tulsa 26. Varaitis, Joe (B) Penn 27. Yewcic, Tom (B) Michigan State 28. Bush Joe (G) John Carroll 29. Fagan, Joe (T) John Carroll		Zombeck, Joe (E)	Pittsburgh
12. Fritz, Don (E) Cincinnati 14. Bradford, Roger (E) Waynesburg & Duquesne 15. Drake, Tom (G) Chattanooga 16. Krol, Cast (T) Detroit 17. Fulwyler, Joe (C) Oregon State 18. Penza, Don (E) Notre Dame 19. Rydalch, Don (B) Utah 20. Prender, Fred (B) West Chester State 21. Tassorti, Dan (T) Mismi (Fla.) 22. Lapsley, John (G) Northeastern 23. Pascarella, Joe (T) Penn State 24. Flangagan, Jack (E) Detroit 25. Barron, Jim (T) Mississippi State & Tulsa 26. Varaits, Joe (B) Michigan State 27. Yewcic, Tom (B) Michigan State 28. Fagan, Joe (T) John Carroll 29. Fagan, Joe (T) John Carroll 29. Fagan, Joe (T) John Carroll 29. Fagan, Joe (T) John Carroll 20. Fagan, Joe (T) John Carroll 21. May State 22. Fagan, Joe (T) John Carroll 23. May State 24. Wayness Michigan State 25. Fagan, Joe (T) John Carroll 26. Fagan, Joe (T) John Carroll 27. May State 28. May State 29. Fagan, Joe (T) John Carroll 29. Fagan, Joe (T) John Carroll 20. Fagan, Joe (T) John Carroll 20. Fagan, Joe (T) John Carroll 21. Tassort 22. Wayness 23. Wayness 24. Wayness 25. Wayness 26. Wayness 27. Wayness 28. Wayness 28. Wayness 29. Wayness 29. Wayness 20. Wayness 21. Wayness 22. Wayness 23. Wayness 24. Wayness 25. Wayness 26. Wayness 27. Wayness 28. Wayness 29. Wayness 20. Wayness 20. Wayness 20. Wayness 20. Wayness 20. Wayness 21. Wayness 22. Wayness 23. Wayness 24. Wayness 25. Wayness 26. Wayness 27. Wayness 28. Wayness 29. Wayness 29. Wayness 20. Wayness 20. Wayness 20. Wayness 20. Wayness 20. Wayness 20. Wayness 21. Wayness 22. Wayness 23. Wayness 24. Wayness 25. Wayne		Fisher, Bob (T)	Tennessee
13. Lattimer, Charley (C) Maryland 14. Bradford, Roger [E] Waynesburg & Dauesne 15. Drake, Fom [G) Chattanooga 16. Krol, Cas [T) Detroit 17. Fulwyler, Joe (C) Oregon State 18. Penza, Don [E) Notre Dame 19. Rydalch, Don [B) Utah 20. Prender, Fred [B) West Chester State 21. Tassotti, Dan [T] Miami [Fla.] 22. Lapsley, John [G) Northeastern 23. Pascarella, Joe [T] Penn State 24. Flangagan, Jack [E) Detroit 25. Saron, Jim [T] Mississipipi State & Tulsa 26. Varaitis, Joe [B) Penn 27. Yewcic, Tom [B) Michigan State 28. Bush Joe [G] Notre Dame 29. Fagan, Joe [T] John Carroll			
14. Bradford, Roger (Ē) — Waynesburg & Duquesne 15. Drake, Tom (G) — Chattanooga 16. Krol, Cas [T] — Detroid 17. Fulwyler, Joe (C) — Oregon State 18. Penza, Don (E) — Notre Dame 19. Rydalch, Don (B) — Utah 20. Prender, Fred (B) — West Chester State 21. Tassotti, Dan (T) — Miami (Fla.) 22. Lapsley, John (G) — Northeastern 23. Pascarella, Joe (T) — Penn State 24. Flangagan, Jack (E) — Detroit 25. Barron, Jim (T) — Mississippi State & Tulsa 26. Varaitis, Joe (B) — Penn 27. Yewcic, Tom (B) — Michigan State 28. Bush Joe (G) — Notre Dame 29. Fagan, Joe (T) — John Carroll			
15. Drake, Tom (G) Chattanooga 16. Krol, Cas (T) Detroit 17. Fulwyler, Joe (C) Oregon State 18. Penza, Don (E) Notre Dame 19. Rydalch, Don (B) Utah 20. Prender, Fred (B) West Chester State 21. Tassotti, Dan (T) Miami (Fla.) 22. Lapsley, John (G) Northeastern 23. Pascarella, Joe (T) Penn State 24. Flangagan, Jack (E) Detroit 25. Barron, Jim (T) Mississippi State & Bulsa 26. Varatits, Joe (B) Penn 27. Yewcic, Tom (B) Michigan State 28. Bush Joe (G) Notre Dame 29. Fagan, Joe (T) John Carroll			
16. Krol, Cas (T) Detroit 17. Fulwyler, Joe (C) Oregon State 18. Penza, Don (E) Notre Dame 19. Rydalch, Don (B) Utah 20. Prender, Fred (B) West Chester State 21. Tassotti, Dan (T) Miami (Fla.) 22. Lapsley, John (G) Northeastern 23. Pascarella, Joe (T) Penn State 24. Flangagan, Jack (E) Detroit 25. Barron, Jim (T) Mississipipi State & Tulsa 26. Varaits, Joe (B) Penn 27. Yewcic, Tom (B) Michigan State 28. Bush Joe (G) John Carroll 29. Fagan, Joe (T) John Carroll 29. Fagan, Joe (T) John Carroll 20. John		Bradford, Roger (E)	
17. Fulwyler, Joe (C) Oregon State 18. Penza, Don (E) Notre Dame 18. Rydalch, Don (B) Utah 20. Prender, Fred (B) West Chester State 21. Tassotti, Dan (T) Mismi (Fla.) 22. Lapsley, John (C) Northeastern 24. Flangagan, Jack (E) Detroit 25. Barron, Jim (T) Mississippi State & Tulsa 26. Varaits, Joe (B) Penn 27. Yewcic, Tom (B) Michigan State 28. Bush Joe (G) Notre Dame 29. Fagan, Joe (T) John Carroll		Drake, Tom (G)	Chattanooga
18. Penza, Don (E) Notre Dame 19. Rydalch, Don (B) Utah 20. Prender, Fred (B) West Chester State 21. Tassotti, Dan (T) Miami (Fla.) 22. Lapsley, John (G) Northeastern 23. Pascarella, Joe (T) Penn State 24. Flangagan, Jack (E) Detroit 25. Barron, Jim (T) Mississippi State & Tulsa 26. Varatits, Joe (B) Penn 27. Yewcic, Tom (B) Michigan State 28. Bush Joe (G) Notre Dame 29. Fagan, Joe (T) John Carroll			Detroit
19. Rydaich, Don (B) Utah 20. Prender, Fred (B) West Chester State 21. Tassotti, Dan (T) Miami (Fla.) 22. Lapsley, John (G) Northeastern 23. Pascarella, Joe (T) Penn State 24. Flangagan, Jack (E) Detroit 25. Barron, Jim (T) Mississippi State & Tulsa 26. Varaitis, Joe (B) Penn 27. Yewcic, Tom (B) Michigan State 28. Bush Joe (G) Notre Dame 29. Fagan, Joe (T) John Carroll	17.	Fulwyler, Joe (C)	Oregon State
20. Prender, Fred (B) West Chester State 21. Iassotti, Dan (T) Miami (Fla.) 22. Lapsley, John (G) Northeastern 23. Pascarella, Joe (T) Penn State 24. Flangagan, Jack (E) Detroit 25. Barron, Jim (T) Mississispip State & Tulsa 26. Varaitis, Joe (B) Penn 27. Yewcic, Tom (B) Michigan State 28. Bush Joe (G) Notre Dame 29. Fagan, Joe (T) John Carroll			Notre Dame
21. Tassotti, Dan [T] Miami (Fla.) 22. Lapsley, John [G] Northeastern 23. Pascarella, Joe [T] Penn State 24. Flangagan, Jack [E] Detroit 25. Barron, Jim [T] Mississippi State & Tulsa 26. Varatitis, Joe [B] Penn 27. Yewcic, Tom [B] Michigan State 28. Bush Joe [G] Notre Dame 29. Fagan, Joe [T] John Carroll			
22. Lapsley, John (c) Northeastern 23. Pascarella, Joe (T) Penn State 24. Flangagan, Jack (E) Detroit 25. Barron, Jim (T) Mississippi State & Tulsa 26. Varaits, Joe (B) Penn 27. Yewcic, Tom (B) Michigan State 28. Bush Joe (G) Notre Dame 29. Fagan, Joe (T) John Carroll			
23. Pascarella, Joe [T] Penn State 24. Flangagan, Jack [E] Detroit 25. Barron, Jim [T] Mississippi State & Tulsa 26. Varaitis, Joe [B] Penn 27. Yewcic, Tom [B] Michigan State 28. Bush Joe [G] Notre Dame 29. Fagan, Joe [T] John Carroll			
24. Flangagan, Jack (É) Detroit Barron, Jim (T) Mississippi State & Tulsa 25. Varaitis, Joe (B) Penn 27. Yewcic, Tom (B) Michigan State 28. Bush Joe (G) Notre Dame 29. Fagan, Joe (T) John Carroll			
25. Barron, Jim (T) Mississispipi State & Tulsa 26. Varaitis, Joe (B) Penn 27. Yewcic, Tom (B) Michigan State 28. Bush Joe (G) Notre Dame 29. Fagan, Joe (T) John Carroll			
26. Varaitis, Joe (B) Penn 27. Yewcic, Tom (B) Michigan State 28. Bush Joe (G) Notre Dame 29. Fagan, Joe [T] John Carroll		Flangagan, Jack (E)	Detroit
27. Yewcic, Tom (B) Michigan State 28. Bush Joe (G) Notre Dame 29. Fagan, Joe (T) John Carroll		Barron, Jim (T)	
28. Bush Joe (G) Notre Dame 29. Fagan, Joe (T) John Carroll		Varaitis, Joe (B)	
29. Fagan, Joe (T) John Carroll			Michigan State
	28.	Bush Joe (G)	Notre Dame
 Sweatte, Juel (B) Oklahoma 		Fagan, Joe (T)	John Carroll
	30.	Sweatte, Juel (B)	Oklahoma

Rd	Player	School
1.	Marchibroda, Ted (QB)	Detroit & St. Bonaventure
2.	Johnson, John Henry (B)	St. Marys (Cal.) & Arizona State
3.	Matuszak, Marv (LB)	Tulsa
4.	Colteryann, Lloyd (E)	Maryland
5.	Gaona, Bob (T)	Wake Forest
6.	Barton, Tom (G)	Clemson
7.	Alderton, John (E)	Maryland
8.	Perry, Lowell (E)	Michigan
9.	Sarnese, Pat (T)	Temple
10.	Holohan, Frank (T)	Tennessee
11.	Choice to Chicago Bears	_
12.	Robertson, Jerry (B)	Kansas
13.	Davis, Leo (E)	Bradley
14.	Montgomery, Charley (T)	Mississippi
15.	O'Neill, Bob (E)	Notre Dame
16.	Zachary, John (B)	Miami (Ohio)
17.	Quinn, Reed, (B)	Florida
18.	Holben, Carl (T)	Duke
19.	Williams, John (B)	Louisville
20.	Hayley, Will Lee (E)	Auburn
21.	Earley, Don (G)	South Carolina
22.	O'Connor, Ed (T)	Maryland
23.	Correll, Ray (G)	Kentucky
24.	Schneidenbach, Bob (B)	Miami (Fla.)
25.	Hampel, Vic (E)	Houston
26.	McLairen, Jack (E)	Bethune-Cookman
27.	Delaney, Jack (B)	Cincinnati
28.	Cimini, Joe (T)	Mississippi State
29.	Massaro, Art (B)	W & J
30.	Tepe, Lou (C)	Duke

30.	Tepe, Lou (C)	Duke
195	i2 - 6th Overall	
Rd	Player	School
1.	Modzelewski, Ed (B)	Maryland
2.	Tarasovic, George (C)	LSU
3.	Wadiak, Steve (B)	South Carolina
4.	Gearding, Jack [T]	Xavier
5.	Choice to Chicago Bears	_
6.	Choice to Los Angeles	_
7.	Hipps, Claude (B)	Georgia
8.	Choice to Chicago Bears	_
9.	Payne, Herky (B)	Tennessee
10.	Gilmartin, George (B)	Xavier
11.	Spinks, Jack (B)	Alcorn A & M
12.	McFadden, Marv (T)	Michigan State
13.	Flood, Dave (B)	Notre Dame
14.	Davis, June (G)	Texas
15.	Pivirotto, Dick (B)	Princeton
16.	Ladygo, Pete (G)	Maryland
17.	Smithwick, Pat (E)	St. Norberts
18.	MacDonald, Andy (B)	Cen. Michigan
19.	Kerkorian, Gary (QB)	Stanford
20.	Simeone, Dan (T)	Villanova
21.	Babcock, Harry (E)	Georgia
22.	Byrne, Bob (B)	Montana State
23.	Pollock, Vic (B)	Army
24.	Bestwick, Bob (QB)	Pittsburgh
25.	Robinson, Bill (B)	Lincoln (Mo.)
26.	Wilson, Bobby (B)	Alabama
27.	Doyle, Skip (B)	Ohio State
28.	Hanifan, Jerry (B)	St. Bonaventure
29.	Warriner, Chris (E)	Pittsburgh
30.	Kissell, Ed (B)	Wake Forest

17.

19.

21.

22. 23.

25. 26.

27.

29.

30.

24.

18.

20.

Bodine, Al (B)

Powell, Kenneth (E) Gaul, Frank (T)

Tomlinson, Dick (G)

DeNoia, Mike (B)

Burak, Stan (B)

Kersulis, Walt (E)

Weaver, John (G)

Numbers, Bob (C)

Vaccaro, Nick (B)

Kreiser, Elmer (E) Diehl, Jerry (B) DePasqua, Carl (B) Hudak, Ed (T)

STFFIFRS All-Time Draft Picks

195	1 - 9th Overall		194	19 - 6th Overall
Rd		School	Rd	
1.	Player Avinger, Clarence (B)	Alabama	1.	Player Gage, Bobby (B)
2.	Ortmann, Chuck (B)	Michigan	2.	Davis, Harper (B)
۷. 3.	Sulima, George (E)	Boston University	3.	Walsh, Bill (C)
3. 4.	French, Barry (T)	Purdue	4.	Geri, Joe (B)
4. 5.	Sampson, Floyd (B)	McMurry	5.	Long, Bill (E)
5. 6.	Dodrill, Dale (G)	Colorado A & M	6.	Brightwell, Doug
o. 7.	Mathews, Ray (B)	Clemson	7.	Talarico, Bill (B)
8.	Minarik, Hank (E)	Michigan State	8.	Brown, George (G
9.	Schweder, John [G]	Penn	9.	Breenan, Tom (T)
10.	Salata, Paul (E)	Southern California	10.	Hood, Bob (E)
11.	McCutcheon, Joe (G)	Washington & Lee	11.	Sanders, AI (C)
12.	Brandt, Jim (B)	St. Thomas (Minn.)	12.	Finks, Jimmy (B)
13.	Szabo, Bill (T)	Bucknell	13.	Walston, R.R.[G]
14.	Mizerany, Mike (G)	Alabama	14.	Moon, Dave (B)
15.	Webb, Clay (B)	Kentucky	15.	Sobczak, Ed (E)
6.	Oberg, Lambert (C)	Trinity (Conn.)	16.	Snell, Denvard (T)
7.	Ghelmann, Ted (T)	William & Mary	17.	Kissell, Veto (B)
18.	Field, Pat (B)		18.	
9.	Pavilkowski, Bill (B)	Georgia Boston University	19.	Shipman, Clint (T
20.	Donnelly, Tom (T)	Holy Cross	20.	McBridge, Jack (E Mann, Ben (G)
21.	Cheatham, Ernie (T)	Loyola (Cal.)	21.	Jackura, Joe (C)
22.	Hendley, Dick (B)	Clemson	22.	Johnson, Lloyd (I
23.	Minor, Joe (E)	John Carroll	23.	Owens, Jim (E)
24.	Alois, Art (C)	San Francisco	24.	Snowden, Ivan (T
25.	Calvin, Tommy (B)	Alabama	25.	Goff, Bobby (B)
26.	Pearman, Bill (G)	Tennessee	23.	don, bobby (b)
27.	Radcliffe, Bob (B)	Wisconsin	194	18 - 9th Overall
28.	Hansen, Howie (B)	UCLA		
29.	Smith, Fred (E)	Tulsa	Rd	Player
30.	Gruble, John (E)	Tennessee	1.	Edwards, Dan (E)
ΙΟ.	ordbie, John (L)	Termiessee	2.	Nuzum, Jerry (B)
195	0 - 8th Overall		3.	Wozniak, John (G
			4.	Gasparella, Joe (
₹d	Player	School	5.	Luongo, Bill (B)
	Chandnois, Lynn (B)	Michigan State	6.	Cooper, Jim (C)
2.	Stautner, Ernie [T]	Boston College	7.	Ryan, Ed (E)
3.	Hughes, George (G)	William & Mary	8.	Deranek, Dick (B)
1.	Choice to Chicago Bears	_	9.	Redfield, Paul (T)
5.	Allen, Lou (T)	Duke	10.	Papach, George (
.	Mattson, Ed (B)	Trinity (Texas)	11.	Finical, Tom (E)
7.	Smith, Truett (B)	Mississippi State & Wyoming	12.	Lane, Clayton (T)
3.	Rogel, Fran (B)	Penn State	13.	Mazuca, Dick (G)
Э.	Druen, Max (T)	Tulane	14.	McPeak, Bill (E)
10.	Choice to Chicago Cards	_	15.	Messoline, Frank
11.	Williams, Charley (E)	Sam Houston State	16.	Lane, Tom (T)
2.	Choice to Chicago Cards	_	17.	Barbolak, Pete (T)
L3.	Norton, Negley (T)	Penn State	18.	Folger, Fred (B)
L4.	Kynes, Jim (C)	Florida	19.	Snyder, Charley (
15.	Russell, Harry (B)	San Jose State	20.	Stevens, Tally (E)
	Barkouskie, Bernie (G)	Pittsburgh	21.	Norman, Dike (C)
16. 17.	Bodine, Al (B)	Georgia	22.	Simmons, Floyd

Georgia

North Carolina

George Washington

Bloomsburg State

Notre Dame

Scranton

Kansas

Illinois

Lehigh

Florida

Pittsburgh

Notre Dame

Miami (Ohio)

22.	Johnson, Lloyd (B)	
23.	Owens, Jim (E)	
24.	Snowden, Ivan (T)	
25.	Goff, Bobby (B)	
194	8 - 9th Overall	
Rd	Player	
1.	Edwards, Dan (E)	
2.	Nuzum, Jerry (B)	N
3.	Wozniak, John (G)	
4.	Gasparella, Joe (QB)	
5.	Luongo, Bill (B)	
6.	Cooper, Jim (C)	
7.	Ryan, Ed (E)	
8.	Deranek, Dick (B)	
9.	Redfield, Paul (T)	
10.	Papach, George (B)	
11.	Finical, Tom (E)	
12.	Lane, Clayton (T)	
13.	Mazuca, Dick (G)	
14.	McPeak, Bill (E)	
15.	Messoline, Frank (B)	
16.	Lane, Tom (T)	
17.	Barbolak, Pete (T)	
18.	Folger, Fred (B)	
19.	Snyder, Charley (T)	
20.	Stevens, Tally (E)	
21.	Norman, Dike (C)	V
22.	Simmons, Floyd (B)	
23.	Hausser, Paul (T)	
24.	Ramsey, Bob (B)	
25.	Whitlow, Felton (T)	
26.	Bowen, Dinky [B]	
27.	Gibron, Abe (G)	
28. 29.	Hilkene, Bruce [T]	
	Zuchowski, Ted (T)	
30.	DeMatteo, Tony (B)	

Rd	Player	School
1.	Gage, Bobby (B)	Clemson
2.	Davis, Harper (B)	Mississippi State
3.	Walsh, Bill (C)	Notre Dame
4.	Geri, Joe [B]	Georgia
5.	Long, Bill (E)	Oklahoma A & M
6.	Brightwell, Doug (C)	TCU
7.	Talarico, Bill (B)	Penn
8.	Brown, George (G)	TCU
9.	Breenan, Tom (T)	Boston College
10.	Hood, Bob (E)	Alabama
11.	Sanders, AI (C)	Mississippi Southern
12.	Finks, Jimmy (B)	Tulsa
13.		North Texas State
	Walston, R.R.(G)	
14.	Moon, Dave (B)	SMU
15.	Sobczak, Ed (E)	Michigan
16.	Snell, Denvard (T)	Auburn
17.	Kissell, Veto (B)	Holy Cross
18.	Shipman, Clint (T)	East Texas State
19.	McBridge, Jack (E)	Rice
20.	Mann, Ben (G)	Mississippi
21.	Jackura, Joe (C)	Georgia
22.	Johnson, Lloyd (B)	West Texas State
23.	Owens, Jim (E)	Oklahoma
24.	Snowden, Ivan [T]	Texas A & I
25.	Goff, Bobby (B)	Texas A & M
	•	
1948	8 - 9th Overall	
Rd	Blauer	School
	Player Edwards Dan (F)	
1.	Edwards, Dan (E)	Georgia
1. 2.	Edwards, Dan (E) Nuzum, Jerry (B)	Georgia New Mexico A & M
1. 2. 3.	Edwards, Dan (E) Nuzum, Jerry (B) Wozniak, John (G)	Georgia New Mexico A & M Alabama
1. 2. 3. 4.	Edwards, Dan (E) Nuzum, Jerry (B) Wozniak, John (G) Gasparella, Joe (QB)	Georgia New Mexico A & M Alabama Notre Dame
1. 2. 3. 4. 5.	Edwards, Dan (E) Nuzum, Jerry (B) Wozniak, John (G) Gasparella, Joe (QB) Luongo, Bill (B)	Georgia New Mexico A & M Alabama Notre Dame Penn
1. 2. 3. 4. 5.	Edwards, Dan (E) Nuzum, Jerry (B) Wozniak, John (G) Gasparella, Joe (QB) Luongo, Bill (B) Cooper, Jim (C)	Georgia New Mexico A & M Alabama Notre Dame Penn North Texas State
1. 2. 3. 4. 5. 6. 7.	Edwards, Dan (E) Nuzum, Jerry (B) Wozniak, John (G) Gasparella, Joe (QB) Luongo, Bill (B) Cooper, Jim (C) Ryan, Ed (E)	Georgia New Mexico A & M Alabama Notre Dame Penn North Texas State St. Mary's (Cal.)
1. 2. 3. 4. 5. 6. 7.	Edwards, Dan (E) Nuzum, Jerry (B) Wozniak, John (G) Gasparella, Joe (OB) Luongo, Bill (B) Cooper, Jim (C) Ryan, Ed (E) Deranek, Dick (B)	Georgia New Mexico A & M Alabama Notre Dame Penn North Texas State St. Mary's (Cal.) Indiana
1. 2. 3. 4. 5. 6. 7. 8. 9.	Edwards, Dan [E] Nuzum, Jerry [B] Wozniak, John [G] Gasparella, Joe (QB) Luongo, Bill [B] Cooper, Jim [C] Ryan, Ed [E] Deranek, Dick [B] Redfield, Paul [T]	Georgia New Mexico A & M Alabama Notre Dame Penn North Texas State St. Mary's [Cal.] Indiana Colgate
1. 2. 3. 4. 5. 6. 7. 8. 9.	Edwards, Dan [E] Nuzum, Jerry [B] Wozniak, John [G] Gasparella, Joe (OB) Luongo, Bill [B] Cooper, Jim [C] Ryan, Ed [E] Deranek, Dick [B] Redfield, Paul [T] Papach, George [B]	Georgia New Mexico A & M Alabama Notre Dame Penn North Texas State St. Mary's (Cal.) Indiana Colgate Purdue
1. 2. 3. 4. 5. 6. 7. 8. 9. 10.	Edwards, Dan [E] Nuzum, Jerry [B] Wozniak, John [G] Gasparella, Joe (DB] Luongo, Bill [B] Cooper, Jim [C] Ryan, Ed [E] Deranek, Dick [B] Redfield, Paul [T] Papach, George [B] Finical, Tom [E]	Georgia New Mexico A & M Alabama Notre Dame Penn North Texas State St. Mary's [Cal.] Indiana Colgate
1. 2. 3. 4. 5. 6. 7. 8. 9.	Edwards, Dan [E] Nuzum, Jerry [B] Wozniak, John [G] Gasparella, Joe (OB) Luongo, Bill [B] Cooper, Jim [C] Ryan, Ed [E] Deranek, Dick [B] Redfield, Paul [T] Papach, George [B]	Georgia New Mexico A & M Alabama Notre Dame Penn North Texas State St. Mary's (Cal.) Indiana Colgate Purdue
1. 2. 3. 4. 5. 6. 7. 8. 9. 10.	Edwards, Dan [E] Nuzum, Jerry [B] Wozniak, John [G] Gasparella, Joe (DB] Luongo, Bill [B] Cooper, Jim [C] Ryan, Ed [E] Deranek, Dick [B] Redfield, Paul [T] Papach, George [B] Finical, Tom [E]	Georgia New Mexico A & M Alabama Notre Dame Penn North Texas State St. Mary's [Cal.] Indiana Colgate Purdue
1. 2. 3. 4. 5. 6. 7. 8. 9. 10. 11.	Edwards, Dan [E] Nuzum, Jerry [B] Wozniak, John (G) Gasparella, Joe (QB) Luongo, Bill (B) Cooper, Jim (C) Ryan, Ed (E) Deranek, Dick (B) Redfield, Paul (T) Papach, George (B) Finical, Tom (E) Lane, Clayton (T)	Georgia New Mexico A & M Alabama Notre Dame Penn North Texas State St. Mary's (Cal.) Indiana Colgate Purdue Princeton New Hampshire
1. 2. 3. 4. 5. 6. 7. 8. 9. 10. 11. 12.	Edwards, Dan (E) Nuzum, Jerry (B) Wozniak, John (G) Gasparella, Joe (DB) Luongo, Bill (B) Cooper, Jim (C) Ryan, Ed (E) Deranek, Dick (B) Redfield, Paul (T) Papach, George (B) Finical, Tom (E) Lane, Clayton (T) Mazuca, Dick (G)	Georgia New Mexico A & M Alabama Notre Dame Penn North Texas State St. Mary's (Cal.) Indiana Colgate Purdue Princeton New Hampshire Canlisius
1. 2. 3. 4. 5. 6. 7. 8. 9. 10. 11. 12. 13.	Edwards, Dan [E] Nuzum, Jerry [B] Wozniak, John [G] Gasparella, Joe (DB) Luongo, Bill [B] Cooper, Jim [C] Ryan, Ed [E] Deranek, Dick [B] Redfield, Paul [T] Papach, George [B] Finical, Tom [E] Lane, Clayton [T] Mazuca, Dick [G] McPeak, Bill [E]	Georgia New Mexico A & M Alabama Notre Dame Penn North Texas State St. Mary's [Cal.] Indiana Colgate Princeton New Hampshire Canisius Pittsburgh Scranton
1. 2. 3. 4. 5. 6. 7. 8. 9. 10. 11. 12. 13. 14.	Edwards, Dan (E) Nuzum, Jerry (B) Wozniak, John (G) Gasparella, Joe (DB) Luonge, Bill (B) Cooper, Jim (C) Ryan, Ed (E) Deranek, Dick (B) Redfield, Paul (T) Papach, George (B) Finical, Tom (E) Lane, Clayton (T) Mazuca, Dick (G) McPeak, Bill (E) Messoline, Frank (B) Lane, Tom (T)	Georgia New Mexico A & M Alabama Notre Dame Penn North Texas State St. Mary's [Cal.] Indiana Colgate Purdue Princeton New Hampshire Canisius Pittsburgh
1. 2. 3. 4. 5. 6. 7. 8. 9. 10. 11. 12. 13. 14. 15. 16.	Edwards, Dan [E] Nuzum, Jerry [B] Wozniak, John [G] Gasparella, Joe (DB) Luongo, Bill [B] Cooper, Jim [C] Ryan, Ed [E] Deranek, Dick [B] Redfield, Paul [T] Papach, George [B] Finical, Tom [E] Lane, Clayton [T] Mazuca, Dick [G] McPeak, Bill [E] Messoline, Frank [B] Lane, Tom [T] Barbolak, Pete [T]	Georgia New Mexico A & M Alabama Notre Dame Penn North Texas State St. Marys [Cal.] Indiana Colgate Purdue Princeton New Hampshire Canisius Pittsburgh Scranton Muhlenburg Purdue
1. 2. 3. 4. 5. 6. 7. 8. 9. 10. 11. 12. 13. 14. 15. 16. 17.	Edwards, Dan (E) Nuzum, Jerry (B) Wozniak, John (G) Gasparella, Joe (DB) Luongo, Bill (B) Cooper, Jim (C) Ryan, Ed (E) Deranek, Dick (B) Redfield, Paul (T) Papach, George (B) Finical, Tom (E) Lane, Clayton (T) Mazuca, Dick (G) McPeak, Bill (E) Messoline, Frank (B) Lane, Tom (T) Barbolak, Pete (T) Folger, Fred (B)	Georgia New Mexico A & M Alabama Notre Dame Penn North Texas State St. Mary's (Cal.) Indiana Colgate Princeton New Hampshire Canisius Pittsburgh Scranton Muhlenburg Purdue Duke
1. 2. 3. 4. 5. 6. 7. 8. 9. 10. 11. 12. 13. 14. 15. 16. 17.	Edwards, Dan [E] Nuzum, Jerry [B] Wozniak, John [G] Gasparella, Joe (DB) Luongo, Bill [B] Cooper, Jim (C) Ryan, Ed [E] Deranek, Dick [B] Redfield, Paul [T] Papach, George (B) Finical, Tom [E] Lane, Clayton [T] Mazuca, Dick [G] McPeak, Bill [E] Messolline, Frank [B] Lane, Tom [T] Barbolak, Pete [T] Folger, Fred [B] Snyder, Charley [T]	Georgia New Mexico A & M Alabama Notre Dame Penn North Texas State St. Mary's [Cal.] Indiana Colgate Purdue Princeton New Hampshire Canisius Pittsburgh Scranton Muhlenburg Purdue Duke Marshall
1. 2. 3. 4. 5. 6. 7. 8. 9. 10. 11. 12. 13. 14. 15. 16. 17. 18.	Edwards, Dan [E] Nuzum, Jerry [B] Wozniak, John [G] Gasparella, Joe (QB] Luongo, Bill [B] Cooper, Jim [C] Ryan, Ed [E] Deranek, Dick [B] Redfield, Paul [T] Papach, George [B] Finical, Tom [E] Lane, Clayton [T] Mazuca, Dick [G] McPeak, Bill [E] Messoline, Frank [B] Lane, Tom [T] Barbolak, Pete [T] Folger, Fred [B] Snyder, Charley [T] Stevens, Tally [E]	Georgia New Mexico A & M Alabama Notre Dame Penn North Texas State St. Mary's [Cal.] Indiana Colgate Purdue Princeton New Hampshire Canisius Pittsburgh Scranton Muhlenburg Purdue Duke Marshall Utah
1. 2. 3. 4. 5. 6. 7. 8. 9. 10. 11. 12. 13. 14. 15. 16. 17. 18. 19. 20. 21.	Edwards, Dan (E) Nuzum, Jerry (B) Wozniak, John (G) Gasparella, Joe (DB) Luongo, Bill (B) Cooper, Jim (C) Ryan, Ed (E) Deranek, Dick (B) Redfield, Paul (T) Papach, George (B) Finical, Tom (E) Lane, Clayton (T) Mazuca, Dick (G) McPeak, Bill (E) Messoline, Frank (B) Lane, Tom (T) Barbolak, Pete (T) Folger, Fred (B) Snyder, Charley (T) Stevens, Tally (E) Norman, Dike (C)	Georgia New Mexico A & M Alabama Notre Dame Penn North Texas State St. Mary's [Cal.] Indiana Colgate Purdue Princeton New Hampshire Canisius Pittsburgh Scranton Muhlenburg Purdue Duke Marshall Utah Washington & Lee
1. 2. 3. 4. 5. 6. 7. 8. 9. 10. 11. 12. 13. 14. 15. 16. 17. 18. 19. 20. 21. 22.	Edwards, Dan [E] Nuzum, Jerry [B] Wozniak, John [G] Gasparella, Joe (DB) Luongo, Bill [B] Cooper, Jim [C] Ryan, Ed [E] Deranek, Dick [B] Redfield, Paul [T] Papach, George [B] Finical, Tom [E] Lane, Clayton [T] Mazuca, Dick [G] McPeak, Bill [E] Messoline, Frank [B] Lane, Tom [T] Barbolak, Pete [T] Folger, Fred [B] Snyder, Charley [T] Stevens, Tally [E] Norman, Dike [C] Simmons, Floyd [B]	Georgia New Mexico A & M Alabama Notre Dame Penn North Texas State St. Mary's [Cal.] Indiana Colgate Purdue Princeton New Hampshire Canisius Pittsburgh Scranton Muhlenburg Purdue Duke Marshall Utah Washington & Lee
1. 2. 3. 4. 5. 6. 7. 8. 9. 10. 11. 12. 13. 14. 15. 16. 17. 18. 19. 20. 21. 22. 23.	Edwards, Dan (E) Nuzum, Jerry (B) Wozniak, John (G) Gasparella, Joe (DB) Luongo, Bill (B) Cooper, Jim (C) Ryan, Ed (E) Deranek, Dick (B) Redfield, Paul (T) Papach, George (B) Finical, Tom (E) Lane, Clayton (T) Mazuca, Dick (G) McPeak, Bill (E) Messoline, Frank (B) Lane, Tom (T) Barbolak, Pete (T) Folger, Fred (B) Snyder, Charley (T) Stevens, Tally (E) Norman, Dike (C) Simmons, Floyd (B) Hausser, Paul (T)	Georgia New Mexico A & M Alabama Notre Dame Penn North Texas State St. Mary's (Cal.) Indiana Colgate Princeton New Hampshire Canisius Pittsburgh Scranton Muhlenburg Purdue Duke Marshall Utah Washington & Lee Notre Dame Wichita
1. 2. 3. 4. 5. 6. 7. 8. 9. 10. 11. 12. 13. 14. 15. 16. 17. 18. 19. 20. 21. 22. 23. 24.	Edwards, Dan [E) Nuzum, Jerry [B] Wozniak, John [G] Gasparella, Joe (DB) Luongo, Bill [B] Cooper, Jim (C) Ryan, Ed [E] Deranek, Dick [B] Redfield, Paul [T] Papach, George (B) Finical, Tom [E] Lane, Clayton [T] Mazuca, Dick [G] McPeak, Bill [E] Messoline, Frank [B] Lane, Tom [T] Barbolak, Pete [T] Folger, Fred [B] Snyder, Charley [T] Stevens, Tally [E] Norman, Dike [C] Simmons, Floyd [B] Hausser, Paul [T] Ramsey, Bob [B]	Georgia New Mexico A & M Alabama Notre Dame Penn North Texas State St. Mary's [Cal.] Indiana Colgate Purdue Princeton New Hampshire Canisius Pittsburgh Scranton Muhlenburg Purdue Uutah Washington & Lee Notre Dame Wichita
1. 2. 3. 4. 5. 6. 7. 8. 9. 10. 11. 12. 13. 14. 15. 16. 17. 20. 21. 22. 23. 24. 25.	Edwards, Dan [E] Nuzum, Jerry [B] Wozniak, John [G] Gasparella, Joe (DB] Luongo, Bill [B] Cooper, Jim [C] Ryan, Ed [E] Deranek, Dick [B] Redfield, Paul [T] Papach, George [B] Finical, Tom [E] Lane, Clayton [T] Mazuca, Dick [G] McPeak, Bill [E] Messoline, Frank [B] Lane, Tom [T] Barbolak, Pete [T] Folger, Fred [B] Snyder, Charley [T] Stevens, Tally [E] Norman, Dike [C] Simmons, Flood [B] Hausser, Paul [T] Ramsey, Bob [B] Whitlow, Felton [T]	Georgia New Mexico A & M Alabama Notre Dame Penn North Texas State St. Mary's [Cal.] Indiana Colgate Purdue Princeton New Hampshire Canisius Pittsburgh Scranton Muhlenburg Purdue Duke Marshall Utah Washington & Lee Notre Dame Wichita SMU North Texas State
1. 2. 3. 4. 5. 6. 7. 8. 9. 10. 11. 12. 13. 16. 17. 18. 19. 20. 21. 22. 23. 24. 25. 26.	Edwards, Dan (E) Nuzum, Jerry (B) Wozniak, John (G) Gasparella, Joe (DB) Luongo, Bill (B) Cooper, Jim (C) Ryan, Ed (E) Deranek, Dick (B) Redfield, Paul (T) Papach, George (B) Finical, Tom (E) Lane, Clayton (T) Mazuca, Dick (G) McPeak, Bill (E) Messoline, Frank (B) Lane, Tom (T) Barbolak, Pete (T) Folger, Fred (B) Snyder, Charley (T) Stevens, Tally (E) Norman, Dike (C) Simmons, Floyd (B) Hausser, Paul (T) Ramsey, Bob (B) Whitlow, Fetton (T) Bowen, Dinky (B)	Georgia New Mexico A & M Alabama Notre Dame Penn North Texas State St. Mary's [Cal.] Indiana Colgate Princeton New Hampshire Canisius Pittsburgh Scranton Muhlenburg Purdue Duke Marshall Utah Washington & Lee Notre Dame Wichita SMU North Texas State Georgia Tech
1. 2. 3. 4. 5. 6. 7. 8. 9. 10. 11. 12. 13. 14. 15. 16. 17. 18. 19. 20. 21. 22. 23. 24. 25. 26. 27.	Edwards, Dan [E] Nuzum, Jerry [B] Wozniak, John [G] Gasparella, Joe (DB] Luongo, Bill [B] Cooper, Jim [C] Ryan, Ed [E] Deranek, Dick [B] Redfield, Paul [T] Papach, George (B) Finical, Tom [E] Lane, Clayton [T] Mazuca, Dick [G] McPeak, Bill [E] Messoline, Frank [B] Lane, Tom [T] Barbolak, Pete [T] Folger, Fred [B] Snyder, Charley [T] Stevens, Tally [E] Norman, Dike [C] Simmons, Floyd [B] Hausser, Paul [T] Ramsey, Bob [B] Whitlow, Felton [T] Bowen, Dinky [B] Gibron, Abe [G]	Georgia New Mexica A & M Alabama Notre Dame Penn North Texas State St. Mary's [Cai.] Indiana Colgate Purdue Princeton New Hampshire Canisius Pittsburgh Scranton Muhlenburg Purdue Utah Washington & Lee Notre Dame Wichita SMU North Texas State Georgia Tech Purdue
1. 2. 3. 4. 5. 6. 7. 8. 9. 10. 11. 12. 13. 16. 17. 18. 19. 20. 21. 22. 23. 24. 25. 26.	Edwards, Dan (E) Nuzum, Jerry (B) Wozniak, John (G) Gasparella, Joe (DB) Luongo, Bill (B) Cooper, Jim (C) Ryan, Ed (E) Deranek, Dick (B) Redfield, Paul (T) Papach, George (B) Finical, Tom (E) Lane, Clayton (T) Mazuca, Dick (G) McPeak, Bill (E) Messoline, Frank (B) Lane, Tom (T) Barbolak, Pete (T) Folger, Fred (B) Snyder, Charley (T) Stevens, Tally (E) Norman, Dike (C) Simmons, Floyd (B) Hausser, Paul (T) Ramsey, Bob (B) Whitlow, Fetton (T) Bowen, Dinky (B)	Georgia New Mexico A & M Alabama Notre Dame Penn North Texas State St. Mary's [Cal.] Indiana Colgate Princeton New Hampshire Canisius Pittsburgh Scranton Muhlenburg Purdue Duke Marshall Utah Washington & Lee Notre Dame Wichita SMU North Texas State Georgia Tech

Toledo

Pittsburgh

STEELERS HISTORY

Presbyterian

Michigan State

Muhlenberg

Iowa State

Notre Dame Miami (Fla.)

Scranton

Wisconsin

Rice

STEELERS All-Time Draft Picks

22.

24.

26.

Johnson, George (T) Leitheiser, Bill (G)

Adams, Roger (C)

Verkins, Bob (B)

Castle Clarence (B)

Marino, Marchi (T) Hansen, Bob (E)

Graves, Larry (T) Bruce, Gall (E)

23.

25.

27.

29.

30.

Rd	Player	School	Rd	Player	Schoo
1.	Bechtol, Hub (E)	Texas	1.	Duhart, Paul (B)	Florid
2.	Mastrangelo, John (G)	Notre Dame	2.	Dugger, Jack (E)	Ohio Stat
3.	Wydo, Frank (T)	Cornell	3.	Dellastatious, Bill (B)	Missou
4.	Aschenbrenner, Frank (B)	Northwestern	4.	Adamas, Roger (C)	Florid
5.	Meeks, Bryant (C)	South Carolina	5.	Mehelich, Chuck (E)	Duquesn
6.	Shipkey, Jerry (B)	UCLA	6.	Browning, Greg (E)	Denve
7.	Vander Clute, Bert (G)	Wesleyan	7.	Wolak, Mike (B)	Duquesn
8.	Gibson, Paul (E)	North Carolina State	8.	Hughes, Tom (T)	Purdue & Missou
9.	Medd, Jack (C)	Wesleyan	9.	Pense, Leon (B)	Arkansa
10.	Fitch, Jack (B)	North Carolina	10.	Brandau, Art (C)	Tennesse
11.	Parseghian, Ara (B)	Miami (Ohio)	11.	Ball, Ray (B)	Holy Cros
12.	Moore, Bill (T)	Penn State	12.	Basilone, Frank (B)	Duquesn
13.	Bruno, Larry (B)	Geneva	13.	Monahan, John (E)	Dartmout
14.	Jenkins, Ralph (C)	Clemson	14.	Odelli, Mel (B)	Duquesn
15.		Cincinnati	15.		Duquesii
16.	Nickel, Elbie (E)		16.	Choice to Chicago Bears	Kansas Stat
	Cregar, Bill (C)	Holy Cross		Ungles, Jim (B)	
17.	Mulready, Jerry (B)	North Dakota State	17.	Itzel, John (B)	Pittsburg
18.	Smith, Warren (T)	Kansas Wesleyan	18.	Wizbicki, Alex (B)	Holy Cros
19.	Hamilton, Fred (T)	Vanderbilt	19.	Landrigan, Jim (T)	Holy Cross & Dartmout
20.	Taylor, Fred (E)	TCU	20.	Lilienthal, Bill (T)	Villanov
21.	Bushmaier, Binks (B)	Vanderbilt	21.	Price, Art (B)	Rutge
22.	Davis, Paul (B)	Otterbein	22.	Malmberg, Don (B)	UCL
23.	Kalminar, Tommy (B)	Pitt & Nevada	23.	Hartwell, Everette (E)	Aubui
24.	Mohr, Don (E)	Baldwin-Wallace	24.	Cain, Ed (B)	Ric
25.	Young, Art (G)	Dartmouth	25.	Carlaccini, Angelo (B)	Pittsburg
26.	Sazio, Ralph (T)	William & Mary	26.	Burns, Ed (B)	Boston Colleg
27.	Pitzer, Dick (E)	Army	27.	Stough, Glen (T)	Dul
28.	Stalloni, Tom (T)	Delaware	28.	Marsh, Jim (T)	Oklahoma A &
29.	DiFrancesca, Vince (G)	Northwestern	29.	Grant, Ralph (B)	Buckne
30.	Lahr, Warren (B)	Western Reserve	30.	Kondria, John (T)	St. Vincer
194	l6 - 3rd Overall		194	14 - 10th Overall	
Rd	Player	School	Rd	Player	School
1.	Blanchard, Doc (B)	Army	1.	Podesto, Johnny (B)	St. Mary's (Cal
2.	Clark, George (B)	Duke	2.	Odell, Bob (B)	Per
3.	Rowe, Harmond (B)	Baylor & San Francisco	3.	Gantt, Bob (E)	Dul
4.	Tepsic, Joe (B)	Penn State	4.	McCaffray, Art (T)	Santa Clara & College of Pacif
5.	Seiferling, Jack (B)	Utah State	5.	Owen, George (G)	Wake Fore
ŝ.	Woods, Marion (G)	Clemson	6.	Savage, Dan (B)	Brow
7.	Reinhardt, Tom (T)	Minnesota	7.	Freitas, Jesse (B)	Santa Cla
3.	Ponsetto, Joe (B)	Michigan	8.	Titus, George (C)	Holy Cros
3.	Evans, Bob (B)	Penn	9.	Stofko, Ed (B)	St. Franc
10.	Bonwell, Mel (B)	Central Iowa	10.	Jansante, Val (E)	Duquesr
11.	Holloway, Doc (G)	William & Mary	11.	Buda, Carl (G)	Tuls
12.	Owen, Carroll (B)	Catawba	12.	Gray, Sam (E)	Tuls
13.	Poppin, George (T)	New Mexico	13.	Longacre, Bob (B)	William & Mar
14.	McCain, Bob (E)	Mississippi	14.	Zetty, Les (E)	Muhlenbe
15.	Tallchief, Tom (T)	Oklahoma	15.	Myers, Jim (G)	Tennesse
16.	Perl, Al (B)	Youngstown & Georgia	16.	Gottlieb, Joe (B)	Duquesr
17.	Lopez, Russ (C)	West Virginia	17.	Davis, Hugh (B)	Michigan Sta
Lr. L8.	Garrison, Charles (G)	Wake Forest	18.	Sullivan, Bill (E)	Villanov
19.	Cloud, Bill (T)	Temple	19.	Woodside, Jimmy (C)	Temp
J.			20.	Miller, Bill (B)	Per
n					
	Garbinski, Mike, (B)	Penn State			
20. 21. 22	Loiacano, Charley (C)	Lafayette Pittshurgh	21.	Lawson, Bob (E)	Holy Cros Presbuteria

Duke

Florida

Tulsa

Pittsburgh

Mississippi

Penn State UCLA

Newberry

Washington

22.

23.

24.

26.

27. 28.

29.

30.

25.

Caver, Hank (B)

Carter, Paul (T)

Holben, Dick (T)

Tosti, Joe (E)

Seelinger, Len (B)

Tippee, Howard (B) Malmberg, Charley (T) Ashbaugh, Russ (B) Petroski, Pat (G)

	IO - 3rd Overall			3 - 7th Overall	
Scho	Player	Rd	School	Player	d
Arkans	Eakin, Kay (B)	1.	Minnesota	Daley, Bill (B)	
Tula	Wenzel, Ralph (E)	2.	Baylor	Russell, Jack (E)	
Buckn	Kiick, George (B)	3.	Boston College	Connolly, Harry (B)	
Oklahoi	lvy, Frank [E]	4.	South Carolina	Sossamon, Lou (C)	
Flori	Goff, Clark (T)	5.	St.Mary's (Cal.)	Ratto, Al (C)	
Purd	Bykowski, Frank (G)	6.	St.Mary's (Cal.)	Curry, Ray (E)	
Boston Colle	Cignetti, Pete (B)	۲.	Holy Cross	Murphy, Ed (E)	
Duques	Nery, Carl (G) Boisseau, Dick (T)	8.	Rice	Dwelle, Dick (B)	
Washington & L	Boisseau, Dick (T)	9.	Duquesne	Wukits, Al (C)	
٧ ,	Shu, Paul (B)	10.		Danie In (T)	
Alabai	Cox, Cary (C)	11.	Boston College	Repko, Joe (T)	0.
Catho	Pirro, Rocco (B)	12.	North Carolina State	Boltrek, Pete (T)	1.
Miami (FI	Noppenberg, John (B)	13.	Penn	Shiekman, Mort (G)	2.
Santa Cla	Stublar, Nick (T)	14.	Baylor	Crain, Milt (B)	3.
Santa Cla	McCarthy, Ray (B)	15.	Duquesne	Kielbasa, Max (B)	4.
Penn Sta	Gajecki, Leon (C)	16.	Cincinnati	Skorich, Nick (G)	5.
North Carolina Sta	Sullivan, Mike (E)	17.	Texas	Field, Jackie (B)	6.
		18.	Texas A & M	Bucek, Felix (G)	7.
Gonza	Daly, Seaton (T)		Penn	Welsh, Johnny (B)	8.
Notre Dai	Harvey, Thad (T)	19.	St.Mary's (Cal.)	Compagno, Tony (B)	9.
Colorado Min	Katzenstein, Marvin (T)	20.	Texas A & M	Zapalac, Willie (B)	0.
	39 - 2nd Overall	198	Oregon State	Bain, George (T)	1.
C-L-		Rd	Arkansas	Wynne, Clay (T)	2.
Scho	Player		Duquesne	Cibulas, Joe (T)	3.
	Choice to Chicago Bears	1.	Western Michigan	Yambrick, Bill (C)	4.
_	Choice to Brooklyn	2.	Texas	Freeman, Jack (G)	5.
Bay	Patterson, Bill (B)	3.	Duquesne	Goode, Joe (B)	6.
Oklahoi	McCullough, Hugh (B)	4.	Pittsburgh	Durishan, Jack (T)	7.
North Dakota Sta	Wheeler, Ernie (B)	5. 6.	Texas	Lobpries, Fritz (G)	8.
Bay	Boyd, Sam (E)		Haverford	Jones, Art (B)	9.
Detr	Palumbo, Eddie [B]	7.	Arizona	Ruman, Bob (B)	0.
Michigan Sta	Nelson, Ole (E)	8.	AIIZOIIA	Ruman, bob (b)	U.
Pittsbur	Petro, Steve (G)	9.		2 - 1et Overall	n/I
Carnegie Te	Lee, Jack (B)	10.		2 - 1st Overall	141
Buckr	Tomasetti, Lou (B)	11.	School	Player	d
St. Lo	Cochran, Denny (B)	12.	Virginia	Dudley, Bill (B)	
Pittsbur	Hoffman, Fabian (E)	13.	Texas	Martin, Vern (B)	
South Caroli	Clary, Ed (B)	14.	Santa Clara		
Niag	Tosi, John (C)	15.		Casanega, Ken(B) Kutner, Mal (E)	
Pittsbu	Lezouski, Al (G)	16.	Texas	Kuther, Mai (E)	
Notre Dai	Longhi, Ed (C)	17.	St.Mary's (Tex.)	Sandig, Curt (B)	
Kans	Shrik, Dave (E)	18.	Tulsa	Greene, Charley (T)	
			Tennessee	Butler, Johnny (B)	
Washingt	Peters, Frank (E)	19.	Utah	Spendlove, Floyd (T)	
Washingt	Sheldrake, Tom (E)	20.	Missouri	Chase, Rayburn (B)	
	10 //st 0//	100	Washington	Steele, Ernie (B)	0.
	38 - 4th Overall	195	Columbia	Wood, Thornley (B)	1.
Scho	Player	Rd	TCU	Roach, Bill (E)	2.
Colora	White, Buron (B)	1a.	Tulsa	Holt, Waune (G)	3.
India	Filchock, Frankie (B)	1b.	Louisville	Mosher, Clure (C)	4.
	Filchock, Frankie (B) Choice to New York	2a.	Sam Houston	Law, Hubbard (B)	5.
	Choice to Detroit	2b.	Temple	Tomasic, Andy (B)	6.
Minnes	Midler, Lou (T)	3.			
Duques	Platukis, George (E)	4.	Brigham Young	Chamberlain, Garth (T)	7.
		5.	Duquesne	Rokisky, John (E)	8.
Minnes	King, Ray (E)		Colorado	Jenkins, Ray (B)	9.
North Caroli	Burnette, Tom (B)	6.	Wake Forest	Kapriva, Frank (G)	0.
Ut	McDonough, Paul (E)	7.			
Notre Da	McCarty, Pat (C)	8.		1 - 3rd Overall	()[/]
	Choice to Cleveland	9.			
	Choice to Chicago Cards	10.	School	Player	d
			Boston College	Gladchuk, Chet (C)	
	37 - 5th Overall	1(:):	Creighton	Knolla, Johnny (B)	
Scho	Player	Rd	Wake Forest	Ringgold, Jim (B)	
Duques	Pacrak Mike (C)	1.	Oregon State	Sears, Vic (T)	
	Basrak, Mike (C)	2.	Tennessee	Suffridge, Bob (G)	
SI	Finley, Bob (B)		Marshall	Robert, Jim (C)	
Oklahoi	Breeden, Bill (E)	3.	Mississippi State	Elrod, Ervin (E)	
Oklahoi	Hewes, Bo (B)	4.	Michigan	Fritz, Ralph (G)	
Misso	Frye, Jack (B)	5.	Indiana	Uremovich, Emil (T)	
Т	Roach, Walt (E)	6.		Coverin Paul (E)	
Washingt	Haines, Byron (E)	7.	North Carolina	Severin, Paul (E)	0.
St. Mary's (Ca	Kordick, Marty (G)	8.	Texas Mines	Cotton, Russ (B)	1.
Michig	Patanelli, Matt (E)	9.	LSU	Goree, J.W. (G)	2.
Kentud	Nevers, Stan (T)	10.	Kentucky	Eibner, John (T)	3.
			Duke	McAfee, Wes (B)	4.
	86 - 3rd Overall	192	Miami (Fla.)	Fox, Terry (B)	5.
			Furman	Cornwall, Bill (T)	6.
Scho	Player	Rd	Boston College	Kerr, George (G)	7.
Notre Dar	Shakespeare, Bill (B)	1.	Minnesota	Bjorcklund, Bob (E)	r. 8.
West Virginia Wesley	Barnum, Len (B)	2.		Continuin lim (D)	
Stanfo	Grayson, Bobby (B)	3.	Georgetown	Castiglia, Jim (B)	9.
SI	Spain, Truman(T)	4.	Cornell	Landsberg, Mort (B)	0.
Purd	Sandefur, Wayne (B)	4. 5.			
	Orr, Maurice (T)	6.			
CI	on, maunce (1)	7.			
SI Notro Da	Potore Martu (E)				
Notre Dar	Peters, Marty (E)	۲.			
SI Notre Dai Catho Georgeto	Peters, Marty (E) Karpowich, Ed (T) Meglen, Joe (B)	8. 9.			



Si	TEELERS ALL-TIME SERVICE		MO:	ST TOUCHDOWNS	
	T 05400N0		1.	Franco Harris (1972-83)	100
	ST SEASONS		2.	Hines Ward (1998-2011)	86
1.	Mike Webster (1974-88)	15	3.	Jerome Bettis (1996-2005)	80
2.	Hines Ward (1998-2011)	14	4.	John Stallworth (1974-87)	64
	Donnie Shell (1974-87) John Stallworth (1974-87)		5.	Lynn Swann (1974-82)	53
	` ,		6.	Louis Lipps (1984-91)	46
	Larry Brown (1971-84) Mel Blount (1970-83)		7.	Heath Miller (2005-14) (TE)	45
	Terry Bradshaw (1970-83)		8.	Antonio Brown (2010-15)	43
	Ernie Stautner (1950-63)			Ray Mathews (1951-59)	43
9.	Brett Keisel (2002-14)	13	10.	Buddy Dial (1959-63)	42
٥.	Aaron Smith (1999-2011)	13	SEAS		
	Dermontti Dawson (1988-2000)		1.	Willie Parker (2006)	16
	Gary Anderson (1982-94)		2.	Louis Lipps (1985)	15
	Tunch Ilkin (1980-92)		3.	Antonio Brown (2014)	14
	Jon Kolb (1969-81)			Franco Harris (1976)	14
	L.C. Greenwood (1969-81)		5.	Rashard Mendenhall (2010)	13
	Joe Greene (1969-81)			Jerome Bettis (2004)	13
	Sam Davis (1967-79)		7.	Hines Ward (2002)	12
	Ray Mansfield (1964-76)			Franco Harris (1979)	12
MOS	ST GAMES			Roy Jefferson (1968)	12
1.	Mike Webster (1974-88)	220		Buddy Dial (1961)	12
2.	Hines Ward (1998-2011)	217	GAME		
3.		201	1.		4
4.	, ,	200		Ray Mathews (10/17/54 vs. Cleveland)	4
5.		197	3.	Antonio Brown (12/6/15 vs. Indianapolis)	3
6.	Dermontti Dawson (1988-2000)	184		DeAngelo Williams (9/20/15 vs. San Francisco)	3
7.		183		Le'Veon Bell (12/7/14 at Cincinnati)	3
8.	Ray Mansfield (1964-76)	182		Jerricho Cotchery (11/3/13 at New England)	3
9.	Joe Greene (1969-81)	181		Mewelde Moore (10/19/08 at Cincinnati)	3
10.	David Little (1981-92)	179		Willie Parker (9/7/08 vs. Houston)	3
MOS	ST CONSECUTIVE GAMES PLAYED			Hines Ward (10/22/06 at Atlanta) Jerome Bettis (1/1/06 vs. Detroit)	3
1.	Ray Mansfield (1964-76)	182		Jerome Bettis (9/12/04 vs. Oakland)	3
2.	Mike Webster (1974-85)	177		Richard Huntley (9/12/99 at Cleveland)	3
3.	Dermontti Dawson (1988-99)	170		Charles Johnson (11/1/98 vs. Tennessee)	3
				Yancey Thigpen (12/7/97 vs. Denver)	3
S	TEELERS ALL-TIME SCORING			Jerome Bettis (11/30/97 at Arizona) (OT)	3
				Bam Morris (11/19/95 at Cincinnati)	3
	ST TOTAL POINTS			Erric Pegram (11/5/95 at Chicago)	3
CARE				Barry Foster (9/27/93 at Atlanta)	3
	3 , , , ,	1,343		Merril Hoge (10/29/90 vs. L.A. Rams)	3
2.	Jeff Reed (2002-10), 307 PATs, 204 FGs	919		Eric Green (10/14/90 at Denver)	3
3.	Roy Gerela (1971-78), 293 PATs, 146 FGs	731		Merril Hoge (11/26/89 at Miami)	3
4.	Franco Harris (1972-83), 100 TDs	600		Walter Abercrombie (12/13/86 at N.Y. Jets)	3
5.	Shaun Suisham (2010-15), 173 PATs, 124 FGs	545		Weegie Thompson (11/2/86 vs. Green Bay)	3
SEAS		1.11		Louis Lipps (9/8/85 vs. Indianapolis)	3
1.		141		John Stallworth (11/25/84 vs. San Diego)	3
2.	Gary Anderson (1985), 40 PATs, 33 FGs	139		John Stallworth (11/4/84 vs. Houston)	3
3. 4.	Shaun Suisham (2014), 45 PATs, 29 FGs Shaun Suisham (2013), 39 PATs, 30 FGs	132 129		Jim Smith (9/28/80 vs. Chicago)	3
5.		124		Franco Harris (11/25/79 vs. Cleveland)	3
Э.	Jeff Reed (2004), 40 PATs, 28 FGs	124		Rocky Bleier (12/5/76 vs. Tampa Bay)	3
7.	Kris Brown (2001) 34 PATs, 30 FGs Roy Gerela (1973), 36 PATs, 29 FGs	123		Steve Davis (9/22/74 at Denver)	3
8.	Jeff Reed (2009), 41 PATs, 27 FGs	122		Franco Harris (10/29/72 at Buffalo)	3
9.		119		Earl Gros (12/21/69 vs. New Orleans)	3
J.	Roy Gerela (1972), 35 PATs, 28 FGs	119		John Henry Johnson (10/10/64 at Cleveland)	3
11.	Shaun Suisham (2012), 34 PATs, 28 FGs	118		Buddy Dial (10/27/63 vs. Dallas)	3
	Gary Anderson (1988), 34 PATs, 28 FGs	118		ST FIELD GOALS	
GAME			CARE		
1.	Roy Jefferson (11/3/68 at Atlanta), 4 TDs	24	1.	Gary Anderson (1982-94)	309
	Ray Mathews (10/17/54 vs. Cleveland), 4 TDs	24	2.	Jeff Reed (2002-10)	204
2.	Charles Johnson (11/1/98 vs. Tennessee), 3TDs, 2 2-PT		3.	Roy Gerela (1971-78)	146
			4.	Shaun Suisham (2010-15)	124
			5.	Norm Johnson (1995-98)	105

87.9

82.7

81.9

78.2

77.7

93.8

93.3

93.3

92.0 90.6

90.6

24

22

19

18

416

307

293

173

137

50

45

45

45

44

44

44

41

41

4N

40

40

40

8

7

420

310

306

52

MOST FIELD GOALS (Continued) HIGHEST FIELD GOAL PERCENTAGE SEASON: CAREER (Min. 45 Att.): 1. Norm Johnson (1995) 34 Shaun Suisham (2010-15) (124-141) Gary Anderson (1985) Norm Johnson (1995-98) (105-127) 33 Shaun Suisham (2013) 30 3. Jeff Reed (2002-10) (204-249) Kris Brown (2001) 30 Gary Anderson (1982-94) (309-395) Chris Boswell (2015) 29 5. Kris Brown (1999-2001) (80-103) Shaun Suisham (2014) 29 SEASON (Min. 15 Att.): Roy Gerela (1973) 29 Shaun Suisham (2013) (30-32) 1. Shaun Suisham (2012) 28 Shaun Suisham (2010) (14-15) Jeff Reed (2004) 28 Gary Anderson (1993) (28-30) Gary Anderson (1993) 28 Jeff Reed (2007) (23-25) Gary Anderson (1992) 28 Chris Boswell (2015) (29-32) 28 Gary Anderson (1988) Shaun Suisham (2014) (29-32) Roy Gerela (1972) 28 MOST CONSECUTIVE FIELD GOALS MADE GAME: 1. Shaun Suisham (2013-14) 1. Jeff Reed (12/1/02 vs. Jacksonville) 6 Jeff Reed (2004-05) Gary Anderson (10/23/88 vs. Denver) 6 3. Gary Anderson (1994) MOST FIELD GOAL ATTEMPTS Jeff Reed (2007-08) CAREER: **MOST EXTRA POINTS** Gary Anderson (1982-94) 395 1. CAREER: Jeff Reed (2002-10) 249 1. Garu Anderson (1982-94) 3. Roy Gerela (1971-78) 227 2. Jeff Reed (2002-10) Shaun Suisham (2010-15) 141 3. Roy Gerela (1971-78) 5. Norm Johnson (1995-98) 127 Shaun Suisham (2010-15) 4. SEASON Norm Johnson (1995-98) 5. 1. Kris Brown (2001) 44 SEASON Roy Gerela (1973) 43 1. Matt Bahr (1979) Gary Anderson (1985) 42 Shaun Suisham (2014) Lou Michaels (1962) 42 Jeff Reed (2005) 5. Norm Johnson (1995) 41 Gary Anderson (1984) Roy Gerela (1972) 41 Jeff Reed (2007) Lou Michaels (1963) 41 Roy Gerela (1978) GAME-Roy Gerela (1975) 1. Lou Michaels (12/2/62 at St. Louis) 8 Jeff Reed (2009) LONGEST FIELD GOALS(50-PLUS YARDS) Jeff Reed (2006) Kris Brown (10/14/01 at Kansas Citu) 55 10. Jeff Reed (2004) Norm Johnson (1997) Gary Anderson (11/25/84 vs. San Diego) 55 Gary Anderson [12/8/91 at Houston] 54 Gary Anderson (1985) Shaun Suisham (11/9/14 at N.Y. Jets) 53 Roy Gerela (1976) Jeff Reed (11/8/10 at Cincinnati) 53 GAME: Jeff Reed (9/21/08 at Philadelphia) 53 1. Gary Kerkorian [11/30/52 vs. N.Y. Giants] Gary Anderson [10/21/84 at Indianapolis] 53 Shaun Suisham (10/26/14 vs. Indianapolis) Shaun Suisham (10/11/12 at Tennessee) 52 Gary Anderson (11/25/84 vs. San Diego) Jeff Reed (9/12/10 vs. Atlanta) 52 **MOST EXTRA POINT ATTEMPTS** Kris Brown (9/30/01 at Buffalo) 52 CAREER Kris Brown (11/12/00 vs. Philadelphia) 52 1. Gary Anderson (1982-94) Norm Johnson (11/9/97 at Baltimore) 52 Jeff Reed (2002-10) Gary Anderson (11/13/88 vs. Philadelphia) 52 Roy Gerela (1971-78) Gary Anderson (11/22/87 at Cincinnati) 52 SEASON Gary Anderson [11/17/85 at Houston] 52 1. Matt Bahr (1979) 16. Chris Boswell (12/6/15 vs. Indianapolis) 51 GAME: Chris Boswell (10/18/15 vs. Arizona) 51 1. Gary Kerkorian (11/30/52 vs. N.Y. Giants) Shaun Suisham (12/19/11 at San Francisco) 51 MOST CONSECUTIVE EXTRA POINTS MADE Jeff Reed (10/17/04 at Dallas) 51 Jeff Reed [9/26/04 at Miami] 51 1. Gary Anderson (began 9/11/83 at Green Bay to 12/4/88 at Houston) 202 Jeff Reed (9/14/03 at Kansas City) 51 2. Jeff Reed (began 12/28/03 at Baltimore to 11/3/08 at Washington) 189 Kris Brown (10/25/99 vs. Atlanta) 51 3. Shaun Suisham (11/21/10 vs. Oakland to present) 173 Jeff Reed (12/3/06 vs. Tampa Bay) 50 Jeff Reed (12/1/02 at Jacksonville) 50 50 Norm Johnson [11/19/95 at Cincinnati] Gary Anderson [11/6/94 at Houston] 50 Gary Anderson (9/13/87 vs. San Francisco) 50

50

STEELERS All-Time Individual Leaders

Lou Michaels (9/15/63 at Philadelphia)

	7551500		SEAS	ON:	
5	TEELERS ALL-TIME RUSHING		1.	Barry Foster (1992)	390
MO	ST YARDS RUSHING		2.	Jerome Bettis (1997)	375
CARE			3.	Jerome Bettis (2000)	355
1.		11,950	4.	Willie Parker (2006)	337
2.	Jerome Bettis (1996-2005)	10,571	5.	Rashard Mendenhall (2010)	324
3.	Willie Parker (2004-09)	5,378	6.	Willie Parker (2007)	321
4.	John Henry Johnson (1960-65)	4,381	7.	Jerome Bettis (1996)	320
5.	Frank Pollard (1980-88)	3,989	8.	Jerome Bettis (1998)	316
6.	Dick Hoak (1961-70)	3,965	9.	` ,	310
7.	Barry Foster (1990-94)	3,943	10.	Franco Harris (1977)	300
8.	Rocky Bleier (1968, 1970-80)	3,865	GAM		
9.	Rashard Mendenhall (2008-12)	3,549	1.		41
10.	Walter Abercrombie (1982-87)	3,343	2.	Willie Parker (12/31/06 at Cincinnati)	37
SEAS				Amos Zereoue (11/10/02 vs. Atlanta)	37
1.	Barry Foster (1992)	1,690	4.	Rashard Mendenhall (11/28/10 at Buffalo)	36
2.	Jerome Bettis (1997)	1,665		Jerome Bettis (12/18/04 at N.Y. Giants)	36
3.	Willie Parker (2006)	1,494	7	Jerome Bettis (11/30/97 at Arizona)	36
4.	Jerome Bettis (1996)	1,431	7.		35
5.	Le'Veon Bell (2014)	1,361	8.	Jerome Bettis (11/9/98 vs. Green Bay)	34
6.	Jerome Bettis (2000)	1,341		Jerome Bettis (10/19/97 at Cincinnati)	34
7.	Willie Parker (2007)	1,316		John Henry Johnson (11/17/63 at Washington)	34
8.	Rashard Mendenhall (2010)	1,273		ST RUSHING TOUCHDOWNS	
9.	Franco Harris (1975)	1,246	CARI		
10.	Willie Parker (2005)	1,202	1.	Franco Harris (1972-83)	91
GAMI			2.	Jerome Bettis (1996-2005)	78
1.	Willie Parker (12/7/06 vs. Cleveland)	223	3.	Kordell Stewart (1995-02)	35
2.	John Fuqua (12/20/70 at Philadelphia)	218	4.	Terry Bradshaw (1970-83)	32
3.	Willie Parker (11/12/06 vs. New Orleans)	213	5.	` ,	29
4.	Le'Veon Bell (11/17/14 at Tennessee)	204	6.	Barry Foster (1990-94)	26
5.	John Henry Johnson (10/10/64 at Cleveland)	200		John Henry Johnson (1960-65)	26
6.	Barry Foster (9/13/92 vs. N.Y. Jets)	190	8.	Dick Hoak (1961-70)	25
7.	Le'Veon Bell (12/7/14 at Cincinnati)	185	9.	Willie Parker (2004-09)	24
8.	John Henry Johnson (12/11/60 vs. Philadelphia)	182	10.	Rocky Bleier (1968, 1970-80)	23
9.	Barry Foster (9/18/94 vs. Indianapolis)	179	SEAS		
	Franco Harris (11/20/77 vs. Dallas)	179	1.		14
MO	ST 100-YARD RUSHING GAMES		2.	Rashard Mendenhall (2010)	13
CARE	ER:			Willie Parker (2006)	13
1.	Jerome Bettis (1996-2005)	50	-	Jerome Bettis (2004)	13
2.	Franco Harris (1972-83)	47	5.	DeAngelo Williams (2015)	11
3.	Willie Parker (2004-09)	25		Kordell Stewart (1997)	11
4.	Barry Foster (1990-94)	20		Jerome Bettis (1996)	11 11
5.	John Henry Johnson (1960-65)	15		Barry Foster (1992)	11
SEAS				Franco Harris (1979)	11
1.	J , ,	12	11.	Franco Harris (1977) Franco Harris (1975)	10
2.	Jerome Bettis (1997)	10	11.	Franco Harris (1972)	10
	Jerome Bettis (1996)	10	GAM		10
4.	Willie Parker (2007)	8	1.	DeAngelo Williams (9/20/15 vs. San Francisco)	3
5.	Willie Parker (2006)	7	1.	- .	3
	Jerome Bettis (2000)	7		Willie Parker (9/7/08 vs. Houston) Jerome Bettis (1/1/06 vs. Detroit)	3
	Franco Harris (1972)	7		Jerome Bettis (9/12/04 vs. Dettory	3
MO:	ST RUSHING ATTEMPTS			Jerome Bettis (11/30/97 at Arizona)	3
CARE	ER:			Bam Morris (11/19/95 at Cincinnati)	3
1.	Franco Harris (1972-83)	2,881		Barry Foster (9/27/93 at Atlanta)	3
2.	Jerome Bettis (1996-2005)	2,683		Merril Hoge (11/26/89 at Miami)	3
3.	Willie Parker (2004-09)	1,253		Rocky Bleier (12/5/76 at Tampa Bay)	3
4.	Dick Hoak (1961-70)	1,132		Earl Gros (12/21/69 at New Orleans)	3
5.	John Henry Johnson (1960-65)	1,006		John Henry Johnson (10/10/64 at Cleveland)	3
6.	Frank Pollard (1980-88)	953			
7.	Rocky Bleier (1968, 1970-80)	928			
8.	Barry Foster (1990-94)	915			
9.	Fran Rogel (1950-57)	900			
10.	Rashard Mendenhall (2008-12)	864			

973

STEELERS All-Time Individual Leaders

HIG	HEST RUSHING AVERAGE		SEASO	DN:	
CARE	ER (Min. 1,500 Yards):		1.	Ben Roethlisberger (2014)	4,952
1.	Kordell Stewart (1995-2002)	5.2	2.	Ben Roethlisberger (2009)	4,328
2.	Terry Bradshaw (1970-83)	5.1	3.	Ben Roethlisberger (2013)	4,261
3.	John Henry Johnson (1960-65)	4.4	4.	Ben Roethlisberger (2011)	4,077
4.	Le'Veon Bell (2013-15)	4.3	5.	Ben Roethlisberger (2015)	3,938
	Willie Parker (2004-09)	4.3	6.	Terry Bradshaw (1979)	3,724
	Barry Foster (1990-94)	4.3	7.	Ben Roethlisberger (2006)	3,513
	Sidney Thornton (1977-82)	4.3	8.	Tommy Maddox (2003)	3,414
8.	Frank Pollard (1980-88)	4.2	9.	Terry Bradshaw (1980)	3,339
	John Fuqua (1970-76)	4.2	10.	Ben Roethlisberger (2008)	3,301
	Rocky Bleier (1968, 1970-80)	4.2	GAME		
SEAS	ON (Min. 115 Att.):		1.	Ben Roethlisberger (10/26/14 vs. Indianapolis)	522
1.	` ,	5.6	2.	Ben Roethlisberger (12/20/09 vs. Green Bay)	503
2.	John Henry Johnson (1960)	5.3	3.	Tommy Maddox (11/10/02 vs. Atlanta)	473
3.	Johnny Clement (1947)	5.2	4.	Ben Roethlisberger (11/29/15 at Seattle)	456
4.		5.0	5.	Ben Roethlisberger (11/30/14 vs. New Orleans)	435
	Frenchy Fuqua (1970)	5.0	6.	Ben Roethlisberger (11/5/06 vs. Denver)	433
6.	. ,	4.9	7.	Ben Roethlisberger (10/18/09 vs. Cleveland)	417
7.	Jerome Bettis (2001)	4.8	8.	Bobby Layne (12/13/58 vs. Chicago Cards)	409
	Franco Harris (1975)	4.8	9.	Ben Roethlisberger (9/22/13 vs. Chicago)	406
	Franco Harris (1974)	4.8	10.	Ben Roethlisberger (11/3/13 at New England)	400
10.	• •	4.7	MOS	ST 300-YARD PASSING GAMES	
	Willie Parker (2005)	4.7	CARE	ER:	
	Rocky Bleier (1976)	4.7	1.	Ben Roethlisberger (2004-15)	45
0.0	TF:: 500		2.	Tommy Maddox (2001-05)	6
S	TEELERS ALL-TIME YARDS FROM SCRIMMAGE			Neil O'Donnell (1990-95)	6
TOT	AL YARDS FROM SCRIMMAGE		4.	Terry Bradshaw (1970-83)	4
CARE			5.	Kordell Stewart (1995-02)	3
1.		14,234		Mike Tomczak (1993-99)	3
2.		12,511		Bubby Brister (1986-92)	3
3.	Jerome Bettis (1996-05)	11,377	_	Jim Finks (1949-55)	3
4.		8,834	9.	Mark Malone (1980-87)	2
5.		7,203		Bill Nelsen (1963-67)	2
6.	Heath Miller (2005-15) (TE)	6,577	SEASO		_
7.		6,406	1.	Ben Roethlisberger (2014)	9
8.	Willie Parker (2004-09)	6,075	2.	Ben Roethlisberger (2015)	8
9.	Lynn Swann (1974-82)	5,534	3.	Ben Roethlisberger (2013)	5
10.	Dick Hoak (1961-70)	5,417		Ben Roethlisberger (2011)	5
SEAS	ON:			Ben Roethlisberger (2009)	5
1.	Le'Veon Bell (2014)	2,215	6.	Tommy Maddox (2003)	4
2.	Barry Foster (1992)	2,034		Neil O'Donnell (1995)	4
3.	Antonio Brown (2015)	1,862	8.	Ben Roethlisberger (2012)	3
4.	Jerome Bettis (1997)	1,775		Ben Roethlisberger (2010)	
5.	Willie Parker (2006)	1,716		Ben Roethlisberger (2008)	3
6.	Antonio Brown (2014)	1,711		Terry Bradshaw (1979)	3
7.	Jerome Bettis (1996)	1,553		ST PASSING ATTEMPTS	
8.	Antonio Brown (2013)	1,503	CARE		
_	W.II. D 1 (2001)	4 400	1	Ren Roethlicheger (2004-15)	5 423

1,480

1,477

STEELERS ALL-TIME PASSING

Willie Parker (2007)

Franco Harris (1979)

MOST YARDS PASSING CAREER:

9.

OAILE	Litt.	
1.	Ben Roethlisberger (2004-15)	42,995
2.	Terry Bradshaw (1970-83)	27,989
3.	Kordell Stewart (1995-2002)	13,328
4.	Neil O'Donnell (1990-95)	12,867
5.	Bubby Brister (1986-92)	10,104
6.	Bobby Layne (1958-62)	9,030
7.	Jim Finks (1949-55)	8,622
8.	Mark Malone (1980-87)	8,582
9.	Tommy Maddox (2001-05)	7,139
10.	Mike Tomczak (1993-99)	6,649

	Ben Roethlisberger (2008)	3
	Terry Bradshaw (1979)	3
МО	ST PASSING ATTEMPTS	
CARE	ER:	
1.	Ben Roethlisbeger (2004-15)	5,423
2.	Terry Bradshaw (1970-83)	3,901
3.	Kordell Stewart (1995-2002)	2,107
4.	Neil O'Donnell (1990-95)	1,871
5.	Bubby Brister (1986-92)	1,477
6.	Jim Finks (1949-55)	1,382
7.	Mark Malone (1980-87)	1,374
8.	Bobby Layne (1958-62)	1,156
9.	Tommy Maddox (2001-05)	1,036

10. Mike Tomczak (1993-99)

	T PASSING ATTEMPTS (Continued)			ST CONSECUTIVE PASSES COMPLETED	
EAS			1.	Ben Roethlisberger (11/26/07 vs. Miami)	1
1.	Ben Roethlisberger (2014)	608		Bubby Brister (10/1/89 at Detroit)	1
2.	Ben Roethlisberger (2013)	584	3.	Ben Roethlisberger (10/11/09 at Detroit)	1
3.	Tommy Maddox (2003)	519		Bill Nelson (12/18/66 at Atlanta [11]; 9/17/67 vs. Chicag	o[2]) 1
4.	Ben Roethlisberger (2011)	513	5.	Ben Roethlisberger (12/15/13 vs. Cincinnati)	1
5.	Ben Roethlisberger (2009)	506		Ben Roethlisberger (9/23/12 at Oakland)	1
6.	Neil O'Donnell (1993)	486	7.	Tommy Maddox (10/27/02 at Baltimore)	1
7.	Terry Bradshaw (1979)	472		Bubby Brister (12/27/92 vs. Cleveland)	1
8.	Ben Roethlisberger (2015)	469		Neil O'Donnell (10/11/92 at Cleveland)	1
	Ben Roethlisberger (2008)	469		Mark Malone (11/25/84 vs. San Diego)	1
	Ben Roethlisberger (2006)	469	HTG	HEST COMPLETION PERCENTAGE	
AME				ER: (Min. 500 Att.)	
1.	Ben Roethlisberger (11/30/14 vs. New Orleans)	58	1.	Ben Roethlisberger (3,476-5,423, 2004-15)	64.1
2.	Tommy Maddox (12/8/02 vs. Houston)	57	2.	Tommy Maddox (603-1,036, 2001-05)	58.2
3.	Ben Roethlisberger (12/20/15 vs. Denver)	55	3.	Neil O'Donnell (1,069-1,871, 1990-95)	57.1
	Ben Roethlisberger (11/29/15 at Seattle)	55	4.	Kordell Stewart (1,190-2,107, 1995-02)	56.5
	Neil O'Donnell (12/24/95 at Green Bay)	55	5.	Mike Tomczak (546-973, 1993-99)	56.1
6.	Ben Roethlisberger (11/5/06 vs. Denver)	54	6.	Bubby Brister (776-1,477, 1986-92)	52.5
7.	Neil O'Donnell (11/5/95 at Chicago)	52	7.	Terry Bradshaw (2,025-3,901, 1970-83)	51.9
	Neil O'Donnell (10/19/95 vs. Cincinnati)	52	8.	Mark Malone (690-1,374, 1980-87)	50.2
9.	Ben Roethlisberger (9/29/13 at Minnesota)	51	9.	Bobby Layne (569-1,156, 1958-62)	49.2
0.	Ben Roethlisberger (10/30/11 vs. New England)	50	10.	Jim Finks (661-1,382, 1949-55)	47.8
	Joe Gilliam (9/22/74 at Denver)	50	10.	Dick Shiner (245-513, 1968-69)	47.8
/105	T PASSES COMPLETED		SFAS	ON: (Min. 250 Att.)	41.0
ARE	R:		1.	Ben Roethlisberger (319-469, 2015)	68.0
1.	Ben Roethlisberger (2004-15)	3,476	2.	Ben Roethlisberger (408-608, 2014)	67.1
2.	Terry Bradshaw (1970-83)	2,025	3.	Ben Roethlisberger (337-506, 2009)	66.6
3.	Kordell Stewart (1995-2002)	1,190	4.	Ben Roethlisberger (196-295, 2004)	66.4
4.	Neil O'Donnell (1990-95)	1,069	5.	Ben Roethlisberger (264-404, 2007)	65.3
5.	Bubby Brister (1986-92)	776	6.	Ben Roethlisberger (375-584, 2013)	64.2
6.	Mark Malone (1980-87)	690	7.	Ben Roethlisberger (284-449, 2012)	63.3
7.	Jim Finks (1949-55)	661	8.	Ben Roethlisberger (324-513, 2011)	63.2
8.	Tommy Maddox (2001-05)	603	9.	Ben Roethlisberger (168-268, 2005)	62.7
9.	Bobby Layne (1958-62)	569	10.	Tommy Maddox (234-377, 2002)	62.1
0.	Mike Tomczak (1993-99)	546		: (Min. 20 Att.)	02.1
EAS(340	1.	Ben Roethlisberger (18-21, 11/26/07 vs. Miami)	05 7
1.	Ben Roethlisberger (2014)	408	2.	Kordell Stewart (22-26, 11/24/02 vs. Cincinnati)	84.6
2.	Ben Roethlisberger (2013)	375	3.	Ben Roethlisberger (21-25, 10/17/04 at Dallas	
3.	Ben Roethlisberger (2009)	337	э.	Neil O'Donnell (21-25, 9/19/93 vs. Cincinnati)	84.0
4.	Ben Roethlisberger (2011)	324	5.		
- . 5.	Ben Roethlisberger (2015)	319	6.	Ben Roethlisberger (20-24, 9/27/15 at St. Louis Ben Roethlisberger (18-22, 10/7/07 vs. Seattle	
6.	Tommy Maddox (2003)	298	ь.		•
7.	Ben Roethlisberger (2012)	284	•	Mark Malone (18-22, 11/25/84 vs. San Diego)	81.8
	0 1		8.	Ben Roethlisberger (40-49, 10/26/14 vs. Indianapolis	
8. 9.	Ben Roethlisberger (2008) Ben Roethlisberger (2006)	281 280	9.	Mike Tomczak (22-27, 10/27/96 at Atlanta)	81.5
9. 0.	G		10.	Ben Roethlisberger (20-25, 12/15/13 vs. Cincinnati)	
o. Ame	Neil O'Donnell (1993)	270		Ben Roethlisberger (16-20, 12/20/07 vs. St. Louis	J 8U.U
		40	MO:	ST TOUCHDOWN PASSES	
1.	Ben Roethlisberger (12/20/15 vs. Denver)		CARE	ER:	
	Ben Roethlisberger (10/26/14 vs. Indianapolis)	40	1.	Ben Roethlisberger (2004-15)	27
3.	Ben Roethlisberger (11/5/06 vs. Denver)	38	2.	Terry Bradshaw (1970-83)	21
4.	Ben Roethlisberger (11/29/15 at Seattle)	36	3.	Kordell Stewart (1995-02)	7
	Ben Roethlisberger (9/29/13 at Minnesota)	36	4.	Neil O'Donnell (1990-95)	6
	Ben Roethlisberger (9/23/12 at Oakland)	36	5.	Bobby Layne (1958-62)	E
	Ben Roethlisberger (10/30/11 vs. New England)	36	6.	Jim Finks (1949-55)	5
^	Neil O'Donnell (11/5/95 at Chicago)	34	7.	Mark Malone (1980-87)	5
		33			5
8. 9.	Ben Roethlisberger (9/10/09 vs. Tennessee)		8.	Bubby Brister (1986-92)	J
	Ben Roethlisberger (9/10/09 vs. Tennessee) Neil O'Donnell (12/24/95 at Green Bay)	33	8. 9.	Tommy Maddox (2001-05)	4

MO: SEAS	ST TOUCHDOWN PASSES (Continued) ON:			HEST PASSER RATING ER (Min. 800 Att.):	
1.		32	1.	Ben Roethlisberger (2004-15)	94.0
	Ben Roethlisberger (2007)	32	2.	Neil O'Donnell (1990-95)	81.8
3.	Ben Roethlisberger (2013)	28	3.	Tommy Maddox (2001-05)	76.7
•	Terry Bradshaw (1978)	28	4.	Kordell Stewart (1995-2002)	72.3
5.	Ben Roethlisberger (2012)	26	5.	Mike Tomczak (1993-99)	71.6
•	Ben Roethlisberger (2009)	26	6.	Terry Bradshaw (1970-83)	70.9
	Terry Bradshaw (1979)	26	7.	, ,	
8.	Terry Bradshaw (1980)	24		Bubby Brister (1986-92)	69.8
9.	Terry Bradshaw (1981)	22	8. 9.	Bobby Layne (1958-62) Mark Malone (1980-87)	65.5 62.4
10.	Ben Roethlisberger (2015)	21	10.	Jim Finks (1949-55)	54.7
-0.	Ben Roethlisberger (2011)	21		ON (Min. 14 Att./Game):	54.7
	Kordell Stewart (1997)	21		Ben Roethlisberger (2007)	104.1
	Ed Brown (1963)	21	1.	3 1 1	104.1
GAMI			2.	Ben Roethlisberger (2014)	
1.	Ben Roethlisberger (11/2/14 vs. Baltimore)	6	3.	Ben Roethlisberger (2009)	100.5
	Ben Roethlisberger (10/26/14 vs. Indianapolis)	6	4.	Ben Roethlisberger (2005)	98.6
3.	Ben Roethlisberger (10/9/11 vs. Tennessee)	5	5.	Ben Roethlisberger (2004)	98.1
Э.	Ben Roethlisberger (11/5/07 vs. Baltimore)	5	6.	Ben Roethlisberger (2012)	97.0
				Ben Roethlisberger (2010)	97.0
	Mark Malone (9/8/85 vs. Indianapolis)	5	8.	Ben Roethlisberger (2015)	94.5
-	Terry Bradshaw (11/15/81 at Atlanta)	5	9.	Ben Roethlisberger (2013)	92.0
7.	Ben Roethlisberger (12/6/15 vs. Indianapolis)	4	10.	Ben Roethlisberger (2011)	90.1
	Ben Roethlisberger (11/17/13 vs. Detroit) Ben Roethlisberger (11/3/13 at New England)	4			
	U .	4	S	TEELERS ALL-TIME RECEIVING	
	Ben Roethlisberger (9/23/12 at Oakland) Ben Roethlisberger (10/21/07 at Denver)	4	MO	ST RECEPTIONS	
	-		CARE		
	Ben Roethlisberger (9/9/07 at Cleveland)	4			1 000
	Tommy Maddox (11/10/02 vs. Atlanta)	4	1. 2.	Hines Ward (1998-2011) Heath Miller (2005-15) (TE)	1,000 592
	Bubby Brister (12/23/90 vs. Cleveland)	4		John Stallworth (1974-87)	537
	Bubby Brister (10/29/90 vs. L.A. Rams)	4	3.	Antonio Brown (2010-15)	
	Bubby Brister (10/14/90 at Denver)	4	4.		526
	Mark Malone (11/25/84 vs. San Diego)	4	5.	Louis Lipps (1984-91)	358
	Terry Bradshaw (9/28/80 vs. Chicago)	4	6.	Lynn Swann (1974-82)	336
	Terry Bradshaw (11/4/79 vs. Washington)	4	7.	Elbie Nickel (1947-57) (TE)	329
	Dick Shiner (11/24/68 vs. San Francisco)	4	8.	Franco Harris (1972-83)	306
	Ed Brown (10/27/63 vs. Dallas)	4	9.	Plaxico Burress (2000-04, 12-13)	264
	Bobby Layne (12/10/61 at Washington)	4	10.	Charles Johnson (1994-98)	247
	Bobby Layne (9/24/60 at Dallas)	4	SEAS		
	Jim Finks (10/17/54 vs. Cleveland)	4	1.	Antonio Brown (2015)	136
	Jim Finks (11/30/52 vs. N.Y. Giants)	4	2.	Antonio Brown (2014)	129
	Jim Finks (11/16/52 at Cleveland)	4	3.	Hines Ward (2002)	112
мо	ST PASSES HAD INTERCEPTED		4.	Antonio Brown (2013)	110
CARE	ER:		5.	Hines Ward (2009)	95
1.	Terry Bradshaw (1970-83)	210		Hines Ward (2003)	95
2.	Ben Roethlisberger (2004-15)	147	7.	Hines Ward (2001)	94
3.	Jim Finks (1949-55)	88	8.	Yancey Thigpen (1995)	85
4.	Bobby Layne (1958-62)	81	9.	Le'Veon Bell (2014) (RB)	83
5.	Kordell Stewart (1995-2002)	72	10.	Hines Ward (2008)	81
SEAS			GAMI		
1.	Jim Finks (1955)	26	1.	Antonio Brown (11/8/15 vs. Oakland)	17
2.	Terry Bradshaw (1979)	25	2.	Antonio Brown (12/20/15 vs. Denver)	16
3.	Terry Bradshaw (1970)	24	3.	Courtney Hawkins (11/1/98 vs. Tennessee)	14
4.	Ben Roethlisberger (2006)	23	4.	Antonio Brown (1/3/16 at Cleveland)	13
5.	Terry Bradshaw (1980)	22		Hines Ward (11/30/03 vs. Cincinnati)	13
٥.	Terry Bradshaw (1971)	22	6.	Antonio Brown (9/29/13 at Minnesota)	12
GAMI				J.R. Wilburn (10/22/67 vs. Dallas)	12
1.		7	8.	Antonio Brown (9/27/15 at St. Louis)	11
2.	Mark Malone (9/20/87 at Cleveland)	5		Antonio Brown (11/2/14 vs. Baltimore)	11
۲.	Terry Bradshaw (11/18/79 at San Diego)	5		Hines Ward (11/16/08 vs. San Diego)	11
	Terry Bradshaw (10/30/77 at Baltimore)	5		Hines Ward (12/2/07 vs. Cincinnati)	11
	Dick Shiner (11/24/68 vs. San Francisco)	5		Hines Ward (11/10/02 vs. Atlanta)	11
		5		Yancey Thigpen (10/26/97 vs. Jacksonville)	11
	Dick Shiner (11/17/68 vs. Cleveland)			John Stallworth (9/30/85 vs. Cincinnati)	11
8.	John Gildea (12/1/35 at Boston)	5 4		John Stallworth (9/30/85 vs. Cincinnati) Franco Harris (9/19/82 vs. Cincinnati)	11 11

REC	CEPTIONS (Continued)		SEAS	ON:	
GAMI			1.	Antonio Brown (2015)	
17.	Martavis Bryant (12/20/15 vs. Denver)	10	2.	Antonio Brown (2014)	
	Heath Miller (12/13/15 at Cincinnati)	10	3.	Mike Wallace (2010)	
	Antonio Brown (11/15/15 vs. Cleveland)	10		John Stallworth (1984)	
	Heath Miller (11/1/15 vs. Cincinnati)	10	5.	Yancey Thigpen (1997)	
	Antonio Brown (12/14/14 at Atlanta)	10		Buddy Dial (1963)	
	Antonio Brown (10/26/14 vs. Indianapolis)	10	7.	Antonio Brown (2013)	
	Heath Miller (9/28/14 vs. Tampa Bay)	10		Hines Ward (2009)	
	Antonio Brown (9/21/14 at Carolina)	10		Louis Lipps (1989)	
	Hines Ward (11/22/09 at Kansas City)	10		Roy Jefferson (1969)	
	Hines Ward (11/12/03 at Tennessee)	10	11.	Mike Wallace (2011)	
	Hines Ward (17/7/02 at termessee)	10		Hines Ward (2010)	
	Yancey Thigpen (9/24/95 vs. Minnesota)	10		Hines Ward (2008)	
	Yancey Thigpen (11/5/95 at Chicago)	10		Hines Ward (2005)	
	0 0, ,			Hines Ward (2002)	
	Andre Hastings (9/18/95 at Miami)	10		Plaxico Burress (2002)	
	Dick Compton (10/7/67 at Cleveland)	10		Plaxico Burress (2001)	
	Elbie Nickel (12/14/52 at Los Angeles)	10		Charles Johnson (1996)	
	Val Jansante (10/30/49 vs. Philadelphia)	10		Yancey Thigpen (1995)	
0	ST MOST YARDS RECEIVING			Louis Lipps (1985)	
RE	ER:			John Stallworth (1981)	
L.	Hines Ward (1998-2011)	12,083			
2.	John Stallworth (1974-87)	8,723		Theo Bell (1980)	
3.	Antonio Brown (2010-15)	7,093		Roy Jefferson (1968)	
ŀ.		6,569		Buddy Dial (1962)	
5.	2 2 2 2	6,018		Buddy Dial (1961)	
S.	Lynn Swann (1974-82)	5,462	MOS	ST TOUCHDOWNS RECEIVING	
7.	Elbie Nickel (1947-57) (TE)	5,131	CARE	ER:	
3.	Buddy Dial (1959-63)	4,723	1.	Hines Ward (1998-2011)	
3.	Plaxico Burress (2000-04, 12-13)	4,206	2.	John Stallworth (1974-87)	
).	Mike Wallace (2009-12)	4,042	3.	Lynn Swann (1974-82)	
	ON:	1,012	4.	Heath Miller (2005-15) (TE)	
 L.		1,834	5.	Buddy Dial (1959-63)	
2.	Antonio Brown (2014)	1,698	6.	Louis Lipps (1984-91)	
3.	Antonio Brown (2013)	1,499	7.	Antonio Brown (2005-15)	
1.	Yancey Thigpen (1997)	1,398	8.	Elbie Nickel (1947-57) (TE)	
5.	John Stallworth (1984)	1,395	9.	Ray Mathews (1951-59)	
). S.	Hines Ward (2002)	1,329	10.	Mike Wallace (2009-12)	
7.	Plaxico Burress (2002)	1,325	SEAS		
3.	Yancey Thigpen (1995)	1,307	1.	Antonio Brown (2014)	
١.	Buddy Dial (1963)	1,295	2.	Hines Ward (2002)	
).	Mike Wallace (2010)	1,257		Louis Lipps (1985)	
MI		1,231		Buddy Dial (1961)	
		284	5.	Hines Ward (2005)	
	Antonio Brown (11/8/15 vs. Oakland)		0.	John Stallworth (1984)	
2.	Plaxico Burress (11/10/02 vs. Atlanta)	253		Lynn Swann (1978)	
3.	Buddy Dial (10/22/61 vs. Cleveland)	235		Lynn Swann (1975)	
ł. -	Jimmy Orr (12/13/58 vs. Chicago Cardinals)	205		Roy Jefferson (1968)	
5.	Elbie Nickel (12/14/52 at L.A. Rams) (TE)	202	10.	Antonio Brown (2015)	
j.	Markus Wheaton (11/29/15 at Seattle)	201	10.		
7.	Roy Jefferson (11/3/68 at Atlanta)	199		Jerricho Cotchery (2013)	
3.	Antonio Brown (9/22/13 vs. Chicago)	196		Mike Wallace (2010)	
	Yancey Thigpen (10/26/97 vs. Jacksonville)	196		Hines Ward (2003) Ron Shanklin (1973)	
١.	Antonio Brown (9/20/15 vs. San Francisco)	195	0.4.447		
0	ST 100-YARD RECEIVING GAMES		GAME		
RE	ER:		1.	Roy Jefferson (11/3/68 at Atlanta)	
	Hines Ward (1998-11)	29	2.	Jerricho Cotchery (11/3/13 at New England)	
		25		Hines Ward (10/22/06 at Atlanta)	
	John Stallworth (1974-87)	25		Charles Johnson (11/1/98 vs. Tennessee)	
ŀ.		18		Yancey Thigpen (12/7/97 vs. Denver)	
· .	Louis Lipps (1984-91)	16		Eric Green (10/14/90 at Denver) (TE)	
).).	Mike Wallace (2009-12)	14		Weegie Thompson (11/2/86 vs. Green Bay)	
,. 7.		13		Louis Lipps (9/8/85 vs. Indianapolis)	
	Plaxico Burress (2000-04, 12-13)	12		John Stallworth (11/25/84 vs. San Diego)	
	1 14A1CO DUITESS [EUUU-U4, IC*IJ]	TC		laba Challoranth (44/4/04 on Harratan)	
3.		11		John Stallworth (11/4/84 vs. Houston)	
	Lynn Swann (1974-82)	11		Jim Smith (9/28/80 vs. Chicago)	
3.		11 11			
	Lynn Swann (1974-82)			Jim Smith (9/28/80 vs. Chicago)	

_					
	ST CONSECUTIVE GAMES PLAYED TH AT LEAST ONE RECEPTION		S	TEELERS ALL-TIME PUNT RETURNS	
	LAR SEASON:		MO	ST PUNT RETURNS	
1.	Hines Ward (began 11/9/98 vs. Green Bay	186	CARE		
	to 11/8/10 at Cincinnati)		1.	Rod Woodson (1987-96)	257
2.	Heath Miller (began 11/20/08 vs. Cincinnati	103	2.	Antwaan Randle El (2002-05, 10)	182
-	to 10/18/15 vs. Arizona) Antonio Brown (began 10/3/10 vs. Baltimore and	84	3.	Antonio Brown (2010-15)	160
3.	is an active streak entering the 2016 season)	84	4.	Theo Bell (1976, 1978-80)	139
	is all active streak entering the 2010 season)		5.	Louis Lipps (1984-91)	107
S	TEELERS ALL-TIME PUNTING		6. 7.	Glen Edwards (1971-77) Jim Smith (1977-82)	99 98
			8.	Andre Hastings (1993-96)	87
	ST PUNTS		9.	Hank Poteat (2000-02)	76
CARE			10.	Rick Woods (1982-86)	70
1.	3 ,	716	SEAS		
2.	Josh Miller (1996-2003)	572	1.	Louis Lipps (1984)	53
3. 4.	Craig Colquitt (1978-81, 1983-84)	429 375	2.	Andre Hastings (1995)	48
5.	Harry Newsome (1985-89) Mark Royals (1992-94)	259	3.	Antwaan Randle El (2003)	45
SEAS	• , ,	233		Theo Bell (1979)	45
1.	Mark Royals (1994)	97	5.	Antwaan Randle El (2005)	44
2.	Josh Miller (2000)	90	6.	Paul Skansi (1983)	43
3.	Mark Royals (1993)	89	7.	Antwaan Randle El (2004)	42
4.	Harry Newsome (1986)	86	0	Rod Woodson (1993)	42 41
5.	Josh Miller (2003)	84	9. 10.	Lynn Swann (1974) Rod Woodson (1994)	39
	Josh Miller (1999)	84	10.	Theo Bell (1976)	39
	Craig Colquitt (1981)	84	GAME		33
8.	Harry Newsome (1989)	82	1.		10
9.	Josh Miller (1998)	81		ST YARDS PUNT RETURNS	
10.	Craig Colquitt (1983)	80	CARE		
GAME	Pat Brady (1953)	80	1.	Rod Woodson (1987-96)	2,362
1.	Josh Miller (10/15/00 vs. Cincinnati)	12	2.	Antwaan Randle El (2002-05, 10)	1,650
2.	Mark Royals (11/6/94 at Houston)	11	3.	Antonio Brown (2010-15)	1,558
	Mark Royals (12/5/93 vs. New England)	11	4.	Theo Bell (1976, 1978-80)	1,259
4.	Harry Newsome (11/9/86 at Buffalo)	10	5.	Louis Lipps (1984-91)	1,212
	Harry Newsome (9/16/85 at Cleveland)	10	6.	Glen Edwards (1971-77)	941
	Bobby Walden (12/7/69 vs. Dallas)	10	7.	Bill Dudley (1942, 1945-46)	838
HIG	HEST PUNTING AVERAGE		8.	Hank Poteat (2000-02)	788
CARE	ER (Min. 100 Punts):		9.	Ray Mathews (1951-59)	779
1.	Bobby Joe Green (1960-61)	45.7	10. SEAS	Lynn Swann (1974-82)	739
2.	Pat Brady (1952-54)	44.5	3EA3	Louis Lipps (1984)	656
3.	Daniel Sepulveda (2007-11)	43.7	2.	Lynn Swann (1974)	577
4.	Frank Lambert (1965-66)	43.6	3.	Antwaan Randle EI (2003)	542
5.	Josh Miller (1996-2003)	42.9	4.	Andre Hastings (1995)	474
	ON (Min. 50 Punts):	470	5.	Hank Poteat (2000)	467
1. 2.	Bobby Joe Green (1961)	47.0 46.9	6.	Antwaan Randle El (2005)	448
3.	Pat Brady (1953) Daniel Sepulveda (2010)	45.5	7.		437
4.	Harry Newsome (1988)	45.4	8.	Walt Slater (1947)	435
5.	Josh Miller (1999)	45.2	9.	Antonio Brown (2013)	409
	Bobby Walden (1970)	45.2	10.	Rod Woodson (1990)	398
ION	IGEST PUNT		MO:	ST TOUCHDOWNS PUNT RETURNS	
1.	Joe Geri (11/20/49 at Green Bay)	82	CARE	ER:	
2.	Jordan Berry (10/18/15 vs. Arizona)	79	1.	Antonio Brown (2010-15)	4
	Drew Butler (12/9/12 vs. San Diego)	79		Antwaan Randle El (2002-05, 10)	4
4.	Josh Miller (12/2/99 at Jacksonville)	75	3.	Louis Lipps (1984-91)	3
	Bobby Joe Green (1960)	75	0510	Ray Mathews (1951-59)	3
6.	Brad Wing (12/7/14 at Cincinnati)	74	SEAS 1.		2
	Craig Colquitt (12/7/81 at Oakland)	74	1.	Antwaan Randle El (2003)	2
	Bob Cifers (1947)	74		Louis Lipps (1985)	2
				Ray Mathews (1952)	2
			GAME		-
			1.	Many, last time by Antonio Brown (12/6/15	1
				vs. Indianapolis)	

	GHEST PUNT RETURN AVERAGE ER (Min. 75 Ret.):		MO:	ST YARDS KICKOFF RETURNS ER:	
1.		11.3	1.	Rod Woodson (1987-96)	4,894
2.	* * * * * * * * * * * * * * * * * * * *	10.4	2.	Larry Anderson (1978-81)	2,866
3.	Antonio Brown (2010-15)	9.7	3.	Lynn Chandnois (1950-56)	2,720
4.	Glen Edwards (1971-77)	9.5	4.	Dwight Stone (1987-94)	2,086
5.	Rod Woodson (1987-96)	9.2	5.	Will Blackwell (1997-2001)	1,772
6.	Antwaan Randle El (2002-05, 2010)	9.1	6.	Ernie Mills (1991-96)	1,753
	Theo Bell (1976, 1978-80)	9.1	7.	Antwaan Randle El (2002-05,10)	1,742
8.	Andre Hastings (1993-96)	8.4	8.	Gary Ballman (1962-66)	1,711
SEAS	ON (Min. 20 Ret.):		9.	Stefan Logan (2009)	1,466
1.	Art Jones (1941)	16.6	10.	Jim Butler (1965-67)	1,186
2.	Bobby Gage (1949)	15.9	SEAS		
3.	Walt Slater (1947)	15.5	1.	Stefan Logan (2009)	1,466
4.	Ray Matthews (1951)	15.4	2.	Ernie Mills (1995)	1,306
5.	Ray Matthews (1952)	15.3	3.	Chris Rainey (2012)	1,035
LON	IGEST PUNT RETURNS		4.	Rod Woodson (1989)	982
1.	Brady Keys (9/20/64 vs. N.Y. Giants)	90	5.	Larry Anderson (1978)	930
2.	Antwaan Randle El (10/26/03 vs. St. Louis)	84t	6.	Allen Rossum (2007)	885
3.		82	7.	Rod Woodson (1991)	880
4.	Antwaan Randle El (1/1/06 vs. Detroit)	81t	8.	Rod Woodson (1988)	850
5.	Rod Woodson (10/25/92 at Kansas City)	80t	9.	lke Taylor (2003)	831
	Roy Jefferson (11/10/68 at St. Louis Cardinals)	80t	10.	Larry Anderson (1981)	825
7.	Louis Lipps (11/19/84 at New Orleans)	76t	MO	ST TOUCHDOWNS KICKOFF RETURNS	3
8.	Antwaan Randle El (12/18/05 at Minnesota)	72t	CARE	ER:	
	Antwaan Randle El (10/16/05 vs. Jacksonville)	72t	1.	Lynn Chandnois (1950-66)	3
10.	Andre Hastings (9/10/95 at Houston)	72t	2.	Will Blackwell (1997-01)	2
				Rod Woodson (1987-96)	2
S	TEELERS ALL-TIME KICKOFF RETURNS		SEAS	ON-	
			1.	Lynn Chandnois (1952)	2
МО	ST KICKOFF RETURNS		1. Gami	Lynn Chandnois (1952) E:	
MO:	ST KICKOFF RETURNS ER:	220	1.	Lynn Chandnois (1952)	
MOCCARE	ST KICKOFF RETURNS LER: Rod Woodson (1987-96)	220	1. GAMI 1.	Lynn Chandnois (1952) E:	
MO: CARE 1. 2.	ST KICKOFF RETURNS ER: Rod Woodson (1987-96) Larry Anderson (1978-81)	122	1. GAMI 1. HIG	Lynn Chandnois (1952) E: Several, lasttime by Antonio Brown (9/19/10 at	
1. 2.	ST KICKOFF RETURNS ER: Rod Woodson (1987-96) Larry Anderson (1978-81) Dwight Stone (1987-94)	122 109	1. GAMI 1. HIG	Lynn Chandnois (1952) E: Several, last time by Antonio Brown (9/19/10 at BHEST KICKOFF RETURN AVERAGE	
1. 2. 3. 4.	ST KICKOFF RETURNS ER: Rod Woodson (1987-96) Larry Anderson (1978-81) Dwight Stone (1987-94) Lynn Chandnois (1950-56)	122 109 92	1. GAMI 1. HIG CARE	Lynn Chandnois (1952) E: Several, last time by Antonio Brown (9/19/10 at BHEST KICKOFF RETURN AVERAGE ER (Min. 40 Ret.):	Tennesse) 1
1. 2.	ST KICKOFF RETURNS ER: Rod Woodson (1987-96) Larry Anderson (1978-81) Dwight Stone (1987-94) Lynn Chandnois (1950-56) Antwaan Randle El (2002-05, 10)	122 109 92 78	1. GAMI 1. HIG CARE 1.	Lynn Chandnois (1952) E: Several, lasttime by Antonio Brown (9/19/10 at ' BHEST KICKOFF RETURN AVERAGE ER (Min. 40 Ret.): Lynn Chandnois (1950-56)	Tennesse) 1 29.6
MO. CARE 1. 2. 3. 4. 5.	ST KICKOFF RETURNS ER: Rod Woodson (1987-96) Larry Anderson (1978-81) Dwight Stone (1987-94) Lynn Chandnois (1950-56) Antwaan Randle EI (2002-05, 10) Will Blackwell (1997-01)	122 109 92 78 78	1. GAMI 1. HIG CARE 1.	Lynn Chandnois (1952) E: Several, last time by Antonio Brown (9/19/10 at its properties) EHEST KICKOFF RETURN AVERAGE ER (Min. 40 Ret.): Lynn Chandnois (1950-56) Stefan Logan (2009)	Tennesse) 1 29.6 26.7
MO. CARE 1. 2. 3. 4. 5.	ST KICKOFF RETURNS ER: Rod Woodson (1987-96) Larry Anderson (1978-81) Dwight Stone (1987-94) Lynn Chandnois (1950-56) Antwaan Randle El (2002-05, 10) Will Blackwell (1997-01) Ernie Mills (1991-96)	122 109 92 78 78 76	1. GAMI 1. HIG CARE 1. 2.	Lynn Chandnois (1952) E: Several, last time by Antonio Brown (9/19/10 at: EHEST KICKOFF RETURN AVERAGE ER (Min. 40 Ret.): Lynn Chandnois (1950-56) Stefan Logan (2009) Gary Ballman (1962-66)	29.6 26.7 26.7
MO CARE 1. 2. 3. 4. 5.	ST KICKOFF RETURNS ER: Rod Woodson (1987-96) Larry Anderson (1978-81) Dwight Stone (1987-94) Lynn Chandnois (1950-56) Antwaan Randle El (2002-05, 10) Will Blackwell (1997-01) Ernie Mills (1991-96) Gary Ballman (1962-66)	122 109 92 78 78 76 64	1. GAMI 1. HIG CARE 1. 2.	Lynn Chandnois (1952) E: Several, last time by Antonio Brown (9/19/10 at: EHEST KICKOFF RETURN AVERAGE ER (Min. 40 Ret.): Lynn Chandnois (1950-56) Stefan Logan (2009) Gary Ballman (1962-66) Ray Mathews (1951-59)	29.6 26.7 26.7 25.5
MO. CARE 1. 2. 3. 4. 5.	ST KICKOFF RETURNS ER: Rod Woodson (1987-96) Larry Anderson (1978-81) Dwight Stone (1987-94) Lynn Chandnois (1950-56) Antwaan Randle El (2002-05, 10) Will Blackwell (1997-01) Ernie Mills (1991-96) Gary Ballman (1962-66) Ike Taylor (2003-14)	122 109 92 78 78 76 64 55	1. GAMI 1. HIG CARE 1. 2.	Lynn Chandnois (1952) E. Several, last time by Antonio Brown (9/19/10 at 'BHEST KICKOFF RETURN AVERAGE ER (Min. 40 Ret.): Lynn Chandnois (1950-56) Stefan Logan (2009) Gary Ballman (1962-66) Ray Mathews (1951-59) Antonio Brown (2010-15)	29.6 26.7 26.7 25.5 25.0
MO CARE 1. 2. 3. 4. 5.	ET KICKOFF RETURNS ER: Rod Woodson (1987-96) Larry Anderson (1978-81) Dwight Stone (1987-94) Lynn Chandnois (1950-56) Antwaan Randle El (2002-05, 10) Will Blackwell (1997-01) Ernie Mills (1991-96) Gary Ballman (1962-66) Ike Taylor (2003-14) Stefan Logan (2009)	122 109 92 78 78 76 64	1. GAMI 1. HIG CARE 1. 2. 4. 5. 6.	Lynn Chandnois (1952) E: Several, last time by Antonio Brown (9/19/10 at its Miller Mi	29.6 26.7 26.7 25.5 25.0 24.8
MO: CARE 1. 2. 3. 4. 5. 7. 8. 9.	ST KICKOFF RETURNS ER: Rod Woodson (1987-96) Larry Anderson (1978-81) Dwight Stone (1987-94) Lynn Chandnois (1950-56) Antwaan Randle EI (2002-05, 10) Will Blackwell (1997-01) Ernie Mills (1991-96) Gary Ballman (1962-66) Ike Taylor (2003-14) Stefan Logan (2009) ON:	122 109 92 78 78 76 64 55	1. GAMI 1. HIG CARE 1. 2. 4. 5. 6. 7.	Lynn Chandnois (1952) E: Several, last time by Antonio Brown (9/19/10 at its March 10 at its	29.6 26.7 26.7 25.5 25.0 24.8 23.7
MO: CARE 1. 2. 3. 4. 5. 7. 8. 9.	ER: Rod Woodson (1987-96) Larry Anderson (1978-81) Dwight Stone (1987-94) Lynn Chandnois (1950-56) Antwaan Randle El (2002-05, 10) Will Blackwell (1997-01) Ernie Mills (1991-96) Gary Ballman (1962-66) Ike Taylor (2003-14) Stefan Logan (2009) ON: Stefan Logan (2009)	122 109 92 78 78 76 64 55 55	1. GAMI 1. HIG CARE 1. 2. 4. 5. 6. 7. 8.	Lynn Chandnois (1952) E: Several, last time by Antonio Brown (9/19/10 at) EHEST KICKOFF RETURN AVERAGE ER (Min. 40 Ret.): Lynn Chandnois (1950-56) Stefan Logan (2009) Gary Ballman (1962-66) Ray Mathews (1951-59) Antonio Brown (2010-15) Emmanuel Sanders (2010-13) Brady Keys (1961-67) Don Shy (1967-68)	29.6 26.7 26.7 25.5 25.0 24.8 23.7 23.6
7. 8. 9. SEAS. 1. 2.	ET KICKOFF RETURNS ER: Rod Woodson (1987-96) Larry Anderson (1978-81) Dwight Stone (1987-94) Lynn Chandnois (1950-56) Antwaan Randle El (2002-05, 10) Will Blackwell (1997-01) Ernie Mills (1991-96) Gary Ballman (1962-66) Ike Taylor (2003-14) Stefan Logan (2009) ON: Stefan Logan (2009) Ernie Mills (1995)	122 109 92 78 76 64 55 55	1. GAMI 1. HIG CARE 1. 2. 4. 5. 6. 7. 8. 9.	Lynn Chandnois (1952) E: Several, last time by Antonio Brown (9/19/10 at its March 10 at its	29.6 26.7 26.7 25.5 25.0 24.8 23.7 23.6 23.5 23.1
CARE 1. 2. 3. 4. 5. 7. 8. 9. SEAS 1. 2. 3. 3.	ET KICKOFF RETURNS ER: Rod Woodson (1987-96) Larry Anderson (1978-81) Dwight Stone (1987-94) Lynn Chandnois (1950-56) Antwaan Randle El (2002-05, 10) Will Blackwell (1997-01) Ernie Mills (1991-96) Gary Ballman (1962-66) Ike Taylor (2003-14) Stefan Logan (2009) ON: Stefan Logan (2009) Ernie Mills (1995) Rod Woodson (1991)	122 109 92 78 76 64 55 55 55	1. GAMI 1. HIG CARE 1. 2. 4. 5. 6. 7. 8. 9.	Lynn Chandnois (1952) E: Several, last time by Antonio Brown (9/19/10 at) EHEST KICKOFF RETURN AVERAGE ER (Min. 40 Ret.): Lynn Chandnois (1950-56) Stefan Logan (2009) Gary Ballman (1962-66) Ray Mathews (1951-59) Antonio Brown (2010-15) Emmanuel Sanders (2010-13) Brady Keys (1961-67) Don Shy (1967-68) Larry Anderson (1978-81) Ernie Mills (1991-1996) ON (Min. 15 Ret.): Lynn Chandnois (1952)	29.6 26.7 25.5 25.0 24.8 23.7 23.6 23.5 23.1
7. 8. 9. SEAS. 1. 2.	ST KICKOFF RETURNS ER: Rod Woodson (1987-96) Larry Anderson (1978-81) Dwight Stone (1987-94) Lynn Chandnois (1950-56) Antwaan Randle EI (2002-05, 10) Will Blackwell (1997-01) Ernie Mills (1991-96) Gary Ballman (1962-66) Ike Taylor (2003-14) Stefan Logan (2009) ON: Stefan Logan (2009) Ernie Mills (1995) Rod Woodson (1991) Chris Rainey (2012)	122 109 92 78 76 64 55 55 55 54 44 39	1. GAMI 1. HIG CARE 1. 2. 4. 5. 6. 7. 8. 9. 10. SEAS 1. 2.	Lynn Chandnois (1952) E. Several, last time by Antonio Brown (9/19/10 at it is the state of the	29.6 26.7 26.7 25.5 25.0 24.8 23.7 23.6 23.5 23.1
7. 8. 9. SEAS 1. 2. 3. 4.	ST KICKOFF RETURNS ER: Rod Woodson (1987-96) Larry Anderson (1978-81) Dwight Stone (1987-94) Lynn Chandnois (1950-56) Antwaan Randle El (2002-05, 10) Will Blackwell (1997-01) Ernie Mills (1991-96) Gary Ballman (1962-66) Ike Taylor (2003-14) Stefan Logan (2009) ON: Stefan Logan (2009) Ernie Mills (1995) Rod Woodson (1991) Chris Rainey (2012) Henry Odom (1983)	122 109 92 78 76 64 55 55 55 54 44 39	1. GAMM 1. HIG CARE 1. 2. 4. 5. 6. 7. 8. 9. 10. SEAS 1. 2. 3.	Lynn Chandnois (1952) E: Several, last time by Antonio Brown (9/19/10 at its Minus of the Minus	29.6 26.7 26.7 25.5 25.0 24.8 23.7 23.6 23.5 23.1 35.2 31.7 29.7
7. 8. 9. SEAS 1. 2. 3. 4.	ET KICKOFF RETURNS ER: Rod Woodson (1987-96) Larry Anderson (1978-81) Dwight Stone (1987-94) Lynn Chandnois (1950-56) Antwaan Randle El (2002-05, 10) Will Blackwell (1997-01) Ernie Mills (1991-96) Gary Ballman (1962-66) Ike Taylor (2003-14) Stefan Logan (2009) ON: Stefan Logan (2009) Ernie Mills (1995) Rod Woodson (1991) Chris Rainey (2012) Henry Qdom (1983) Allen Rossum (2007)	122 109 92 78 76 64 55 55 55 44 43 39 39	1. GAMM 1. HIEC CARE 1. 2. 4. 5. 6. 7. 8. 9. 10. SEAS 1. 2. 3. 4. 4.	Lynn Chandnois (1952) E: Several, last time by Antonio Brown (9/19/10 at its Miller M	29.6 26.7 25.5 25.0 23.7 23.6 23.5 23.1 35.2 31.7 29.7 29.0
7. 8. 9. SEAS 1. 2. 3. 4.	ET KICKOFF RETURNS ET: Rod Woodson (1987-96) Larry Anderson (1978-81) Dwight Stone (1987-94) Lynn Chandnois (1950-56) Antwaan Randle El (2002-05, 10) Will Blackwell (1997-01) Ernie Mills (1991-96) Gary Ballman (1962-66) Ike Taylor (2003-14) Stefan Logan (2009) ON: Stefan Logan (2009) Ernie Mills (1995) Rod Woodson (1991) Chris Rainey (2012) Henry Odom (1983) Allen Rossum (2007) Ike Taylor (2003)	122 109 92 78 76 64 55 55 55 54 44 39	1. GAMM 1. HIG CARE 1. 2. 4. 5. 6. 7. 8. 9. 10. SEAS 1. 2. 3.	Lynn Chandnois (1952) E. Several, last time by Antonio Brown (9/19/10 at 19/10 at 1	29.6 26.7 25.5 25.0 23.5 23.1 35.2 31.7 29.0 22.3
7. 8. 9. SEAS 1. 2. 3. 4.	ETR: Rod Woodson (1987-96) Larry Anderson (1978-81) Dwight Stone (1987-94) Lynn Chandnois (1950-56) Antwaan Randle EI (2002-05, 10) Will Blackwell (1997-01) Ernie Mills (1991-96) Gary Ballman (1962-66) Ike Taylor (2003-14) Stefan Logan (2009) ON: Stefan Logan (2009) Ernie Mills (1995) Rod Woodson (1991) Chris Rainey (2012) Henry Odom (1983) Allen Rossum (2007) Ike Taylor (2003) Rod Woodson (1988)	122 109 92 78 76 64 55 55 55 54 44 39 39 38 37	1. GAMM 1. HIE CARE 1. 2. 4. 5. 6. 7. 8. 9. 10. SEAS 1. 2. 3. 4. 5. 6. 5.	Lynn Chandnois (1952) E. Several, last time by Antonio Brown (9/19/10 at it is the state of the	29.6 26.7 26.7 25.5 25.0 24.8 23.7 23.1 35.2 31.7 29.7 29.0 27.3 27.3 27.3
7. 8. 9. SEAS 1. 2. 3. 4.	ET KICKOFF RETURNS ER: Rod Woodson (1987-96) Larry Anderson (1978-81) Dwight Stone (1987-94) Lynn Chandnois (1950-56) Antwaan Randle El (2002-05, 10) Will Blackwell (1997-01) Ernie Mills (1991-96) Gary Ballman (1962-66) Ike Taylor (2003-14) Stefan Logan (2009) ON: Stefan Logan (2009) Ernie Mills (1995) Rod Woodson (1991) Chris Rainey (2012) Henry Odom (1983) Allen Rossum (2007) Ike Taylor (2003) Rod Woodson (1988) Larry Anderson (1981)	122 109 92 78 76 64 55 55 55 44 39 39 38 37 37	1. GAMM 1. HIG CARE 1. 2. 4. 5. 6. 7. 8. 9. 10. SEAS 1. 2. 3. 4. 5. 7.	Lynn Chandnois (1952) E: Several, last time by Antonio Brown (9/19/10 at its Min. 4 Ret.): Lynn Chandnois (1950-56) Stefan Logan (2009) Gary Ballman (1962-66) Ray Mathews (1951-59) Antonio Brown (2010-15) Emmanuel Sanders (2010-13) Brady Keys (1961-67) Don Shy (1967-68) Larry Anderson (1978-81) Ernie Mills (1991-1996) On (Min. 15 Ret.): Lynn Chandnois (1952) Gary Ballman (1963) Mel Blount (1970) Lynn Chandnois (1953) Antonio Brown (2011) Rod Woodson (1989) Steve Davis (1973)	29.6 26.7 26.7 25.5 25.0 24.8 23.7 23.6 23.5 23.1 29.7 29.0 27.3 26.9
7. 8. 9. SEAS 1. 2. 3. 4. 6. 7.	ET KICKOFF RETURNS ER: Rod Woodson (1987-96) Larry Anderson (1978-81) Dwight Stone (1987-94) Lynn Chandnois (1950-56) Antwaan Randle El (2002-05, 10) Will Blackwell (1997-01) Ernie Mills (1991-96) Gary Ballman (1962-66) Ike Taylor (2003-14) Stefan Logan (2009) ON: Stefan Logan (2009) Ernie Mills (1995) Rod Woodson (1991) Chris Rainey (2012) Henry Odom (1983) Allen Rossum (2007) Ike Taylor (2003) Rod Woodson (1988) Larry Anderson (1981) Larry Anderson (1978)	122 109 92 78 76 64 55 55 55 54 44 39 39 38 37	1. GAMM 1. HIE CARE 1. 2. 4. 5. 6. 7. 8. 9. 10. SEAS 1. 2. 3. 4. 5. 6. 5.	Lynn Chandnois (1952) E: Several, last time by Antonio Brown (9/19/10 at its Mills of the Mills	29.6 26.7 25.5 25.0 23.1 35.2 31.7 29.7 29.0 27.3 26.9 26.7
7. 8. 9. SEAS 1. 2. 3. 4.	ET KICKOFF RETURNS ETR: Rod Woodson (1987-96) Larry Anderson (1978-81) Dwight Stone (1987-94) Lynn Chandnois (1950-56) Antwaan Randle El (2002-05, 10) Will Blackwell (1997-01) Ernie Mills (1991-96) Gary Ballman (1962-66) Ike Taylor (2003-14) Stefan Logan (2009) ON: Stefan Logan (2009) Ernie Mills (1995) Rod Woodson (1991) Chris Rainey (2012) Henry Odom (1983) Allen Rossum (2007) Ike Taylor (2003) Rod Woodson (1988) Larry Anderson (1981) Larry Anderson (1978) E:	122 109 92 78 76 64 55 55 55 54 44 39 39 38 37 37 37	1. GAMM 1. HIG CARE 1. 2. 4. 5. 6. 7. 8. 9. 10. SEAS 1. 2. 3. 4. 5. 7. 8. 8.	Lynn Chandnois (1952) E. Several, last time by Antonio Brown (9/19/10 at in the state of the st	29.6 26.7 25.5 25.0 23.5 23.1 35.2 31.7 29.0 27.3 26.9 26.7 26.7 26.7 26.7
CARRE 1. 2. 3. 4. 5. 7. 8. 9. SEAS 1. 2. 3. 4. 6. 7.	ET KICKOFF RETURNS ETR: Rod Woodson (1987-96) Larry Anderson (1978-81) Dwight Stone (1987-94) Lynn Chandnois (1950-56) Antwaan Randle El (2002-05, 10) Will Blackwell (1997-01) Ernie Mills (1991-96) Gary Ballman (1962-66) Ike Taylor (2003-14) Stefan Logan (2009) ON: Stefan Logan (2009) Ernie Mills (1995) Rod Woodson (1991) Chris Rainey (2012) Henry Odom (1983) Allen Rossum (2007) Ike Taylor (2003) Rod Woodson (1988) Larry Anderson (1981) Larry Anderson (1978) E:	122 109 92 78 76 64 55 55 55 44 39 39 38 37 37	1. GAMM 1. HIG CARE 1. 2. 4. 5. 6. 7. 8. 9. 10. SEAS 1. 2. 3. 4. 5. 7.	Lynn Chandnois (1952) E. Several, last time by Antonio Brown (9/19/10 at it is the state of the	29.6 26.7 26.7 25.5 25.0 24.8 23.7 23.5 23.1 29.7 29.0 27.3 26.9 26.7 26.7 26.5
CARRE 1. 2. 3. 4. 5. 7. 8. 9. SEAS 1. 2. 3. 4. 6. 7.	ET KICKOFF RETURNS ETR: Rod Woodson (1987-96) Larry Anderson (1987-91) Dwight Stone (1987-94) Lynn Chandnois (1950-56) Antwaan Randle El (2002-05, 10) Will Blackwell (1997-01) Ernie Mills (1991-96) Gary Ballman (1962-66) Ike Taylor (2003-14) Stefan Logan (2009) ON: Stefan Logan (2009) Ernie Mills (1995) Rod Woodson (1991) Chris Rainey (2012) Henry Odom (1983) Allen Rossum (2007) Ike Taylor (2003) Rod Woodson (1988) Larry Anderson (1981) Larry Anderson (1978) E: Rich Erenberg (9/2/84 vs. Kansas City)	122 109 92 78 76 64 55 55 55 55 44 39 39 38 37 37 37	1. GAMM 1. HIG CARE 1. 2. 4. 5. 6. 7. 8. 9. 10. SEAS 1. 2. 3. 4. 5. 7. 8. 8.	Lynn Chandnois (1952) E. Several, last time by Antonio Brown (9/19/10 at in the state of the st	29.6 26.7 25.5 25.0 23.5 23.1 35.2 31.7 29.0 27.3 26.9 26.7 26.7 26.7 26.7

81t

80t

STEELERS All-Time Individual Leaders

ΠN	GEST KICK RETURNS	
1.		101
2.	Antwaan Randle El (10/13/02 at Cincinnati)	99
3.	Allen Rossum (9/23/07 vs. San Francisco)	98
	Will Blackwell (12/24/00 at San Diego)	98
5.	Will Blackwell (10/9/97 at Baltimore)	97
6.	Billy Wells (10/13/57 vs. Chicago Cardinals)	96
7.	Larry Anderson (11/25/79 vs. Cleveland)	95
8.	Mike Collier (10/26/75 at Green Bay)	94
9.	Jim Butler (10/30/66 at Dallas)	93
J.	Gary Ballman (11/17/63 at Washington)	93
	Lynn Chandnois (10/3/53 vs. N.Y. Giants)	93
	Lynn Chandnois (10/12/52 at Philadelphia)	93
S	TEELERS ALL-TIME INTERCEPTIONS	
	ST INTERCEPTIONS	
ARE		57
1.	Mel Blount (1970-83)	
2.	Jack Butler (1951-59)	52
3.	Donnie Shell (1974-87)	51
4.	Rod Woodson (1987-96)	38
5.	Dwayne Woodruff (1979-85, 1986-90)	37
6.	Mike Wagner (1971-80)	36
7.	Troy Polamalu (2003-14)	32
	Darren Perry (1992-98)	32
	Jack Ham (1971-82)	32
0.	Jack Lambert (1974-84)	28
EAS		
1.	Mel Blount (1975)	11
2.	Jack Butler (1957)	10
	Howard Hartley (1951)	10
	Bill Dudley (1946)	10
5.	Jack Butler (1958)	ć
	Jack Butler (1953)	ć
7.	Rod Woodson (1993)	8
	Mike Wagner (1973)	8
	Clendon Thomas (1963)	8
AME	Johnny Sample (1961)	8
1.	 Jack Butler (12/13/53 at Washington)	-
2.	8 times; last time by Darren Perry (9/11/94 at Clevelan	
3.	Many with 2; last time by Brice McCain (12/28/14vs. Cincinna)	
	ST INTERCEPTION RETURN YARDS	uj i
ARE		
1.	Jack Butler (1951-59)	827
2.	Rod Woodson (1987-96)	779
3.	Mel Blount (1970-83)	736
	, ,	
4.	Dwayne Woodruff (1979-85, 1987-90)	689
5.	Glen Edwards (1971-78)	652
6.	Darren Perry (1992-98)	574
7.	Mike Wagner (1971-80)	491
	Donnie Shell (1974-87)	490
8.		
8. 9.	Troy Polamalu (2003-14)	
8. 9. .0.	Troy Polamalu (2003-14) Tony Compagno (1946-48)	
8. 9. .0. EAS	Troy Polamalu (2003-14) Tony Compagno (1946-48) ON:	382
8. 9. .0. EAS	Troy Polamalu (2003-14) Tony Compagno (1946-48) <mark>ON:</mark> Bill Dudley (1946)	382
8. 9. .0. EAS 1. 2.	Troy Polamalu (2003-14) Tony Compagno (1946-48) 00: Bill Dudley (1946) Chad Scott (2001)	382
8. 9. .0. EAS	Troy Polamalu (2003-14) Tony Compagno (1946-48) <mark>ON:</mark> Bill Dudley (1946)	382 242 204
8. 9. 10. EAS: 1. 2.	Troy Polamalu (2003-14) Tony Compagno (1946-48) 00: Bill Dudley (1946) Chad Scott (2001)	398 382 242 204 186 179

CARE	ER:	
1.	William Gay (2007-11, 13-15)	
	Rod Woodson (1987-96)	
3.	Chad Scott (1997-04)	
	Jack Butler (1951-59)	
5.	Troy Polamalu (2003-14)	
	Deshea Townsend (1998-09)	
	Carnell Lake (1989-98)	
	Dwayne Woodruff (1979-85, 1986-90)	
	Tony Compagno (1946-48)	
10.	Tyrone Carter (2004-09)	
	Dewayne Washington (1998-03)	
	Bryan Hinkle (1982-93)	
	Mike Merriweather (1982-87)	
	Sam Washington (1982-85)	
	Donnie Shell (1974-87)	
	Glen Edwards (1971-77)	
	Mel Blount (1970-83)	
	John Rowser (1970-73)	
	Mary Woodson (1964-69)	
	Jim Bradshaw (1963-67-85)	
SEAS		
1. 2.	William Gay (2014) Chad Scott (2001)	
۷.	Dewayne Washington (1998)	
	Rod Woodson (1994)	
	Sam Washington (1984)	
	Jack Butler (1954)	
	Tony Compagno (1947)	
GAME		
1.	 Dewayne Washington (11/22/98 vs. Jacksonville; 78.	E 2)
2.	Several, last time by William Gay	, 52)
۲.	(12/13/15 at Cincinnati)	
MOS	ST CONSECUTIVE GAMES INTERCEPTING A	PAS
1.	Mel Blount (1975)	
LON	GEST INTERCEPTION RETURNS	
1.	Martin Kottler (9/27/33 vs. Chicago Cardinals)	99
2.	Jack Hinkle (10/9/43 vs. N.Y. Giants)	9
3.	Lawrence Timmons (11/30/08 at New England)	8
4.	Glen Edwards (9/30/73 at Houston)	86
5.	Joey Porter (9/15/02 vs. Oakland)	8
6.	Keyaron Fox (10/25/09 vs. Minnesota)	82
	Jim Bradshaw (10/24/65 at Philadelphia)	82
	Tony Compagno (11/7/48 vs. Green Bay)	82

9. Russ Craft (10/17/54 vs. Cleveland)

10. Bill Dudley (11/3/46 vs. Washington)

5	TEELERS ALL-TIME SACKS	
NO:	ST QUARTERBACK SACKS	
CARE	ER:	
1.		77.0
2.	James Harrison (2002, 2004-12, 2014-15)	74.5
3.	L.C. Greenwood (1969-81)	73.5
4.	Joe Greene (1969-81)	66.0
5.	Joey Porter (1999-06)	60.0
6.	Keith Willis (1982-87,89-91)	59.0
7.	LaMarr Woodley (2007-13)	57.0
8.	Greg Lloyd (1988-97)	53.5
9.	Dwight White (1971-80)	46.0
10.	Aaron Smith (1999-11)	44.0
SEAS	ON:	
1.	James Harrison (2008)	16.0
2.	Mike Merriweather (1984)	15.0
3.	Kevin Greene (1994)	14.0
	Keith Willis (1983)	14.0
5.	LaMarr Woodley (2009)	13.5
	Jason Gildon (2000)	13.5
GAMI		
1.	Joe Greene (12/10/72 at Houston)	5.0
2.	Chad Brown (10/13/96 vs. Cincinnati)	4.5
	L.C. Greenwood (11/25/79 vs. Cleveland)	4.5
4.	Joey Porter (10/14/01 at Tampa Bay)	4.0
	Jerrol Williams (12/22/91 vs. Cleveland)	4.0
	Edmund Nelson (9/16/84 vs. L.A. Rams)	4.0
MO:	ST CONSECUTIVE GAMES WITH	
	FAST A HALF-SACK	
1.	LaMarr Woodley (2009-10)	10
2.	Greg Lloyd (1994)	6
	Joe Greene (1974)	6
	Ernie Holmes (1974)	6
5.	Jason Gildon (1998)	5
٥.	Dwight White (1972)	5

2. Jack Ham (1971-82) 2 3. Donnie Shell (1974-87) 1 4. John Reger (1955-63) 1 5. Jack Lambert (1974-84) 1 6. Carnell Lake (1989-98) 1 6 Greg Lloyd (1988-97) 1 Joe Greene (1969-81) 1 9. Robin Cole (1977-87) 1 L.C. Greenwood (1969-81) 1 EASON: 1. Jack Lambert (1976) 1 2. Carnell Lake (1989) 1 Donnie Shell (1978) 1 Joe Greene (1978) 1 L.C. Greenwood (1971) 1 Gary Glick (1957) 1 John Reger (1957)	ARE 1.	Ernie Stautner (1950-63)	23
3. Donnie Shell (1974-87) 1 4. John Reger (1955-63) 1 5. Jack Lambert (1974-84) 1 6. Carnell Lake (1989-98) 1 Greg Lloyd (1988-97) 1 Joe Greene (1969-81) 1 9. Robin Cole (1977-87) 1 L.C. Greenwood (1969-81) 1 EASON: 1. Jack Lambert (1976) 2 Carnell Lake (1989) 1 Donnie Shell (1978) 1 Joe Greene (1978) 1 L.C. Greenwood (1971) 1 Gary Glick (1957) 1 John Reger (1957)		,	21
5. Jack Lambert (1974-84) 1 6. Carnell Lake (1989-98) 1 Greg Lloyd (1988-97) 1 Joe Greene (1969-81) 1 9. Robin Cole (1977-87) 1 L.C. Greenwood (1969-81) 1 EASON: 1. Jack Lambert (1976) 2. Carnell Lake (1989) Donnie Shell (1978) Joe Greene (1978) L.C. Greenwood (1971) Gary Glick (1957) John Reger (1957)	3.		19
6. Carnell Lake (1989-98) 1 Greg Lloyd (1988-97) 1 Joe Greene (1969-81) 1 9. Robin Cole (197-87) 1 L.C. Greenwood (1969-81) 1 CASON: 1. Jack Lambert (1976) 2 C. Carnell Lake (1989) Donnie Shell (1978) Joe Greene (1978) L.C. Greenwood (1971) Gary Glick (1957) John Reger (1957)		` ,	17
Greg Lloyd (1988-97) 1 Joe Greene (1969-81) 1 9. Robin Cole (1977-87) 1 L.C. Greenwood (1969-81) 1 EASON: 1. Jack Lambert (1976) 2. Carnell Lake (1989) Donnie Shell (1978) Joe Greene (1978) L.C. Greenwood (1971) Gary Glick (1957) John Reger (1957)	5.	Jack Lambert (1974-84)	16
Joe Greene (1969-81) 1 9. Robin Cole (1977-87) 1 L.C. Greenwood (1969-81) 1 EASON: 1. Jack Lambert (1976) 2. Carnell Lake (1989) Donnie Shell (1978) Joe Greene (1978) L.C. Greenwood (1971) Gary Glick (1957) John Reger (1957)	6.	Carnell Lake (1989-98)	15
9. Robin Cole (1977-87) 1 L.C. Greenwood (1969-81) 1 EASON: 1. Jack Lambert (1976) 2. Carnell Lake (1989) Donnie Shell (1978) Joe Greene (1978) L.C. Greenwood (1971) Gary Glick (1957) John Reger (1957)		Greg Lloyd (1988-97)	15
L.C. Greenwood [1969-81] 1 EASON: 1. Jack Lambert [1976] 2. Carnell Lake [1989] Donnie Shell [1978] Joe Greene [1978] L.C. Greenwood [1971] Gary Glick [1957] John Reger [1957]		Joe Greene (1969-81)	15
EASON: 1. Jack Lambert (1976) 2. Carnell Lake (1989) Donnie Shell (1978) Joe Greene (1978) L.C. Greenwood (1971) Gary Glick (1957) John Reger (1957)	9.	Robin Cole (1977-87)	14
1. Jack Lambert (1976) 2. Carnell Lake (1989) Donnie Shell (1978) Joe Greene (1978) L.C. Greenwood (1971) Gary Glick (1957) John Reger (1957)		L.C. Greenwood (1969-81)	14
2. Carnell Lake (1989) Donnie Shell (1978) Joe Greene (1978) L.C. Greenwood (1971) Gary Glick (1957) John Reger (1957)	EAS	ON:	
Donnie Shell (1978) Joe Greene (1978) L.C. Greenwood (1971) Gary Glick (1957) John Reger (1957)	1.	Jack Lambert (1976)	7
Joe Greene (1978) L.C. Greenwood (1971) Gary Glick (1957) John Reger (1957)	2.	Carnell Lake (1989)	5
L.C. Greenwood (1971) Gary Glick (1957) John Reger (1957)		Donnie Shell (1978)	5
Gary Glick (1957) John Reger (1957)		Joe Greene (1978)	5
John Reger (1957)			5
			5
			5
John Reger (1955)		John Reger (1955)	5

STEELERS All-Time Opponent Records

T	OP TEN OPPONENT PERFORMANCES	
	10 RUSHING PERFORMANCES	
GAME		
1.	Fred Taylor (11/19/00 vs. Jacksonville)	30-234-3
2.	0.J. Simpson (9/28/75 vs. Buffalo)	23-227-1
3.	Steve Van Buren (11/27/49 at Philadelphia)	27-205-0
4.	John David Crow (12/18/60 at St. Louis)	24-203-0
5.	Joe Morris (12/21/85 at N.Y. Giants)	36-202-3
6.	0.J. Simpson (10/29/72 at Buffalo)	22-189-1
7.	Jim Brown (10/5/63 at Cleveland)	21-175-1
8.	Curtis Martin [12/14/03 at N.Y. Jets]	30-174-0
9.	Terry Allen (12/20/92 vs. Minnesota)	33-172-0
10.	Emmitt Smith (9/4/94 vs. Dallas)	31-179-1
TOP	10 RECEIVING PERFORMANCES	
GAME		
1.	Qadry Ismail (12/12/99 vs. Baltimore)	6-258-3
2.	Josh Gordon (11/24/13 at Cleveland)	14-237-1
3.	A.J. Green (12/17/14 at Cincinnati)	11-224-1
4.	Bobby Mitchell (11/17/63 at Washington)	11-218-2
5.	Eddie Brown (11/6/88 at Cincinnati)	7-216-2
6.	Jackie Smith (10/13/63 at St. Louis)	9-212-2
7.	Carl Pickens [10/11/98 at Cincinnati]	13-204-1
8.	Derrick Alexander [12/1/96 at Baltimore]	7-198-1
9.	John Gilliam (10/5/69 vs. St. Louis)	10-197-1
10.	John Brown (10/18/15 vs. Arizona)	10-196-0

TOP	10 PASSING PERFORMANCES	
GAME	:	
1.	Tom Brady (11/3/13 at New England)	33-23-432-4-0
2.	Doug Williams (9/11/88 at Washington)	52-30-430-2-1
3.	Charley Johnson (10/13/63 at St. Louis)	41-20-428-2-1
4.	Norm Snead (11/17/63 at Washington)	40-23-424-2-2
5.	Carson Palmer (10/18/15 vs. Arizona)	45-29-421-1-2
6.	Steve Bartkowski (11/15/81 at Atlanta)	50-33-416-2-2
7.	Bernie Kosar (11/23/86 at Cleveland)	46-28-414-2-1
8.	Jon Kitna (12/30/01 at Cincinnati)	68-35-411-2-1
9.	Boomer Esiason (11/22/87 at Cincinnati)	53-30-409-0-3
10.	Rich Gannon (9/15/02 vs. Oakland)	64-43-403-1-2

GAME: 6 (twice, last time 11/21/14 vs. Baltimore)

GAME: 0 (many times, last time 12/27/15 at Baltimore)

GAME: 0 (many times, last time 1/3/16 at Cleveland)

SEASON: 34 (2007)

SEASON: 34 (1962)

SEASON: 6 (1946)

SEASON: 7 (1987; 1983)

SEASON: 50 (1979)

SEASON: 34 (1995)

SEASON: 32 (1998)

SEASON: 379 (2014)

SEASON: 327 (2015)

SEASON: 693 (2014)

SEASON: 163 (1976)

SEASON: 122 (1965)

SEASON: 243 (2014)

SEASON: 231 (2015)

SEASON: 38 (2014)

SEASON: 40 (1978)

Most Passina First Downs

FIRST DOWNS

SEASON: 0 (1945 - 10 games)

GAME: 6 (9/8/91 vs. Buffalo)

GAME: 3 (10/10/83 vs. Cincinnati)

GAME: 9 [11/30/52 vs. N.Y. Giants]

10/30/66 at Dallas)

GAME: 7 (9/24/67 vs. St. Louis Cardinals)

GAME: 35 (11/23/86 at Cleveland)

GAME: 21 (11/7/76 at Kansas City)

GAME: 18 (11/9/69 vs. Chicago Bears)

Most Passing First Downs Allowed

GAME: 22 [12/5/48 vs. N.Y. Giants]

at 0akland 10/25/70)

GAME: 9 (10/30/77 at Baltimore)

Most First Downs by Penalties By Opponents

Most First Downs by Penalties

SEASON: 49 (1969; 1968; 1965)

10 (1989)

STEELERS Team Records

GAMES WON SEASON: 15 (2004) MOST CONSECUTIVE: 16 (2004-05) MOST CONSECUTIVE (ONE SEASON): 14 [2004] SCORING **Most Points** GAME: 63 [11/30/52 vs. N.Y. Giants] SEASON: 436 (2014) Most Points Allowed GAME: 55 (11/3/13 at New England) SEASON: 421 [1988] Fewest Points GAME: 0 (many times, last time 11/26/06 at Baltimore) SEASON: 51 (1934 - 12 games) 202 (1965 - 14 games) 263 (1998 - 16 games) Fewest Points Allowed GAME: 0 (many times, last time 12/24/11 vs. St. Louis) SEASON: 117 (1946 - 11 games) 138 (1976 - 14 games) 195 (1978 - 16 games) Most Points, Combined GAME: 98 (12/8/85, San Diego 54, Pittsburgh 44) SEASON: 804 (2014) Fewest Points, Combined GAME: 0 (10/22/33, Pittsburgh 0, Cincinnati 0) SEASON: 238 (1940 - 11 games) 339 (1957 - 12 games) 480 (1976 - 14 games) 524 (1992 - 16 games) Most Touchdowns GAME: 9 (11/30/52 vs. N.Y. Giants) SEASON: 52 (1979) Fewest Touchdowns GAME: 0 (many times, last time 9/11/14 at Baltimore) SEASON: 6 (1940 - 11 games) 25 (1965 - 14 games) Most Touchdowns Allowed GAME: 8 (12/8/85 vs. San Diego; 1/3/16 at Cleveland) SEASON: 53 (1965) Fewest Touchdowns Allowed GAME: 0 (several times, last time 1/3/16 vs. Cleveland) SEASON: 14 (1976 - 14 games) 21 (2008 - 16 games) Most Rushing Touchdowns GAME: 5 (9/20/81 vs. N.Y. Jets; 11/7/76 at Kansas City) SEASON: 33 (1976) Fewest Rushing Touchdowns GAME: 0 (many times, last time 1/3/16 at Cleveland) SEASON: 2 (1940 - 11 games)

```
7 (1968 - 14 games)
Most Rushing Touchdowns Allowed
    GAME: 6 (10/24/53 vs. Green Bay; 10/14/34 at Boston)
   SEASON: 20 (1988; 1947)
Fewest Rushing Touchdowns Allowed
    GAME: 0 (many times, last time 1/3/16 at Cleveland)
   SEASON: 5 (2010; 2001; 1997; 1982; 1976)
```

```
Most Passing Touchdowns
Fewest Passing Touchdowns
Most Passing Touchdowns Allowed
Fewest Passing Touchdowns Allowed
Most Defensive Touchdowns
Most Points After Touchdown
Most Points After Touchdown Allowed
Most Field Goals
Most Field Goals Allowed
Most First Downs
Most First Downs By Opponents
Most First Downs, Combined
Most Rushing First Downs
Most Rushing First Downs Allowed
```

GAME: 7 (9/8/91 at Buffalo; 11/23/69 at Minnesota; GAME: 6 (12/11/02 at Jacksonville; 10/23/88 vs. Denver) GAME: 36 (twice, last time 11/30/14 vs. New Orleans) GAME: 60 [10/26/14; Pittsburgh 34 Indianapolis 26] GAME: 25 (twice, last time 11/30/14 vs. New Orleans) GAME: 6 (10/16/05 vs. Jacksonville; 11/16/86 vs. Houston;

STEELERS Team Records

NET YARDS

Most Net Yards Gained

GAME: 683 (12/13/58 vs. Chicago Cardinals)

SEASON: 6,577 (2014)

Fewest Net Yards Gained

GAME: 53 (9/10/89 vs. Cleveland)

SEASON: 3,354 (1965)

Most Net Yards Gained By Opponent

GAME: 610 (11/3/13 at New England)

SEASON: 5,809 (2015)

Fewest Net Yards Gained By Opponent

GAME: 40 (9/12/99 at Cleveland)

SEASON: 3,074 [1974]

RUSHING

Most Yards Gained Rushing

GAME: 361 (10/7/79 at Cleveland)

SEASON: 2,971 (1976)

Fewest Yards Gained Rushing

GAME: -3 (11/9/52 vs. Detroit)

SEASON: 1,092 [1966]

Most Yards Gained Rushing By Opponents

GAME: 426 [11/4/34 at Detroit]

SEASON: 2,193 (1954)

Fewest Yards Gained Rushing By Opponents

GAME: -33 [10/2/43 vs. Brooklyn]

SEASON: 1,004 (2010 - 16 games)

Fewest Yards Rushing Allowed (Per Game)

SEASON: 62.8 (2010)

Most Rushing Attempts

GAME: 64 (10/10/64 at Cleveland)

SEASON: 653 (1976)

Fewest Rushing Attempts

GAME: 11 (11/26/06 at Baltimore)

SEASON: 375 (1966 - 14 games) Most Rushing Attempts By Opponents

GAME: 64 (11/18/51 vs. Washington;

10/18/36 at Chicago Bears)

SEASON: 516 (1988)

Fewest Rushing Attempts By Opponents

GAME: 6 (10/31/04 vs. New England)

SEASON: 333 (2010)

PASSING

Most Net Yards Gained Passing

GAME: 522 (10/26/14 vs. Indianapolis)

SEASON: 4,825 (2014)

Fewest Net Yards Gained Passing

GAME: -16 (10/17/65 vs. St. Louis Cardinals)

SEASON: 652 (1945 - 10 games)

1,711 (1972 - 14 games) 2,178 (1989 - 16 games)

Most Net Yards Gained Passing By Opponents

GAME: 422 (9/11/88 vs. Washington)

SEASON: 4,661 (2015)

Fewest Net Yards Gained Passing By Opponents

GAME: -28 (12/7/58 at Washington) SEASON: 1,466 (1974 - 14 games)

2,394 (1978 - 16 games **Most Passes Attempted**

GAME: 59 (11/29/15 at Seattle)

SEASON: 612 (2014)

Fewest Passes Attempted

GAME: 0 [11/13/49 vs. Los Angeles; 11/16/41 vs. Brooklyn]

SEASON: 277 (1976 - 14 games)

358 (2004 - 16 games)

Most Passes Attempted By Opponents

GAME: 68 (12/30/01 at Cincinnati/OT)

SEASON: 625 (2015)

Fewest Passes Attempted By Opponents

GAME: 8 [12/14/74 vs. Cincinnati; 12/1/57 at Philadelphia]

SEASON: 162 (1946 - 11 games) 339 (1974 - 14 games)

442 (1978 - 16 games)

Most Passes Attempted, Combined

GAME: 99 (12/20/15; Pittsburgh 55, Denver 44)

SEASON: 1,215 (2015)

Most Passes Completed

GAME: 40 (12/20/15 vs. Denver; 10/26/14 vs. Indianapolis)

SEASON: 411 (2014)

Fewest Passes Completed

GAME: 0 [11/13/49 vs. L.A. Rams; 11/16/41 vs. Brooklyn]

SEASON: 42 (1941 - 11 games)

140 (1973 - 14 games)

210 (1989 - 16 games)

Most Passes Completed By Opponents

GAME: 43 (9/15/02 vs. Oakland)

SEASON: 402 (2015)

Fewest Passes Completed By Opponents

GAME: 3 (several times; last time 12/8/02 vs. Houston)

SEASON: 64 (1946 - 11 games)

147 (1974 - 14 games)

221 (1978 - 16 games)

STEELERS Team Records

SACKS

Most Sacks

GAME: 10.0 (4 times, last time 10/21/01 at Tampa Bay)

SEASON: 55.0 (2001, 1994)

Most Sacks Allowed

GAME: 12.0 (11/20/66 vs. Dallas)

SEASON: 52.0 (1983; 1969)

INTERCEPTIONS

Most Interceptions

GAME: 7 [10/13/74 at Kansas City; 11/30/52 vs. N.Y. Giants]

SEASON: 37 (1973)

Fewest Interceptions

GAME: 0 (last time 12/27/15 at Baltimore)

SEASON: 8 (1940)

Most Interceptions By Opponents

GAME: 9 (12/12/65 vs. Philadelphia)

SEASON: 35 (1965)

Fewest Interceptions By Opponents

GAME: 0 (last time 12/6/15 vs. Indianapolis)

SEASON: 9 (2010; 1994)

Most Yards Interceptions Returned

GAME: 147 (10/17/54 vs. Cleveland)

SEASON: 673 (1973)

Fewest Yards Interceptions Returned

GAME: -3 (12/23/10 vs. Carolina; 10/13/85 at Dallas)

SEASON: 62 (1940)

Most Yards Interceptions Returned By Opponents

GAME: 172 (12/12/65 vs. Philadelphia)

SEASON: 646 (1965)

Fewest Interception Return Yards By Opponents

GAME: -1 [12/27/15 at Baltimore]

SEASON: 29 (2014)

Most Touchdowns On Interceptions

GAME: 2 (8 times, last time 12/12/10 vs. Cincinnati)

SEASON: 5 (1987)

Most Touchdowns On Interceptions By Opponents

GAME: 3 (9/29/68 vs. Baltimore; 12/12/65 vs. Philadelphia)

SEASON: 6 (1965; 1964)

PUNTING

Most Punts

GAME: 12 (10/15/00 vs. Cincinnati)

SEASON: 97 (1994)

Fewest Punts

GAME: 0 (3 times, last time 12/26/04 vs. Baltimore)

SEASON: 59 (1995)

Most Punts By Opponents

GAME: 11 (5 times, last time 12/3/95 vs. Houston)

SEASON: 100 (1979)

Fewest Punts By Opponents

GAME: 0 (9/17/89 at Cincinnati)

SEASON: 54 (1960; 1954)

Highest Punting Average

SEASON: 47.0 (1961)

Highest Punting Average By Opponents

SEASON: 45.8 [1998]

Highest Net Punting Average

SEASON: 39.1 (2015)

Highest Net Punting Average By Opponents

SEASON: 40.0 (2012)

PUNT RETURNS

Most Punt Returns

GAME: 10 [12/16/79 vs. Buffalo]

SEASON: 71 (1976)

Most Punt Returns By Opponents

GAME: 10 (12/5/93 vs. New England)

SEASON: 51 (1970)

Most Yardage By Punt Returns

GAME: 178 [11/29/42 vs. Brooklyn]

SEASON: 774 [1974]

Most Yardage By Punt Returns By Opponents

GAME: 167 [11/6/77 at Denver]

SEASON: 678 (1993)

Most Touchdowns By Punt Returns

GAME: 1 (last time, 12/6/15 vs. Indianapolis)

SEASON: 3 (1952)

Most Touchdowns By Punt Returns By Opponents

GAME: 2 [10/24/93 at Cleveland;

11/1/59 at Chicago Cardinals)

SEASON: 3 (1993; 1959)

KICKOFF RETURNS

Most Kickoff Returns

GAME: 9 (9/25/88 at Buffalo)

SEASON: 74 (1988)

Most Kickoff Returns By Opponents

GAME: 10 (12/18/66 at Atlanta)

SEASON: 88 (1995)

Most Kickoff Return Yardage GAME: 226 [11/17/68 vs. Cleveland]

SEASON: 1,581 (2009)

Highest Kickoff Return Average

SEASON: 28.9 (1952)

Most Kickoff Return Yardage By Opponents GAME: 259 [12/18/04 at N.Y. Giants]

SEASON: 1,795 (2009)

Highest Kickoff Return Average By Opponents

SEASON: 24.7 [1964]

Most Touchdowns By Kickoff Returns

GAME: 1 [last time 9/19/10 at Tennessee]

SEASON: 2 (1988; 1952)

Most Touchdowns By Kickoff Returns

By Opponents

GAME: 1 (many times, last time 11/2/14 vs. Baltimore)

SEASON: 4 (2009)

STEELERS Team Records

PENALTIES

Most Penalties

GAME: 17 (10/30/77 at Baltimore)

SEASON: 122 (1977)

Most Penalties By Opponents

GAME: 14 (3 times, last time 11/5/00 at Tennessee)

SEASON: 121 (2015)

Fewest Penalties

GAME: 0 (9 times, last time 12/16/12 at Dallas)

SEASON: 69 (2006)

Fewest Penalties by Opponents

GAME: 0 (3 times, last time 12/1/02 at Jacksonville)

SEASON: 71 (2001)

Most Penalties Combined, Both Teams

GAME: 25 [12/18/05 at Minnesota] SEASON: 219 (2005; 1984)

Fewest Penalties Combined, Both Teams

GAME: 0 [11/10/40 vs. Philadelphia; 10/28/34 at Brooklyn]

SEASON: 98 (1941; 1962; 1965)

Most Penalty Yards

GAME: 163 (11/21/10 vs. Oakland)

SEASON: 1,005 (2003)

Most Penalty Yards By Opponents

GAME: 188 [11/15/15 vs. Cleveland]

SEASON: 1,149 (2015)

Fewest Penalty Yards

SEASON: 611 (2006)

Fewest Penalty Yards By Opponent SEASON: 556 (2007)

Most Penalty Yards Combined, Both Teams

GAME: 239 (10/25/70 at Oakland)

SEASON: 2,017 (2015)

Fewest Penalty Yards Combined, Both Teams

GAME: 0 (11/10/40 vs. Philadelphia; 10/28/34 at Brooklyn)

SEASON: 858 (1941 - 11 games)

941 (1965 - 14 games)

1,322 (2001 - 16 games)

FUMBLES

Most Fumbles

GAME: 10 (10/9/43 vs. N.Y. Giants)

SEASON: 47 (1979)

Most Fumbles By Opponents

GAME: 9 (12/23/90 vs. Cleveland)

SEASON: 42 (1976) **Most Fumbles Lost**

GAME: 7 (10/14/79 at Cincinnati)

SEASON: 29 (1950)

Most Fumbles Lost By Opponents

GAME: 8 (12/23/90 vs. Cleveland)

SEASON: 24 (1976)

MISCELLANEOUS

Most Shutouts

SEASON: 5 (1976)

Most Shutouts Against

SEASON: 6 (1934)

Consecutive Quarters Without Scoring a TD*

9 (9/23/90 - 10/7/90)

Consecutive Quarters Without Allowing a TD*

22 [10/10/76 - 11/21/76]

21 (10/1/00 - 11/12/00)

BY THE HALF RECORDS

Scoring-35 points (last time in the 1st half vs. Indianapolis 10/26/14)

Total Net Yards-375 (2nd half/0T, 11/10/02 vs. Atlanta)

Turnovers-7 (2nd half, 12/12/65 vs. Philadelphia)

Sacks-8.0 (2nd half, 10/21/01 at Tampa Bay)

Lead-56 points (2nd half, 11/30/52 vs. N.Y. Giants)

Deficit-51 points (2nd half, 9/10/89 vs. Cleveland)

BY THE QUARTER RECORDS

Scoring-28 points (last time 2nd QT, 10/26/14 vs. Indianapolis)

Total Net Yards-261 (4th QT, 11/14/10 vs. New England)

Turnovers-5 (3rd QT, 9/24/95 vs. Minnesota)

Sacks-6.0 (4th QT, 10/21/01 at Tampa Bay)

STEELERS Year-By-Year First Downs

YEAR		G	TOT.	RUN	PASS	PEN.	YEAR		G	TOT.	RUN	PASS	PEN.
1969	OFF.	14	210	81	115	14	1992	OFF.	16	284	119	143	22
	DEF.	14	260	101	142	17		DEF.	16	266	99	146	21
1970	OFF. DEF.	14 14	206 225	84 91	97 120	25 14	1993	OFF. DEF.	16 16	307 267	116 74	180 163	11 30
	OFF.	14	226	98	111	17		OFF.	16	307	138	148	21
1971	DEF.	14	225	81	132	12	1994	DEF.	16	262	76	156	30
1972	OFF.	14	228	131	79	18	1995	OFF.	16	344	117	193	34
1372	DEF.	14	228	79	116	24	1999	DEF.	16	272	67	181	24
1973	OFF.	14	217	111	89	17	1996	OFF.	16	296	138	146	12
	DEF.	14	210	95	91	24		DEF.	16	286	80	174	32
1974	OFF. Def.	14 14	251 200	136 87	98 83	17 30	1997	OFF. DEF.	16 16	326 286	154 80	157 174	15 32
	OFF.	14	288	149	125	14		OFF.	16	268	106	135	27
1975	DEF.	14	214	91	97	26	1998	DEF.	16	266	88	155	23
1976	OFF.	14	271	163	94	14	1999	OFF.	16	295	111	159	25
1976	DEF.	14	182	69	96	17	1999	DEF.	16	260	92	142	26
1977	OFF.	14	266	122	124	20	2000	OFF.	16	283	124	128	31
	DEF.	14	228	80	112	36		DEF.	16	252	82	153	17
1978	OFF. Def.	16 16	316 264	133 105	149	34 40	2001	OFF. DEF.	16 16	314 254	148 70	150 160	16 24
	OFF.	16	337	141	119 179	17		OFF.		343	119	200	24
1979	DEF.	16	260	95	135	30	2002	DEF.	16 16	279	77	178	24
1000	OFF.	16	308	111	177	20	0000	OFF.	16	275	77	174	24
1980	DEF.	16	302	101	171	30	2003	DEF.	16	270	89	155	26
1981	OFF.	16	318	137	156	25	2004	OFF.	16	310	134	147	29
	DEF.	16	323	114	181	28		DEF.	16	248	79	146	23
1982	OFF.	9	171	69	91	11	2005	OFF.	16	297	120	144	33
	DEF.	9	174	49	111	14		DEF.	16	275	75	179	21
1983	OFF. Def.	16 16	312 278	156 100	141 151	15 27	2006	OFF. DEF.	16 16	327 269	100 72	201 176	26 21
100#	OFF.	16	302	117	167	18	0007	OFF.	16	298	108	179	11
1984	DEF.	16	282	87	167	28	2007	DEF.	16	249	74	158	17
1985	OFF.	16	315	125	165	25	2008	OFF.	16	290	93	179	18
	DEF.	16	273	105	144	24		DEF.	16	240	73	149	18
1986	OFF.	16	292	125	140	27	2009	OFF.	16	331	96	210	25
	DEF.	16	303	97	176	30		DEF.	16	274	70	186	18
1987	OFF. Def.	15 15	263 289	114 94	126 170	23 25	2010	OFF. DEF.	16 16	295 272	106 61	175 182	14 29
	OFF.	16	292	125	140	27		OFF.	16	341	96	221	24
1988	DEF.	16	319	110	181	28	2011	DEF.	16	264	82	156	26
1989	OFF.	16	244	106	117	21	2012	OFF.	16	307	80	202	25
	DEF.	16	323	112	177	34		DEF.	16	273	78	169	26
1990	OFF.	16	263	93	150	20	2013	OFF.	16	312	81	207	24
	DEF.	16	257	102	130	25		DEF.	16	303	106	174	23
1991	OFF. Def.	16 16	254 320	82 98	158 194	14 28	2014	OFF. DEF.	16 16	379 314	98 88	243 193	38 33
	DEF.	10	320	30	134			OFF.	16	331	91	207	33
							2015	DEF.	16	327	71	231	25

STEELERS Year-By-Year Offensive/Defensive Statistics

		TOTA	L OFFEI	ISE	R	USHIN	IG	PASSING			G	
		Yards	Plays	Avg.	Yards	Att.	Avg.	Net	Sacks	Gross	Att/Cmp/Int	Pct.
	OFF.	3,626	843	4.3	1,542	400	3.9	2,084	52/374	2,458	391/176/29	45.0
1969	DEF.	4,401	898	4.9	1,732	455	3.8	2,669	33/304	2,973	410/227/25	55.4
1070	OFF.	3,752	844	4.4	1,715	432	4.0	2,037	28/275	2,312	384/150/32	39.1
1970	DEF.	3,396	906	4.4	1,679	487	3.4	2,317	26/238	2,555	393/191/23	48.6
1971	OFF.	3,882	867	4.5	1,758	416	4.2	2,124	37/322	2,446	414/214/26	51.7
13/1	DEF.	4,248	881	4.8	1,482	440	3.4	2,766	33/294	3,060	408/235/17	57.6
1972	OFF.	4,231	853	5.0	2,520	497	5.1	1,711	32/247	1,958	324/156/12	48.1
	DEF.	3,771	896	4.2	1,715	445	3.9	2,056	40/337	2,393	411/206/28	50.1
1973	OFF.	4,070	894	4.6	2,143	555	3.9	1,927	30/230	2,157	309/140/26	45.3
	DEF.	3,324	880	3.8	1,652	488	3.8	1,672	33/251	1,923	359/164/37	45.7
1974	OFF.	4,375	950	4.6	2,417	546	4.4	1,958	18/196	2,154	386/166/21	43.0
	DEF.	3,074	863	3.6	1,608	472	3.4	1,466	52/406	1,872	339/147/25	43.4
1975	OFF.	4,887	949	5.1	2,633	581	4.5	2,254	31/290	2,544	337/191/12	56.7
	DEF.	3,661	870	4.2	1,825	431	4.2	1,836	43/358	2,194	396/183/27	46.2
1976	OFF.	4,637	957	4.8	2,971	653	4.5	1,666	27/269	1,935	277/143/12	51.6
	DEF.	3,322	866	3.8	1,457	452	3.2	1,865	41/313	2,178	373/158/22	42.4
1977	OFF.	4,645	949	4.9	2,258	581	3.9	2,387	27/245	2,632	341/173/21	50.7
	DEF.	3,692	882	4.2	1,723	493	3.5	1,969	32/285	2,254	357/157/31	44.0
1978	OFF. DEF.	4,987	1,046	4.8 4.2	2,297	641	3.6 3.5	2,690	25/271	2,961	380/212/22 442/221/27	55.8
		4,168	999		1,774	513		2,394	44/361	2,755		50.0
1979	OFF. DEF.	6,258 4,270	1,080 1,035	5.8 4.1	2,603 1,709	561 506	4.6 3.4	3,655 2,561	27/222 49/351	3,877 2,912	492/272/26 480/226/27	55.3 47.1
			-									
1980	OFF. DEF.	5,554 5,134	1,033 1,036	5.4 5.0	1,986 1,762	512 486	3.9 3.6	3,568 3,372	37/264 18/145	3,832 3,517	484/250/24 532/280/26	51.7 52.6
	OFF.			5.4		554		•	27/231	3,457	461/247/19	53.6
1981	DEF.	5,598 5,652	1,042 1,084	5.4	2,372 1,869	500	4.3 3.7	3,226 3,783	40/325	3,45r 4,107	542/302/30	55.7
	OFF.	2,970	583	5.1	1,187	289	4.1	1,783	19/139	1,922	275/141/16	51.3
1982	DEF.	2,874	599	4.8	762	236	3.2	2,112	34/273	2.385	329/176/17	53.5
	OFF.	5.014	1,075	4.7	2,610	614	4.3	2,404	52/350	2,754	409/211/23	51.6
1983	DEF.	4,728	1,006	4.7	1,833	509	3.6	2,895	50/361	3,256	447/238/28	53.2
	OFF.	5,420	1,052	5.2	2,179	574	3.8	3,241	35/278	3,519	443/240/25	54.2
1984	DEF.	4,916	1,016	4.8	1,617	454	3.6	3,299	47/390	3,689	515/299/31	58.1
1005	OFF.	5,350	1,085	4.9	2,177	541	4.0	3,173	33/224	3,397	512/254/27	49.6
1985	DEF.	4,659	989	4.7	1,876	470	4.0	2,783	36/305	3,088	484/287/20	59.3
1000	OFF.	4,811	1,075	4.5	2,223	564	3.9	2,588	20/159	2,747	491/238/20	48.5
1986	DEF.	5,252	1,049	5.0	1,872	470	4.0	3,380	43/289	3,669	536/311/20	58.0
1987	OFF.	4,410	973	4.5	2,144	517	4.1	2,266	27/198	2,464	429/198/25	46.2
1307	DEF.	4,920	962	5.1	1,610	455	3.5	3,310	26/196	3,506	481/290/27	60.3
1988	OFF.	5,204	1,030	5.1	2,228	499	4.5	2,976	42/331	3,307	489/226/20	46.2
1300	DEF.	5,805	1,067	5.4	1,864	516	3.6	3,941	19/145	4,086	532/309/20	58.1
1989	OFF.	3,996	955	4.2	1,818	500	3.6	2,178	51/484	2,662	404/210/13	52.0
1000	DEF.	5,549	1,077	5.2	2,008	498	4.0	3,541	31/180	3,721	548/290/21	52.9
1990	OFF.	4,525	897	5.0	1,880	456	4.1	2,645	33/242	2,887	408/237/15	58.1
	DEF.	4,115	940	4.4	1,615	446	3.6	2,500	32/228	2,728	460/236/24	51.3
1991	OFF.	4,581	915	5.0	1,627	394	4.1	2,954	45/359	3,313	476/259/16	54.4
	DEF.	5,168	1,039	5.0	1,582	466	3.4	3,586	38/257	3,843	535/334/19	62.4
1992	OFF.	4,906	989	5.0	2,156	518	4.2	2,750	40/296	3,046	431/249/14	57.8
	DEF.	4,658	949	4.9	1,841	435	4.2	2,817	36/248	3,065	478/252/22	52.7
1993	OFF.	5,235	1,079	4.9	2,003	491	4.1	3,232	48/374	3,606	540/299/12	55.4
	DEF.	4,531	962	4.7	1,368	399	3.4	3,163	42/277	3,440	521/277/24	53.2
1994	OFF.	5,144	1,048	4.9	2,180	546	4.0	2,964	39/283	3,247	463/266/9	57.5
	DEF.	4,326	1,008	4.3	1,452	421	3.5	2,874	55/382	3,256	532/280/17	52.6
1995	OFF.	5,769	1,110	5.2	1,852	494	3.7	3,917	24/176	4,093	592/348/21	58.8
	DEF.	4,561	943	4.8	1,321	370	3.6	3,240	42/272	3,512	531/314/22	59.1

STEELERS Year-By-Year Offensive/Defensive Statistics (Continued)

		TOTA	AL OFFE	VSE	R	USHII	IG	PASSING			G	
		Yards	Plays	Avg.	Yards	Att.	Avg.	Net	Sacks	Gross	Att/Cmp/Int	Pct.
1996	OFF.	5,140	1,002	5.1	2,299	525	4.4	2,841	21/149	2,990	456/246/19	53.9
1330	DEF.	4,362	1,009	4.3	1,415	411	3.4	2,947	51/369	3,316	547/322/23	58.9
1997	OFF.	5,542	1,058	5.2	2,479	572	4.3	3,063	20/152	3,215	466/253/19	54.3
1331	DEF.	4,705	1,005	4.7	1,318	403	3.3	3,387	48/294	3,681	554/295/20	53.2
1998	OFF.	4,586	1,014	4.5	2,034	490	4.2	2,552	35/229	2,781	489/274/20	56.0
1330	DEF.	4,963	1,002	5.0	1,642	479	3.4	3,321	41/238	3,559	482/268/16	55.6
1999	OFF.	4,874	1,067	4.6	1,991	495	4.0	2,883	37/235	3,118	535/301/18	56.3
1333	DEF.	4,878	953	5.1	1,958	450	4.4	2,920	40/247	3,167	463/245/14	52.9
2000	OFF.	4,766	1,009	4.7	2,248	527	4.3	2,518	43/220	2,738	439/217/10	49.4
E000	DEF.	4,713	985	4.8	1,693	425	4.0	3,020	39/229	3,249	521/280/17	53.7
2001	OFF.	5,887	1,065	5.5	2,774	580	4.8	3,113	31/182	3,295	442/274/12	60.4
2001	DEF.	4,137	919	4.5	1,195	339	3.5	2,942	55/367	3,309	525/295/16	56.2
2002	OFF.	5,952	1,097	5.4	2,120	512	4.1	3,832	34/204	4,036	551/350/22	63.5
EUUE	DEF.	4,835	982	4.9	1,375	359	3.8	3,460	50/313	3,773	573/336/19	58.6
2002	OFF.	4,792	1,020	4.7	1,488	446	3.3	3,304	42/244	3,548	532/306/17	57.5
2003	DEF.	4,783	968	4.9	1,741	449	3.9	3,042	35/203	3,245	484/294/14	60.7
2004	OFF.	5,184	1,012	5.1	2,464	618	4.0	2,720	36/250	2,970	295/196/11	66.4
2004	DEF.	4,134	882	4.7	1,299	357	3.6	2,835	41/225	3,060	484/269/19	55.6
0005	OFF.	5,149	960	5.4	2,223	549	4.0	2,926	32/178	2,969	379/228/14	60.2
2005	DEF.	4,544	998	4.6	1,376	402	3.4	3,168	47/312	3,480	549/312/15	57.4
0000	OFF.	5,725	1,041	5.5	1,992	469	4.2	2,969	49/293	4,026	523/312/23	59.7
2006	DEF.	4,805	998	4.9	1,412	408	3.5	3,393	39/226	3,480	529/319/20	60.3
0007	OFF.	5,239	1,000	5.2	2,168	511	4.2	3,071	47/347	3,418	442/282/14	63.8
2007	DEF.	4,262	933	4.6	1,438	361	4.0	2,824	36/243	3,067	536/292/11	54.5
	OFF.	4,991	1,015	4.9	1,690	460	3.7	3,301	49/306	3,607	442/282/14	63.8
2008	DEF.	3,795	974	3.9	1,284	390	3.3	2,511	51/350	2,861	533/301/20	56.5
	OFF.	5,941	1,014	5.9	1,793	428	4.2	4,148	50/348	4,148	536/351/14	65.5
2009	DEF.	4,885	967	5.1	1,438	372	3.9	3,447	47/314	3,761	548/319/12	58.2
	OFF.	5,525	993	5.6	1.924	471	4.1	2,601	43/289	3.890	479/298/9	62.2
2010	DEF.	4,429	974	4.5	1,004	333	3.0	3,425	48/319	3,744	593/363/21	61.2
	OFF.	5,957	1,015	5.9	1,903	434	4.4	4,054	42/279	4,333	539/341/15	63.3
2011	DEF.	4,348	964	4.5	1,597	399	4.0	2,751	35/230	2,981	530/289/11	54.5
	OFF.	5,324	1,023	5.2	1,537	412	3.7	3,787	37/225	4,012	574/354/14	61.7
2012	DEF.	4,413	951	4.6	1,450	391	3.7	2,963	37/196	3,159	523/299/10	57.2
	OFF.	5,400	1,023	5.3	1,383	394	3.5	4,017	43/289	4,306	586/377/14	64.3
2013	DEF.	5,402	1,025	5.2	1,849	433	4.3	3,553	34/198	3,751	569/329/10	57.8
	OFF.	6,577	1,068	6.2	1,752	423	4.1	4,825	33/172	4,997	612/411/10	67.2
2014	DEF.	5,654	944	6.0	1,605	368	4.4	4,049	33/194	4,243	543/350/11	64.5
	OFF.	6,327	1,011	6.3	1,724	388	4.4	4,603	33/219	4,822	590/391/21	66.3
2015	DEF.	5,809	1,055	5.5	1,459	382	3.8	4,350	48/311	4,661	625/402/17	64.3
-		-,	-,					.,50		.,		

STEELERS Miscellaneous Offensive/Defensive Statistics

YEAR		UNT/AVG.	PEN/YDS.	FUM/LOST	TOT PTS.	TD	RUN	PASS	RET.	PATS	FGS	T.O.P.
/ LAIN												1.0.1
1969	OFF.	65/40.1	67/659	36/20	218	26	8	17	1	26/26	12/25	
	DEF.	65/40.1	74/772	25/16	404	50	17	27	6	49/50	17/25	
1970	OFF.	78/44.2	82/835	30/16	210	26	13	12	1	24/26	10/28	
	DEF.	85/41.9	76/790	29/15	272	32	8	21	3	29/32	15/32	
1971	OFF.	79/43.9	88/898	37/16	246	28	10	15	3	27/28	17/27	
13/1	DEF.	77/41.5	81/784	27/18	292	32	13	16	3	30/32	22/35	
1070	OFF.	66/43.6	81/728	27/14	343	37	22	12	3	35/37	28/41	
1972	DEF.	74/40.3	77/712	37/20	175	18	6	9	3	17/18	15/27	
	OFF.	62/41.1	84/817	36/14	347	37	12	20	5	36/37	29/43	
1973	DEF.	75/42.4	86/757	41/18	210	22	8	11	3	21/21	19/29	
	OFF.	78/39.0	104/978	33/19	305	35	19	12	4	33/35	20/29	
1974	DEF.	91/41.2	76/575	38/22	189	22	7	14	1	21/22	12/17	
1975	OFF.	69/39.4	89/756	34/23	373	46	22	21	3	44/46	17/21	
	DEF.	90/40.1	85/700	22/10	162	19	8	9	2	15/19	11/18	
1976	OFF.	76/39.2	111/836	40/19	342	43	33	10	0	40/43	14/26	
	DEF.	94/37.4	80/637	42/24	138	14	5	9	0	13/14	14/24	
1977	OFF.	73/36.3	122/973	41/28	283	37	20	17	0	34/37	9/14	_
1311	DEF.	79/40.3	82/784	28/13	243	29	9	16	4	27/29	14/21	
1070	OFF.	66/40.0	108/943	35/17	356	46	16	28	2	44/45	12/26	
1978	DEF.	82/39.4	106/954	33/21	195	22	11	10	1	21/22	14/26	
	OFF.	68/40.2	108/866	47/26	416	52	25	26	1	50/52	18/30	
1979	DEF.	100/40.0	95/744	32/15	262	31	9	19	3	28/31	16/26	
	OFF.	66/40.2	111/933	38/18	352	42	15	26	1	39/42	19/28	
1980	DEF.	73/40.7	93/806	23/14	313	37	9	25	3	34/37	19/29	
1981	OFF. DEF.	84/43.3	97/840	39/22	356	47	21	25	1	38/46	12/17	
		78/42.1	112/960	31/16	297	35	10	22	3	33/35	18/33	
1982	OFF.	49/40.4	59/459	18/9	204	25	7	17	1	22/23	10/12	
	DEF.	53/38.1	44/345	17/8	146	17	5	12	0	17/17	9/14	
1983	OFF.	80/41.9	99/836	42/20	355	39	17	15	7	38/39	27/31	
1000	DEF.	88/41.1	96/782	34/17	303	37	14	19	4	36/37	15/20	
1984	OFF.	70/41.2	112/948	40/15	387	45	13	25	7	45/45	24/32	30:33
1304	DEF.	90/42.4	107/945	30/11	310	35	12	19	4	34/35	22/28	29:27
1005	OFF.	79/39.1	85/665	31/9	379	40	14	23	3	40/40	33/42	30:52
1985	DEF.	86/40.9	89/679	34/15	355	43	19	18	6	40/41	19/25	29:08
	OFF.	89/38.7	105/876	28/16	307	35	18	16	1	32/34	21/32	29:45
1986	DEF.	82/39.0	107/876	31/13	336	39	10	22	7	36/38	22/39	30:15
	OFF.	82/40.2	105/801	37/8	285	31	11	13	7	31/31	22/29	29:44
1987	DEF.	70/39.2	95/771	37/8 41/17	285 299	34	8	22	4	31/31	20/29	30:16
1988	OFF. DEF.	71/41.5 67/40.7	99/803 79/705	40/19	336	36 49	17	15 25	4	34/36 47/49	28/36 26/32	28:31 31:29
				35/13	421		20	25				
1989	OFF.	83/40.6	116/986	32/18	265	29	17	10	2	28/29	21/30	28:50
	DEF.	69/40.5	96/785	40/21	326	38	16	17	5	37/38	19/27	31:10
1990	OFF.	66/37.2	110/928	40/17	292	33	11	20	2	32/33	20/25	30:06
	DEF.	64/40.9	89/719	33/18	240	26	13	9	4	26/26	18/28	29:54
1991	OFF.	75/39.9	116/933	37/14	292	32	8	20	4	31/31	23/33	27:05
1991	DEF.	65/41.6	84/685	27/11	344	38	14	21	3	38/38	26/41	32:55
1000	OFF.	74/42.1	106/941	28/18	299	31	13	15	3	29/31	28/36	32:05
1992	DEF.	74/42.0	104/814	34/21	225	24	6	15	3	24/24	19/28	27:55
	OFF.	89/42.5	100/861	28/15	308	32	13	16	3	32/32	28/30	32:15
1993	DEE.	82/43.9	77/652	37/14	281	30	6	16	8	29/30	24/29	27:45
1994	OFF. DEF.	97/39.7	119/974	18/8	316	35	15	17	3	32/32	24/29	31:58
		97/42.2	91/763	31/14	234	23	7	12	4	22/22	24/29	28:02
1995	OFF.	59/40.1	109/839	24/13	407	44	17	21	6	39/39	34/41	32:36
	DEF.	85/43.3	101/931	30/12	327	37	9	24	4	34/34	23/25	27:24

STEELERS Miscellaneous Offensive/Defensive Statistics (Continued)

YEAR	F	UNT/AVG.	PEN/YDS.	FUM/LOST	TOT PTS.	TD	RUN	PASS	RET.	PATS	FGS	T.O.P.
1000	OFF.	72/40.7	84/665	27/14	344	39	18	15	6	37/37	23/30	30:08
1996	DEF.	86/43.8	97/746	28/17	257	27	7	17	3	26/26	21/26	29:52
1007	OFF.	64/42.6	95/861	25/14	372	44	19	22	3	40/40	22/25	32:05
1997	DEF.	66/42.5	90/708	26/14	307	31	5	24	1	26/26	21/26	27:55
1998	OFF.	82/43.5	79/690	18/12	263	26	8	13	5	23/23	26/32	30:20
1336	DEF.	76/45.8	106/854	28/13	303	30	8	17	5	23/24	32/41	29:40
1999	OFF.	84/45.2	119/945	19/7	317	35	14	19	2	30/31	25/29	31:28
1333	DEF.	92/40.6	101/813	29/14	320	36	10	20	6	34/35	20/26	28:32
2000	OFF.	91/43.3	81/667	24/11	321	35	19	12	4	32/33	25/30	31:27
	DEF.	81/43.3	105/876	25/18	255	24	9	13	2	24/24	29/34	28:33
2001	OFF.	63/41.4	86/737	28/9	352	38	17	16	5	34/37	30/44	34:10
2001	DEF.	87/42.3	71/585	27/12	212	26	5	19	2	23/24	9/20	25:50
2002	OFF.	63/41.0	90/712	26/14	390	43	15	26	2	35/37	29/40	32:47
LUUL	DEF.	77/40.3	106/927	22/17	345	41	16	19	6	37/38	20/26	27:13
2003	OFF.	84/41.4	111/1,005	24/11	300	33	10	19	4	31/32	23/32	30:42
2005	DEF.	91/40.6	96/709	24/11	327	38	14	20	4	32/25	21/24	29:18
2004	OFF.	67/43.0	99/837	20/8	372	41	16	20	5	40/40	28/33	34:00
2004	DEF.	79/42.7	104/875	28/13	251	26	8	14	4	24/24	23/27	26:01
2005	OFF.	69/41.7	99/876	22/9	389	45	21	21	3	45/45	24/29	31:16
2003	DEF.	80/43.3	120/1,031	30/15	258	27	10	15	2	24/25	24/30	28:44
2006	OFF.	66/41.3	69/611	27/14	353	42	16	23	3	41/41	20/27	31:13
	DEF.	86/43.8	104/862	16/9	315	36	9	21	6	36/36	21/27	28:47
2007	OFF.	68/42.4	80/651	21/8	393	46	9	34	3	44/44	23/25	33:18
	DEF.	82/43.0	73/556	30/14	269	31	6	22	3	29/30	18/22	26:42
2008	OFF.	78/39.8	95/812	28/10	347	38	16	19	3	36/37	27/31	31:29
	DEF.	91/42.5	91/801	22/9	223	21	7	12	2	21/21	24/27	28:31
2009	OFF.	72/42.7	85/769	21/11	368	41	10	28	3	41/41	27/31	32:13
	DEF.	86/42.8	102/903	21/10	324	37	7	22	8	32/32	22/29	27:47
2010	OFF.	74/44.3	100/903	22/9	375	41	15	22	4	38/38	29/37	31:53
	DEF.	81/40.4	86/716	28/14	232	22	5	15	2	18/19	26/30	28:07
2011	OFF.	60/44.7	101/854	16/13	325	36	13	21	2	36/36	23/31	32:33
	DEF.	87/43.6	96/777	13/4	227	23	7	15	1	21/21	22/27	27:27
2012	OFF.	78/43.6	92/938	33/16	336	36	8	27	1	34/34	28/31	32:07
	DEF.	88/45.2	100/882	19/10	314	33	9	19	5	30/31	28/33	27:53
2013	OFF.	75/41.1	80/677	16/10	379	41	9	28	4	39/39	30/32	30:53
	DEF.	79/43.0	92/798	21/10	370	41	18	21	2	38/39	28/31	29:07
2014	OFF.	62/43.0	103/834	16/11	436	49	10	33	6	45/45	29/32	32:24
	DEF.	68/45.3	97/835	20/10	368	40	9	30	1	38/38	30/32	27:36
2015	OFF.	59/42.6	94/868	16/7	423	45	16	26	3	32/34	35/42	29:24
	DEF.	70/43.8	121/1,149	27/13	319	35	6	29	0	29/32	26/31	30:36

STEELERS Year-By-Year Leaders

KU5	HING					
/ear	Player	Att.	Yards	Avg.	LG	TDs
1934	Warren Heller	132	528	4.0	-	1
935	Art Strutt	92	323	3.5	_	1
936	Warren Heller	106	332	3.1	_	C
937	John Karcis	127	513	4.0	_	3
938	Byron "Whizzer" White (Rookie)	152	567	3.7	_	4
939	Boyd Brumbaugh	86	282	3.3	-	2
940	Lou Tomasetti	68	246	3.6	_	1
941	Dick Riffle	109	388	3.6	54	1
942	Bill Dudley (Rookie)	162	696	4.3	66	5
943	Jack Hinkle	116	571	4.9	_	4
944	John Grigas	185	610	3.2	-	3
945	Buist Warren	96	285	3.0	75	2
946	Bill Dudley	146	604	4.1	42	:
947	Johnny Clement	129	670	5.2	43	4
948	Bob Cifers	112	361 611	3.2	21	:
949 950	Jerry Nuzum Joe Geri	139 188	705	4.4 3.8	64t 47	!
950 951	Fran Rogel	109	385	3.5	47 51	3
952				4.8		
952 953	Ray Mathews Fran Rogel	66 137	315 527	3.8	36 58	
954	Fran Rogel	111	415	3.7	16	
955	Fran Rogel	168	588	3.5	19	
956	Fran Rogel	131	476	3.6	40	
956 957	Billy Wells	154	532	3.5	40 51	(
958	Tom Tracy	169	714	4.2	64	
958 959	Tom Tracy	199	794	4.2	51	3
960		192	680		28t	
	Tom Tracy			3.5		:
961	John Henry Johnson	213	787	3.7	44	
362	John Henry Johnson	251	1,141	4.5	40 48	
963	John Henry Johnson	186	773	4.2		
964	John Henry Johnson	235	1,048	4.5	45t	
965	Dick Hoak	131	426	3.3	42t	
966	Bill Asbury	169	544	3.2	45	
967	Don Shy (Rookie)	99	341	3.4	33t	4
968	Dick Hoak	175	858	4.9	77t	
969	Dick Hoak	151	531	3.5	13	i
970	John "Frenchy" Fuqua	138	691	5.0	85t	7
971	John "Frenchy" Fuqua	155	625	4.0	30t	
972	Franco Harris (Rookie)	188	1,055	5.6	75t	10
973	Franco Harris	188	698	3.7	35	
974	Franco Harris	208	1,006	4.8	54	
975	Franco Harris	262	1,246	4.8	36	10
976	Franco Harris	289	1,128	3.9	30	14
	Rocky Bleier	220	1,036	4.7	28	
977	Franco Harris	300	1,162	3.9	61t	11
978	Franco Harris	310	1,082	3.5	37	8
979	Franco Harris	267	1,186	4.4	71t	1:
980	Franco Harris	208	789	3.8	26	
981	Franco Harris	242	987	4.1	50	
982	Franco Harris	140	604	4.3	21	-
983	Franco Harris	279	1,007	3.6	19	!
984	Frank Pollard	213	851	4.0	52	
985	Frank Pollard	233	991	4.3	56	
986	Earnest Jackson	216	910	4.2	31	
987	Earnest Jackson	180	696	3.9	39	
988	Merril Hoge	170	705	4.1	20	
989	Tim Worley (Rookie)	195	770	3.9	38	
	Merril Hoge	203	772	3.8	41t	i
		165	610	3.7	24	
991	Merril Hoge		1,690 • •	4.3	69	1:
991 992	Barry Foster	390 • •				
991 992 993	Barry Foster Leroy Thompson	205	763	3.7	36	:
991 992 993 994	Barry Foster Leroy Thompson Barry Foster	205 216	851	3.9	29t	3
991 992 993 994 995	Barry Foster Leroy Thompson Barry Foster Erric Pegram	205 216 213	851 813	3.9 3.8	29t 38	:
991 992 993 994 995	Barry Foster Leroy Thompson Barry Foster Erric Pegram Jerome Bettis	205 216 213 320	851 813 1,431	3.9 3.8 4.5	29t 38 50t	: ! ! 1:
991 992 993 994 995 996	Barry Foster Leroy Thompson Barry Foster Erric Pegram Jerome Bettis Jerome Bettis	205 216 213 320 375	851 813 1,431 1,665	3.9 3.8 4.5 4.4	29t 38 50t 34	1:
991 992 993 994 995 996 997	Barry Foster Leroy Thompson Barry Foster Erric Pegram Jerome Bettis Jerome Bettis Jerome Bettis	205 216 213 320 375 316	851 813 1,431 1,665 1,185	3.9 3.8 4.5 4.4 3.8	29t 38 50t 34 42	1:
991 992 993 994 995 996 997 998	Barry Foster Leroy Thompson Barry Foster Erric Pegram Jerome Bettis Jerome Bettis Jerome Bettis Jerome Bettis	205 216 213 320 375 316 299	851 813 1,431 1,665 1,185 1,091	3.9 3.8 4.5 4.4 3.8 3.6	29t 38 50t 34 42 35	1:
990 991 992 993 994 995 996 997 998 999 000	Barry Foster Leroy Thompson Barry Foster Erric Pegram Jerome Bettis Jerome Bettis Jerome Bettis	205 216 213 320 375 316	851 813 1,431 1,665 1,185	3.9 3.8 4.5 4.4 3.8	29t 38 50t 34 42	1:

STEELERS Year-By-Year Leaders

RUS	RUSHING (Continued)								
Year	Player	Att.	Yards	Avg.	LG	TDs			
2003	Jerome Bettis	246	811	3.3	21	7			
2004	Jerome Bettis	250	941	3.8	29	13			
2005	Willie Parker	255	1,202	4.7	80t	4			
2006	Willie Parker	337	1,494	4.4	76	13			
2007	Willie Parker	321	1,316	4.1	32	2			
2008	Willie Parker	210	791	3.7	34t	5			
2009	Rashard Mendenhall	242	1,108	4.6	60	7			
2010	Rashard Mendenhall	324	1,273	3.9	50t	13			
2011	Rashard Mendenhall	228	928	4.1	68	9			
2012	Jonathan Dwyer	156	623	4.0	34	2			
2013	Le'Veon Bell (Rookie)	244	860	3.5	43	8			
2014	Le'Veon Bell	290 •	1,361 •	4.7	81	8			
2015	DeAngelo Williams	200	907	4.5	55	11 •			

Year	Player	Total Yards	Rush Yards	Rec. Yards
1947	Johnny Clement	676	670	
948	Val Jansante	620	-3	623
1949	Jerry Nuzum	692	611	8:
950	Joe Geri	738	705	33
1951	Lynn Chandnois	772	332	440
1952	Elbie Nickel (TE)	884	0	884
1953	Lynn Chandnois	882	470	412
1954	Ray Mathews	894	242	652
1955	Ray Mathews	949	187	762
1956	Fran Rogel	564	476	88
1957	Jack McClairen	630	0	630
1958	Tom Tracy	1,249	714	535
1959	Tom Tracy	1,067	794	273
1960	Tom Tracy	1,029	680	349
1961	Buddy Dial	1,053	6	1,047
1962	John Henry Johnson	1,367	1,141	226
1963	Buddy Dial	1,295	0	1,295
1964	John Henry Johnson	1,117	1,048	69
1965	Gary Ballman	905	46	859
1966	Roy Jefferson	808	36	772
1967	J.R. Wilburn	767	0	767
1968	Roy Jefferson	1,131	57	1,074
1969	Roy Jefferson	1,125	46	1,079
1970	John "Frenchy" Fuqua	980	691	289
1971	John "Frenchy" Fuqua	1,052	625	427
1972	Franco Harris (Rookie)	1,235	1,055	180
1973	Franco Harris (Rookie)	767	698	69
1974	Franco Harris			200
1974	Franco Harris Franco Harris	1,206 1,460	1,006 1,246	214
1975		1,330	1,036	294
1975	Rocky Bleier			
	Franco Harris	1,224	1,162	62
1978	Franco Harris	1,226	1,082	144
1979	Franco Harris	1,477	1,186	291
1980	Franco Harris	985	789	196
1981	Franco Harris	1,237	987	250
1982	Franco Harris	853	604	249
1983	Franco Harris	1,285	1,007	278
1984	John Stallworth	1,395	0	1,395
1985	Frank Pollard	1,241	991	250
1986	Walter Abercrombie	1,272	877	395
1987	Earnest Jackson	748	696	52
1988	Merril Hoge	1,192	705	487
1989	Louis Lipps	1,124	180	944
1990	Merril Hoge	1,114	772	342
1991	Merril Hoge	989	610	379
1992	Barry Foster	2,034	1,690 •	344
1993	Leroy Thompson	1,022	763	259
1994	Byron "Bam" Morris (Rookie)	1,040	836	204
1995	Yancey Thigpen	1,308	1	1,307
1996	Jerome Bettis	1,553	1,431	122
1997	Jerome Bettis	1,775	1,665	110
1998	Jerome Bettis	1,275	1,185	90
1999	Jerome Bettis	1,201	1,091	110
2000	Jerome Bettis	1,438	1,341	97

[●] AFC Leader ■ Team record ■ Tied for NFL lead

Year	Player	Total Yards	Rush Yards	Rec. Yards
2001	Jerome Bettis	1,120	1,072	48
2002	Hines Ward	1,471	142	1,329
2003	Hines Ward	1,224	61	1,163
2004	Hines Ward	1,029	25	1,004
2005	Willie Parker	1,420	1,202	218
2006	Willie Parker	1,716	1,494	222
2007	Willie Parker	1,480	1,316	164
2008	Hines Ward	1,047	4	1,043
2009	Rashard Mendenhall	1,369	1,108	261
2010	Rashard Mendenhall	1,440	1,273	167
2011	Mike Wallace	1,250	57	1,193
2012	Mike Wallace	843	7	836
2013	Antonio Brown	1,503	4	1,499
2014	Le'Veon Bell	2,215 • •	1,361	854
2015	Antonio Brown	1,862	28	1,834

Y ear	Player	Att.	Comp.	Yards	TDs	Ints	Rtg
1934	Warren Heller	112	31	511	2	15	12.5
1935	Warren Heller	41	9	88	0	8	0.0
1936	Ed Matesic	138	64	850	4	16	36.5
1937	Max Fiske	43	17	318	4	4	58.1
1938	Frank Filchock (Rookie)	101	41	469	3	11	25.0
1939	Hugh McCullough (Rookie)	100	32	443	2	12	14.
1940	Bill Patterson	117	34	529	3	15	14.
1941	Boyd Brumbaugh	41	13	260	2	8	31.0
1942	Bill Dudley (Rookie)	94	35	438	2	5	37.
1943	Roy Zimmerman	124	43	846	9	17	44.
1944	Johnny Grigas	131	50	690	6	21	31.
1945	Buist Warren	92	36	368	0	10	11.
1946	Bill Dudley	90	32	452	2	9	20.
1947	Johnny Clement	123	52	1,004	7	9	59.
1948	Ray Evans	137	64	924	5	17	41.
1949	Joe Geri (Rookie)	77	31	554	5	5	60.
1950	Joe Geri	113	41	866	6	15	42.
1951	Chuck Ortmann (Rookie)	139	56	671	3	13	24.
1952	Jim Finks	336	158	2,307	20	19	66.
1953	Jim Finks	292	131	1,484	8	14	49.
1954	Jim Finks	306	164	2,003	14	19	63.
955	Jim Finks	344	165	2,270	10	26 •	47.
956	Ted Marchibroda	275	124	1,585	12	19	49.
957	Earl Morrall	289	139	1,900	11	12	64.
1958	Bobby Layne	268	133	2,339	14	12	78
1959	Bobby Layne	297	142	1,986	20	21	62.
1960	Bobby Layne	209	103	1,814	13	17	66.
1961	Rudy Bukich	156	89	1,253	11	16	67.
1962	Bobby Layne	233	116	1,686	9	17	56.
1963	Ed Brown	362	168	2,982	21	20	71.
1964	Ed Brown	272	121	1,990	12	19	55.
1965	Bill Nelsen	270	121	1,917	8	17	52
1966	Ron Smith	181	79	1,249	8	12	54.
1967	Kent Nix	268	136	1,587	8	19	49.
1968	Dick Shiner	304	148	1,856	18	17	64.
1969	Dick Shiner	209	97	1,422	7	10	60.
1970	Terry Bradshaw (Rookie)	218	83	1,410	6	24	30
1971	Terry Bradshaw	373	203	2,259	13	22	59
.972	Terry Bradshaw	308	147	1,887	12	12	64
973	Terry Bradshaw	180	89	1,183	10	15	54
1974	Joe Gilliam	212	96	1,274	4	8	55.
1975	Terry Bradshaw	286	165	2,055	18	9	88
976	Terry Bradshaw	192	92	1,177	10	9	65
1977	Terry Bradshaw	314	162	2,523	17	19	71
.978	Terry Bradshaw	368	207	2,915	28	20	84.
1979	Terry Bradshaw	472	259	3,724	26	25	77
1980	Terry Bradshaw	424	218	3,339	24	22	75.
1981	Terru Bradshaw	370	201	2,887	22	14	83
.982	Terry Bradshaw	240	127	1,768	17	14	81
.983	Cliff Stoudt	381	197	2,553	12	21	60
1983	Mark Malone	381 272	197	2,553	16	17	73
1984	Mark Malone Mark Malone	233	147	1,428	13	7	73

[●] AFC Leader ■ Team record ■ NFL leader

PAS	SING (Continued)						
Year	Player	Att.	Comp.	Yards	TDs	Ints	Rtg.
1986	Mark Malone	425	216	2,444	15	18	62.5
1987	Mark Malone	336	156	1,896	6	19	46.7
1988	Bubby Brister	370	175	2,634	11	14	65.3
1989	Bubby Brister	342	187	2,365	9	10	73.1
1990	Bubby Brister	387	223	2,725	20	14	81.6
1991	Neil O'Donnell	286	156	1,963	11	7	78.8
1992	Neil O'Donnell	313	185	2,283	13	9	83.6
1993	Neil O'Donnell	486	270	3,208	14	7	79.5
1994	Neil O'Donnell	370	212	2,443	13	9	78.9
1995	Neil O'Donnell	416	246	2,970	17	7	87.7
1996	Mike Tomczak	401	222	2,767	15	17	71.8
1997	Kordell Stewart	440	236	3,020	21	17	75.2
1998	Kordell Stewart	458	252	2,560	11	18	62.9
1999	Mike Tomczak	258	139	1,625	12	8	75.8
2000	Kordell Stewart	289	151	1,860	11	8	73.6
2001	Kordell Stewart	442	266	3,106	14	11	81.7
2002	Tommy Maddox	377	234	2,836	20	16	85.2
2003	Tommy Maddox	519	298	3,414	18	17	75.3
2004	Ben Roethlisberger (Rookie)	295	196	2,621	17	11	98.1
2005	Ben Roethlisberger	268	168	2,385	17	9	98.6
2006	Ben Roethlisberger	469	280	3,513	18	23	75.4
2007	Ben Roethlisberger	404	264	3,154	32 •	11	104.1
2008	Ben Roethlisberger	469	281	3,301	17	15	80.1
2009	Ben Roethlisberger	506	337	4,328	26	12	100.5
2010	Ben Roethlisberger	389	240	3,200	17	5	97.0
2011	Ben Roethlisberger	513	324	4,077	21	14	90.1
2012	Ben Roethlisberger	449	284	3,265	26	8	97.0
2013	Ben Roethlisberger	584	375	4,261	28	14	92.0
2014	Ben Roethlisberger	608 •	408 • •	4,952	32 •	9	103.3
2015	Ben Roethlisberger	469	319	3,938	21	16	94.5

Year	Player	No.	Yards	Avg.	LG	TDs
1934	Ben Smith	14	218	15.6	-	0
1935	Jim Levey	7	112	16.0	_	2
1936	Wilbur Sortet	14	197	14.1	_	1
1937	John "Blood" McNally	10	168	16.8	_	4
1938	Bill Davidson	12	229	19.1	-	0
1939	Sam Boyd (Rookie)	21	423	20.1	_	2
1940	George Platukis	15	290	19.3	_	2
1941	Don Looney	10	186	18.6	66	1
1942	Walt Kichefski	15	189	12.6	26	0
1943	Tony Bova	17	419	24.6	51	5
1944	Ed Rucinski	22	284	12.9	40t	1
1945	Tony Bova	15	215	14.3	52	0
1946	Val Jansante	10	136	13.6	34	1
1947	Val Jansante	35	599	17.1	46	5
1948	Val Jansante	39	623	16.0	66t	3
1949	Val Jansante	29	445	15.3	47t	4
1950	Val Jansante	26	353	13.6	40	0
1951	Hank Minarik (Rookie)	35	459	13.1	37	1
1952	Elbie Nickel (TE)	55	884	16.1	54t	9
1953	Elbie Nickel (TE)	62	743	12.0	40	4
1954	Ray Mathews (RB)	44	652	14.8	78t	6
1955	Ray Mathews (RB)	42	762	18.1	61t	6
1956	Ray Mathews (RB)	31	540	17.4	64t	5
1957	Jack McClairen	46	630	13.7	48t	2
1958	Jimmy Orr	33	910	27.6	78t	7
1959	Jimmy Orr	35	604	17.3	43	5
1960	Buddy Dial	40	972	24.3	70t	9
1961	Buddy Dial	53	1,047	19.8	88t	12
1962	Buddy Dial	50	981	19.6	62	6
1963	Buddy Dial	60	1,295	21.6	83t	9
1964	Gary Ballman	47	935	19.9	47t	7
1965	Gary Ballman	40	859	21.5	87t	5
1966	John Hilton (TE)	46	603	13.1	32t	4
1967	J.R. Wilburn	51	767	15.0	66t	5
1968	Roy Jefferson	58	1,074	18.5	62	11
1969	Roy Jefferson	67	1,079	16.1	63	9

[●] Team record ● AFC Leader ● Tied for NFL lead

ear	Player	No.	Yards	Avg.	LG	TDs
970	Ron Shanklin (Rookie)	30	691	23.0	81t	
971	Ron Shanklin	49	652	13.3	42	E
J. 1	John "Frenchy" Fugua (RB)	49	427	8.7	40t	
972	Ron Shanklin	38	669	17.6	57	
973	Ron Shanklin	30	711	23.7	67	10
974	Frank Lewis	30	365	12.2	31t	
975	Lynn Swann	49	781	15.9	43t	1:
976	Lynn Swann	28	516	18.4	47	:
977	Lynn Swann	50	789	15.8	46	
978	Lynn Swann	61	880	14.4	62	1:
979	John Stallworth	70	1.183	16.9	65t	
980	Lynn Swann	44	710	16.1	68t	
981	John Stallworth	63	1,098	17.4	55	
982	Franco Harris (RB)	31	249	8.0	20	
983	Calvin Sweeney	39	577	14.8	42	
984	John Stallworth	80	1,395	17.4	51	1
985	John Stallworth	75	937	12.5	41	
986	Walter Abercrombie (RB)	47	395	8.4	27	
387	John Stallworth	41	521	12.7	45	
988	Louis Lipps	50	973	19.5	89t	
	Merril Hoge (RB)	50	487	9.7	40	
989	Louis Lipps	50	944	18.9	79t	
990	Louis Lipps	50	682	13.6	37	
991	Louis Lipps	55	671	12.2	35	
992	Jeff Graham	49	711	14.5	51	
993	Eric Green (TE)	63	942 🔾	15.0	71t	
994	John L. Williams (RB)	51	378	7.4	23	
995	Yancey Thigpen	85	1,307	15.4	43	
996	Andre Hastings	72	739	10.3	38	
997	Yancey Thigpen	79	1,398	17.7	69t	
998	Courtney Hawkins	66	751	11.4	53	
999	Troy Edwards (Rookie)	61	714	11.7	41	
	Hines Ward	61	638	10.5	42	
000	Hines Ward	48	672	14.0	77t	
001	Hines Ward	94	1,003	10.7	34	
002	Hines Ward	112	1,329	11.9	72t	1
003	Hines Ward	95	1,163	12.2	50	1
004	Hines Ward	80 69	1,004 975	12.6	58	
005 006	Hines Ward Hines Ward	69 74	975 975	14.1 13.2	85t 70t	1
)06)07	Hines Ward Hines Ward	71	732	10.3	25	
107 108	Hines Ward Hines Ward	71 81	1,043	10.3 12.9	25 49	
009	Hines Ward Hines Ward	95	1,043	12.9	49 54	
010	Mike Wallace	60	1,167	21.0	54 56t	1
011	Mike Wallace	72	1,257	16.6	95t	1
012	Heath Miller (TE)	71	816	11.5	43	
013	Antonio Brown	110	1,499	13.6	43 56	
014	Antonio Brown	129	1,499	13.2	63t	1
015	Antonio Brown	136	1,834	13.5	59	1

Y ear	Player	TDs	PATs	FGs	TP
1935	Armand Niccolai	0	10	6	28
1936	Armand Niccolai	0	7	7	28
1937	John "Blood" McNally	5	0	0	30
1938	Byron "Whizzer" White (Rookie)/Bill Sortet	4	0	0	24
1939	Armand Niccolai	0	15	3	24
1940	Armand Niccolai	0	6	6	24
1941	Art Jones	5	0	0	30
1942	Bill Dudley (Rookie)	6	0	0	36
1943	Ernie Steele/Bob Thurbon	6	0	0	36
1944	Bob Thurbon	5	0	0	30
1945	Bill Dudley	3	2	0	20
1946	Bill Dudley	5	12	2	48
1947	Steve Lach	9	0	0	54
1948	Joe Glamp	3	26	4	56
1949	Joe Geri (Rookie)	5	12	1	45
1950	Joe Geri	3	22	8	64
1951	Joe Geri	4	22	7	67
1952	Elbie Nickel (TE)	9	0	0	54
1953	Nick Bolkovac	1	27	4	45
1954	Ray Mathews	8	0	0	48
1955	Ray Mathews	7	0	0	42
1956	Sid Watson	4	10	1	37

[●] Team record O Team record for TE ● AFC Leader ● NFL leader ● Tied for NFL lead

/ear	Player	TDs	PATs	FGs	TP
1957	Earl Girard	4	2	1	29
958	Tom Miner	0	31	14	73
959	Bobby Layne	2	32	11	77
960	Tom Tracy	9	0	3	63
961	Buddy Dial	12	0	0	72
	Lou Michaels	0	27	15	72
.962	Lou Michaels	0	32	26	110
.963	Lou Michaels	0	32	21	95
964	Mike Clark	0	28	13	67
965	Mike Clark	0	19	11	52
.966	Mike Clark	0	34	21	97
.967 .968	Mike Clark	0 12	35 0	12 0	71 72
.969	Roy Jefferson Gene Mingo	0	26	12	62
970	John "Frenchy" Fuqua	9	0	0	54
971	Roy Gerela	0	27	17	78
972	Roy Gerela	0	35	28	119
973	Roy Gerela	0	36	29	123
974	Roy Gerela	0	33	20	93•
975	Roy Gerela	0	44	17	95
976	Franco Harris	14	0	0	84
977	Franco Harris	11	0	0	66
978	Roy Gerela	0	44	12	80
979	Matt Bahr (Rookie)	0	50 •	18	104
980	Matt Bahr	0	39	19	96
981	Dave Trout (Rookie)	0	38	12	74
982	Gary Anderson (Rookie)	0	22	10	52
.983	Gary Anderson	0	38	27	119
.984	Gary Anderson	0	45	24	117
985	Gary Anderson	0	40	33 •	139●
.986	Gary Anderson	0	32	21	95
.987	Gary Anderson	0	21	22	87
.988 .989	Gary Anderson	0	34 28	28 21	118 91
	Gary Anderson				
.990 .991	Gary Anderson	0	32 31	20 23	92 100
992	Gary Anderson Gary Anderson	0	29	28	113
.993	Gary Anderson	0	32	28	116
994	Gary Anderson	0	32	24	104
995	Norm Johnson	0	39	34 •	141
996	Norm Johnson	0	37	23	106
997	Norm Johnson	0	40	22	106
998	Norm Johnson	0	21	26	99
999	Kris Brown (Rookie)	0	30	25	105
000	Kris Brown	0	32	25	107
001	Kris Brown	0	34	30	124
002	Hines Ward	12	0	0	78
003	Jeff Reed	0	31	23	100
004	Jeff Reed	0	40	28	124
005	Jeff Reed	0	45	24	117
006	Jeff Reed	0	41	20	101
007	Jeff Reed	0	44	23	113
800	Jeff Reed	0	36	27	117
009	Jeff Reed	0	41	27	122
010	Rashard Mendenhall	13	0	0	78
011	Shaun Suisham	0	36	23	105
012	Shaun Suisham	0	34	28	118
013	Shaun Suisham	0	39	30	129
014	Shaun Suisham Chris Boswell	0	45 26	29 29	132 113

[•] AFC Leader • Team record • NFL leader

rear .	RCEPTIONS	No.	Yards	10	TI
ear .946	Player	No. 10 •	Yards 242	LG 80t	IL
947	Bill Dudley	4	163		
947	Tony Compagno Walt Slater	4	38	64t 38	
948		7	79	82t	
	Tony Compagno				
949	Howard Hartley	6 5	63	41	
950	Howard Hartley		84	38	
951	Howard Hartley	10	69	23	
952	Jack Butler	7	168	41	
953	Jack Butler	9	147	28	
954	Paul Cameron (Rookie)	7	118	32	
955	Richie McCabe (Rookie)	3	29	25	
956	Jack Butler	6	113	34	
957	Jack Butler	10	85	20	
958	Jack Butler	9	81	19	
959	Dean Derby	7	127	24	
960	Dick Moegle	6	49	31	
961	John Sample	8	141	42	
962	Clendon Thomas	7	48	15	
963	Clendon Thomas	8	122	32	
964	Brady Keys	2	11	11	
-0-7	Dick Haley	2	11	8	
	Willie Daniel	2	4	4	
ncr					
965 966	Jim Bradshaw	5	117	82t	
ססכ	Jim Bradshaw	4	82	28	
	Mary Woodson	4	91	56t	
	Brady Keys	4	0	0	
967	Marv Woodson	7	49	24	
968	Paul Martha	3	43	23	
	Ray May	3	31	25t	
	Mary Woodson	3	23	12	
	Clendon Thomas	3	0	0	
969	Bob Hohn	5	64	24	
	Paul Martha	5	37	15	
970	Lee Calland	7	38	21	
971	John Rowser	4	94	70t	
972	Jack Ham	7	83		
		8•	134	32t	
.973	Mike Wagner			38	
974	Glen Edwards	5	153	59	
	J.T. Thomas	5	22	14	
	Jack Ham	5	13	10	
975	Mel Blount	11	121	47	
976	Glen Edwards	6	95	55	
	Mel Blount	6	75	28	
977	Mel Blount	6	65	37	
978	Tony Dungy	6	95	65	
979	Jack Lambert	6	29	23	
980	Donnie Shell	7	135	67	
981	Mel Blount	6	106	50t	
201	Jack Lambert	6	76	31	
002					
982	Dwayne Woodruff	5•	53	30	
000	Donnie Shell	5•	27	18	
983	Rick Woods	5	53	31	
	Donnie Shell	5	18	18	
984	Donnie Shell	7	71	52t	
985	Dwayne Woodruff	5	80	33	
986	Lupe Sanchez	3	71	67t	
	Eric Williams	3	44	25	
	Donnie Shell	3	29	17	
	Rick Woods	3	26	23	
	Harvey Clayton	3	18	14	
	Bryan Hinkle	3	7	6	
987	Dwayne Woodruff	5	91	33t	
		4	109		
988	Dwayne Woodruff			78t	
	Rod Woodson	4	98	29	
989	Dwayne Woodruff	4	57	35	
990	Rod Woodson	5	67	34	
991	Thomas Everett	4	53	27	
	Darren Perry (Rookie)	6	69	34	
992	Darren Perry (Rookie)	ט	69	34	
992	Rod Woodson	8	138	63t	

[●] Tied for NFL lead ● Tied for AFC lead ● Team record ● NFL leader

Year	Player	No.	Yards	LG	TDs
1995	Willie Williams	7•	122	63t	1
1996	Rod Woodson	6	121	43t	1
1997	Donnell Woolford	4	91	34	0
	Darren Perry	4	77	42	0
1998	Dewayne Washington	5	178	78t	2
1999	Scott Shields (Rookie)	4	75	25	0
	Dewayne Washington	4	1	1	0
2000	Dewayne Washington	5	59	31	0
	Chad Scott	5	49	33	0
2001	Chad Scott	5	204	62	2
2002	Joey Porter	4	153	84	0
	Brent Alexander	4	37	25	0
2003	Brent Alexander	4	63	34	0
2004	Troy Polamalu	5	58	26t	1
2005	Chris Hope	3	60	55	0
2006	Troy Polamalu	3	51	49	0
	Bryant McFadden	3	39	39	0
2007	lke Taylor	3	56	51t	1
2008	Troy Polamalu	7	59	23	0
2009	Troy Polamalu	3	17	16	0
	Ryan Clark	3	0	0	0
2010	Troy Polamalu	7	101	45t	1
2011	Troy Polamalu	2	33	33	0
	Ike Taylor	2	29	29	0
	William Gay	2	12	12	0
2012	Lawrence Timmons	3	80	53t	1
2013	Ryan Clark	2	50	37	0
	Cortez Allen	2	43	40t	1
	Troy Polamalu	2	36	19t	1
	Lawrence Timmons	2	26	23	0
2014	William Gay	3	113	52t	3 • (
	Brice McCain	3	56	31	1
2015	Mike Mitchell	3	16	9	0

QUA	RTERBACK SACKS				
Year	Player	No.	Year	Player	No.
1972	Joe Greene	11.0	1995	Kevin Greene	9.0
1973	L.C. Greenwood	8.5	1996	Chad Brown	13.0
1974	Ernie Holmes	11.5	1997	Carnell Lake	6.0
1975	Ernie Holmes	8.5	1998	Jason Gildon	11.0
1976	Joe Greene	6.0	1999	Jason Gildon	8.5
1977	Steve Furness	8.5	2000	Jason Gildon	13.5
1978	L.C. Greenwood	9.0	2001	Jason Gildon	12.0
1979	L.C. Greenwood	7.0	2002	Jason Gildon	9.0
	Steve Furness	7.0		Joey Porter	9.0
1980	L.C. Greenwood	5.0	2003	Kimo von Oelhoffen	8.0
1981	Gary Dunn	8.0	2004	Aaron Smith	8.0
1982	Tom Beasley	6.0	2005	Joey Porter	10.5
	Gary Dunn	6.0	2006	Joey Porter	7.0
1983	Keith Willis	14.0	2007	James Harrison	8.5
1984	Mike Merriweather	15.0	2008	James Harrison	16.0
1985	Keith Willis	5.5	2009	LaMarr Woodley	13.5
1986	Keith Willis	12.0	2010	James Harrison	10.5
1987	Mike Merriweather	5.5	2011	James Harrison	9.0
1988	Tim Johnson	4.0		LaMarr Woodley	9.0
1989	Greg Lloyd	7.0	2012	James Harrison	6.0
1990	Gerald Williams	6.0		Lawrence Timmons	6.0
1991	Jerrol Williams	9.0	2013	Jason Worilds	8.0
1992	Greg Lloyd	6.5	2014	Cameron Heyward	7.5
1993	Kevin Greene	12.5		Jason Worilds	7.5
1994	Kevin Greene	14.0	2015	Cameron Heyward	7.0

[●] AFC Leader ● Team record ● NFL leader

	970 NFL Merger	•				
Date	Opponent	Score	Player	Yards	TDs	
11-16-52	at Cleveland	[L 29-28]	Jim Finks	306	4	
09-26-54	at Green Bay	[W 21-20]	Jim Finks	327	N/A	
11-05-55	at Chicago Cards	[L 27-13]	Jim Finks	337 409	N/A	
L2-13-58 L2-18-66	Chicago Cards at Atlanta	[W 38-21] [W 57-33]	Bobby Layne Bill Nelsen	334	N/A N/A	
	70 NFL Merger	[w ɔr-ɔɔ]	bili Neisen	334	N/A	
ince 13 Date	Opponent	Score	Player	AttCompYards	TDs	In
9-22-74	at Denver (ot)	[T 35-35]	Joe Gilliam	50-31-348	1	
11-21-79***	` '	[W 35-31]	Terry Bradshaw	30-17-318	4	
1-04-79	Washington	[W 38-7]	Terry Bradshaw	27-15-311	4	
1-25-79	Cleveland	[W 33-30]	Terry Bradshaw	44-30-364	1	
12-02-79	Cincinnati	[W 37-17]	Terry Bradshaw	29-17-339	2	
1-20-80***	vs. L.A. Rams	[W 31-19]	Terry Bradshaw	21-14-309	2	
10-26-80	at Cleveland	[L 27-26]	Cliff Stoudt	37-18-310	0	
9-06-81	Kansas City	[L 37-33]	Terry Bradshaw	36-21-319	2	
01-09-83*	San Diego	[L 31-28]	Terry Bradshaw	39-28-335	2	
1-06-85*	at Miami	[L 45-28]	Mark Malone	36-20-312	3	
9-30-85	Cincinnati	[L 37-24]	Mark Malone	44-26-374	3	
2-21-86	Kansas City	[L 24-19]	Mark Malone	43-22-351	0	
9-25-88	at Buffalo	[L 36-28]	Bubby Brister	36-22-330	2	
2-04-88	at Houston	[W 37-34]	Bubby Brister	36-17-311	3	
0-14-90	at Denver	[W 34-17]	Bubby Brister	28-21-353	4	
1-10-91	at Cincinnati (ot)	[W 33-27]	Neil O'Donnell	39-24-309	3	
0-24-93	at Cleveland	[L 28-23]	Neil O'Donnell	39-25-355	0	
1-20-94	Miami (ot)	[W 16-13]	Mike Tomczak	42-26-343	0	
1-15-95**	San Diego	[L 17-13]	Neil O'Donnell	54-32-349	1	
0-19-95	Cincinnati	[L 27-9]	Neil O'Donnell	52-30-359	0	
1-05-95	at Chicago (ot)	[W 37-34]	Neil O'Donnell	52-34-341	2	
1-19-95	at Cincinnati	[W 49-31]	Neil O'Donnell	31-24-377	3	
2-24-95	at Green Bay	[L 24-19]	Neil O'Donnell	55-33-318	1	
.0-07-96	at Kansas City	[W 17-7]	Mike Tomczak	32-20-338	0	
0-26-97	Jacksonville	[W 23-17]	Kordell Stewart	42-25-317	2	
2-07-97	Denver	[W 35-24]	Kordell Stewart	29-18-303	3	
2-16-01	at Baltimore	[W 26-21]	Kordell Stewart	31-20-333	2	
1-10-02	Atlanta (ot)	[T 34-34]	Tommy Maddox	41-28-473	4	
1-05-03*	Cleveland	[W 36-33]	Tommy Maddox	38-30-367	3	
9-14-03	at Kansas City	[L 41-20]	Tommy Maddox	47-28-336	1	
9-28-03	Tennessee	[L 30-13]	Tommy Maddox	47-31-332	0	
1-17-03	at San Francisco	[L 30-14]	Tommy Maddox	44-25-327	1	
1-30-03	Cincinnati	[L 24-20]	Tommy Maddox	42-28-313	1	
2-18-04	at N.Y. Giants	[W 33-30]	Ben Roethlisberger	28-18-316	1	
2-04-05	Cincinnati	[L 38-31]	Ben Roethlisberger	41-29-386	3	
0-29-06	at Oakland	[L 20-13]	Ben Roethlisberger	37-25-301	1	
1-05-06	Denver	[L 31-20]	Ben Roethlisberger	54-38-433	1	
1-05-08*	Jacksonville	[L 31-29]	Ben Roethlisberger	42-29-337	2	
.0-05-08	at Jacksonville	[W 26-21]	Ben Roethlisberger	41-26-309	3	
1-16-08	San Diego	[W 11-10]	Ben Roethlisberger	41-31-308	0	
2-21-08	Tennessee	[L 31-14]	Ben Roethlisberger	39-25-329	2	
9-10-09	Tennessee	[W 13-10]	Ben Roethlisberger	43-33-363	1	
0-04-09	San Diego	[W 38-28]	Ben Roethlisberger	33-26-333	2	
0-19-09	Cleveland	[W 27-14]	Ben Roethlisberger	35-23-417	2	
1-22-09	at Kansas City	[L 27-24]	Ben Roethlisberger	42-32-398	3	
2-20-09	Green Bay	[W 37-36]	Ben Roethlisberger	46-29-503	3	
0-24-10	at Miami	[W 23-22]	Ben Roethlisberger	27-19-302	2	
1-14-10	New England	[L 39-26]	Ben Roethlisberger	49-30-387	3	
2-23-10	Carolina	[W 27-3]	Ben Roethlisberger	32-22-320	1	
9-25-11	at Indianapolis	[W 23-20]	Ben Roethlisberger	37-25-364	1	
0-23-11	at Arizona	[W 32-20]	Ben Roethlisberger	39-26-361	3	

^{*}AFC Playoff game ***AFC Championship game ***Super Bowl

300-Y	ARD PASSING GAI	MES BY STEELERS	(Continued)			
Date	Opponent	Score	Player	AttCompYards	TDs	Int.
11-06-11	Baltimore	[L 23-20]	Ben Roethlisberger	37-20-330	1	1
12-19-11	at San Francisco	[L 20-3]	Ben Roethlisberger	44-25-330	0	3
09-23-12	at Oakland	[L 34-31]	Ben Roethlisberger	49-36-384	4	0
10-11-12	at Tennessee	[L 26-23]	Ben Roethlisberger	40-24-363	1	1
12-16-12	at Dallas (ot)	[L 27-24]	Ben Roethlisberger	40-24-339	2	1
09-22-13	Chicago	[L 40-23]	Ben Roethlisberger	41-26-406	2	2
09-29-13	at Minnesota	[L 34-27]	Ben Roethlisberger	51-36-383	1	1
11-03-13	at New England	[L 55-31]	Ben Roethlisberger	48-28-400	4	2
11-17-13	Detroit	[W 37-27]	Ben Roethlisberger	45-29-367	4	0
12-08-13	Miami	[L 34-28]	Ben Roethlisberger	39-23-349	3	0
09-07-14	Cleveland	[W 30-27]	Ben Roethlisberger	34-23-365	1	1
09-28-14	Tampa Bay	[L 27-24]	Ben Roethlisberger	40-29-314	3	0
10-26-14	Indianapolis	[W 51-34]	Ben Roethlisberger	49-40 -522	6 •	0
11-02-14	Baltimore	[W 43-23]	Ben Roethlisberger	37-25-340	6 •	0
11-09-14	at N.Y. Jets	[L 20-13]	Ben Roethlisberger	43-30-343	1	2
11-30-14	New Orleans	[L 35-32]	Ben Roethlisberger	58 - 32 - 435	2	2
12-07-14	at Cincinnati	[W 42-21]	Ben Roethlisberger	39-25-350	3	0
12-14-14	at Atlanta	[W 27-20]	Ben Roethlisberger	35-27-360	0	0
12-28-14	Cincinnati	[W 27-17]	Ben Roethlisberger	38-24-317	2	1
9-10-15	at New England	[L 28-21]	Ben Roethlisberger	38-26-351	1	1
9-20-15	San Francisco	[W 43-18]	Ben Roethlisberger	27-21-369	3	0
11-8-15	Oakland	[W 38-35]	Ben Roethlisberger	44-24-334	2	1
11-15-15	Cleveland	[W 30-9]	Ben Roethlisberger	33-22-379	3	1
11-29-15	at Seattle	[L 39-30]	Ben Roethlisberger	55-36-456	1	2
12-6-15	Indianapolis	[W 45-10]	Ben Roethlisberger	39-24-364	4	0
12-20-15	Denver	[W 34-27]	Ben Roethlisberger	55-40-380	3	2
1-3-16	at Cleveland	[W 28-12]	Ben Roethlisberger	36-24-349	3	2
1-17-16*	at Denver	[L 23-16]	Ben Roethlisberger	37-24-339	0	0
linco 19	270 NEL Morger		•			

Since 1970 NFL Merger

Total Games with 300-Yards Passing: 80 Wins: 41 Losses: 37 Ties: 2 Total Home Games with 300-Yards Passing: 42 Wins: 24 Losses: 17 Ties: 1 Total Away Games with 300-Yards Passing: 35 Wins: 15 Losses: 19 Ties: 1 Total Neutral Games with 300-Yards Passing: 3 Wins: 2 Losses: 1

[●] Game at Wembley Stadium (London) ● Team record *AFC Playoff game

	0	C	DI	144 C V1-	TD -	
)ate	Opponent	Score	Player	AttCompYards	TDs	Ir
9-28-69	at Philadelphia	[L 41-27]	Norm Snead	30-22-335	5	
	170 NFL Merger	Score	DI	444 C VI-	TD.	
Date .2-21-71	Opponent N.Y. Giants	Score [W 17-13]	Player Fran Tarkenton	AttCompYards 41-27-302	TDs 1	Ir
1-02-75	at Cincinnati	[W 17-13] [W 30-24]	Ken Anderson	42-19-331	3	
19-12-76	at Cincinnati at Oakland	[L 31-28]	Ken Anderson Ken Stabler	38-21-342	3	
2-10-77	at Cincinnati	[L 17-10]	Ken Anderson	33-15-303	1	
1-05-78	New Orleans	[W 20-14]	Archie Manning	32-22-344	1	
.0-07-79	at Cleveland	[W 51-35]	Brian Sipe	41-22-365	5	
1-25-79	Cleveland	[W 33-30]	Brian Sipe	38-23-333	3	
0-26-80	at Cleveland	[L 27-26]	Brian Sipe	46-28-349	4	
1-09-80	at Tampa Bay	[W 24-21]	Doug Williams	45-21-302	3	
2-22-80	at San Diego	[L 26-17]	Dan Fouts	37-21-308	0	
19-27-81	New England	[W 27-21]	Matt Cavanaugh	42-22-325	1	
0-18-81	at Cincinnati	[L34-7]	Ken Anderson	28-16-346	2	
1-15-81	at Atlanta	[W 34-20]	Steve Bartkowski	50-33-416	2	
2-20-81	at Houston	[L 21-20]	Gifford Nielsen	37-24-377	3	
9-13-82	at Dallas	[W 36-28]	Danny White	36-25-347	4	
9-19-82	Cincinnati	[W 26-20]	Ken Anderson	38-27-323	0	
1-02-83	Cleveland	[W 37-21]	Paul McDonald	47-22-313	3	
1-09-83*	San Diego	[L 31-28]	Dan Fouts	42-27-333	3	
9-18-83	at Houston	[W 40-28]	Archie Manning	35-16-300	1	
0-16-83	Cleveland	[W 44-17]	Brian Sipe	49-27-310	0	
2-02-84	at Houston	[L 23-20]	Warren Moon	45-27-303	1	
1-06-85	at Miami	[L 45-28]	Dan Marino	32-21-421	4	
2-08-85	at San Diego	[L 54-44]	Dan Fouts	33-21-372	3	
1-23-86	at Cleveland (ot)	[L 37-31]	Bernie Kosar	46-28-414	2	
9-13-87	San Francisco	[W 30-17]	Joe Montana	49-34-316	2	
0-25-87	Cincinnati	[W 23-20]	Boomer Esiason	32-20-303	2	
.1-01-87**	at Miami	[L 35-24]	Dan Marino	31-25-332	4	
1-22-87	at Cincinnati	[W 30-16]	Boomer Esiason	53-30-409	0	
2-13-87	at San Diego	[W 20-16]	Dan Fouts	52-29-334	1	
9-11-88	at Washington	[L 30-29]	Doug Williams	52-30-430	2	
1-06-88	at Cincinnati	[L 42-7]	Boomer Esiason	23-16-318	3	
9-17-89	at Cincinnati	[L 41-10]	Boomer Esiason	27-16-328	2	
.0-29-89	Kansas City	[W 23-17]	Steve DeBerg	36-24-338	1	
2-31-89*	at Houston (ot)	[W 26-23]	Warren Moon	48-29-315	2	
9-08-91	at Buffalo	[L 52-34]	Jim Kelly	43-31-363	6	
1-10-91	at Cincinnati (ot)	[W 33-27]	Boomer Esiason	43-32-361	1	
1-17-91	Washington	[L 41-14]	Mark Rypien	28-21-325	2	
1-24-91	Houston	[W 26-14]	Warren Moon	48-24-324	2	
2-22-91	Cleveland	[W 17-10]	Bernie Kosar	49-28-335	1	
9-06-92	at Houston	[W 29-24]	Warren Moon	45-29-330	2	
1-15-92	Detroit	[W 17-14]	Erik Kramer	37-20-304	1	
2-13-93	at Miami	[W 21-20]	Steve DeBerg	44-27-344	1	
1-20-94	Miami	[L 16-14]	Dan Marino	45-31-312	1	
2-16-95	New England	[L 41-27]	Drew Bledsoe	60-39-336	3	
2-24-95	at Green Bay	[W 24-19]	Brett Favre	32-23-301	2	
9-22-97	at Jacksonville	[L 30-21]	Mark Brunell	42-24-306	1	
2-02-99	at Jacksonville	[L 20-6]	Mark Brunell	37-25-308	1	
2-10-00	at N.Y. Giants	[L 30-10]	Kerry Collins	35-24-333	2	
1-25-01	at Tennessee	[W 34-24]	Steve McNair	37-23-334	2	
2-30-01	at Cincinnati	[L 26-23]	John Kitna	68-35-411	2	
9-15-02	Oakland	[L 30-17]	Rich Gannon	64-43-403	1	
0-21-02	Indianapolis	[W 28-10]	Peyton Manning	48-32-304	1	
0-26-03	St. Louis	[L 33-21]	Marc Bulger	37-22-375	1	
1-09-03	Arizona	[W 28-15]	Jeff Blake	43-23-307	2	
9-12-04	Oakland	[W 24-21]	Rich Gannon	37-20-305	2	

^{*}AFC Playoff game **AFC Championship game

300-Y	ARD PASSING GAMES	BY STEELERS OPPO	NENTS (Continued)			
Date	Opponent	Score	Player	AttCompYards	TDs	Int.
11-12-06	New Orleans	[W 38-31]	Drew Brees	47-31-398	1	0
12-09-07	at New England	[L 34-13]	Tom Brady	46-32-399	4	0
01-11-09*	San Diego	[W 35-24]	Philip Rivers	35-21-377	3	1
02-01-09***	vs. Arizona	[W 27-23]	Kurt Warner	43-31-377	3	1
10-25-09	Minnesota	[W 27-17]	Brett Favre	50-33-334	0	1
12-06-09	Oakland	[L 27-24]	Bruce Gradkowski	33-20-308	3	0
12-20-09	Green Bay	[W 37-36]	Aaron Rodgers	48-26-383	3	0
10-31-10	at New Orleans	[L 20-10]	Drew Brees	44-34-305	2	1
11-14-10	New England	[L 39-26]	Tom Brady	43-30-350	3	0
02-06-11***	vs. Green Bay	[L 31-25]	Aaron Rodgers	39-24-304	3	0
11-06-11	Baltimore	[L 23-20]	Joe Flacco	47-28-300	1	0
01-09-12*	at Denver (ot)	[L 29-23]	Tim Tebow	21-10-316	2	0
12-16-12	at Dallas (ot)	[L 27-24]	Tony Romo	42-30-341	2	0
11-03-13	at New England	[L 55-31]	Tom Brady	33-23-432	4	0
11-17-13	Detroit	[L 37-27]	Matthew Stafford	46-19-362	2	1
09-28-14	Tampa Bay	[L 27-24]	Mike Glennon	42-21-302	2	1
10-26-14	Indianapolis	[W 51-34]	Andrew Luck	45-26-400	3	2
11-02-14	Baltimore	[W 43-23]	Joe Flacco	45-30-303	2	1
12-07-14	at Cincinnati	[W 42-21]	Andy Dalton	29-21-302	2	0
12-14-14	at Atlanta	[W 27-20]	Matt Ryan	37-26-310	2	1
12-21-14	Kansas City	[W 20-12]	Alex Smith	45-31-311	0	0
9-20-15	San Francisco	[W 43-18]	Colin Kaepernick	46-33-335	2	0
10-12-15	at San Diego	[W 24-20]	Philip Rivers	48-35-365	2	1
10-18-15	Arizona	[W 25-13]	Carson Palmer	45-29-421	1	2
11-8-15	Oakland	[W 38-35]	Derek Carr	44-24-301	4	1
11-15-15	Cleveland	[W 30-9]	Johnny Manziel	45-33-372	1	1
11-29-15	at Seattle	[L 39-30]	Russell Wilson	30-21-345	5	0
Since 19	70 NEI Morger					

Since 1970 NFL Merger

Total Games with 300-Yards Passing: 83 Wins: 46 Losses: 37 Total Home Games with 300-Yards Passing: 39 Wins: 26 Losses: 13 Total Away Games with 300-Yards Passing: 42 Wins: 17 Losses: 25 Total Neutral Games with 300-Yards Passing: 2 Wins: 1 Losses: 1

100-YARD RUSHING GAMES BY STEELERS

Date	Opponent	Score	Player	Att./Yards	TDs
11-20-38	at Philadelphia	[L 14-7]	Whizzer White	11-133	1
09-13-42	vs. Philadelphia	[L 24-14]	Bill Dudley	13-107	1
11-01-42	at N.Y. Giants	[W 17-9]	Bill Dudley	24-135	1
11-22-42	vs. Chicago Cardinals	[W 19-3]	Dick Riffle	14-104	1
10-13-46	vs. Boston	[W 16-7]	Bill Dudley	16-112	0
10-20-46	at Green Bay	[L 17-7]	Bill Dudley	17-133	1
09-26-48	at Washington	[L 17-14]	Johnny Clement	19-127	1
12-05-48	vs. N.Y. Giants	[W 38-28]	George Papach	17-148	0
10-23-49	vs. N.Y. Bulldogs	[W 24-13]	Jerry Nuzum	16-117	2
		[W 24-13]	George Papach	15-113	0
11-20-49	at Green Bay	[W 30-7]	Jerry Nuzum	20-168	1
10-07-50	vs. Cleveland	[L 30-17]	Joe Geri	23-145	0
11-05-50	at Philadelphia	[W 9-7]	Joe Geri	25-113	0
11-23-50	at Chicago Cardinals	[W 28-17]	Joe Geri	24-105	2
10-24-53	vs. Green Bay	[W 31-14]	Fran Rogel	19-168	0
11-28-54	vs. Chicago Cardinals	[W 20-17]	Fran Rogel	22-102	0
11-18-56	vs. Chicago Cardinals	[W 14-7]	Lou Baldacci	16-110	0
		[W 14-7]	Fran Rogel	18-112	1
11-30-58	vs. Chicago Bears	[W 24-10]	Tom Tracy	17-156	2
12-13-58	vs. Chicago Cardinals	[W 38-21]	Tank Younger	13-106	0
11-29-59	vs. Philadelphia	[W 31-0]	Tom Tracy	23-122	0
12-06-59	at Chicago Bears	[L 27-21]	Tom Tracy	14-109	1
11-27-60	vs. Washington	[W 22-10]	John Henry Johnson	18-109	0
12-11-60	vs. Philadelphia	[W 27-21]	John Henry Johnson	19-182	1
10-29-61	vs. San Francisco	[W 20-10]	John Henry Johnson	15-103	1
11-05-61	at Cleveland	[W 17-13]	John Henry Johnson	22-105	0

ate	Opponent	Score	Player	Att./Yards	TI
9-30-62	vs. N.Y. Giants	[L 31-27]	John Henry Johnson	20-113	
0-06-62	vs. Philadelphia	[W 13-7]	John Henry Johnson	22-128	
0-14-62	at N.Y. Giants	[W 20-17]	John Henry Johnson	22-123	
1-11-62	at St. Louis	[W 26-17]	John Henry Johnson	25-138	
9-22-63	vs. N.Y. Giants	[W 31-0]	John Henry Johnson	24-123	
1-10-63	vs. Cleveland	[W 9-7]	John Henry Johnson	27-131	
1-17-63	at Washington	[W 34-28]	John Henry Johnson	34-105	
2-08-63	at Dallas	[W 24-19]	Theron Sapp	20-119	
2-15-63	at N.Y. Giants	[L 33-17]	John Henry Johnson	14-104	
0-10-64	at Cleveland	[W 23-7]	John Henry Johnson	30-200	
0-25-64	vs. Philadelphia	[L 34-10]	Clarence Peaks	11-101	
1-01-64	vs. Cleveland	[L 30-17]	John Henry Johnson	16-100	
1-22-64	at N.Y. Giants	[W 44-17]	John Henry Johnson	23-106	
0-09-65	at Cleveland	[L 24-19]	Dick Hoak	15-107	
9-17-67	vs. Chicago	[W 41-13]	Willie Asbury	12-107	
.0-29-67	at New Orleans	[W 14-10]	Don Shy	10-108	
0-13-68	at Washington	[L 16-13]	Dick Hoak	12-115	
.0-20-68	vs. New Orleans	[L 16-13]	Dick Hoak	16-166	
1-17-68	vs. Cleveland	[L 45-24]	Earl Gros	13-109	
2-08-68	at Dallas	[L 28-7]	Dick Hoak	17-114	
	170 NFL Merger	[L 20-7]	DICK HOAK	17-114	
ate	_	•	Diaman	444 0/1-	т
	Opponent	Score	Player	Att./Yards	
1-22-70	at Cincinnati	[L 34-7]	John Fuqua	17-119	
2-20-70	at Philadelphia	[L 30-20]	John Fuqua	20-218	
9-19-71	at Chicago	[L 17-15]	John Fuqua	17-114	
0-24-71	vs. Houston	[W 23-16]	John Fuqua	16-113	
1-07-71	vs. Cleveland	[W 26-9]	John Fuqua	30-131	
0-15-72	vs. Houston	[W 24-7]	Franco Harris	19-115	
0-22-72	vs. New England	[W 33-3]	John Fuqua	17-111	
0-29-72	at Buffalo	[W 38-21]	Franco Harris	15-138	
1-05-72	vs. Cincinnati	[W 40-17]	Franco Harris	15-101	
1-12-72	vs. Kansas City	[W 16-7]	Franco Harris	17-134	
1-19-72	at Cleveland	[L 26-24]	Franco Harris	12-136	
1-26-72	vs. Minnesota	[W 23-10]	Franco Harris	17-128	
2-03-72	vs. Cleveland	[W 30-0]	Franco Harris	20-102	
9-16-73	vs. Detroit	[W 24-10]	John Fuqua	26-100	
0-21-73	vs. N.Y. Jets	[W 26-14]	Franco Harris	25-102	
2-03-73	at Miami	[L 30-26]	Franco Harris	15-105	
0-06-74	at Houston	[W 13-7]	Preston Pearson	15-117	
0-28-74	vs. Atlanta	[W 24-17]	Franco Harris	28-141	
1-17-74	at Cleveland	[W 26-16]	Franco Harris	23-156	
1-25-74	at New Orleans	[W 28-7]	Franco Harris	19-114	
2-08-74	at New England	[W 21-17]	Franco Harris	29-136	
2-29-74*	at Oakland	[W 24-13]	Franco Harris	29-111	
1-12-75**	* at Minnesota	[W 16-6]	Franco Harris	34-158	
0-26-75	at Green Bay	[W 16-13]	Rocky Bleier	35-163	
1-02-75	at Cincinnati	[W 30-24]	Franco Harris	27-157	
1-16-75	vs. Kansas City	[W 28-3]	Franco Harris	17-119	
1-24-75	at Houston	[W 32-9]	Franco Harris	21-149	
2-07-75	vs. Cleveland	[W 31-17]	Franco Harris	25-103	
2-13-75	vs. Cincinnati	[W 35-14]	Franco Harris	20-118	
2-20-75	at L.A. Rams	[L 10-3]	Franco Harris	21-126	
2-27-75*	vs. Baltimore	[W 28-10]	Franco Harris	27-153	
9-19-76	vs. Cleveland	[W 31-14]	Franco Harris	25-118	
0-17-76	vs. Cincinnati	[W 23-6]	Franco Harris	41-143	
0-24-76	at N.Y. Giants	[W 27-0]	Franco Harris	27-106	
0-24-76	vs. San Diego		Reggie Harrison	13-108	
1-07-76		[W 23-0]		13-108 23-117	
- 0 0	at Kansas City	[W 45-0]	Franco Harris	20 221	
1-07-76 1-14-76	at Kansas City vs. Miami	[W 45-0]	Rocky Bleier	15-102	
		[W 14-3]	Franco Harris	22-110	

Date	Opponent	Score	Player	Att./Yards	TI
12-05-76	vs. Tampa Bay	[W 42-0]	Rocky Bleier	29-118	
12-11-76	at Houston	[W 21-0]	Franco Harris	23-104	
2-11-76	at Houston	[W 21-0]	Rocky Bleier	22-107	
2-19-76*	at Baltimore	[W 40-14]	Franco Harris	18-132	
9-19-77	vs. San Francisco	[W 27-0]	Franco Harris	27-100	
1-20-77	vs. Dallas	[W 28-13]	Franco Harris	29-179	
12-04-77	vs. Seattle	[W 30-20]	Franco Harris	23-103	
10-08-78	vs. Atlanta	[W 31-7]	Franco Harris	20-104	
12-03-78	at Houston	[W 13-3]	Franco Harris	27-102	
12-30-78*	vs. Denver	[W 33-10]	Franco Harris	24-105	
09-23-79	vs. Baltimore	[W 17-13]	Sidney Thornton	13-129	
10-07-79	at Cleveland	[W 51-35]	Franco Harris	19-153	
10-22-79	vs. Denver	[W 42-7]	Franco Harris	17-121	
10-28-79	vs. Dallas	[W 14-3]	Franco Harris	18-102	
11-25-79	vs. Cleveland	[W 33-30]	Franco Harris	32-151	
12-16-79	vs. Buffalo	[W 28-0]	Franco Harris	21-100	
10-05-80	at Minnesota	[W 23-17]	Franco Harris	22-102	
1-30-80	vs. Miami	[W 23-17]	Franco Harris	28-116	
09-20-81	vs. Miami vs. N.Y. Jets	[W 38-10]	Russell Davis	13-100	
11-01-81	vs. N.T. Jets vs. San Francisco	[W 36-10]	Franco Harris	17-104	
11-01-81	vs. L.A. Rams		Franco Harris	18-114	
09-13-82	at Dallas	[W 24-0] [W 36-28]	Franco Harris Franco Harris	24-103	
12-26-82			Franco Harris	23-101	
01-02-83	vs. New England	[W 37-14]			
	vs. Cleveland	[W 37-21]	Franco Harris	23-120	
09-11-83	at Green Bay	[W 25-21]	Franco Harris	22-118	
09-18-83	at Houston	[W 40-28]	Franco Harris	26-115	
09-25-83	vs. New England	[L 28-23]	Franco Harris	25-106	
10-23-83	at Seattle	[W 27-21]	Franco Harris	31-132	
12-10-83	at N.Y. Jets	[W 34-7]	Franco Harris	26-103	
10-14-84	at San Francisco	[W 20-17]	Frank Pollard	24-105	
10-28-84	vs. Atlanta	[W 35-10]	Frank Pollard	14-111	
11-25-84	vs. San Diego	[W 52-24]	Walter Abercrombie	19-109	
12-16-84	at L.A. Raiders	[W 13-7]	Walter Abercrombie	28-111	
11-17-85	at Houston	[W 30-7]	Frank Pollard	23-123	
		[W 30-7]	Walter Abercrombie	23-107	
10-26-86	vs. Cincinnati	[W 30-9]	Earnest Jackson	21-132	
		[W 30-9]	Walter Abercrombie	22-109	
12-07-86	vs. Detroit	[W 27-17]	Earnest Jackson	28-147	
12-13-86	at N.Y. Jets	[W 45-24]	Earnest Jackson	23-101	
09-13-87	vs. San Francisco	[W 30-17]	Earnest Jackson	25-103	
10-04-87	at Atlanta	[W 28-12]	Earnest Jackson	29-104	
10-18-87	vs. Indianapolis	[W 21-7]	Earnest Jackson	24-134	
11-08-87	at Kansas City	[W 17-16]	Earnest Jackson	23-125	
12-06-87	vs. Seattle	[W 13-9]	Frank Pollard	22-106	
10-23-88	vs. Denver	[W 39-21]	Rodney Carter	11-105	
11-13-88	vs. Philadelphia	[L 27-26]	Merril Hoge	21-102	
12-18-88	vs. Miami	[W 40-24]	Warren Williams	16-117	
12-03-89	vs. Houston	[L 23-16]	Tim Worley	18-103	
12-17-89	vs. New England	[W 28-10]	Tim Worley	19-104	
12-31-89*	at Houston	[W 26-23]	Merril Hoge	17-100	
01-07-90*	at Denver	[L 24-23]	Merril Hoge	16-120	
12-09-90	vs. New England	[W 24-3]	Merril Hoge	19-117	
2-23-90	vs. Cleveland	[W 35-0]	Barry Foster	16-100	
9-08-91	at Buffalo	[L 52-34]	Barry Foster	9-121	
9-06-92	at Houston	[W 29-24]	Barry Foster	26-107	
9-13-92	vs. N.Y. Jets	[W 27-10]	Barry Foster	33-190	
9-27-92	at Green Bay	[L 17-3]	Barry Foster	12-117	
10-19-92	vs. Cincinnati	[W 20-0]	Barry Foster	24-108	
10-25-92	at Kansas City	[W 27-3]	Barry Foster	24-105	
1-01-92	vs. Houston	[W 21-20]	Barry Foster	31-118	
11-15-92	vs. Detroit	[W 17-14]	Barry Foster	25-106	
			Barry Foster		

Date	Opponent	Score	Player	Att./Yards	TD
11-29-92	at Cincinnati	[W 21-9]	Barry Foster	25-102	
12-06-92	vs. Seattle	[W 20-14]	Barry Foster	33-125	
12-20-92	vs. Minnesota	[L 6-3]	Barry Foster	24-118	
12-27-92	vs. Cleveland	[W 23-13]	Barry Foster	26-103	
01-09-93*	vs. Buffalo	[L 24-3]	Barry Foster	20-104	
09-19-93	vs. Cincinnati	[W 34-7]	Barry Foster	23-103	
10-10-93	vs. San Diego	[W 16-3]	Barry Foster	23-110	
10-17-93	vs. New Orleans	[W 37-14]	Leroy Thompson	16-101	
11-07-93	at Cincinnati	[W 24-16]	Barry Foster	25-120	
11-15-93	vs. Buffalo	[W 23-0]	Leroy Thompson	30-108	
09-18-94	vs. Indianapolis	[W 31-21]	Barry Foster	31-179	
10-03-94	vs. Houston	[W 30-14]	Barry Foster	21-115	
10-23-94	at N.Y. Giants	[W 10-6]	Bam Morris	29-146	
12-04-94	at Cincinnati	[W 38-15]	Bam Morris	24-108	
12-18-94	vs. Cleveland	[W 17-7]	Barry Foster	32-106	
01-07-95*	vs. Cleveland	[W 29-9]	Barry Foster	24-133	
11-13-95	vs. Cleveland	[W 20-3]	Erric Pegram	26-112	
11-19-95	at Cincinnati	[W 49-31]	Bam Morris	16-101	
12-03-95	vs. Houston	[W 21-7]	Bam Morris	18-102	
12-10-95	at Oakland	[W 29-10]	Erric Pegram	26-122	
01-06-96*	vs. Buffalo	[W 40-21]	Bam Morris	25-106	
09-08-96	vs. Baltimore	[W 31-17]	Jerome Bettis	21-116	
09-16-96	vs. Buffalo	[W 24-6]	Jerome Bettis	20-133	
09-29-96	vs. Houston	[W 30-16]	Jerome Bettis	29-115	
10-07-96	at Kansas City	[W 17-7]	Jerome Bettis	27-103	
10-13-96	vs. Cincinnati	[W 20-10]	Jerome Bettis	28-109	
10-13-96	at Atlanta	[W 20-10]	Jerome Bettis	26-126	
11-03-96	vs. St. Louis	[W 42-6]	Jerome Bettis	19-129	
11-03-96	at Cincinnati		Jerome Bettis	21-111	
	at Miami	[L 34-24]	Jerome Bettis	27-111	
11-25-96	at Marni at Baltimore	[W 24-17]		27-119	
12-01-96 12-15-96	vs. San Francisco	[L 31-17]	Jerome Bettis	20-103	
	at Carolina	[L 25-15]	Erric Pegram		
12-22-96		[L 18-14]	Kordell Stewart	7-102	
12-29-96*	vs. Indianapolis	[W 42-14]	Jerome Bettis	25-102	
09-07-97	vs. Washington	[W 14-13]	Jerome Bettis	27-134	
09-22-97	at Jacksonville	[L 30-21]	Jerome Bettis	21-114	
10-05-97	at Baltimore	[W 42-34]	Jerome Bettis	28-137	
10-12-97	vs. Indianapolis	[W 24-22]	Jerome Bettis	30-164	
10-19-97	at Cincinnati	[W 26-10]	Jerome Bettis	34-135	
11-03-97	at Kansas City	[L 13-10]	Jerome Bettis	17-103	
11-09-97	vs. Baltimore	[W 37-0]	Jerome Bettis	24-114	
11-16-97	vs. Cincinnati	[W 20-3]	Jerome Bettis	25-101	
11-30-97	at Arizona	[W 26-20]	Jerome Bettis	36-142	
12-07-97	vs. Denver	[W 35-24]	Jerome Bettis	24-125	
01-11-98**	vs. Denver	[L 24-21]	Jerome Bettis	23-105	
09-13-98	vs. Chicago	[W 17-12]	Jerome Bettis	21-131	
09-27-98	vs. Seattle	[W 13-10]	Jerome Bettis	28-138	
10-11-98	at Cincinnati	[L 25-20]	Kordell Stewart	7-103	
10-26-98	at Kansas City	[W 20-13]	Jerome Bettis	33-119	
11-09-98	vs. Green Bay	[W 27-20]	Jerome Bettis	34-100	
12-20-98	vs. Cincinnati	[L 25-24]	Jerome Bettis	21-104	
12-28-98	at Jacksonville	[L 21-3]	Jerome Bettis	26-139	
0-17-99	at Cincinnati	[W 17-3]	Jerome Bettis	26-111	
2-26-99	vs. Carolina	[W 30-20]	Jerome Bettis	33-137	
9-17-00	at Cleveland	[L 23-20]	Jerome Bettis	24-133	
10-08-00	at N.Y. Jets	[W 20-3]	Jerome Bettis	25-107	
10-15-00	vs. Cincinnati	[W 15-0]	Jerome Bettis	29-101	
10-22-00	vs. Cleveland	[W 22-0]	Jerome Bettis	33-105	
11-12-00	vs. Philadelphia	[L 26-23]	Jerome Bettis	30-134	
12-03-00	vs. Oakland	[W 21-20]	Jerome Bettis	24-128	
12-16-00	vs. Washington	[W 24-3]	Jerome Bettis	25-104	
09-30-01	at Buffalo	[W 20-3]	Jerome Bettis	22-114	

STEELERS 100/300-Yard Performances

Date	Opponent	Score	Player	Att./Yards	TI
10-07-01	vs. Cincinnati	[W 16-7]	Jerome Bettis	23-153	
0-14-01	at Kansas City	[W 20-17]	Jerome Bettis	19-112	
0-21-01	at Tampa Bay	[W 17-10]	Jerome Bettis	17-143	
1-11-01	at Cleveland	[W 15-12]	Jerome Bettis	29-163	
2-23-01	vs. Detroit	[W 47-14]	Chris Fuamatu-Ma'afala	26-126	
0-13-02	at Cincinnati	[W 34-7]	Jerome Bettis	21-109	
1-03-02	at Cleveland	[W 23-20]	Amos Zereoue	29-111	
1-10-02	vs. Atlanta	[T 34-34]	Amos Zereoue	37-123	
2-29-02	vs. Baltimore	[W 34-31]	Amos Zereoue	26-104	
2-07-03	vs. Oakland	[W 27-7]	Jerome Bettis	27-106	
2-21-03	vs. San Diego	[W 40-24]	Jerome Bettis	32-115	
9-26-04	at Miami	[W 13-3]	Duce Staley	22-101	
0-03-04	vs. Cincinnati	[W 28-17]	Duce Staley	25-123	
0-10-04	vs. Cleveland	[W 34-23]	Duce Staley	21-117	
0-31-04	vs. New England	[W 34-20]	Duce Staley	25-125	
1-07-04	vs. Philadelphia	[W 27-3]	Jerome Bettis	33-149	
1-14-04	at Cleveland	[W 24-10]	Jerome Bettis	29-103	
1-21-04	at Cincinnati	[W 19-14]	Jerome Bettis	29-129	
1-28-04	vs. Washington	[W 16-7]	Jerome Bettis	31-100	
2-18-04	at N.Y. Giants	[W 33-30]	Jerome Bettis	36-140	
2-26-04	vs. Baltimore	[W 20-7]	Jerome Bettis	27-117	
1-02-05	at Buffalo	[W 29-24]	Willie Parker	19-102	
1-15-05*	vs. N.Y. Jets	[W 20-17]	Jerome Bettis	27-101	
9-11-05	vs. Tennessee	[W 34-7]	Willie Parker	22-161	
9-18-05	at Houston	[W 27-7]	Willie Parker	25-111	
0-23-05	at Cincinnati	[W 27-13]	Willie Parker	18-131	
2-11-05	vs. Chicago	[W 21-9]	Jerome Bettis	17-101	
2-24-05	at Cleveland	[W 41-0]	Willie Parker	17-130	
1-01-06	vs. Detroit	[W 35-21]	Willie Parker	26-135	
9-07-06	vs. Miami	[W 28-17]	Willie Parker	29-115	
9-24-06	vs. Cincinnati	[L 28-20]	Willie Parker	31-133	
0-15-06	vs. Kansas City	[W 45-7]	Willie Parker	21-109	
1-12-06	vs. New Orleans	[W 38-31]	Willie Parker	22-213	
2-07-06	vs. Cleveland	[W 27-7]	Willie Parker	32-223	
2-17-06	at Carolina	[W 37-3]	Willie Parker	23-132	
2-31-06	at Cincinnati	[W 23-17]	Willie Parker	37-134	
19-09-07	at Cleveland	[W 34-7]	Willie Parker	27-109	
9-16-07	vs. Buffalo	[W 26-3]	Willie Parker	23-126	
19-23-07	vs. San Francisco	[W 37-16]	Willie Parker	24-133	
0-07-07	vs. Seattle	[W 21-0]	Willie Parker	28-102	
0-28-07	at Cincinnati	[W 24-13]	Willie Parker	22-126	
1-11-07	vs. Cleveland	[W 31-28]	Willie Parker	25-105	
2-09-07	at New England	[L 34-13]	Willie Parker	21-124	
2-16-07	vs. Jacksonville	[L 29-22]	Willie Parker	14-100	
2-20-07	at St. Louis	[W 41-24]	Najeh Davenport	24-123	
9-07-08	vs. Houston	[W 38-17]	Willie Parker	25-138	
9-14-08	at Cleveland	[W 10-6]	Willie Parker	28-105	
0-19-08	at Cincinnati	[W 38-10]	Mewelde Moore	20-120	
1-16-08	vs. San Diego	[W 11-10]	Willie Parker	25-115	
2-28-08	vs. Cleveland	[W 31-0]	Willie Parker	23-116	
1-11-09*	vs. San Diego	[W 35-24]	Willie Parker	27-146	
0-04-09	vs. San Diego	[W 38-28]	Rashard Mendenhall	29-165	
1-09-09	at Denver	[W 28-10]	Rashard Mendenhall	22-155	
2-06-09	vs. Oakland	[L 27-24]	Rashard Mendenhall	20-103	
9-12-10	vs. Atlanta	[W 15-9]	Rashard Mendenhall	22-120	
9-26-10	at Tampa Bay	[W 38-13]	Rashard Mendenhall	19-143	
1-28-10	at Buffalo	[W 19-16]	Rashard Mendenhall	36-151	
1-23-11*	vs. N.Y. Jets	[W 24-19]	Rashard Mendenhall	27-121	
0-09-11	vs. Tennessee	[W 38-17]	Jonathan Dwyer	11-107	
0-16-11	vs. Jacksonville	[W 17-13]	Rashard Mendenhall	23-146	
2-24-11	vs. St. Louis	[W 27-0]	Rashard Mendenhall	18-116	

Date	Opponent	Score	Player	Att./Yards	TD
01-08-12*	at Denver	[L 29-23]	Isaac Redman	17-121	-
10-21-12	at Cincinnati	[W 24-17]	Jonathan Dwyer	17-122	
10-28-12	vs. Washington	[W 27-12]	Jonathan Dwyer	17-107	-
11-04-12	at N.Y. Giants	[W 24-20]	Isaac Redman	26-147	
12-22-13	at Green Bay	[W 38-31]	Le'Veon Bell	26-124	
09-07-14	vs. Cleveland	[W 30-27]	Le'Veon Bell	21-109	
09-21-14	at Carolina	[W 37-19]	Le'Veon Bell	21-147	- 1
			LeGarrette Blount	10-118	1
11-17-14	at Tennessee	[W 27-24]	Le'Veon Bell	33-204	1
12-07-14	at Cincinnati	[W 42-21]	Le'Veon Bell	26-185	2
09/10/15	at New England	[L 28-21]	DeAngelo Williams	21-127	(
10/01/15	vs. Baltimore	[L 23-20 OT]	Le'Veon Bell	22-129	
10/12/15	at San Diego	[W 24-20]	Le'Veon Bell	21-111	
10/25/15	at Kansas City	[L 23-13]	Le'Veon Bell	17-121	
11/08/15	vs Oakland	[W 38-35]	DeAngelo Williams	27-170	;
12/06/15	vs Indianapolis	[W 45-10]	DeAngelo Williams	26-134	-
12/27/15	at Baltimore	[L 20-17]	DeAngelo Williams	17-100	

Since 1970 NFL Merger
Total number of 100-yard rushers: 287

Total games: 279 Wins: 227 Losses: 51 Ties: 1
Total Home games: 100 Wins: 138 Losses: 21 Ties: 1

Total Away games: 118 Wins: 88 Losses: 30 Total Neutral games: 1 Wins: 1 Losses: 0

Before 1	970 NFL Merger				
Date	Opponent	Score	Player	Att./Yards	TD
11-27-49	at Philadelphia	[L 34-17]	Steve Van Buren	27-205	
12-18-60	at St. Louis	[L 38-7]	John David Crow	24-203	
11-09-69	at Chicago	[L 38-7]	Gale Sayers	27-109	
11-30-69	at St. Louis	[L 47-10]	Cleophus Edwards	13-128	
Since 19	70 NFL Merger				
Date	Opponent	Score	Player	Att./Yards	TD
10-25-70	at Oakland	[L 31-14]	Hewritt Dixon	19-106	
11-22-70	at Cincinnati	[L 34-7]	Paul Robinson	18-119	
11-07-71	Cleveland	[W 26-9]	Leroy Kelly	22-102	
10-08-72	at Dallas	[L 17-13]	Calvin Hill	23-108	
10-29-72	at Buffalo	[W 38-21]	O.J. Simpson	22-189	
11-19-72	at Cleveland	[L 26-24]	Leroy Kelly	21-107	
10-14-73	at Cincinnati	[L 19-7]	Boobie Clark	28-112	
09-22-74	at Denver (ot)	[T 35-35]	Otis Armstrong	19-131	
09-28-75	Buffalo	[L 30-21]	O.J. Simpson	23-227	
10-19-75	Chicago	[W 34-3]	Mike Adamle	17-110	
10-04-76	at Minnesota	[L 17-6]	Chuck Foreman	27-148	
10-23-77	Houston	[W 27-10]	Ronnie Coleman	26-114	
11-13-77	Cleveland	[W 35-31]	Greg Pruitt	19-108	
11-27-77	at N.Y. Jets	[W 23-20]	Scott Dierking	23-107	
11-12-78	at L.A. Rams	[L 10-7]	John Capeletti	20-106	
12-10-79	at Houston	[L 20-17]	Earl Campbell	33-109	
11-23-80	at Buffalo	[L 28-13]	Joe Cribbs	24-110	
12-22-80	at San Diego	[L 26-17]	Chuck Muncie	26-114	
12-07-81	at Oakland	[L 30-27]	Kenny King	11-102	
12-12-82	at Buffalo	[L 13-0]	Joe Cribbs	30-143	
01-09-83*	San Diego	[L 31-28]	Chuck Muncie	25-126	
10-16-83	Cleveland	[W 44-17]	Boyce Green	28-137	
10-30-83	Tampa Bay	[W 17-12]	James Wilder	42-126	
11-24-83	at Detroit	[L 45-3]	Billy Sims	26-106	
12-04-83	Cincinnati	[L 23-10]	Pete Johnson	38-126	
01-01-84*	at L.A. Raiders	[L 38-10]	Marcus Allen	13-121	
12-09-84	Cleveland	[W 23-20]	Earnest Byner	15-103	
09-30-85	Cincinnati	[L 37-24]	James Brooks	18-133	
10-13-85	at Dallas	[L 27-13]	Tony Dorsett	21-113	
12-15-85	Buffalo	[W 30-24]	Greg Bell	19-123	

Date	Opponent	Score	Player	Att./Yards	
12-21-85	at N.Y. Giants	[L 28-10]	Joe Morris	36-202	
9-07-86	at Seattle	[L 30-0]	Curt Warner	21-114	
1-09-86	at Buffalo	[L 16-12]	Robb Riddick	25-108	
1-23-86	at Cleveland (ot)	[L 37-31]	Kevin Mack	24-106	
2-13-86	at N.Y. Jets	[W 45-24]	Freeman McNeil	23-137	
0-11-87	at L.A. Rams	[L 31-21]	Charles White	33-166	
1-01-87	at Miami	[L 35-24]	Troy Stradford	19-110	
1-15-87	Houston	[L 23-3]	Mike Rozier	29-112	
1-06-88	at Cincinnati	[L 42-7]	Ickey Woods	10-110	
2-11-88	at San Diego	[L 20-14]	Gary Anderson	26-170	
9-17-89	at Cincinnati	[L 41-10]	James Brooks	20-113	
0-08-89	Cincinnati	[L 26-16]	James Brooks	17-127	
0-29-89	Kansas City	[W 23-17]	Christian Okoye	23-101	
1-05-89	at Denver	[L 34-7]	Bobby Humphrey	25-105	
2-03-89	Houston	[L 23-16]	Lorenzo White	23-115	
1-18-90	at Cincinnati	[L 27-3]	James Brooks	20-105	
9-08-91	at Buffalo		Thurman Thomas		
	at Denver	[L 52-34]		15-107	
1-03-91 1-28-91	at Dallas	[L 20-13]	Greg Lewis Emmitt Smith	19-111 32-109	
		[L 20-10]			
9-06-92	at Houston	[W 29-24]	Lorenzo White	13-100	
1-08-92	at Buffalo at Cincinnati	[L 28-20]	Thurman Thomas	37-155 16-116	
1-29-92		[W 21- 9]	Harold Green		
2-20-92	Minnesota	[L 6-3]	Terry Allen	33-172	
1-09-93*	Buffalo	[L 24-3]	Kenneth Davis	10-104	
2-19-93	Houston	[L 26-17]	Gary Brown	20-100	
2-26-93	at Seattle	[L 16-6]	Jon Vaughn	26-131	
9-04-94	Dallas	[W 26-9]	Emmitt Smith	31-179	
19-25-94	at Seattle	[W 30-13]	Chris Warren	26-126	
19-03-95	Detroit	[L 23-20]	Barry Sanders	21-108	
19-24-95	Minnesota	[W 44-24]	Robert Smith	15-115	
.2-16-95	New England	[L 41-27]	Curtis Martin	20-120	
2-10-96	at Baltimore	[L 31-17]	Bam Morris	28-100	
1-11-98*	Denver	[L 24-21]	Terrell Davis	26-139	
19-20-98	at Miami	[L 21-0]	Karim Abdul-Jabbar	33-108	
1-01-98	Tennessee	[L 41-31]	Eddie George	34-153	
9-18-99	at Baltimore	[W 23-20]	Errict Rhett	35-101	
1-07-99	at San Francisco	[W 27-6]	Charlie Garner	20-166	
2-02-99	at Jacksonville	[L 20-6]	James Stewart	30-145	
2-12-99	Baltimore	[L 31-24]	Priest Holmes	18-130	
9-03-00	Baltimore	[L 16-0]	Priest Holmes	29-119	
1-19-00	Jacksonville	[L 34-24]	Fred Taylor	30-234	
1-26-00	Cincinnati	[W 48-28]	Corey Dillon	23-128	
0-14-01	at Kansas City	[W 20-17]	Priest Holmes	20-150	
9-29-02	Cleveland	[W 16-13]	Jamel White	16-105	
.0-06-02	at New Orleans	[L 32-29]	Deuce McAllister	23-123	
1-10-02	Atlanta	[T 34-34]	Warrick Dunn	20-129	
9-14-03	at Kansas City	[L 41-20]	Priest Holmes	26-122	
0-05-03	Cleveland	[L 33-13]	William Green	33-115	
2-14-03	at N.Y. Jets	[L 6-0]	Curtis Martin	30-174	
2-28-03	at Baltimore	[L 13-10]	Jamal Lewis	27-114	
0-03-04	Cincinnati	[W 28-17]	Rudi Johnson	24-123	
1-28-05	at Indianapolis	[L 26-7]	Edgerrin James	29-124	
1-18-07	at N.Y. Jets	[L 19-16]	Thomas Jones	30-117	
2-16-07	Jacksonville	[L 29-22]	Fred Taylor	25-147	
2-27-09	Baltimore	[W 23-20]	Ray Rice	30-141	
9-11-11	at Baltimore	[L 35-7]	Ray Rice	19-107	
0-02-11	at Houston	[L 17-10]	Arian Foster	30-155	
2-24-11	St. Louis	[W 27-0]	Steven Jackson	24-103	
9-23-12	at Oakland	[L 34-31]	Darren McFadden	18-113	
1-12-12	Kansas City	[W 16-13]	Jamaal Charles	23-100	
1-12-12 19-29-13	•		Adrian Peterson		
3-C2-T2 A	at MIIIIIESULG	[L 34-27]	AUHan Feterson	23-140	

Date	Opponent	Score	Player	Att./Yards	TDs
11-03-13	at New England	[L 55-31]	Stevan Ridley	26-115	2
12-08-13	Miami	[L 34-28]	Daniel Thomas	16-105	1
09-07-14	Cleveland	[W 30-27]	Terrance West	16-100	(
10-20-14	Houston	[W 30-23]	Arian Foster	20-102	(
11-30-14	New Orleans	[L 35-32]	Mark Ingram	23-122	(
12-28-14	Cincinnati	[W 27-17]	Jeremy Hill	23-100	(
10-01-15	Baltimore	[L 23-20 OT]	Justin Forsett	27-150	(
10-25-15	at Kansas City	[L 23-13]	Charcandrick West	22-110	1

Since 1970 NFL Merger

Total Games with 100-Yards Rushing: 100 Wins: 29 Losses: 69 Ties: 2 Total Home Games with 100-Yards Rushing: 43 $\,$ Wins: 21 $\,$ Losses: 21 $\,$ Ties: 1 Total Away Games with 100-Yards Rushing: 56 Wins: 8 Losses: 47 Ties: 1 Total Nuetral Games with 100-Yards Rushing: 1 Wins: 0 Losses: 1 Ties: 0

Date	970 NFL Merger Opponent	Score	Player	Rec./Yards	TDs
10-10-48	vs. Washington	[W 10-7]	Val Jansante	6-104	103
12-12-48	at L.A. Rams	[L 31-14]	Val Jansante	6-104	0
09-25-49	vs. N.Y. Giants	[W 28-7]	Elbie Nickel	4-107	1
10-30-49	vs. Philadelphia	[L 38-7]	Val Jansante	8-110	1
12-04-49	at Chicago Bears	[L 30-21]	Elbie Nickel	7-192	1
10-01-51	vs. N.Y. Giants	[T 13-13]	Lynn Chandnois	3-104	
10-14-51	vs. San Francisco	[L 28-24]	Elbie Nickel	5-149	2
12-16-51	at Washington	[W 20-10]	Lynn Chandnois	6-102	1
12 10 01	at Hashington	[W 20-10]	Henry Minarik	8-121	0
11-09-52	vs. Detroit	[L 31-6]	Lynn Chandnois	8-109	0
11-16-52	at Cleveland	[L 29-28]	Ray Mathews	5-126	2
111000	acolorolana	[L 29-28]	Elbie Nickel	9-120	1
11-30-52	vs. N.Y. Giants	[W 63-7]	Dick Hensley	7-154	2
12-14-52	at L.A. Rams	[L 28-14]	Elbie Nickel	10-202	1
09-27-53	at Detroit	[L 38-21]	Elbie Nickel	6-107	2
10-11-53	vs. Chicago Cardinals	[W 31-28]	Lynn Chandnois	6-110	0
11-08-53	at Cleveland	[L 34-16]	Ray Mathews	4-113	1
10-17-54	vs. Cleveland	[W 55-27]	Ray Mathews	5-152	3
11-05-55	at Chicago Cardinals	[L 27-13]	Ray Mathews	6-156	1
11-13-55	vs. Detroit	[L 31-28]	Lynn Chandnois	8-108	0
11-27-55	vs. Washington	[L 23-14]	Sid Watson	7-128	1
10-28-56	at Cleveland	[W 24-16]	Lowell Perry	2-112	1
11-25-56	at Chicago Cardinals	[L 38-27]	Ray Mathews	7-119	1
11-03-57	at Baltimore	[W 19-13]	Ray Mathews	6-165	2
10-26-58	at N.Y. Giants	[L 17-6]	Tank Younger	5-109	0
11-02-58	vs. Washington	[W 24-16]	Jimmy Orr	5-133	1
11-09-58	at Philadelphia	[W 31-24]	Ray Mathews	3-115	1
		[W 31-24]	Tom Tracy	5-116	3
11-23-58	at Chicago Cardinals	[W 27-20]	Jimmy Orr	3-116	1
		[W 27-20]	Tom Tracy	5-125	0
11-30-58	vs. Chicago Bears	[W 24-10]	Jimmy Orr	5-163	1
12-07-58	at Washington	[T 14-14]	Jimmy Orr	4-123	1
12-13-58	vs. Chicago Cardinals	[W 38-21]	Tom Tracy	7-106	0
		[W 38-21]	Jack McClairen	9-139	0
		[W 38-21]	Jimmy Orr	6-205	3
10-04-59	vs. Washington	[L 23-17]	Pete Brewster	8-123	1
10-25-59	vs. N.Y. Giants	[L 21-16]	Buddy Dial	4-146	1
12-06-59	at Chicago Bears	[L 27-21]	Buddy Dial	4-106	1
09-24-60	at Dallas	[W 35-28]	Preston Carpenter	5-116	2
10-02-60	at Cleveland	[L 28-20]	Preston Carpenter	3-100	0
10-23-60	at Washington	[T 27-27]	Buddy Dial	7-187	1
11-13-60	at N.Y. Giants	[L 27-24]	Buddy Dial	4-121	1
09-17-61	at Dallas	[L 27-24]	Buddy Dial	5-137	1
10-22-61	vs. Cleveland	[L 30-28]	Buddy Dial	9-235	2

Date	Opponent	Score	Plauer	Rec./Yards	TD
11-05-61	at Cleveland	[W 17-13]	Bob Schnelker	7-160	
11-12-61	vs. Dallas	[W 37-7]	Buddy Dial	6-148	
11-19-61	at N.Y. Giants	[L 42-21]	Buddy Dial	7-117	
12-17-61	at St. Louis	[L 20-0]	Red Mack	5-101	
10-21-62	vs. Dallas	[L 42-27]	Buddy Dial	9-157	
11-04-62	vs. Minnesota	[W 39-31]	Buddy Dial	6-103	
12-02-62	vs. St. Louis	[W 19-7]	Buddy Dial	7-186	
12-16-62	at Washington	[W 27-24]	Buddy Dial	2-101	
09-15-63	at Philadelphia	[T 21-21]	Buddy Dial	7-116	
10-05-63	at Cleveland	[L 35-23]	Red Mack	6-130	
		[L 35-23]	Buddy Dial	7-144	
10-13-63	at St. Louis	[L 24-23]	Red Mack	3-124	
10-20-63	vs. Washington	[W 38-27]	Buddy Dial	6-155	
10-27-63	vs. Dallas	[W 27-21]	Red Mack	3-129	
		[W 27-21]	Buddy Dial	7-162	
11-10-63	vs. Cleveland	[W 9-7]	Buddy Dial	5-114	
11-17-63	at Washington	[W 34-28]	Gary Ballman	8-161	
12-01-63	vs. Philadelphia	[T 20-20]	Gary Ballman	7-128	
12-08-63	at Dallas	[W 24-19]	Buddy Dial	2-103	
12-15-63	at N.Y. Giants	[L 33-17]	Gary Ballman	6-104	
09-27-64	vs. Dallas	[W 23-17]	Gary Ballman	5-135	
11-08-64	at St. Louis	[L 34-30]	Gary Ballman	6-125	
11-22-64	at N.Y. Giants	[W 44-17]	Gary Ballman	5-117	
11-29-64	vs. St. Louis	[L 21-20]	Clendon Thomas	4-113	
10-31-65	vs. Dallas	[W 22-13]	Gary Ballman	3-120	
11-14-65	at Dallas	[L 24-17]	Roy Jefferson	4-108	
11-28-65	vs. Cleveland	[L 42-21]	Gary Ballman	3-118	
12-12-65	vs. Philadelphia	[L 47-13]	Gary Ballman	9-163	
09-11-66	vs. N.Y. Giants	[T 34-34]	Gary Ballman	5-114	
09-25-66	vs. Washington	[L 33-27]	Gary Ballman	2-128	
11-13-66	vs. St. Louis	[W 30-9]	Roy Jefferson	4-105	
12-18-66	at Atlanta	[W 57-33]	Roy Jefferson	5-142	
10-07-67	at Cleveland	[L 21-10]	Dick Compton	10-108	
10-22-67	vs. Dallas	[L 24-21]	J.R. Wilburn	12-142	
11-19-67	at N.Y. Giants	[L 28-20]	Roy Jefferson	5-129	
12-03-67	at Detroit	[W 24-14]	J.R. Wilburn	6-135	
12-10-67	vs. Washington	[L 15-10]	J.R. Wilburn	9-133	
09-15-68	vs. N.Y. Giants	[L 34-20]	Roy Jefferson	5-113	
11-03-68	at Atlanta	[W 41-21]	Roy Jefferson	11-199	
11-24-68	vs. San Francisco	[L 45-28]	Roy Jefferson	8-132	
12-15-68	at New Orleans	[L 24-14]	Roy Jefferson	6-139	
09-28-69	at Philadelphia	[L 41-27]	Roy Jefferson	7-123	
10-05-69	vs. St. Louis	[L 27-14]	Roy Jefferson	9-115	
10-18-69	at Cleveland	[L 42-31]	Roy Jefferson	7-110	
11-02-69	vs. Green Bay	[L 38-34]	Roy Jefferson	7-164	
12-14-69	vs. N.Y. Giants	[L 21-17]	Roy Jefferson	5-112	
ince 19	70 NFL Merger				
Date	Opponent	Score	Player	Rec./Yards	TD
09-27-70	at Denver	[L 16-13]	Ron Shanklin	6-123	
1-29-70	vs. Cleveland	[W 28-9]	John Fugua	4-116	
		[W 28-9]	Ron Shanklin	3-121	
12-06-70	vs. Green Bay	[L 20-12]	Dave Smith	3-111	
9-19-71	at Chicago	[L 17-15]	Ron Shanklin	6-113	
9-26-71	vs. Cincinnati	[W 21-10]	Dave Smith	8-162	
0-22-72	vs. New England	[W 33-3]	Ron Shanklin	5-111	
11-19-72	at Cleveland	[L 26-24]	Ron Shanklin	5-108	
12-03-72	vs. Cleveland	[W 30-0]	John McMakin	3-113	
10-28-73	vs. Cincinnati	[W 20-13]	Ron Shanklin	3-104	
12-14-74	vs. Cincinnati	[W 27-3]	John Stallworth	6-105	
09-28-75	vs. Buffalo	[L 30-21]	John Stallworth	3-103	

Date	Opponent	Score	Player	Rec./Yards	TE
10-05-75	at Cleveland	[W 42-6]	Lynn Swann	5-126	
		[W 42-6]	John Stallworth	4-109	
11-02-75	at Cincinnati	[W 30-24]	Lynn Swann	6-116	
01-18-76**	vs. Dallas	[W 21-17]	Lynn Swann	4-161	
12-19-76*	at Baltimore	[W 40-14]	Frank Lewis	2-103	
10-09-77	at Houston	[L 27-10]	Lynn Swann	6-102	
11-13-77	vs. Cleveland	[W 35-31]	John Stallworth	6-126	
		[W 35-31]	Lynn Swann	5-129	
09-17-78	at Cincinnati	[W 28-3]	Bennie Cunningham	4-107	
10-01-78	at N.Y. Jets	[W 28-17]	Lynn Swann	7-100	
10-08-78	vs. Atlanta	[W 31-7]	John Stallworth	6-114	
10-23-78	vs. Houston	[L 24-17]	Randy Grossman	9-116	
11-27-78	at San Francisco	[W 24-7]	Lynn Swann	8-134	
12-30-78*	vs. Denver	[W 33-10]	John Stallworth	10-156	
01-21-79***	at Dallas	[W 35-31]	John Stallworth	3-115	
		[W 35-31]	Lynn Swann	7-124	
09-30-79	at Philadelphia	[L 17-14]	John Stallworth	5-102	
10-14-79	at Cincinnati	[L 34-10]	John Stallworth	6-126	
11-04-79	vs. Washington	[W 38-7]	Lynn Swann	5-106	
		[W 38-7]	John Stallworth	6-126	
12-02-79	vs. Cincinnati	[W 37-17]	Lynn Swann	5-192	
01-20-80**	* vs. L.A. Rams	[W 31-19]	John Stallworth	3-121	
09-07-80	vs. Houston	[W 31-17]	John Stallworth	5-125	
09-28-80	vs. Chicago	[W 38-3]	Jim Smith	6-131	
10-05-80	at Minnesota	[W 23-17]	Lynn Swann	6-107	
10-20-80	vs. Oakland	[L 45-34]	Jim Smith	6-102	
		[L 45-34]	Theo Bell	5-114	
10-26-80	at Cleveland	[L 27-26]	Theo Bell	4-125	
11-16-80	vs. Cleveland	[W 16-13]	Lynn Swann	9-138	
11-30-80	vs. Miami	[W 23-10]	Theo Bell	4-173	
12-22-80	at San Diego	[L 26-17]	Theo Bell	5-127	
09-06-81	vs. Kansas City	[L 37-33]	John Stallworth	6-107	
09-20-81	vs. N.Y. Jets	[W 38-10]	John Stallworth	8-134	
10-04-81	at New Orleans	[W 20-6]	John Stallworth	7-158	
10-26-81	vs. Houston	[W 26-13]	Jim Smith	5-100	
11-15-81	at Atlanta	[W 34-20]	John Stallworth	6-127	
09-13-82	at Dallas	[W 36-28]	John Stallworth	7-137	
12-05-82	vs. Kansas City	[W 35-14]	John Stallworth	4-107	
01-02-83	vs. Cleveland	[W 37-21]	Lynn Swann	5-114	
01-09-83*	vs. San Diego	[L 31-28]	John Stallworth	8-116	
11-13-83	at Baltimore	[W 24-13]	Calvin Sweeney	6-104	
09-02-84	vs. Kansas City	[L 37-27]	John Stallworth	8-167	
	,	[L 37-27]	Louis Lipps	6-183	
09-16-84	vs. L.A. Rams	[W 24-14]	John Stallworth	6-100	
10-01-84	vs. Cincinnati	[W 38-17]	John Stallworth	6-119	
10-21-84	at Indianapolis	[L 17-16]	John Stallworth	5-101	
11-04-84	vs. Houston	[W 35-7]	John Stallworth	4-109	
1-25-84	vs. San Diego	[W 52-24]	John Stallworth	7-116	
11-25-84	vs. San Diego	[W 52-24]	Louis Lipps	7-118	
12-02-84	at Houston	[L 23-20]	John Stallworth	6-113	
01-06-85**		[L 45-28]	John Stallworth	4-111	
9-08-85	vs. Indianapolis	[W 45-3]	Louis Lipps	9-154	
9-30-85	vs. Cincinnati	[L 37-24]	John Stallworth	11-151	
		[L 37-24]	Louis Lipps	5-100	
1-10-85	at Kansas City	[W 36-28]	John Stallworth	7-126	
1-24-85	vs. Washington	[L 30-23]	Louis Lipps	5-121	
2-01-85	vs. Denver	[L 31-23]	Calvin Sweeney	8-119	
2-01-05	vs. Buffalo	[W 30-24]	Louis Lipps	4-116	
12-13-03	vs. Detroit	[W 27-17]	Louis Lipps Louis Lipps	8-150	
10-04-87	at Atlanta	[W 28-17]	Joey Clinkscales	6-150	

Date	Opponent	Score	Player	Rec./Yards	TD
10-25-87	vs. Cincinnati	[W 23-20]	John Stallworth	7-100	
09-25-88	at Buffalo	[L 36-28]	Weegie Thompson	4-118	
10-16-88	vs. Houston	[L 34-14]	Louis Lipps	8-109	
11-13-88	vs. Philadelphia	[L 27-26]	Louis Lipps	6-171	
12-04-88	at Houston	[W 37-34]	Louis Lipps	4-166	
09-17-89	at Cincinnati	[L 41-10]	Louis Lipps	5-122	
10-01-89	at Detroit	[W 23-3]	Louis Lipps	7-126	
10-29-89	vs. Kansas City	[W 23-17]	Louis Lipps	7-130	
11-12-89	vs. Chicago	[L 20-0]	Louis Lipps	4-112	
12-24-89	at Tampa Bay	[W 31-22]	Louis Lipps	4-137	
10-14-90	at Denver	[W 34-17]	Louis Lipps	9-141	
12-30-90	at Houston	[L 34-14]	Eric Green	7-105	
09-01-91	vs. San Diego	[W 26-20]	Dwight Stone	4-124	
09-22-91	at Philadelphia	[L 23-14]	Eric Green	8-158	
09-13-92	vs. N.Y. Jets	[W 27-10]	Jeff Graham	6-146	
09-27-92	at Green Bay	[L 17-3]	Dwight Stone	5-101	
10-19-92	vs. Cincinnati	[W 20-0]	Jeff Graham	7-115	
10-24-93	at Cleveland	[L 28-23]	Eric Green	6-108	
11-28-93	at Houston	[L 23-3]	Jeff Graham	8-102	
12-19-93	vs. Houston	[L 26-17]	Jeff Graham	7-192	
12-26-93	at Seattle	[L 16-6]	Eric Green	7-119	
12-26-93	at Seattle	[L 16-6]	Dwight Stone	4-100	
12-24-94	at San Diego	[L 37-34]	Charles Johnson	4-165	
01-07-95*	vs. Cleveland	[W 29-9]	Ernie Mills	5-117	
01-15-95**	vs. San Diego	[L 17-13]	Ernie Mills	8-106	
09-24-95	vs. Minnesota	[L 44-24]	Yancey Thigpen	10-141	
10-08-95	at Jacksonville	[L 20-16]	Yancey Thigpen	6-160	
11-05-95	at Chicago	[W 37-34]	Yancey Thigpen	10-108	
11-26-95	at Cleveland	[W 20-17]	Yancey Thigpen	5-106	
10-07-96	at Kansas City	[W 17-7]	Charles Johnson	6-125	
10-20-96	at Houston	[L 23-13]	Charles Johnson	5-155	
10-27-96	at Atlanta	[W 20-17]	Charles Johnson	8-110	
12-01-96	at Baltimore	[L 31-17]	Charles Johnson	8-117	
12-29-96*	vs. Indianapolis	[W 42-14]	Charles Johnson	5-109	
10-05-97	at Baltimore	[W 42-34]	Yancey Thigpen	7-162	
10-19-97	at Cincinnati	[W 26-10]	Yancey Thigpen	6-120	
10-26-97	vs. Jacksonville	[W 23-17]	Yancey Thigpen	11-196	
11-09-97	vs. Baltimore	[W 37-0]	Yancey Thigpen	6-130	
11-16-97	vs. Cincinnati	[W 20-3]	Yancey Thigpen	5-101	
11-23-97	at Philadelphia	[L 23-20]	Charles Johnson	7-106	
12-07-97	vs. Denver	[W 35-24]	Yancey Thigpen	6-175	
11-01-98	vs. Tennessee	[L 41-31]	Courtney Hawkins	14-147	
		[L 41-31]	Charles Johnson	9-115	
01-02-00	vs. Tennessee	[L 47-36]	Bobby Shaw	7-131	
10-29-01	vs. Tennessee	[W 34-7]	Plaxico Burress	6-151	
11-18-01	vs. Jacksonville	[W 20-7]	Hines Ward	9-112	
11-25-01	at Tennessee	[W 34-24]	Plaxico Burress	8-114	
12-09-01	vs. N.Y. Jets	[W 18-7]	Hines Ward	10-124	
12-16-01	at Baltimore	[W 26-21]	Plaxico Burress	8-164	
		[W 26-21]	Bobby Shaw	2-100	
12-30-01	at Cincinnati	[L 26-23]	Plaxico Burress	6-102	
09-29-02	vs. Cleveland	[W 16-13]	Hines Ward	9-104	
10-13-02	at Cincinnati	[W 34-7]	Plaxico Burress	8-149	
11-10-02	vs. Atlanta	[T 34-34]	Plaxico Burress	9-253	
		[T 34-34]	Hines Ward	11-139	
11-17-02	at Tennessee	[L 31-23]	Hines Ward	10-168	
11-24-02	vs. Cincinnati	[W 29-21]	Hines Ward	5-125	
12-15-02	vs. Carolina	[W 30-14]	Plaxico Burress	6-120	
12-23-02	at Tampa Bay	[W 17-7]	Plaxico Burress	5-127	
	vs. Cleveland	[W 36-33]	Plaxico Burress	6-100	

^{*}AFC Playoff game **AFC Championship game

Date Opponent Score Player Rec./Yards 01-05-03* vs. Cleveland [W 36-33] Hines Ward 11-104 09-07-03* vs. Baltimore [W 34-15] Plaxico Burress 6-116 09-14-03* at Kansas City [L 41-20] Hines Ward 9-146 11-30-03* vs. Cincinnati [L 24-20] Hines Ward 9-146 11-30-04* at Baltimore [L 30-13] Hines Ward 6-151 10-10-04* vs. Cleveland [W 34-23] Plaxico Burress 6-136 12-18-04* at NY. Giants [W 33-30] Antwaan Randle El 5-149 12-18-04* at NY. Giants [W 33-30] Hines Ward 9-134 01-15-05* vs. N.Y. Jets [W 20-17] Hines Ward 5-109 01-23-05** vs. New England [L 41-27] Hines Ward 5-109 09-25-05 vs. New England [L 23-20] Hines Ward 9-135 11-13-05 vs. Cleveland [W 34-21] Hines Ward 9-105 <td< th=""><th>1</th></td<>	1
09-07-03 vs. Baltimore [W 34-15] Plaxico Burress 6-116 09-14-03 at Kansas City [L 41-20] Plaxico Burress 7-115 11-30-03 vs. Cincinnati [L 24-20] Hines Ward 9-146 11-30-03 vs. Cincinnati [L 24-20] Hines Ward 13-149 09-19-04 at Baltimore [L 30-13] Hines Ward 6-151 10-10-04 vs. Cleveland [W 34-23] Plaxico Burress 6-136 12-18-04 at NY. Giants [W 33-30] Antwaan Randle El 5-149 12-18-04 at NY. Giants [W 33-30] Hines Ward 9-134 01-15-05* vs. N.Y. Jets [W 20-17] Hines Ward 10-105 01-23-05* vs. New England [L 41-27] Hines Ward 4-110 01-23-05* vs. New England [L 21-27] Hines Ward 4-110 11-3-05* vs. Cleveland [W 34-21] Hines Ward 4-110 11-13-05* vs. Cleveland [W 34-21] Hines Ward 9-135	
[L 41-20] Hines Ward 9-146	
L41-20	
1.130-03 vs. Cincinnati	
19-19-04 at Baltimore [L 30-13] Hines Ward 6-151	
10-10-04 vs. Cleveland W 34-23 Plaxico Burress 6-136 12-18-04 at NY. Giants W 33-30 Antwan Randle El 5-149 10-115-05* vs. NY. Jets W 20-17 Hines Ward 9-134 10-12-05* vs. New England L 41-27 Hines Ward 5-109 10-25-05* vs. New England L 23-20 Hines Ward 4-110 11-13-05* vs. Cleveland W 34-21 Hines Ward 8-124 12-04-05* vs. Cleveland W 34-21 Hines Ward 9-135 12-24-05* vs. Cleveland W 44-0 Hines Ward 7-105 10-08-06* at Cincinnati W 31-17 Cedrick Wilson 3-104 10-09-07-06* vs. Seattle W 21-10 Hines Ward 5-123 10-09-07-06* vs. Miami W 28-17 Heath Miller 3-101 10-22-06* at Atlanta L 41-38 Hines Ward 8-171 11-05-06* vs. Denver L 31-20 Hines Ward 7-127 12-31-06* at Cincinnati W 23-17 Santonio Holmes 4-124 10-9-30-07* at Arizona L 21-14 Santonio Holmes 4-124 10-5-08* vs. Baltimore W 38-7 Santonio Holmes 4-133 10-5-08* vs. Jacksonville L 31-29 Hines Ward 8-112 11-05-08* vs. Jacksonville L 31-29 Hines Ward 8-112 11-16-08* vs. San Diego W 11-10 Hines Ward 8-112 11-16-09* vs. San Diego W 11-10 Hines Ward 8-112 11-10-108* vs. San Diego W 11-10 Hines Ward 8-112 11-108-01* vs. San Diego W 11-10 Hines Ward 8-1107 11-12-108* at Tennessee L 31-14 Hines Ward 7-109	
12-18-04 at NY. Giants [W 33-30] Antwaan Randle El 5-149	
W 33-30 Hines Ward 9-134	
Mathematics	
101-23-05** vs. New England [L 41-27] Hines Ward 5-109 109-25-05 vs. New England [L 23-20] Hines Ward 4-110 11-13-05 vs. Cleveland [W 34-21] Hines Ward 9-135 12-24-05 vs. Cincinnati [L 38-31] Hines Ward 9-135 12-24-05 at Cleveland [W 41-0] Hines Ward 7-105 101-08-06* at Cincinnati [W 31-17] Cedrick Wilson 3-104 12-05-06** vs. Seattle [W 21-10] Hines Ward 5-123 109-07-06 vs. Miami [W 28-17] Heath Miller 3-101 10-22-06 at Atlanta [L 41-38] Hines Ward 8-171 11-05-06 vs. Denver [L 31-20] Hines Ward 7-127 12-31-06 at Cincinnati [W 23-17] Santonio Holmes 4-124 11-05-07 vs. Baltimore [W 38-7] Santonio Holmes 4-110 11-05-08 vs. Jacksonville [L 31-29] Hines Ward 10-135 11-05-08 vs. Jacksonville [L 31-29] Hines Ward 8-112 11-16-08 vs. San Diego [W 11-10] Hines Ward 8-112 12-14-08 at Baltimore [W 13-9] Hines Ward 8-1107 12-21-08 at Tennessee [L 31-14] Hines Ward 8-107 12-21-08 at Tennessee [L 31-14] Hines Ward 7-109 10-15-08 vs. Vs. As Tennessee L 31-14] Hines Ward 8-107 12-21-08 at Tennessee [L 31-14] Hines Ward 7-109 10-15-08 vs. V	
09-25-05 vs. New England [L 23-20] Hines Ward 4-110 11-13-05 vs. Cleveland [W 34-21] Hines Ward 8-124 12-04-05 vs. Cincinnati [L 38-31] Hines Ward 9-135 12-24-05 at Cleveland [W 41-0] Hines Ward 7-105 10-08-06* at Cincinnati [W 31-17] Cedrick Wilson 3-104 10-08-06* vs. Seattle [W 21-10] Hines Ward 5-123 09-07-06 vs. Miami [W 28-17] Heath Miller 3-101 10-22-06 at Atlanta [L 41-38] Hines Ward 8-171 11-05-06 vs. Denver [L 31-20] Hines Ward 7-127 12-31-06 at Cincinnati [W 23-17] Santonio Holmes 4-124 193-0-07 at Afrizona [L 21-14] Santonio Holmes 4-124 11-05-07 vs. Baltimore [W 38-7] Santonio Holmes 4-133 11-09-08 vs. Jacksonville [L 31-29] Hines Ward 10-135 11-09-08	
11-13-05 vs. Cleveland [W 34-21] Hines Ward 8-124 12-04-05 vs. Cincinnati [L 38-31] Hines Ward 9-135 12-24-05 at Cleveland [W 41-0] Hines Ward 7-105 10-08-06* at Clicveland [W 41-0] Hines Ward 7-105 10-08-06* vs. Seattle [W 21-10] Hines Ward 5-123 109-07-06 vs. Miami [W 28-17] Heath Miller 3-101 10-22-06 at Atlanta [L 41-38] Hines Ward 8-171 11-05-06 vs. Denver [L 31-20] Hines Ward 7-127 12-31-06 at Cincinnati [W 23-17] Santonio Holmes 4-124 12-31-06 at Arizona [L 21-14] Santonio Holmes 4-124 105-07 vs. Baltimore [W 38-7] Santonio Holmes 4-110 11-20-08 vs. Jacksonville [L 31-29] Hines Ward 10-135 11-09-08 vs. Jacksonville [L 31-29] Hines Ward 8-112 11-16-08	
12-04-05 vs. Cincinnati [L 38-31] Hines Ward 9-135 12-24-05 at Cleveland [W 41-0] Hines Ward 7-105 10-08-06* at Clincinnati [W 31-17] Cedrick Wilson 3-104 20-05-06** vs. Seattle [W 21-10] Hines Ward 5-123 309-07-06 vs. Miami [W 28-17] Heath Miller 3-101 10-22-06 at Atlanta [L 41-38] Hines Ward 8-171 11-05-06 vs. Denver [L 31-20] Hines Ward 7-127 12-31-06 at Cincinnati [W 23-17] Santonio Holmes 4-124 12-31-06 at Cincinnati [W 23-17] Santonio Holmes 4-110 11-05-07 vs. Baltimore [W 38-7] Santonio Holmes 4-110 11-20-07 at St. Louis [W 41-24] Santonio Holmes 4-133 11-09-08* vs. Jacksonville [L 31-29] Hines Ward 10-135 11-09-08 vs. Indianapolis [L 24-20] Hines Ward 8-112 <	
12-24-05 at Cleveland [W 41-0] Hines Ward 7-105 01-08-06* at Cincinnati [W 31-17] Cedrick Wilson 3-104 02-05-06** vs. Seattle [W 21-10] Hines Ward 5-123 09-07-06 vs. Miami [W 28-17] Heath Miller 3-101 10-22-06 at Atlanta [L 41-38] Hines Ward 8-171 11-05-06 vs. Denver [L 31-20] Hines Ward 7-127 12-31-06 at Cincinnati [W 23-17] Santonio Holmes 4-124 09-30-07 at Arizona [L 21-14] Santonio Holmes 6-128 11-05-07 vs. Baltimore [W 38-7] Santonio Holmes 4-110 12-20-07 at St. Louis [W 41-24] Santonio Holmes 4-133 01-05-08* vs. Jacksonville [L 31-29] Hines Ward 10-135 11-09-08 vs. Indianapolis [L 24-20] Hines Ward 8-112 11-16-08 vs. San Diego [W 11-10] Hines Ward 8-107 12-	
12-24-05 at Cleveland [W 41-0] Hines Ward 7-105 10-08-06* at Clincinnati [W 31-7] Cedrick Wilson 3-104 10-08-06* at Clincinnati [W 31-7] Cedrick Wilson 3-104 10-08-06* at Clincinnati [W 21-10] Hines Ward 5-123 10-08-06* at Atlanta [W 28-17] Heath Miller 3-101 10-08-06 at Atlanta [U 41-38] Hines Ward 8-171 11-08-06 at Atlanta [U 43-17] Santonio Holmes 4-127 12-31-06 at Clincinnati [W 23-17] Santonio Holmes 4-124 10-08-07 at Arizona [U 21-14] Santonio Holmes 4-110 11-08-07 at St. Louis [W 41-24] Santonio Holmes 4-113 11-08-08 at St. Louis [W 41-24] Santonio Holmes 4-133 11-08-08 at St. Louis [U 41-24] Hines Ward 10-135 11-16-08 at St. Diego [U 11-10] Hines Ward 11-124 12-14-08 at Baltimore [W 13-9] Hines Ward 8-107 12-21-08 at Tennessee [U 31-14] Hines Ward 7-109 1-10-18-08 at San Diego [U 11-10] Hines Ward 10-135 1-10-18-08 at Tennessee [U 31-14] Hines Ward 10-135 1-10-18-0	
W 31-17 Cedrick Wilson 3-104	
W W W W W W W W W W	
10-90-06 vs. Miami [W 28-17] Heath Miller 3-101	
10-22-06	
11-05-06 vs. Denver	
12-31-06 at Cincinnati [W 23-17] Santonio Holmes 4-124 09-30-07 at Arizona [L 21-14] Santonio Holmes 6-128 11-05-07 vs. Baltimore [W 38-7] Santonio Holmes 4-110 12-20-07 at St. Louis [W 41-24] Santonio Holmes 4-133 01-05-08* vs. Jacksonville [L 31-29] Hines Ward 10-135 11-09-08 vs. Indianapolis [L 24-20] Hines Ward 8-112 11-16-08 vs. San Diego [W 11-10] Hines Ward 11-124 12-14-08 at Baltimore [W 13-9] Hines Ward 8-107 12-21-08 at Tennessee [L 31-14] Hines Ward 7-109	
19-30-07 at Arizona [L 21-14] Santonio Holmes 6-128 11-05-07 vs. Baltimore [W 38-7] Santonio Holmes 4-110 12-20-07 at St. Louis [W 41-24] Santonio Holmes 4-133 10-05-08* vs. Jacksonville [L 31-29] Hines Ward 10-135 11-09-08 vs. Indianapolis [L 24-20] Hines Ward 8-112 11-16-08 vs. San Diego [W 11-10] Hines Ward 11-124 12-14-08 at Baltimore [W 13-9] Hines Ward 8-107 12-21-08 at Tennessee [L 31-14] Hines Ward 7-109	
11-05-07 vs. Baltimore [W 38-7] Santonio Holmes 4-110 12-20-07 at St. Louis [W 41-24] Santonio Holmes 4-133 11-05-08* vs. Jacksonville [I 31-29] Hines Ward 10-135 11-09-08 vs. Indianapolis [L 24-20] Hines Ward 8-112 11-16-08 vs. San Diego [W 11-10] Hines Ward 11-124 12-14-08 at Baltimore [W 13-9] Hines Ward 8-107 12-21-08 at Tennessee [L 31-14] Hines Ward 7-109	
12-20-07 at St. Louis [W 41-24] Santonio Holmes 4-133 01-05-08* vs. Jacksonville [L 31-29] Hines Ward 10-135 11-09-08 vs. Indianapolis [L 24-20] Hines Ward 8-112 11-16-08 vs. San Diego [W 11-10] Hines Ward 11-124 12-14-08 at Baltimore [W 13-9] Hines Ward 8-107 12-21-08 at Tennessee [L 31-14] Hines Ward 7-109	
01-05-08* vs. Jacksonville [L 31-29] Hines Ward 10-135 L1-09-08 vs. Indianapolis [L 24-20] Hines Ward 8-112 L11-6-08 vs. San Diego [W 11-10] Hines Ward 11-124 L2-14-08 at Baltimore [W 13-9] Hines Ward 8-107 L2-21-08 at Tennessee [L 31-14] Hines Ward 7-109	
L1-09-08 vs. Indianapolis [L 24-20] Hines Ward 8-112 L1-16-08 vs. San Diego [W 11-10] Hines Ward 11-124 L2-14-08 at Baltimore [W 13-9] Hines Ward 8-107 L2-21-08 at Tennessee [L 31-14] Hines Ward 7-109	
L1-16-08 vs. San Diego [W 11-10] Hines Ward 11-124 L2-14-08 at Baltimore [W 13-9] Hines Ward 8-107 L2-21-08 at Tennessee [L 31-14] Hines Ward 7-109	
12-14-08 at Baltimore [W 13-9] Hines Ward 8-107 12-21-08 at Tennessee [L 31-14] Hines Ward 7-109	
12-21-08 at Tennessee [L 31-14] Hines Ward 7-109	
02-01-09 at Anzona [w 27-25] Santonio noimes 9-131	
09-10-09 vs. Tennessee [W 13-10] Santonio Holmes 9-131	
[]	
[W 13-10] Hines Ward 8-103	
09-27-09 at Cincinnati [L 23-20] Mike Wallace 7-102	
10-04-09 vs. San Diego [W 38-28] Hines Ward 8-113	
10-18-09 vs. Cleveland [W 27-14] Santonio Holmes 5-104	
[W 27-14] Hines Ward 8-159	
11-22-09 at Kansas City [L 27-24] Hines Ward 10-128	
12-06-09 vs. Oakland [L 27-24] Santonio Holmes 8-149	
12-20-09 vs. Green Bay [W 37-36] Heath Miller 7-118	
[W 37-36] Hines Ward 7-126	
09-12-10 vs. Atlanta [W 15-9] Hines Ward 6-108	
09-26-10 at Tampa Bay [W 38-13] Mike Wallace 3-100	
10-24-10 at Miami [W 23-22] Hines Ward 7-131	
11-08-10 at Cincinnati [W 27-21] Mike Wallace 5-110	
11-14-10 vs. New England [L 39-26] Mike Wallace 8-136	
11-21-10 vs. Oakland [W 35-3] Mike Wallace 3-116	
1-28-10 at Buffalo [W 19-16] Hines Ward 7-107	
L2-12-10 vs. Cincinnati [W 23-7] Hines Ward 8-115	
.2-19-10 vs. N.Y. Jets [L 22-17] Mike Wallace 7-102	
2-23-10 vs. Carolina [W 27-3] Mike Wallace 4-104	
1-02-11 at Cleveland [W 41-9] Mike Wallace 3-105	
19-11-11 at Baltimore [L 35-7] Mike Wallace 8-107	
9-18-11 vs. Seattle [W 24-0] Mike Wallace 8-126	
9-25-11 at Indianapolis [W 23-20] Mike Wallace 5-144	
LO-23-11 at Arizona [W 32-20] Antonio Brown 7-102	
[W 32-20] Mike Wallace 3-118	
L1-06-11 vs. Baltimore [L 23-20] Antonio Brown 5-109	
L2-08-11 vs. Cleveland [W 14-3] Antonio Brown 5-151	
19-23-12 at Oakland [L 34-31] Mike Wallace 8-123	

Date	Opponent	Score	Player	Rec./Yards	TD
10-11-12	at Tennessee	[L 26-23]	Isaac Redman (RB)	4-105	
12-09-12	vs. San Diego	[L 34-24]	Mike Wallace	7-112	
09-22-13	vs. Chicago	[L 40-23]	Antonio Brown	9-196	
09-29-13	at Minnesota	[L 34-27]	Jerricho Cotchery	5-103	
11-10-13	vs. Buffalo	[W 23-10]	Antonio Brown	6-104	
11-17-13	vs. Oakland	[W 37-27]	Antonio Brown	7-147	
12-08-13	vs. Miami	[L 34-28]	Antonio Brown	5-138	
12-22-13	at Green Bay	[W 38-31]	Antonio Brown	6-105	
09-07-14	vs. Cleveland	[W 30-27]	Antonio Brown	5-116	
09-28-14	vs. Tampa Bay	[L 27-24]	Antonio Brown	7-131	
10-12-14	at Cleveland	[L 31-10]	Antonio Brown	7-118	
10-26-14	vs. Indianapolis	[W 51-34]	Antonio Brown	10-133	
		[W 51-34]	Heath Miller	7-112	
11-02-14	vs. Baltimore	[W 43-23]	Antonio Brown	11-144	
11-09-14	at N.Y. Jets	[L 20-13]	Martavis Bryant	4-143	
11-30-14	vs. New Orleans	[L 35-32]	Le'Veon Bell (RB)	8-159	
12-07-14	at Cincinnati	[W 42-21]	Antonio Brown	9-117	
		[W 42-21]	Martavis Bryant	4-109	
12-14-14	at Atlanta	[W 27-20]	Antonio Brown	10-123	
12-28-14	vs. Cincinnati	[W 27-17]	Antonio Brown	7-128	
01-03-15*	Baltimore	[L 30-17]	Antonio Brown	9-117	
09/10/15	at New England	[L 28-21]	Antonio Brown	9-133	
09/20/15	vs. San Francisco	[W 43-18]	Antonio Brown	9-195	
09/27/15	at St. Louis	[W 12-6]	Antonio Brown	11-108	
0/18/15	vs. Arizona	[W 25-13]	Martavis Bryant	6-137	
.0/25/15	at Kansas City	[L 23-13]	Antonio Brown	6-124	
1/01/15	vs. Cincinnati	[L 16-10]	Heath Miller	10-105	
1/08/15	vs. Oakland	[W 38-35]	Antonio Brown	17 284 •	
1/15/15	vs. Cleveland	[W 30-9]	Antonio Brown	10-139	
		[W 30-9]	Martavis Bryant	6-178	
1/29/15	at Seattle	[L 39-30]	Markus Wheaton	9-201	
2/06/15	vs. Indianapolis	[W 45-10]	Antonio Brown	8-118	
		[W 45-10]	Martavis Bryant	4-114	
2/20/15	vs. Denver	[W 34-27]	Antonio Brown	16-189	
1/03/16	at Cleveland	[W 28-12]	Antonio Brown	13-187	
1/09/16*	at Cincinnati	[W 18-16]	Antonio Brown	7-119	

Since 1970 NFL Merger

Total number of 100-yard receivers: 329
Total games: 286 Wins: 155 Losses: 124 Ties: 7
Total Home games: 150 Wins: 90 Losses: 56 Ties: 4
Total Away games: 130 Wins: 60 Losses: 67 Ties: 3
Neutral games: 6 Wins: 5 Losses: 1

^{*}AFC Playoff game • Game at Wembley Stadium (London) • Team Record

Since 19	70 NFL Merger				
Date	Opponent	Score	Player	Rec./Yards	Т
10-25-70	at Oakland	[L 31-14]	Raymond Chester	5-107	
10-03-71	San Diego	[W 21-17]	Billy Parks	8-111	
10-18-71	at Kansas City	[L 38-16]	Otis Taylor	6-190	
10-31-71	at Baltimore	[L 34-21]	Ray Perkins	2-124	
			Willie Richardson	4-100	
11-14-71	at Miami	[L 24-21]	Paul Warfield	3-158	
11-21-71	N.Y. Giants	[W 17-13]	Bob Tucker	5-108	
09-17-72	Oakland	[W 34-28]	Mike Siani	4-111	
9-16-73	Detroit	[W 24-10]	Ron Jessie	3-131	
11-11-73	at Oakland	[W 17-9]	Fred Biletnikoff	4-105	
12-29-74*	at Oakland	[W 24-13]	Cliff Branch	9-186	
11-02-75	at Cincinnati	[W 30-24]	Charlie Joiner	5-114	
9-12-76	at Oakland	[L 31-28]	Dave Casper (TE)	7-124	
9-26-76	New England	[L 30-27]	Russ Francis	6-139	
11-07-76	at Kansas City	[W 45-0]	Walter White	6-105	
1-13-77	Cleveland	[W 35-31]	Reggie Pucker	4-104	
.2-10-77	at Cincinnati	[L 17-10]	Billy Brooks	6-166	
2-16-78	at Denver	[W 21-17]	Haven Moses	5-116	
10-22-79	Denver		Haven Moses	5-116	
		[W 42-7]	John Jefferson		
11-18-79	at San Diego	[L 35-7]		5-106	
11-25-79	Cleveland (ot)	[W 33-30]	Dave Logan	7-135	
12-02-79	Cincinnati	[W 37-17]	Isaac Curtis	5-119	
09-14-80	at Baltimore	[W 20-17]	Roger Carr	6-108	
10-20-80	Oakland	[L 45-34]	Cliff Branch	5-123	
10-26-80	at Cleveland	[L 27-26]	Dave Logan	8-131	
1-02-80	Green Bay	[W 22-20]	Aundra Thompson	7-106	
1-09-80	at Tampa Bay	[W 24-21]	Jimmie Giles	6-128	
12-22-80	at San Diego	[L 26-17]	Kellen Winslow (TE)	10-171	
09-27-81	at New England (ot)	[W 27-21]	Harold Jackson	5-126	
10-11-81	Cleveland	[W 13-7]	Ozzie Newsome (TE)	5-120	
11-15-81	at Atlanta	[W 34-20]	William Andrews	15-124	
			Alfred Jackson	5-109	
12-20-81	at Houston	[L 21-20]	Dave Casper (TE)	6-139	
01-02-83	Cleveland	[W 37-21]	Ozzie Newsome (TE)	9-123	
			Ricky Feacher	7-109	
01-09-83*	San Diego	[L 31-28]	Wes Chandler	9-124	
			Kellen Winslow (TE)	7-102	
09-13-82	at Dallas	[W 36-28]	Tony Hill	6-130	
		[]	Doug Cosbie	5-102	
09-19-82	Cincinnati (ot)	[W 26-20]	Chris Collinsworth	9-144	
11-28-82	at Seattle	[L 16-0]	Steve Largent	5-109	
12-26-82	New England	[W 37-14]	Stanley Morgan	4-127	
09-11-83	at Green Bay	[W 25-21]	James Lofton	5-169	
9-25-83	New England	[L 28-23]	Stephen Starring	2-108	
0-16-83	Cleveland	[W 44-17]	Ozzie Newsome (TE)	9-103	
			. ,		
10-23-83	at Seattle	[W 27-21]	Paul Jones	6-118	
2-10-83	at N.Y. Jets	[W 34-7]	Lam Jones	7-146	
9-16-84	L.A. Rams	[L 24-14]	Drew Hill	4-152	
.0-07-84	Miami	[L 31-7]	Mark Clayton	5-110	
1-25-84	San Diego	[W 52-24]	Wes Chandler	4-105	
2-09-84	at Houston	[L 23-20]	Tim Smith	7-108	
2-30-84*	at Denver	[W 24-17]	Steve Watson	11-177	
01-06-85*	at Miami	[L 45-28]	Mark Duper	5-148	
			Tony Nathan	8-114	
2-08-85	at San Diego	[L 54-44]	Wes Chandler	5-154	
			Charlie Joiner	6-110	
9-21-86	at Minnesota	[L 31-7]	Hassan Jones	6-140	
11-16-86	Houston	[W 21-10]	Ernest Givins	8-156	
11-23-86	at Cleveland (ot)	[L 37-31]	Webster Slaughter	6-134	

Date 09-13-87 11-01-87 11-15-87 11-22-87 12-13-87 12-20-87 09-11-88	Opponent San Francisco Miami Houston	Score [W 30-17]	Player Jerry Rice	Rec./Yards 8-106	TD
11-01-87 11-15-87 11-22-87 12-13-87 12-20-87	Miami				
11-22-87 12-13-87 12-20-87	Houston	[L 35-24]	Mark Duper	5-100	
.2-13-87 .2-20-87		[L 23-3]	Drew Hill	4-107	
2-20-87	at Cincinnati	[W 30-16]	Tim McGee	8-139	
	at San Diego	[W 20-16]	Wes Chandler	7-116	
9-11-88	at Houston	[L 24-16]	Drew Hill	4-109	
	at Washington	[L 30-29]	Ricky Sanders	5-145	
10-09-88	at Phoenix	[L 31-14]	Roy Green	4-119	
10-16-88	Houston	[L 35-14]	Ernest Givins	5-104	
10-23-88	Denver	[W 39-21]	Ricky Nattiel	3-102	
11-06-88	at Cincinnati	[L 42-7]	Eddie Brown	7-216	
12-18-88	Miami	[W 40-24]	Scott Schwedes	4-110	
09-17-89	at Cincinnati	[L 41-10]	Tim McGee	6-100	
10-01-89	at Detroit	[W 23-3]	Robert Clark	6-124	
10-15-89	at Cleveland	[W 17-7]	Webster Slaughter	7-106	
10-29-89	Kansas City	[W 23-17]	Stephone Paige	7-163	
1-19-89	San Diego	[W 20-17]	Anthony Miller	7-104	
12-17-89	New England	[W 28-10]	Hart Lee Dykes	10-130	
2-24-89	at Tampa Bay	[W 31-22]	Mark Carrier	6-101	
12-31-89*	at Houston	[W 26-23]	Ernest Givins	11-136	
01-07-90*	at Denver	[L 24-23]	Mark Jackson	5-111	
19-23-90	at L.A. Rams	[L 20-3]	Mervin Fernandez	5-130	
9-08-91	at Buffalo	[L 52-34]	Don Beebe	10-112	
,,,,,,,,,,,,,,,,,,,,,,,,,,,,,,,,,,,,,,,	ut bunulo	[2020.]	Andre Reed	9-118	
9-22-91	at Philadelphia	[L 23-14]	Roy Green	6-114	
.0-20-91	Seattle	[L 27-7]	Tom Kane	6-102	
1-10-91	at Cincinnati	[W 33-27]	Tim McGee	3-101	
1-17-91	Washington	[L 41-14]	Art Monk	8-130	
1-24-91	Houston	[W 26-14]	Haywood Jeffires	8-122	
11-24-31	at Dallas	[L 20-10]	Michael Irvin	8-157	
12-22-91	Cleveland	[W 17-10]	Webster Slaughter	11-138	
1-08-92	at Buffalo	[L 28-21]	Don Beebe	8-101	
1-15-92	Detroit	[W 17-14]	Willie Green	6-115	
9-12-93	at L.A. Rams	[W 17-14] [L 27-0]	Henry Ellard	9-127	
.0-24-93	at Cleveland	[L 28-23]	Michael Jackson	2-106	
L1-28-93 L2-13-93	at Houston at Miami	[L 23-3]	Haywood Jeffires	7-139	
	at Miami Dallas	[W 21-20]	Terry Kirby (RB)	7-107	
09-04-94		[L 26-9]	Michael Irvin	8-139	
1-20-94	Miami (ot)	[W 16-13]	Irving Fryar	6-113	
2-04-94	at Cincinnati	[W 38-15]	Carl Pickens	4-105	
09-03-95	Detroit	[W 23-30]	Herman Moore	10-131	
.0-19-95	Cincinnati	[L 27-9]	Carl Pickens	8-108	
1-05-95	at Chicago (ot)	[W 37-34]	Jeff Graham	5-111	
1-19-95	at Cincinnati	[W 49-31]	Carl Pickens	8-129	
.2-24-95	at Green Bay	[L 24-19]	Robert Brooks	11-137	
1-03-96	St. Louis	[W 42-6]	Isaac Bruce	7-108	
1-10-96	at Cincinnati	[L 34-24]	Carl Pickens	12-103	
2-01-96	Baltimore	[L 31-17]	Derrick Alexander	7-198	
8-31-97	Dallas	[L 37-7]	Michael Irvin	7-153	
9-22-97	at Jacksonville	[L 30-21]	Jimmy Smith	10-164	
1-23-97	at Philadelphia	[L 23-20]	Irving Fryar	7-116	
1-30-97	at Arizona (ot)	[W 26-20]	Rob Moore	8-188	
2-07-97	Denver	[W 35-24]	Rod Smith	4-115	
1-03-98*	New England	[W 7-6]	Shawn Jefferson	9-104	
9-27-98	Seattle	[W 13-10]	Joey Galloway	7-139	
0-11-98	at Cincinnati	[L 25-20]	Carl Pickens	13-204	
1-26-98	at Detroit (ot)	[L 19-16]	Herman Moore	8-148	
2-06-98	New England	[L 23-9]	Terry Glenn	9-193	
2-20-98	Cincinnati	[L 25-24]	Darnay Scott	7-152	

ate	Opponent	Score	Player	Rec./Yards	TE
9-26-99	Seattle	[L 26-10]	Sean Dawkins	5-105	
0-10-99	at Buffalo	[L 24-21]	Eric Moulds	6-122	
0-25-99	Atlanta	[W 13-9]	Terance Mathis	12-166	
1-20-99	Cincinnati	[L 27-20]	Darnay Scott	4-123	
2-02-99	at Jacksonville	[L 20-6]	Jimmy Smith	10-124	
			Keenan McCardell	5-113	
2-12-99	Baltimore	[L 31-24]	Qadry Ismail	6-258	
2-26-99	Carolina	[W 30-20]	Patrick Jeffers	5-160	
9-03-00	Baltimore	[L 16-0]	Qadry Ismail	7-102	
9-24-00	Tennessee	[L 23-20]	Carl Pickens	2-105	
0-01-00	at Jacksonville	[W 24-13]	Keenan McCardell	11-137	
2-10-00	at N.Y. Giants	[L 30-10]	Amani Toomer	9-136	
2-24-00	at San Diego	[W 34-21]	Jeff Graham	5-113	
9-09-01	at Jacksonville	[L 21-3]	Jimmy Smith	8-126	
0-21-01	at Tampa Bay	[W 17-10]	Keyshawn Johnson	10-159	
1-25-01	at Tennessee	[W 34-24]	Derrick Mason	7-114	
			Kevin Dyson	4-112	
2-02-01	Minnesota	[W 21-16]	Randy Moss	8-144	
1-10-02	Atlanta (ot)	[T 34-34]	Shawn Jefferson	9-131	
0-26-03	St. Louis	[L 33-21]	Torry Holt	7-174	
1-09-03	Arizona	[W 28-15]	Anguan Bolden	8-118	
1-17-03	at San Francisco	[L 30-14]	Terrell Owens	8-155	
1-30-03	Cincinnati	[L 24-20]	Chad Johnson	6-117	
2-28-03	at Baltimore (ot)	[L 13-10]	Marcus Robinson	6-102	
.0-10-04	Cleveland	[W 34-23]	Andre' Davis	5-101	
.0-17-04	at Dallas	[W 24-20]	Terry Glenn	7-140	
0-31-04	New England	[W 34-20]	David Givens	8-101	
19-25-05	New England	[L 23-20]	David Givens	9-130	
1-28-05	at Indianapolis	[L 26-7]	Marvin Harrison	4-128	
.0-22-06	at Atlanta (ot)	[L 41-38]	Alge Crumpler (TE)	6-117	
1-05-06	Denver	[L 31-20]	Javon Walker	6-134	
1-12-06	New Orleans	[W 38-31]	Marques Colston	10-169	
1-12-06	at Cleveland	[W 24-20]	Braylon Edwards	7-137	
2-07-06	Cleveland	[W 27-7]	Joe Jurevicius	7-137 7-111	
2-07-06	Baltimore			7-111 7-108	
		[L 31-7]	Mark Clayton		
.2-31-06 19-30-07	at Cincinnati (ot)	[W 23-17]	Chris Henry	4-124	
2-09-07	at Arizona	[L 21-14]	Larry Fitzgerald	11-123 7-135	
.2-09-07	at New England	[L 34-13]	Randy Moss		
19-07-08		[14.20.47]	Jabar Gaffney	7-122	
	Houston	[W 38-17]	Andre Johnson	10-112	
19-29-08	Baltimore (ot)	[W 23-20]	Derrick Mason	8-137	
.0-05-08	at Jacksonville	[W 26-21]	Mike Walker	6-107	
1-09-08	Indianapolis	[L 24-20]	Reggie Wayne	6-114	
2-21-08	at Tennessee	[L 31-14]	Justin Gage	5-104	
2-01-09	Arizona	[W 27-23]	Larry Fitzgerald	7-127	
.0-04-09	San Diego	[W 38-28]	Antonio Gates	9-124	
1-09-09	at Denver	[W 28-10]	Brandon Marshall	11-112	
1-22-09	at Kansas City (ot)	[L 27-24]	Chris Chambers	4-119	
1-29-09	at Baltimore (ot)	[L 20-17]	Mark Clayton	7-129	
2-06-09	Oakland	[L 27-24]	Louis Murphy	4-128	
2-20-09	Green Bay	[W 37-36]	Greg Jennings	5-118	
9-12-10	Atlanta (ot)	[W 15-9]	Roddy White	13-111	
1-08-10	at Cincinnati	[W 27-21]	Terrell Owens	10-141	
1-28-10	at Buffalo (ot)	[W 19-16]	Fred Jackson (RB)	5-104	
2-05-10	at Baltimore	[W 13-10]	Anquan Boldin	5-118	
2-19-10	N.Y. Jets	[L 22-17]	Braylon Edwards	8-100	
2-06-11**	vs. Green Bay	[L 31-25]	Jordy Nelson	9-140	
1-09-12*	at Denver (ot)	[L 29-23]	Demaryius Thomas	4-204	
9-09-12	at Denver	[L 31-19]	Demaryius Thomas	5-110	
		-		10-116	

100-YARD RECEIVING GAMES BY STEELERS OPPONENT (Continued)							
Date	Opponent	Score	Player	Rec./Yards	TDs		
11-03-13	at New England	[L 55-31]	Rob Gronkowski	9-143	1		
			Aaron Dobson	5-130	2		
			Danny Amendola	4-122	1		
11-17-13	Detroit	[W 37-27]	Calvin Johnson	6-179	2		
11-24-13	at Cleveland	[W 27-11]	Josh Gordon	14-237	1		
09-21-14	at Carolina	[W 37-19]	Kelvin Benjamin	8-115	1		
10-12-14	at Cleveland	[L 31-10]	Jordan Cameron	3-102	1		
10-20-14	Houston	[W 30-23]	DeAndre Hopkins	6-108	0		
10-26-14	Indianapolis	[W 51-34]	T. Y. Hilton	6-155	1		
			Donte Moncrief	7-113	1		
11-30-14	New Orleans	[L 35-32]	Kenny Stills	5-162	1		
12-07-14	at Cincinnati	[W 42-21]	A.J. Green	11-224	1		
12-14-14	at Atlanta	[W 27-20]	Harry Douglas	10-131	0		
01-03-15*	Baltimore	[L 30-17]	Steve Smith, Sr.	5-101	0		
09-20-15	vs. San Francisco	[W 43-18]	Torrey Smith	6-120	2		
09-27-15	at St. Louis	[W 12-6]	Kenny Britt	7-102	0		
10-18-15	vs. Arizona	[W 25-13]	John Brown	10-196	0		
11-01-15	vs. Cincinnati	[L 16-10]	A.J. Green	11-118	1		
11-08-15	vs. Oakland	[W 38-35]	Michael Crabtree	7-108	2		
11-15-15	vs. Cleveland	[W 30-9]	Travis Benjamin	7-113	0		
11-29-15	at Seattle	[L 39-30]	Doug Baldwin	6-145	3		
12-13-15	at Cincinnati	[W 33-20]	A.J. Green	6-132	1		
12-20-15	vs. Denver	[W 34-27]	Emmanuel Sanders	10-181	1		

Since 1970 NFL Merger

Total Games with 100-Yards Receiving: 198 Wins: 97 Losses: 90 Ties: 1

Total Home Games with 100-Yards Receiving: 87 Wins: 53 Losses: 33 Ties: 1 Total Away Games with 100-Yards Receiving: 98 Wins: 44 Losses: 54

Total Neutral Games with 100-Yards Receiving: 3 Wins: 1 Losses: 2

^{*}AFC Playoff game

Rushing Passing

Returns

STATISTICS (Won 10, Lost 6)

201	5 F	INAL I	REGULAR-	SEASO
ec	111-11	ULE		
Date	W-L		0	Attendance
9/10	W-L	28-21	Opponent at New England	
9/20	W	43-18	San Francisco	66,472
9/27	W	12-6	at St. Louis	52,433
10/1		23-20/0T	Baltimore	66,929
10/12	W	24-20	at San Diego	67,658
10/12	W	25-13	Arizona	63,846
10/25	1	23-13	at Kansas City	76,365
11/1	ī	16-10	Cincinnati	64,750
11/8	W	38-35	Oakland	65.520
11/15	w	30-9	Cleveland	64,402
11/29	L	39-30	at Seattle	69.055
12/6	W	45-10	Indianapolis	58,701
12/13	W	33-20	at Cincinnati	65,564
12/20	w	34-27	Denver	67,234
12/27	L	20-17	at Baltimore	71,261
1/3	W	28-12	at Cleveland	66,693
	4 M	STATIS		
			Pittsburgh	Opponent
Total F	irst Do	owns	331	327
Rushir	ng		91	71
Passin	g		207	231
Penalt	y		33	25
3rd Do	wn: M	lade/Att	75/193	90/225
3rd Do	wn Po	t.	38.9%	40.0%
4th Do	wn: M	lade/Att	4/12	7/24
4th Do	wn Po	t.	33.3%	29.2%
Posses	ssion	Avg.	29:24	30:36
Total N	et Yar	ds	6327	5809
Avg. Pe	er Gam	ne	395.4	363.1
Total P	lays		1011	1055
Avg. Pe	r Plau	ı	6.3	5.5
Net Ya	rds Ru	ıshing	1724	1459
Avg. Pe	er Gam	ne	107.8	91.2
Total R	ushes	S	388	382
Net Ya	rds Pa	ssing	4603	4350
Avg. Pe	r Gan	ne	287.7	271.9
Sacke	d/Yard	ls Lost	33/219	48/311
Gross'			4822	4661
Attemp	ots/Co	mpletions	590/391	625/402
Compl		•	66.3%	64.3%
Had In			21	17
Punts/			59/42.6	70/43.8
Net Pu			39.1	38.8
Penalti			94/868	121/1149
Fumble			16/7	27/13
Toucho			45	35

SCOKE BY PERIOD								
	Q1	Q2	Q3	Q4	ОТ	Pts		
Steelers	63	134	81	145	0	423		
Opponents	64	92	37	123	3	319		

16

26

3

6

29

0

PASSING									
	Att	Cmp	Yds	Cmp%	TD	Int	Long	Sack/Lost	Rating
Roethlisberger	469	319	3938	68.0%	21	16	69t	20/141	94.5
L.Jones	55	32	513	58.2%	3	4	88t	2/17	77.3
Vick	66	40	371	60.6%	2	1	72t	10/53	79.8
A.Brown	0	0	0	0.0%	0	0	0	1/8	0.0
Steelers	590	391	4822	66.3%	26	21	88t	33/219	91.2
Opponents	625	402	4661	64.3%	29	17	80t	48/311	90.9

	TD	Ru	Pa	Rt	PAT	FG	2Pt	Pts
Boswell	0	0	0	0	26/27	29/32	0	113
A. Brown	11	0	10	1	0/0	0/0	2	70
Williams	11	11	0	0	0/0	0/0	1	68
Bryant	7	1	6	0	0/0	0/0	0	42
Wheaton	5	0	5	0	0/0	0/0	1	32
Scobee	0	0	0	0	6/7	6/10	0	24
Bell	3	3	0	0	0/0	0/0	0	18
Miller	2	0	2	0	0/0	0/0	1	14
Heyward-Bey	2	0	2	0	0/0	0/0	0	12
James	1	0	1	0	0/0	0/0	1	8
Johnson 1 1 0 0 0/0 0/0 1 8								
Blake	1	0	0	1	0/0	0/0	0	6
Gay	1	0	0	1	0/0	0/0	0	6
Toussaint	0	0	0	0	0/0	0/0	1	2
Steelers	45	16	26	3	32/34	35/42	8	423
Opponents	35	6	29	0	29/32	26/31	1	319
2-Pt. Conversions: Steelers 8/11, Opponents: 1/3								
Sacks: Heyward 7.0, Tuitt 6.5, Harrison 5.0, Tim-								
mons 5.0, Moats 4.0, Allen 4.0, Dupree 4.0, Shazier								

RUSHING					
	No.	Yds	Avg	Long	TD
Williams	200	907	4.5	55	11
Bell	113	556	4.9	42	3
Vick	20	99	5.0	24	0
Toussaint	18	42	2.3	7	0
Bryant	5	37	7.4	13	1
Roethlisberger	15	29	1.9	13	0
A. Brown	3	28	9.3	16	0
Todman	4	22	5.5	11	0
Johnson	4	7	1.8	6	1
Miller	1	2	2.0	2	0
Jac. Jones	5	-5	-1.0	0	0
Steelers	388	1724	4.4	55	16
Opponents	382	1459	3.8	44	6
RECEIVI	NG				

0.5 Steelers: 47.0, Opponents: 33.0

RECEIVA	NG				
	No.	Yds	Avg	Long	TD
A. Brown	136	1834	13.5	59	10
Miller	60	535	8.9	27	2
Bryant	50	765	15.3	88t	6
Wheaton	44	749	17.0	72t	5
Williams	40	367	9.2	34	0
Bell	24	136	5.7	20	0
Heyward-Bey	21	314	15.0	66	2
James	8	56	7.0	20	1
Johnson	2	16	8.0	11	0
Nix	2	16	8.0	10	0
Spaeth	2	10	5.0	6	0
Murphy	1	16	16.0	16	0
Coates	1	11	11.0	11	0
Toussaint	0	0	0	0	0
Villanueva	0	0	0	0	0
Todman	0	0	0	0	0
Roethlisberger	0	-3	0	-3	0
Steelers	391	4822	12.3	88t	26
Opponents	402	4661	11.6	80t	29

INTERO	EPTI	ONS			
	No.	Yds	Avg	Long	TD
Mitchell	3	16	5.3	9	0
Blake	2	112	56.0	70t	1
Cockrell	2	62	31.0	37	0
Gay	2	30	15.0	23t	1
Golden	1	27	27.0	27	0
W.Allen	1	20	20.0	20	0
Harrison	1	6	6.0	6	0
J. Jones	1	5	5.0	5	0
Tuitt	1	3	3.0	3	0
Boykin	1	1	1.0	1	0
Timmons	1	0	0.0	0	0
Shazier	1	0	0.0	0	0
Steelers	17	282	16.6	70t	2
Opponents	21	241	11.5	54	0

	No.	Yds	Avg	Net	TB	In	Lg	В
Berry	59	2511	42.6	39.1	2	28	79	0
Steelers	59	2511	42.6	39.1	2	28	79	0
Opponents	70	3066	43.8	38.8	6	23	67	0

PUNTING

PUNIF	KETU	iii 5				
	Ret	FC	Yds	Avg	Long	TD
A. Brown	22	13	212	9.6	71t	1
Jac. Jones	6	4	19	3.2	14	0
Steelers	28	17	231	8.3	71t	1
Opponents	19	21	165	8.7	25	0

KICKOFF RETURNS					
	No.	Yds	Avg	Long	TD
Archer	14	354	25.3	38	0
Jac. Jones	9	220	24.4	36	0
Wheaton	5	105	21.0	28	0
Todman	1	22	22.0	22	0
Steelers	29	701	24.2	38	0
Opponents	54	1200	22.2	60	0

Steelers	29	701	24.2	38	0
Opponents	54	1200	22.2	60	0
FIELD	GOAI	S			
	1-19	20-29	30-39	40-49	50+
Boswell	1/1	9/9	8/8	9/12	2/2
Scobee	0/0	2/2	1/1	3/7	0/0
Steelers	1/1	11/11	9/9	12/19	2/2
Opponents	0/0	7/7	7/7	9/11	3/6

36G, 49N, 41N] Boswell: [47G] [47G, 48G, 51G, 28G] [24G, 36G] [32G] [34G, 38G, 41N, 18G] [24G, 34G, 25G] [44G, 25G, 22G] [29G, 51G, 47N, 42G] [42G, 47G, 45G, 31G] [24G, 41G] [34G] [48N, 39G, 21G] Opponents: [] [476] [496, 276] [406, 426,

Scobee: [44N, 46N, 44G, 24G] [] [21G, 41G] [45G,

52G] [60N, 40G, 54G] [47N, 31G, 39G] [30G, 22G, 27G, 54N] [44G, 45G, 42N, 44G] [] [23G] [] [35G] [54N, 46G, 27G] [] [37G, 50G] [29G, 39G, 33G, 29G]

Team Record

2014 FINAL REGULAR-SEASON STATISTICS (Won 11, Lost 5)

SC	HED	ULE		
Date	W-L	Score	Opponent	Attendance
9/7	W	30-27	Cleveland	64,598
9/11	L	26-6	at Baltimore	71,181
9/21	W	37-19	at Carolina	73,945
9/28	L	27-24	Tampa Bay	62,910
10/5	W	17-9	at Jacksonville	66,198
10/12	L	31-10	at Cleveland	67,431
10/20	W	30-23	Houston	56,375
10/26	W	51-34	Indianapolis	62,479
11/2	W	43-23	Baltimore	63,971
11/9	L	20-13	at N.Y. Jets	78,160
11/17	W	27-24	at Tennessee	69,143
11/30	L	35-32	New Orleans	61,916
12/7	W	42-21	at Cincinnati	65,512
12/14	W	27-20	at Atlanta	71,161
12/21	W	20-12	Kansas City	60,865
12/28	W	27-17	Cincinnati	64,697

TEAM STATIST	ICS	
	Pittsburgh	Opponent
Total First Downs	379 •	314
Rushing	98	88
Passing	243	193
Penalty	38	33
3rd Down: Made/Att	93/208	71/189
3rd Down Pct.	44.7%	37.6%
4th Down: Made/Att	5/10	10/14
4th Down Pct.	50.0%	71.4%
Possession Avg.	32:24	27:36
Total Net Yards	6577 •	5654
Avg. Per Game	411.1	353.4
Total Plays	1068	944
Avg. Per Play	6.2	6.0
Net Yards Rushing	1752	1605
Avg. Per Game	109.5	100.3
Total Rushes	423	368
Net Yards Passing	4825	4049
Avg. Per Game	301.6	253.1
Sacked/Yards Lost	33/172	33/194
Gross Yards	4997	4243
Attempts/Completions	612/411	543/350
Completion Pct.	67.2%	64.5%
Had Intercepted	10	11
Punts/Average	62/43.0	68/45.3
Net Punting Avg.	38.2	39.7
Penalties/Yards	103/834	97/835
Fumbles/Ball Lost	16/11	20/10
Touchdowns	49	40
Rushing	10	9
Passing	33	30

SCORE B	Y PERIOD

Returns

	Q1	Q2	Û3	Q4	OT	Pts
Steelers	65	167	52	152	0	436
Opponents	77	104	88	99	0	368

6

1

PASSING									
	Att	Cmp	Yds	Cmp%	TD	Int	Long	Sack/Lost	Rating
Roethlisberger	608 •	408 •	4952	67.1%	32 •	9	94t	33/172	103.3
Golden	1	1	25	100.0%	0	0	25	0/0	118.8
A. Brown	2	2	20	100.0%	1	0	17	0/0	147.9
Wing	1	0	0	0.0%	0	1	0	0/0	0.0
Steelers	612	411	4997	67.2%	33	10	94t	33/172	103.2
Opponents	543	350	4243	64.5%	30	11	81t	33/194	98.3

SCOR	INE							
	TD	Ru	Pa	Rt	PAT	FG	2Pt	Pts
Suisham	0	0	0	0	45/45	29/32	0	132
A. Brown	14	0	13	1	0/0	0/0	1	86
Bell	11	8	3	0	0/0	0/0	0	66
Bryant	8	0	8	0	0/0	0/0	0	48
Miller	3	0	3	0	0/0	0/0	1	20
Gay	3	0	0	3	0/0	0/0	0	18
Moore	2	0	2	0	0/0	0/0	1	14
Blount	2	2	0	0	0/0	0/0	0	12
Wheaton	2	0	2	0	0/0	0/0	0	12
Spaeth	1	0	1	0	0/0	0/0	1	8
McCain	1	0	0	1	0/0	0/0	0	6
Palmer	1	0	1	0	0/0	0/0	0	6
Golden	1	0	0	1	0/0	0/0	0	6
Steelers	49	10	33	6	45/45	29/32	4	436
Opponents	s 40	9	30	1	38/38	30/32	0	368
Sacks: He	yward	7.5	, Wor	ilds	7.5, H	arrison	5.5,	
Moats 4.0,	Jone	s 2.0), Tin	nmo	ns 2.0	McLen	don	
1.0, Spend	e 1.0	, Tuit	t 1.0	, Ke	isel 1.0), Thom	as O	.5
Steelers: 3	3.0,	Орро	nen	ts: 3	33.0			
2-Pt. Conv	ersio	ns: S	iteel	ers	4/4, 0	pponen	ts: 0	/2

RUSHING					
	No.	Yds	Avg	Long	TD
Bell	290	1361	4.7	81	8
Blount	65	266	4.1	50	2
Archer	10	40	4.0	15	0
Roethlisberger	33	27	8.0	8	0
Wheaton	4	19	4.8	12	0
Harris	9	16	1.8	4	0
A. Brown	4	13	3.3	9	0
Bryant	3	12	4.0	9	0
Johnson	2	0	0.0	0	0
Wing	1	0	0.0	0	0
Gradkowski	2	-2	-1.0	-1	0
Steelers	423	1752	4.1	81	10
Opponents	368	1605	4.4	41	9

	No.	Yds	Avg	Long	TD
A. Brown	129	1698	13.2	63t	13
Bell	83	854	10.3	48	3
Miller	66	761	11.5	49	3
Wheaton	53	644	12.2	47t	2
Bryant	26	549	21.1	94t	8
Moore	14	198	14.1	29	2
J. Brown	12	94	7.8	18	0
Archer	7	23	3.3	15	0
Johnson	6	41	6.8	18	0
Blount	6	36	6.0	13	0
Spaeth	3	46	15.3	33t	1
Heyward-Bey	3	33	11.0	17	0
Blake	1	25	25.0	25	0
Palmer	1	1	1.0	1t	1
Pouncey	1	0	0.0	0	0
Roethlisberger	0	-6	0	-6	0
Steelers	411	4997	12.2	94t	33
Opponents	350	4243	12.1	81t	30

INTERC	INTERCEPTIONS											
	No.	Yds	Avg	Long	TD							
Gay	3	113	37.7	52t	3 •							
McCain	3	56	18.7	31	1							
C. Allen	2	27	13.5	27	0							
Worilds	1	30	30.0	30	0							
Keisel	1	16	16.0	16	0							
Blake	1	0	0.0	0	0							
Steelers	11	242	22.0	52t	4							
Opponents	10	29	2.9	13	0							

PUNI.	W							
	No.	Yds	Avg	Net	ТВ	In	Lg	В
Wing	61	2668	43.7	38.8	4	20	74	0
Steelers	62	2668	43.0	38.2	4	20	74	1
Opponents	68	3078	45.3	39.7	3	20	69	0
PUNT RETURNS								

	Ret	FC	Yds	Avg	Long	TD
A. Brown	30	16	319	10.6	71t	1
Archer	1	0	2	2.0	2	0
Williams	1	0	0	0.0	0	0
Steelers	32	16	321	10.0	71t	1
Opponents	27	18	221	8.2	33	0

KICKUFF KETUKNS									
	No.	Yds	Avg	Long	TD				
Wheaton	20	494	24.7	41	0				
Archer	9	161	17.9	23	0				
Blount	5	103	20.6	29	0				
A. Brown	1	0	0.0	0	0				
Steelers	35	758	21.7	41	0				
Opponents	54	1249	23.1	108t	1				

FIELD	GU/AI	15			
	1-19	20-29	30-39	40-49	50+
Suisham	0/0	12/13	6/6	10/10	1/3
Steelers	0/0	12/13	6/6	10/10	1/3
Opponents	0/0	12/12	11/11	6/7	1/2
Suisham: (3	6G,34	G,41G)(2	25G,43G)	(42G,24G	,45G)
(25G,50N)(24G)(2	OG)(440	,30G,400	900	
(53G,23N, 2	7G)(49	9G,23G)(49G,31G	,54N,47G)
(22G,44G)(3	38G,38	G)(23G,	23G)(290	5,25G)	
Opponents:	(39G,	25G)(30	G,23G,22	G,20G)	
(40G,40G)(5	50G,27	G)(43G,	35G,36G)	(40G)	
(396,386,3	1G)(31	G,23G)(46G)(230	,45N,30	G)
(20G)()()(2	8G,220	(35G,2	5G,43G,2	3G)(39G	,50N)

Team Record

2013 FINAL REGULAR-SEASON STATISTICS (Won 8, Lost 8)

	HED						
Date	W-L	Score	Орро	nent	A	ttend	
9/8	L	16-9	Tenne				,585
9/16	L	20-10	at Cin	cinna	ti		,585
9/22	L	40-23	Chica	go		61	,575
9/29	L	34-27	at Min	neso	ta	83	,518
10/13	W	19-6	at N.Y.	Jets		76	,957
10/20	W	19-16	Baltin	nore		62	,295
10/27	L	21-18	at Oal	dand		52	,950
11/3	L	55-31	at Nev	v Eng	land	68	,756
11/10	W	23-10	Buffal	lo		60	,406
11/17	W	37-27	Detroi	it		57	,905
11/24	W	27-11	at Cle	velan	d	71	,513
11/28	L	22-20	at Bal	timore	е	71	,005
12/8	L	34-28	Miam	i		52	,489
12/15	W	30-20	Cincir	nati		45	,873
12/22	W	38-31	at Gre	en Ba	ıy	77	,999
12/29	W	20-7	Cleve		•	56	,361
TE	M.	STATIS	TTCS				
	-	77.11		sburg	h	Oppor	ent
Total Fir	st Do	wns		312		30:	
Rushing				81		10	6
Passing	_			207		17	
Penalty	,			24		23	
3rd Dov		ade/Att		/216		91/2	
3rd Dov				B.0%		39.6	
4th Dov				/15		9/2	
4th Dov				0.0%		45.0	
Posses				0:53		29:0	
Total Ne				400		540	
Avg. Pei				37.5		337	
Total Pla				023		103	
Avg. Pei	•			5.3		5.2	
Net Yard	-			383		184	
Avg. Pei				6.4		115	
Total Ru				394		43	
Net Yard				017		355	
Avg. Pei				51.1		222	
avg. Pei Sacked				/289		34/1	
Sacked Gross Y		5 LUST		306		375	
		mpletions		зиь 5/377	,	569/3	
Comple				5/3rr 4.3%		57.8	
Comple Had Inti				4.3%		10	
Had Inti Punts/A				14 /41.1		79/4	
Net Pur				5.2		35.	
Net Pur Penaltie				/677		92/7	
renaitie Fumble				5/10		21/1	
Touchd				41		41	
Rushing				9		18	
Passing	_			28		21	
Returns	,			4		2	
SCI	IRE	BY PE	RIOD				
		0:		03	Q4	OT	Pts
Steelen	s	78		106	108	0	379

SCOR	111.							
	TD	Ru	Pa	Rt	PAT		2Pt	Pts
Suisham	0	0	0			30/32	0	129
Cotchery	10	0	10	0	0/0	0/0	0	60
Brown	9	0	8	1	0/0			54
Bell	8	8	0	0	0/0	0/0	0	48
Sanders	6	0	6	0	0/0			38
Polamalu	1	0	0	1	0/0	0/0	0	6
Roethlisberg		1	0	-	0/0	0/0	-	6
Miller Spaeth	1	0	1	0	0/0	0/0	0	6
Gay	1	0	0	1	0/0	0/0	0	6
Allen	1	0	0	1	0/0	0/0		6
Johnson	1	0	1	0	0/0	0/0	0	6
Moye	1	0	1	0	0/0	0/0		6
Steelers	41	9	28	-		30/32	1	379
Opponents		18	21			28/31	1	370
Sacks: Worl								J1 U
Keisel 4.0, 1								
Polamalu 2.								n
Opponents			-,-					,
2-Pt. Conve			itee	lers	1-2, 0	pponen	ts: 1	-2
RUSHI	W							
		No).	Yd	ls Av	/g Lo	ng	TD
Bell		24	4	86	0 3		43	8
Dwyer		4	9	19	7 4	.0	30	0
Jones		4	8	18	4 3	.8	14	0
Roethlisber	ger	2	7	9	9 3	.7	19	1
Sanders			1		5 25		25	0
Stephens-H	lowli	_	6			.2	5	0
Redman		1	-	1		.2	8	0
Brown			7				10	0
Cotchery			1		5 -5		-5	0
Suisham			1	-1			12	0
Steelers		39		138	-		43	9
Opponents		43	3	184	9 4	.3 9	3t	18
RECEI	W	NG						
		No		Yd	le Av	/g Lo	na	TD
Brown		11		149			56	8
Sanders		6		74			55t	6
Miller		5	8	59	3 10	.2	31	1
Cotchery		4	6	60			36	10
Bell		4	5	39			43	0
Jones			9	6	3 7	.0	15	0
Dwyer			8	6	4 8	.0	23	0
Johnson			8	4	1 5	.1	9	1
Paulson			6	10	2 17	.0	34	0
Wheaton			6	6	4 10	.7	21	0
Johnson			4	7	0 17	.5	32	0
Redman			4	1	.4 3	.5	7	0
Moye			2	2	0 10	.0	19	1
Stephens-H	lowli	ing i	2	1	1 5	.5	7	0
Spaeth			1	1	1 11	.0	11t	1
Palmer			1			.0	8	0
Roethlisber	ger		0		5	0	5	0
Gilbert			0		0	0	0	0
Steelers		37		430			56	28
Opponents		32	9	375	1 11	.4	81t	21

STATIST	IUS	<i>[</i>	Noi	า 8,	Los	st E	3 J											
PASSING	,																	
		Att		Cmp	Y	/ds	Cr	np%	TD	In	t L	ong		Sack/	Los	t F	Ratii	ng
Roethlisberger	!	584		375	42			4.2%	28	14		67		42	/28		92	
McBriar Brown		1		1		30 15		0.0%	0 n	(30 15			1/		118	
Steelers		1 586		377	43			0.0% 1.3%	28	14	•	67		43	1/ 28		118 92	
Opponents		569		329		'51		7.8%	21	10		81t			/19		82	
OOODT!!																		
SCORIN									INTER	(1)-								
TD Suisham 0	Ru O	Pa 0	Rt	PAT 9/39 3		2Pt	Pts 129	CI			No.	١	/ds	Avg		Long	1	TD
Cotchery 10	0	10	0	0/0	0/0	0	60	Cla Alle			2		50 43	25.0		37 40t		0
Brown 9	0	8	1	0/0	0/0	0	54		amalu		2		36	18.0		19t		1
Bell 8	8	0	0	0/0	0/0	0	48		mons		2		26	13.0		23		0
Sanders 6	0	6	0	0/0	0/0		38	Alle			1		27	27.0		27		0
Polamalu 1	0	0	1	0/0	0/0	0	6	Gag	J		1		21	21.0)	21t		1
Roethlisberger 1 Miller 1	1	0	0	0/0	0/0	0	6	Ste	elers		10	2	:03	20.3	3	40t		3
Spaeth 1	0	1	0	0/0	0/0	0	6	Орј	ponents		14	1	70	12.1	L	57		1
Gay 1	0	0	1	0/0	0/0	0	6		PUNTI	M								
Allen 1	0	0	1	0/0	0/0	0	6											
Johnson 1	0	1	0	0/0	0/0	0	6			No.	Yds	Av		Net	TB	In	Lg	
Moye 1 Steelers 41	9	1 28	0	0/0 9/39 3	0/0		6 379		Briar sko	40 34	1652 1445			5.0 6.7	3	13	70 65	
Opponents 41	18	21		9/39 3 8/39 2			370		sko thlisberge			28.		6.7 8.0	0	1		
Sacks: Worilds							0.0		elers		3125			5.7	5	17	70	1
Keisel 4.0, Timi									onents		3397			5.8	8	22	61	
Polamalu 2.0, 0		0, J	ones	1.0 Ste	elers	: 34.0),											
Opponents: 43							_		PUNT	RΕ	ЮR	15						
2-Pt. Conversi	ons: S	iteel	ers 1	-2, Op	ponen	its: 1	-2			R	et F	:C	Yds	A۷	g	Long	3	TD
RUSHIN	G							Bro	wn	3	32 2	23 4	409	12.	8	67	t	1
	No).	Yds	Avs	Z Lo	nø	TD		elers				409	12.		671		1
Bell	24		860	•		43	8	Орј	ponents	3	35 1	16	313	8.	9	43	}	0
Dwyer	4		197	4.0		30	0		KICKO	IFF	RET	URI	VS					
Jones	4		184			14	0			N	0.	Yds		Avg		ong	_	TD
Roethlisberger Sanders	2	1	99			19 25	1	Jor	nes.			510		22.2	٠	42		0
Stephens-How		-	19			5	0		nders			268		26.8		46		0
Redman	1		12	1.2	2	8	0	Dw	yer		4	90		22.5		27		0
Brown		7	4	0.6	5 :	10	0		eaton		2	37		18.5		25		0
Cotchery		1	-5			-5	0	Ste	ohens-Hov	wling	1	25	- 1	25.0		25		0
Suisham		1	-12			12	0	Bro	wn		1	16		16.0		16		0
Steelers Opponents	39 43		1383 1849			43 3t	9 18	He	yward		1	11		11.0		11		0
opponents	43	3	1043	4.3) 3	31	10		mer		1	5		5.0		5		0
RECEIV1	NG								elers			962		22.4		46		0
	No).	Yds	Avg	g Lo	ng	TD	Opi	ponents	,	55 1	225	-	22.3		73		0
Brown	11	0	1499			56	8		FIELD	GO	ALS							
Sanders	6		740			55t	6			1-1	10 21)-29	20	-39	41	0-49	-	0+
Miller	5	-	593			31	1	Sui	sham	0.		9/9		/15	41	8/8		0+
Cotchery Rell	4		399	10.2		36 43	10		elers	0.		9/9		/15		8/8)/0
Jones		9	63	7.0		43 15	0		ponents		/1	8/8		/10		8/10		/2
Dwyer		8	64			23	0		sham: (2									
Johnson		8	41			9	1		G,34G,3							5,470	,42	G)
Paulson		6	102	17.0) :	34	0	(48	3G,27G)(30G)(35G,	31G,	23G)(220	G)()			
Wheaton		6	64			21	0	(46	G,41G,4	2G)((49G)	32G	[24	N,400	3,53	3N)(4	1G)	
Johnson		4	70			32	0		ponents:									
Redman		4 2	14 20			7	0		G,38G,4									
Moye Stephens-How		2	11	5.5		7	0		N,50G,2								5)	
Spaeth		1	11			11t	1		3G,32G) (39G)(500	5,21	G)		
Palmer		1	8			8	0	[41	.G,56N,4	3G)	(39N,5	1G)						
Roethlisberger		0	5			5	0											
Gilbert		0	0)	0	0											

2012 FINAL REGULAR-SEASON STATISTICS (Won 8, Lost 8)

SC	HEI	IULE		
Date	W-L	Score	Opponent	Attendance
9/9	L	31-19	at Denver	76,823
9/16	W	27-10	N.Y. Jets	64,511
9/23	L	34-31	at Oakland	62,373
10/7	W	16-14	Philadelphia	64,737
10/11	L	26-23	at Tennessee	69,143
10/21	W	24-17	at Cincinnati	63,411
10/28	W	27-12	Washington	62,371
11/4	W	24-20	at N.Y. Giants	80,991
11/12	W	16-13/0T	Kansas City	57,644
11/18	L	13-10	Baltimore	63,446
11/25	L	20-14	at Cleveland	69,661
12/2	W	23-20	at Baltimore	71,442
12/9	L	34-24	San Diego	61,359
12/16	L	27-24/0T	at Dallas	95,595
12/23	L	13-10	Cincinnati	63,236
12/30	W	24-10	Cleveland	51,831

TEAM STATISTICS

	Pittsburgh	Opponent
Total First Downs	307	273
Rushing	80	78
Passing	202	169
Penalty	25	26
3rd Down: Made/Att	94/224	73/206
3rd Down Pct.	42.0%	35.4%
4th Down: Made/Att	6/13	8/11
4th Down Pct.	46.2%	72.7%
Possession Avg.	32:07	27:53
Total Net Yards	5324	4413
Avg. Per Game	332.8	275.8
Total Plays	1023	951
Avg. Per Play	5.2	4.6
Net Yards Rushing	1537	1450
Avg. Per Game	96.1	90.6
Total Rushes	412	391
Net Yards Passing	3787	2963
Avg. Per Game	236.7	185.2
Sacked/Yards Lost	37/225	37/196
Gross Yards	4012	3159
Attempts/Completions	574/354	523/299
Completion Pct.	61.7%	57.2%
Had Intercepted	14	10
Punts/Average	79/43.0	88/45.2
Net Punting Avg.	37.2	40.0
Penalties/Yards	92/938	100/882
Fumbles/Ball Lost	33/16	19/10
Touchdowns	36	33
Rushing	8	9
Passing	27	19
Returns	1	5

SCORE BY PERIOD
SCURE BY PERIOD

	Ųl	Ų2	ŲЗ	Ų4	UI	Pts
Steelers	57	114	71	91	3	336
Opponents	60	103	78	70	3	314

PASSING									
_	Att	Cmp	Yds	Cmp%	TD	Int	Long	Sack/Lost	Rating
Roethlisberger	449	284	3265	63.3%	26	8	82t	30/182	97.0
Batch	70	45	475	64.3%	1	4	43	3/12	64.9
Leftwich	53	25	272	47.2%	0	1	37	3/24	54.9
Brown	2	0	0	0.0%	0	1	0	0/0	0.0
Sanders	0	0	0	0.0%	0	0	0	1/7	0.0
Steelers	574	354	4012	61.7%	27	14	82t	37/225	88.1
Opponents	523	299	3159	57.2%	19	10	71t	37/196	79.0

SCORI	M:										
	TD	Ru	Pa	Rt	PAT	FG	2Pt	Pts			
Suisham	0	0	0	0	34/34	28/31	0	118			
Miller	8	0	8	0	0/0	0/0	1	50			
Wallace	8	0	8	0	0/0	0/0	0	48			
Brown	5	0	5	0	0/0	0/0	0	30			
Redman	2	2	0	0	0/0	0/0	0	12			
Dwyer	2	2	0	0	0/0	0/0	0	12			
Rainey	2	2	0	0	0/0	0/0	0	12			
Pope	2	0	2	0	0/0	0/0	0	12			
Timmons	1	0	0	1	0/0	0/0	0	6			
Mendenhall	1	0	1	0	0/0	0/0	0	6			
Sanders	1	0	1	0	0/0	0/0	0	6			
Burress	1	0	1	0	0/0	0/0	0	6			
Leftwich	1	1	0	0	0/0	0/0	0	6			
Batch	1	1	0	0	0/0	0/0	0	6			
Johnson	1	0	1	0	0/0	0/0	0	6			
Steelers	36	8	27	1	34/34	28/31	1	336			
Opponents	33	9	19	5	30/31	28/33	1	314			
Sacks: Timn	non:	s 6.0	, Har	risc	n 6.0, \	Norilds	5.0,				
Keisel 4.5, F	Keisel 4.5, Foote 4.0, Woodley 4.0, Hood 3.0,										
McLendon 2.0, Heyward 1.5, Polamalu 1.0											
Steelers: 37	2.0, 0	Орро	nen	ts: 3	37.0						
2-Pt. Conve	rsio	ns: S	iteel	ers	1-2, Op	ponen	ts: 1	-2			

RUSHING											
	No.	Yds	Avg	Long	TE						
Dwyer	156	623	4.0	34	2						
Redman	110	410	3.7	28	2						
Mendenhall	51	182	3.6	20	(
Rainey	26	102	3.9	19	2						
Roethlisberger	26	92	3.5	14	(
Batch	25	49	2.0	10	1						
Leftwich	1	31	31.0	31t	1						
Brown	7	24	3.4	13	(
Wallace	5	7	1.4	13	(
Johnson	2	7	3.5	5	(
Gilreath	1	7	7.0	7	(
Sanders	1	4	4.0	4	(
Suisham	1	-1	-1.0	-1	(
Steelers	412	1537	3.7	34	8						
Opponents	391	1450	3.7	64t	9						
RECEIVI	RECEIVING										

RECEIV1	RECEIVING												
	No.	Yds	Avg	Long	TD								
Miller	71	816	11.5	43	8								
Brown	66	787	11.9	60t	5								
Wallace	64	836	13.1	82t	8								
Sanders	44	626	14.2	37	1								
Redman	19	244	12.8	55	0								
Dwyer	18	106	5.9	15	0								
Cotchery	17	205	12.1	24	0								
Johnson	15	137	9.1	26	1								
Rainey	14	60	4.3	14	0								
Mendenhall	9	62	6.9	15	1								
Paulson	7	51	7.3	9	0								
Batch	4	31	7.8	15	0								
Burress	3	42	14.0	18	1								
Pope	3	9	3.0	7	2								
Starks	0	0	0	0	0								
Colon	0	0	0	0	0								
Gilreath	0	0	0	0	0								
Steelers	354	4012	11.3	82t	27								
Opponents	299	3159	10.6	71t	19								

INTERC	INTERCEPTIONS											
	No.	Yds	Avg	Long	TD							
Timmons	3	80	26.7	53t	1							
Clark	2	26	13.0	26	0							
Allen	2	6	3.0	6	0							
Woodley	1	11	11.0	11	0							
Taylor	1	3	3.0	3	0							
Polamalu	1	1	1.0	1	0							
Steelers	10	127	12.7	53t	1							
Opponents	14	168	12.0	43t	2							

PUNIT	111.									
	No.	Yds	Avg	Net	TB	In	Lg	В		
Butler	77	3374	43.8	37.8	6	26	79	1		
Roethlisberge	er 1	26	26.0	26.0	0	1	26	0		
Steelers	78	3400	43.0	37.6	6	27	79	1		
Opponents	88	3979	45.2	40.0	8	35	64	0		
BUNT BETURNS										

	Ret	FC	Yds	Avg	Long	TD
Brown	27	8	183	6.8	29	0
Sanders	9	9	93	10.3	63	0
Rainey	3	0	16	5.3	13	0
Gilreath	2	2	8	4.0	5	0
Steelers	41	19	300	7.3	63	0
Opponents	30	20	306	10.2	63t	1

KICKUFF RETURNS									
No.	Yds	Avg	Long	TD					
39	1035	26.5	68	0					
1	27	27.0	27	0					
1	16	16.0	16	0					
1	8	8.0	8	0					
1	0	0.0	0	0					
43	1086	25.3	68	0					
46	1103	24.0	51	0					
	No. 39 1 1 1 1 43	No. Yds 39 1035 1 27 1 16 1 8 1 0 43 1086	No. Yds Avg 39 1035 26.5 1 27 27.0 1 16 16.0 1 8 8.0 1 0 0.0 43 1086 25.3	No. Yds Avg Long 39 1035 26.5 68 1 27 27.0 27 1 16 16.0 16 1 8 8.0 8 1 0 0.0 0 43 1086 25.3 68					

0 B	FIELD	FIELD GOALS										
9		1-19	20-29	30-39	40-49	50+						
	Suisham	0/0	7/8	8/8	12/12	1/3						
	Steelers	0/0	7/8	8/8	12/12	1/3						
)	Opponents	0/0	8/8	6/8	10/11	4/6						
3	Suisham: (2	21G,35	G)(45G,4	15G)(330)							
5	(20G,34G,3	4G)(29	G,28G,5	2G,54N)(42G,47G,	42G)						
3	(48G,27G)(30G)(3	5G,31G,	23G)(220	s)()							
1	(46G,41G,4	2G)(49	G)(32G)	(24N,40	5,53N)(4	1G)						
כ	Opponents	(26G)	(38G)(3	2G,43G)()							
)	(22G,38G,4	7G,40G)(48G)(48G,45G)								
)	(51N,50G,2	3G)(22	G,33N,4	6G)(26G	41N,39G]						
1	[586 356][45G 23	G)(51G)	396)(500	216)							

[41G,56N,43G][39N,51G]

2011 FINAL REGULAR-SEASON STATISTICS (Won 12, Lost 4)

0.07	117'	ULE		
Date	W-L	Score	Opponent	Attendance
9/11	L	35-7	at Baltimore	71,434
9/18	W	24-0	Seattle	63,663
9/25	W	23-20	at Indianapolis	66,309
10/2	L	17-10	at Houston	71,585
10/9	W	38-17	Tennessee	63,875
10/16	W	17-13	Jacksonville	62,934
10/23	W	32-20	at Arizona	62,475
10/30	W	25-17	New England	64,424
11/6	L	23-20	Baltimore	64,851
11/13	W	24-17	at Cincinnati	63,262
11/27	W	13-9	at Kansas City	72,173
12/4	W	35-7	Cincinnati	63,697
12/8	W	14-3	Cleveland	60,754
12/19	L	20-3	at San Francis	
12/24	W	27-0	St. Louis	60,081
1/1	W	13-9	at Cleveland	68,266
TE	AM :	STATIS	TICS	
			Pittsburgh	Opponent
Total Fi	rst Do	wns	341	264
Rushin	_		96	82
Passing	_		221	156
Penalty			24	26
3rd Dov			90/196	86/221
3rd Dov			45.9%	38.9%
		ade/Att	3/8	8/13
4th Dov			37.5%	61.5%
Posses		-	32:33	27:27
Total Ne			5957	4348
Avg. Pe		ie	372.3	271.8
Total Pla			1015	964
Avg. Pe			5.9	4.5
Net Yar			1903	1597
Avg. Pe			118.9	99.8
Total Ru			434	399
Net Yar		_	4054	2751
Avg. Pe			253.4	171.9
Sacked		s Lost	42/279	35/230
Gross Y			4333	2981
		mpletions	539/341	530/289
Comple			63.3%	54.5%
Had Int			15	11
Punts/A		•	60/44.7	87/43.6
Net Pur	_	-	38.6	38.9
Penalti			101/854	96/777
Fumble			16/13	13/4
Touchd			36	23
Rushin	_		13	7
Passing Returns	-		21 2	15 1
				1
SC	I)RE	BY PER	RIOD	
		Q1	Q2 Q3 Q	4 OT Pts
Steeler		69	121 63 7	2 0 325

4444	UJU				
Q1	Q2	Q3	Q4	OT	Pts
69	121	63	72	0	325
43	71	56	57	0	227
	Q1 69	69 121	01 02 03 69 121 63	01 02 03 04 69 121 63 72	01 02 03 04 0T 69 121 63 72 0

			-			,		-
PASSI	NG							
			Att		Cmp	Yo	is	Cı
Roethlisber	ger	į	513		324	407	7	6
Batch			24		15	20	18	6
Sepulveda			1		1	3	3	10
Sanders			1		1	1	.5	10
Steelers			539		341	433	3	63
Opponents		:	530		289	298	31	54
SCORI	(NI:	7						
	TD	Ru	Pa	Rt	PAT	FG	2Pt	Pts
Suisham	0	0	0	0 3	6/36	23/31	0	105
Mendenhall	9	9	0	0	0/0	0/0	0	54
Wallace	8	0	8	0	0/0	0/0	0	48
Brown	3	0	2	1	0/0	0/0	0	18
Redman	3	3	0	0	0/0	0/0	0	18
Cotchery	2	0	2	0	0/0	0/0	0	12
/liller	2	0	2	0	0/0	0/0	0	12
Sanders	2	0	2	0	0/0	0/0	0	12
Vard	2	0	2	0	0/0	0/0	0	12
Clay	1	1	0	0	0/0	0/0	0	6
lohnson	1	0	1	0	0/0	0/0	0	6
Moore	1	0	1	0	0/0	0/0	0	6
Polamalu	1	0	0	1	0/0	0/0	0	6
Saunders	1	0	1	0	0/0	0/0	0	6
Steelers	36	13	21	23	6/36	23/31		325
Opponents	23	7	15	1 2	1/21	22/27	1	227
acks: Harr								
Vorilds 3.0,	Farr	ior 2	.0, T	immo	ns 2.0), Foote	1.5	,
lood 1.5, CI								٥,
Polamalu 1.	0 St	eele	rs: 3	5.0,0	Oppon	ents: 4	2.0	
Pt. Conve	rsio	ns: S	iteel	ers O	-0, Op	ponent	s: 1	-2
RUSHI	M:							
		No).	Yds	Av	g Lon	Q	TD
/lendenhall	l	22		928		-	-	9
Redman		11	0	479	4.4	4 2	7	3
Moore		2	2	157	7.:	1 2	1	0

RUSHING	;				
	No.	Yds	Avg	Long	TD
Mendenhall	228	928	4.1	68	9
Redman	110	479	4.4	27	3
Moore	22	157	7.1	21	0
Dwyer	16	123	7.7	76	0
Roethlisberger	31	70	2.3	11	0
Wallace	5	57	11.4	21	0
Brown	7	41	5.9	10	0
Clay	10	41	4.1	10t	1
Miller	1	6	6.0	6	0
Cotchery	1	3	3.0	3	0
Batch	3	-2	-0.7	0	0
Steelers	434	1903	4.4	76	13
Opponents	399	1597	4.0	42t	7
DEGETICA	V-0				
RECEIVI	N.F				

RECEIVI	NG				
	No.	Yds	Avg	Long	TD
Wallace	72	1193	16.6	95t•	8
Brown	69	1108	16.1	79t	2
Miller	51	631	12.4	39	2
Ward	46	381	8.3	31	2
Sanders	22	288	13.1	32	2
Mendenhall	18	154	8.6	35	0
Redman	18	78	4.3	12	0
Cotchery	16	237	14.8	36	2
Johnson	12	91	7.6	25	1
Moore	11	104	9.5	24	1
Saunders	4	29	7.3	14	1
Mundy	1	33	33.0	33	0
Dwyer	1	6	6.0	6	0
Steelers	341	4333	12.7	95t	21

289 2981 10.3

73t 15

Opponents

2.5%	6 ()	1		46		2/	10	72.9
0.0%	6 ()	0		33		0	/0	118.8
0.0%	6 ()	0		15		0	/0	118.8
3.3%	2:	L	15		95t•		42/2	79	89.7
1.5%	1	5	11		73t	:	35/2	30	71.7
	IN	HRU	ΈP	įį	NS				
			1	۱o.	Yds	3	Avg	Long	TD
-	Polama	lu		2	33	3 1	6.5	33	0
1	Taylor			2	29	3 1	4.5	29	0

Long

Sack/Lost

40/269

Rating

90.1

TD

21 14 95t•

	No.	Yds	Avg	Long	TD
Polamalu	2	33	16.5	33	0
Taylor	2	29	14.5	29	0
Gay	2	12	6.0	12	0
Clark	1	10	10.0	10	0
Lewis	1	9	9.0	9	0
Mundy	1	5	5.0	5	0
Woodley	1	1	1.0	1	0
Timmons	1	0	0.0	0	0
Steelers	11	99	9.0	33	0
Opponents	15	201	13.4	31	0
PUNTING	;				

	-							
	No.	Yds	Avg	Net	TB	In	Lg	В
Kapinos	34	1530	45.0	38.3	1	10	59	0
Sepulveda	25	1153	46.1	39.1	5	8	66	1
Steelers	60	2683	44.7	38.6	6	18	66	1
Opponents	87	3789	43.6	38.9	3	30	63	0

PUNT F	14(1)	RNS				
	Ret	FC	Yds	Avg	Long	TD
Brown	30	26	325	10.8	60t	1
Sanders	3	0	22	7.3	10	0
Steelers	33	26	347	10.5	60t	1
Opponents	29	13	245	8.4	20	0

	No.	Yds	Avg	Long	TD
Brown	27	737	27.3	52	0
Sanders	5	93	18.6	25	0
Cotchery	1	19	19.0	19	C
Moore	1	10	10.0	10	0
Redman	1	18	18.0	18	C
Steelers	35	877	25.1	52	0
Opponents	43	1018	23.7	45	0

FIELD GOALS								
	1-19	20-29	30-39	40-49	50+			
Suisham	2/2	8/8	6/8	6/11	1/2			
Steelers	2/2	8/8	6/8	6/11	1/2			
Opponents	1/1	8/8	2/4	10/12	1/2			
Suisham: ()(20G 41N)(48G 36N 44G 38G)								

(30B,26G)(19G)(21G,46N)(41G,42G,39G) [33G,21G,23G,44N] [36G,30G](39G](21G,49G) [50N]()[51G,48N)[21G,49G][45N,19G,29G] Opponent: (296,306)()(216,256)(256)(296) [46G,45G][] [46G,42N][18G,40N,43G,51G][43G] (41G,49G,40G) (33B)(20G)(22G,38G)(52N,33N) (26G,45G,49G)

• Team Record

2010 FINAL REGULAR-SEASON STATISTICS (Won 12, Lost 4)

SCHEDULE									
Date	W-L	Score	Opponent	Attendance					
9/12	W	15-9/0T	Atlanta	63,609					
9/19	W	19-11	at Tennesee	69,143					
9/26	W	38-13	at Tampa Bay	61,036					
10/3	L	17-14	Baltimore	64,729					
10/17	W	28-10	Cleveland	65,168					
10/24	W	23-22	at Miami	69,867					
10/31	L	20-10	at New Orleans	70,011					
11/8	W	27-21	at Cincinnati	65,626					
11/14	L	39-26	New England	64,359					
11/21	W	35-3	Oakland	64,987					
11/28	W	19-16/0T	at Buffalo	69,642					
12/5	W	13-10	at Baltimore	71,418					
12/12	W	23-7	Cincinnati	57,501					
12/19	L	22-17	N.Y. Jets	62,568					
12/23	W	27-3	Carolina	61,748					
1/2	W	41-9	at Cleveland	68,303					
TEA	M S	TATIS	TICS						

	Pittsburgh	Opponent
Total First Downs	295	272
Rushing	106	61
Passing	175	182
Penalty	14	29
3rd Down: Made/Att	94/218	70/209
3rd Down Pct.	43.1%	33.5%
4th Down: Made/Att	2/5	10/16
4th Down Pct.	40.0%	62.5%
Possession Avg.	31:53	28:07
Total Net Yards	5525	4429
Avg. Per Game	345.3	276.8
Total Plays	993	974
Avg. Per Play	5.6	4.5
Net Yards Rushing	1924	1004
Avg. Per Game	120.3	62.8
Total Rushes	471	333
Net Yards Passing	3601	3425
Avg. Per Game	225.1	214.1
Sacked/Yards Lost	43/289	48/319
Gross Yards	3890	3744
Attempts/Completions	479/298	593/363
Completion Pct.	62.2%	61.2%
Had Intercepted	9	21
Punts/Average	74/44.3	81/40.4
Net Punting Avg.	37.3	36.4
Penalties/Yards	100/903	86/716
Fumbles/Ball Lost	22/9	28/14
Touchdowns	41	22
Rushing	15	5
Passing	22	15
Returns	4	2

SCORE BY PERIOD								
	Q1	Q2	Q3	Q4	OT	Pts		
Steelers	58	148	43	117	9	375		
Opponents	49	42	39	102	0	232		

PASSING									
	Att	Cmp	Yds	Cmp%	TD	Int	Long	Sack/Lost	Rating
Roethlisberger	389	240	3200	61.7%	17	5	56t	32/220	97.0
Batch	49	29	352	59.2%	3	3	46t	4/21	76.2
Dixon	32	22	254	68.8%	0	1	52	5/41	79.4
Leftwich	7	5	42	71.4%	0	0	14	2/7	86.6
Randle El	2	2	42	100.0%	2	0	39t	0/0	158.3
Steelers	479	298	3890	62.2%	22	9	56t	43/289	95.3
Opponents	593	363	3744	61.2%	15	21	67	48/319	73.1

SCOR	ING							
	TD	Ru	Pa	Rt	PAT	FG	2Pt	Pts
Mendenha	II 13	13	0	0	0/0	0/0	0	78
Reed	0	0	0	0	19/19	15/22	0	64
Suisham	0	0	0	0	19/19	14/15	0	61
Wallace	10	0	10	0	0/0	0/0	0	60
Ward	5	0	5	0	0/0	0/0	0	30
Miller	2	0	2	0	0/0	0/0	0	12
Redman	2	0	2	0	0/0	0/0	0	12
Roethlisberg	ger 2	2	0	0	0/0	0/0	0	12
Sanders	2	0	2	0	0/0	0/0	0	12
Woodley	1	0	0	1	0/0	0/0	0	6
Spaeth	1	0	1	0	0/0	0/0	0	6
Keisel	1	0	0	1	0/0	0/0	0	6
Polamalu	1	0	0	1	0/0	0/0	0	6
Brown	1	0	0	1	0/0	0/0	0	6
Moore	0	0	0	0	0/0	0/0	2	4
Steelers	41	15	22	4	38/38	29/37	2	375
Opponents	22	5	15	2	18/19	26/30	1	232
Sacks: Har	rison	10.5	5, Wo	odl	ey 10.0), Farrio	r 6.0	,
Hood 3.0, I	Keise	13.0	, Tim	mor	ns 3.0,	Gay 2.0),	
McFadden 2.0, Worilds 2.0, Eason 1.5, Foote 1.0,								
Hampton 1.0, Madison 1.0, Polamalu 1.0, Taylor 1.0								
Steelers: 4	8.0,	Оррс	nen	ts: 4	13.0			
2-Pt. Conv	ersio	ns: S	iteel	ers	2-2, Op	ponen	ts: 1	3

RUSHING					
	No.	Yds	Avg	Long	TD
Mendenhall	324	1273	3.9	50t	13
Redman	52	247	4.8	23	0
Roethlisberger	34	176	5.2	31	2
Moore	33	99	3.0	18	0
Wallace	5	39	7.8	19	0
Dixon	5	32	6.4	21	0
Batch	7	30	4.3	24	0
Dwyer	9	28	3.1	7	0
Randle El	1	2	2.0	2	0
Ward	1	-2	-2.0	-2	0
Steelers	471	1924	4.1	50t	15
Opponents	333	1004	3.0	24	5
RECEIVI	VG				

KECELVI	ING				
	No.	Yds	Avg	Long	TD
Wallace	60	1257	21.0	56t	10
Ward	59	755	12.8	43	5
Miller	42	512	12.2	36	2
Sanders	28	376	13.4	35	2
Moore	26	205	7.9	29	0
Mendenhall	23	167	7.3	24	0
Randle El	22	253	11.5	34	0
Brown	16	167	10.4	26	0
Spaeth	9	80	8.9	13	1
Redman	9	72	8.0	16t	2
Johnson	4	46	11.5	25	0
Battle	0	0	0	0	0
Steelers	298	3890	13.1	56t	22
Opponents	363	3744	10.3	67	15

INTERCEPTIONS										
	No.	Yds	Avg	Long	TD					
Polamalu	7	101	14.4	45t	1					
Clark	2	34	17.0	23	0					
Harrison	2	2	1.0	2	0					
McFadden	2	-3	-1.5	0	0					
Taylor	2	9	4.5	9	0					
Timmons	2	5	2.5	5	0					
Woodley	2	22	11.0	14t	1					
Keisel	1	79	79.0	79t	1					
Madison	1	-1	-1.0	-1	0					
Steelers	21	248	11.8	79t	3					
Opponents	9	122	13.6	62	1					

PUNTI	NU							
	No.	Yds	Avg	Net	ТВ	In	Lg	В
Sepulveda	56	2550	45.5	39.1	8	16	62	0
Kapinos	14	576	41.1	32.3	2	5	59	0
Suisham	3	115	38.3	34.3	0	1	39	0
Roethlisberge	r 1	35	35.0	15.0	1	0	35	0
Steelers	74	3276	44.3	37.3	11	22	62	0
Opponents	80	3275	40.4	36.4	5	36	67	1
PIINT	:13	IIIRN	S					

FUNT	FORT RETORNS							
	Ret	FC	Yds	Avg	Long	TD		
Brown	19	1	110	5.8	21	0		
Randle El	14	17	56	4.0	15	0		
Sanders	4	1	60	15.0	38	0		
Steelers	37	19	226	6.1	38	0		
Opponents	32	25	294	9.2	38	0		
KICKOFF RETURNS								
	N	lo.	Yds	Avg	Long	TD		

	No.	Yds	Avg	Long	TD
Sanders	25	628	25.1	48	0
Brown	17	397	23.4	89t	1
Redman	4	81	20.3	21	0
Moore	3	47	15.7	17	0
Steelers	49	1153	23.5	89t	1
Opponents	77	1540	20.0	97t	1

FIELD	GOAL	5			
	1-19	20-29	30-39	40-49	50+
Reed	2/2	6/7	5/5	0/4	2/4
Suisham	1/1	4/4	1/1	8/9	0/0
Steelers	3/3	10/11	6/6	8/13	2/4
Opponents	1/1	10/10	10/10	5/8	0/1
Steelers:(5	2G,55N	,36G,34	G,40N)		
(36G,34G,2	5G,27G)(24G)(49N,45N)()	
(22G,39G,1	8G)(19	G,51N)(25G,53G,	46N)	
(22G,26N)()(45G,4	16G,48G	,41G)(45	G,19G)	
(23G,35G,4					
Opponent:(3)
(46N,33G)(39G)(3	9G,23G,	22G,37G,	40G)	
(31G,23G)(51N,45	N)(31G,	36G)(41	G)	
(29G,32G,4	9G)(24	G)()(250	G,34G)(2	7G)(19G)	

• Team Record

2009 FINAL REGULAR-SEASON STATISTICS (Won 9, Lost 7)

Date	W-L	Score	Opponent A	ttendance
9/10	W	13-10/0T	Tennessee	65,110
9/20	L	17-14	at Chicago	62,231
9/27	L	23-20	at Cincinnati	64,538
10/4	W	38-28	San Diego	64,045
10/11	W	28-20	at Detroit	59,333
10/18	W	27-14	Cleveland	64,398
10/25	W	27-17	Minnesota	65,597
11/9	W	28-10	at Denver	76,716
11/15	L	18-12	Cincinnati	65,392
11/22	L	27-24/0T	at Kansas Cit	y 70,261
11/29	L	20-17/0T	at Baltimore	71,314
12/6	L	27-24	Oakland	61,820
12/10	L	13-6	at Cleveland	69,009
12/20	W	37-36	Green Bay	57,452
12/27	W	23-20	Baltimore	64,068
1/3	W	30-24	at Miami	70,102
TE	IM S	TATISTI	CS	
			Pittsburgh (Opponent
Total Fir	st Dov	vns	331	274
Rushing	3		96	70
Passing	,		210	186

	Pittsburgh	Opponent
Total First Downs	331	274
Rushing	96	70
Passing	210	186
Penalty	25	18
3rd Down: Made/Att	80/203	96/227
3rd Down Pct.	39.4%	42.3%
4th Down: Made/Att	8/12	7/10
4th Down Pct.	66.7%	70.0%
Possession Avg.	32:13	27:47
Total Net Yards	5941	4885
Avg. Per Game	371.3	305.3
Total Plays	1014	967
Avg. Per Play	5.9	5.1
Net Yards Rushing	1793	1438
Avg. Per Game	112.1	89.9
Total Rushes	428	372
Net Yards Passing	4148	3447
Avg. Per Game	259.3	215.4
Sacked/Yards Lost	50/348	47/314
Gross Yards	4496	3761
Attempts/Completions	536/351	548/319
Completion Pct.	65.5%	58.2%
Had Intercepted	14	12
Punts/Average	72/42.7	86/42.8
Net Punting Avg.	37.1	37.8
Penalties/Yards	85/769	102/903
Fumbles/Ball Lost	21/11	21/10
Touchdowns	41	37
Rushing	10	7
Passing	28	22
Returns	3	8

SCORE BY PERIOD

	Q1	Q 2	Q3	Q4	OT	Pts
Steelers	81	126	61	97	3	368
Opponents	52	75	56	135	6	324

SIAIIS) [163	l	VVO	n 9,	LOS	τ	/ J		
PASSI	N:									
			Att		Cmp	Yo	is	С	mp%	TD
Roethlisberg	er	5	06		337	432	8	6	6.6%	26
Dixon			26		12	14	15	4	6.2%	1
Batch			2		1	1	.7	5	0.0%	0
Moore			1		1		6	10	0.0%	1
Holmes			1		0		0		0.0%	0
Steelers		5	36		351	449	16	6	5.5%	28
Opponents		5	48		319	376	61	5	8.2%	22
SCORI	N/E									(NH)
	TD	Ru	Pa	Rt	PAT	FG	2Pt	Pts		
Reed	0	0	0		1/41 2			122	Pol	amalu
Mendenhall	8	7	1	0 4	0/0	0/0	0	48	Clar	
Miller	6	0	6	0	0/0	0/0	0	36	Car	
Wallace	6	0	6	0	0/0	0/0	0	36	Farr	
Ward	6	0	6	0	0/0	0/0	0	36	Fox	
Holmes	5	0	5	0	0/0	0/0	0	30	Tay	
Moore	2	0	2	0	0/0	0/0	0	12	_	nsend
Roethlisberger		2	0	0	0/0	0/0	0	12		elers
Carter	1	0	0	1	0/0	0/0	0	6		onen
Dixon	1	1	0	0	0/0	0/0	0	6		
Fox	1	0	0	1	0/0	0/0	0	6	L	PUN
Parker	1	0	1	0	0/0	0/0	0	6		
Spaeth	1	0	1	0	0/0	0/0	0	6	Can	ulveda
Woodley	1	0	0	1	0/0	0/0	0	6		elers
	41		28		1/41 2			368		onents
Opponents :			22		2/32 2			324	opp	unents
Sacks: Wood										PUN
Keisel 3.0, Fa	-									
Carter 1.0, G								lor	Log	an
1.0 Steelers	•						J		Mod	
2-Pt. Conver	sio	ns: S	teel	ers O	0, Opp	ponent	s: 2	-5		mes
					• • • •					rison
RUSHI	M									elers
		No		Yds	Avg	z Lon	g	TD		onen
Mendenhall		242		1108	4.6	•	-	7	-	
Parker		98		389	4.0			0		(I) (F)
Moore		35		118	3.4		5	0		
Roethlisberg	er	40		82	2.1			2	Log	an.
Wallace		5		48	9.6			0	Mod	
Dixon		3		27	9.0			1		nett
Davis		2	,	15	7.5			0		nett lace
Holmes		3		6	2.0		7	0	Dav	
Steelers		428	}	1793	4.2	2 6	0	10		ndenh
0		272		1420	2.0		-	7	14161	ideiill

Holmes	3	6	2.0	7	0
Steelers	428	1793	4.2	60	10
Opponents	372	1438	3.9	37	7
RECEIV	ING				
	No.	Yds	Avg	Long	TD
Ward	95	1167	12.3	54	6
Holmes	79	1248	15.8	57	5
Miller	76	789	10.4	41	6
Wallace	39	756	19.4	60t	6
Mendenhall	25	261	10.4	26	1
Moore	21	153	7.3	19t	2
Parker	6	64	10.7	27t	1
Spaeth	5	25	5.0	9	1
Johnson	2	9	4.5	5	0
Grisham	1	14	14.0	14	0
Sweed	1	5	5.0	5	0
Logan	1	5	5.0	5	0
Steelers	351	4496	12 8	60t	28

Opponents

319 3761 11.8 83t 22

65	.5%	28	14		60t	50/	348	98.1
58.	.2%	22	12		83t	47/	314	83.5
ı	7	NTE	RCEF	7777	NC.			
	-		11.77					
•				No.	Yds	Avg	Long	TD
	Polar	malu		3	17	5.7	16	0
	Clark			3	0	0.0	0	0
	Carte	r		2	53	26.5	48t	1
,	Farri	or		1	18	18.0	18	0
	Fox			1	82	82.0	82t	1
1	Taylo	r		1	20	20.0	20	0
	Town	send		1	-1	-1.0	-1	0

Long

33t

0

17

Int

12 60t

0

0 6t Sack/Lost Rating

0/0 60.6

0/0 79.2

0/0 131.3

0/0

100.5

0.0

50/348

0 1

Opponents

PIINT RETURNS

PUNI	ING							
	No.	Yds	Avg	Net	TB	In	Lg	В
Sepulveda	72	3074	42.7	37.1	4	29	60	0
Steelers	72	3074	42.7	37.1	4	29	60	0
Opponents	86	3684	42.8	37.8	7	28	63	0

189 15.8

398 28.4 94

82t 2

2

12

14

TONT RETORNO						
	Ret	FC	Yds	Avg	Long	TD
Logan	30	15	280	9.3	25	0
Moore	3	9	3	1.0	2	0
Holmes	2	1	6	3.0	3	0
Harrison	1	0	1	1.0	1	0
Steelers	36	25	290	8.1	25	0
Opponents	33	18	325	9.8	55	0

KICKOFF RETURNS					
	No.	Yds	Avg	Long	TD
Logan	55	1466	26.7	83	0
Moore	4	44	11.0	13	0
Burnett	3	23	7.7	13	0
Wallace	1	26	26.0	26	0
Davis	1	13	13.0	13	0
Mendenhall	1	8	8.0	8	0
Spaeth	1	1	1.0	1	0
Steelers	66	1581	24.0	83	0
Opponents	74	1795	24.3	98t	4
ETELD C	DALE				

Reed 1/1 7/7 15/16 4/5 0. Steelers 1/1 7/7 15/16 4/5 0. Opponents 1/1 9/9 4/7 8/9 0. Reed: [326,336] (38N,43N) [196,246,52N) [466] ([(326,396] (396,276) [) [286,336,356,346] (3366] (446] (336,53N) [276,426] (376,346,436) (266,396,386] [226,216,336] Opponents: [37N,318,456] [446] (346,52N) [) [466,466,49N) [) [186] (406)	FIELD	GOAL	.5					
Steelers 1/1 7/7 15/16 4/5 0. Dpponents 1/1 9/9 4/7 8/9 0. Reed:[326,336][380,430][196,246,520][466] ([326,396][396,276]][286,336,355,346] ([366][446][336,530][276,426][376,346,436] ([366][446][336,530][276,426][376,346,436] ([366][446][336,530][276,426][376,346,436] ([366][446][336,530][276,426][446] ([346,52N][1][466,466,490][1[86][406] ([511,236,326,326,326,436][276,226][246,560,296]		1-19	20-29	30-39	40-49	50+		
Opponents 1/1 9/9 4/7 8/9 0. Reed:[326,336](38N,43N)[196,246,52N][466] [(](326,396](396,276)[)[286,336,356,346] (3366][446](336,53N)[276,426][376,346,436] (266,396,386)[226,216,336] Opponents:[37N,318,456][446] (346,52N)[](1466,466,48N)[](186][406] [51N,236,326,326,436][276,226][246,56N,296]	Reed	1/1	7/7	15/16	4/5	0/2		
Redd:[326,336][38N,43N][196,246,52N][466] [(]326,396][396,276][)[286,336,356,346] [366][446][336,53N][276,426][376,346,436] (266,396,386][226,216,336] [0pponents:[37N,318,456][446] [346,52N][][466,466,48N][][186][406] [51N,236,326,326,436][276,226][246,56N,290]	Steelers	1/1	7/7	15/16	4/5	0/2		
[](326,396](396,276)[)(286,336,356,346] (366][446][336,53N](276,426](376,346,436] (266,396,386][226,216,336] Opponents:(37N,318,456](446] (346,52N)[](466,466,49N)[](186](406] (51N,236,326,326,436](276,226](246,56N,29(Opponents	1/1	9/9	4/7	8/9	0/3		
(366)(446)(336,53N)[276,426)(376,346,436) (266,396,386)[226,216,336) Opponents:(37N,318,456)[446) (346,52N)[](466,466,48N)[](186)(406) (51N,236,326,326,436)[276,226][246,56N,296	Reed:(32G,3	3G)(3	8N,43N)	(19G,240	G,52N)(4	6G)		
(266,396,386)(226,216,336) Opponents:(37N,31B,456)(446) (346,52N)()(466,466,49N)()(186)(406) (51N,236,326,326,436)(276,226)(246,56N,29(()(32G,39G)	(39G,2	27G)()(2	8G,33G,3	5G,34G)			
Opponents:(37N,31B,45G)[44G) (34G,52N)[)[46G,46G,49N](](18G)[40G) (51N,23G,32G,32G,43G][27G,22G](24G,56N,29C	(36G)(44G)	(33G,5	3N)(27G	,42G)(3	7G,34G,43	3G)		
(34G,52N)()(46G,46G,49N)()(18G)(40G) (51N,23G,32G,32G,43G)(27G,22G)(24G,56N,29G	(266,396,38	3G)(22	G,21G,3	3G)				
(51N,23G,32G,32G,43G)(27G,22G)(24G,56N,29G	Opponents:	37N,3	1B,45G)	(44G)				
	(34G,52N)()(46G,46G,49N)()(18G)(40G)							
(48G,43G)(29G,29G)(34N)(27G,35G)(25G)	[51N,23G,32G,32G,43G](27G,22G)(24G,56N,29G)							
	(48G,43G)(2	29G,29	G)(34N)	(27G,350	G)(25G)			

[•] Team Record

2008 FINAL REGULAR-SEASON STATISTICS (Won 12, Lost 4)

SCI	(ED	ULE		
Date	W-L	Score	Opponent	Attendance
9/7	W	38-17	Houston	64,001
9/14	W	10-6	at Cleveland	73,048
9/21	L	15-6	at Philadelphia	69,144
9/29	W	23-20/0T	Baltimore	64,038
10/5	W	26-21	at Jacksonville	65,908
10/19	W	38-10	at Cincinnati	65,860
10/26	L	21-14	N.Y. Giants	64,991
11/3	W	23-6	at Washington	90,512
11/9	L	24-20	Indianapolis	64,043
11/16	W	11-10	San Diego	62,051
11/20	W	27-10	Cincinnati	59,854
11/30	W	33-10	at New England	68,756
12/7	W	20-13	Dallas	60,594
12/14	W	13-9	at Baltimore	71,502
12/21	L	31-14	at Tennessee	69,143
12/28	W	31-0	Cleveland	63,553

TEAM OTATIOT	TOO	
TEAM STATIST	165	
	Pittsburgh	Opponent
Total First Downs	290	240
Rushing	93	73
Passing	179	149
Penalty	18	18
3rd Down: Made/Att	92/224	71/226
3rd Down Pct.	41.1%	31.4%
4th Down: Made/Att	3/12	10/21
4th Down Pct.	25.0%	47.6%
Possession Avg.	31:29	28:31
Total Net Yards	4991	3795
Avg. Per Game	311.9	237.2
Total Plays	1015	974
Avg. Per Play	4.9	3.9
Net Yards Rushing	1690	1284
Avg. Per Game	105.6	80.3
Total Rushes	460	390
Net Yards Passing	3301	2511
Avg. Per Game	206.3	156.9
Sacked/Yards Lost	49/306	51/350
Gross Yards	3607	2861
Attempts/Completions	506/303	533/301
Completion Pct.	59.9%	56.5%
Had Intercepted	15	20
Punts/Average	78/39.8	91/42.5
Net Punting Avg.	35.6	38.5
Penalties/Yards	95/812	91/801
Fumbles/Ball Lost	28/10	22/9
Touchdowns	38	21
Rushing	16	7
Passing	19	12
Returns	3	2

SCORE B	Y PER.	IOD				
	Q1	Q 2	Q3	Q4	OT	Pts
Steelers	47	106	87	104	3	347
Opponents	54	65	29	75	0	223

PASSING									
	Att	Cmp	Yds	Cmp%	TD	Int	Long	Sack/Lost	Rating
Roethlisberger	469	281	3301	59.9%	17	15	65t	46/284	80.1
Leftwich	36	21	303	58.3%	2	0	50	3/22	104.3
Dixon	1	1	3	100.0%	0	0	3	0/0	79.2
Steelers	506	303	3607	59.9%	19	15	65t	49/306	81.8
Opponents	533	301	2861	56.5%	12	20	65t	51/350	63.4

Opponents			533		301	28	ρı	56
SCORI	M:							
	TD	Ru	Pa	Rt	PAT	FG	2Pt	Pts
Reed	0	0	0	0	36/37	27/31	0	117
Ward	7	0	7	0	0/0	0/0	0	42
Moore	6	5	1	0	0/0	0/0	0	36
Holmes	5	0	5	0	0/0	0/0	0	30
Parker	5	5	0	0	0/0	0/0	0	30
Russell	3	3	0	0	0/0	0/0	0	18
Washington	3	0	3	0	0/0	0/0	0	18
Miller	3	0	3	0	0/0	0/0	0	18
Roethlisberge	r 2	2	0	0	0/0	0/0	0	12
Carter	1	0	0	1	0/0	0/0	0	6
Leftwich	1	1	0	0	0/0	0/0	0	6
Woodley	1	0	0	1	0/0	0/0	0	6
Townsend	1	0	0	1	0/0	0/0	0	6
J.Harrison	0	0	0	0	0/0	0/0	0	2
Steelers	38	16	19	3	36/37	27/31	0	347
Opponents	21	7	12	2	21/21	24/27	0	223
Sacks: J. Ha	rris	on 1	6.0,1	Noo	dley 1	1.5, Aa.	Smit	th
5.5, Timmor	ıs 5.	0, Fa	rrio	3.5	, Kirscl	hke 2.0	, Foo	te
1.5, Eason 1	L.5, I	Keise	el 1.0), Ha	amptor	1.0, Fr	azie	r 1.0,
McFadden 1	.0, I	loke	0.5					
Steelers: 51	.0,	Орро	nen	ts: 4	49.0			

Steelers: 51.0, Opponents: 49.0 2-Pt. Conversions: Steelers 0-1, Opponents: 0-0

RUSHING	;				
	No.	Yds	Avg	Long	TD
Parker	210	791	3.8	34t	5
Moore	140	588	4.2	32t	5
Roethlisberger	34	101	3.0	17	2
Russell	28	77	2.8	15	3
Mendenhall	19	58	3.1	12	0
C. Davis	12	35	2.9	11	0
Washington	5	18	3.6	8	0
Holmes	2	9	4.5	10	0
Leftwich	4	7	1.8	8t	1
Davenport	2	5	2.5	3	0
Ward	1	4	4.0	4	0
Berger	1	0	0.0	0	0
Dixon	2	-3	-1.5	-1	0
Steelers	460	1690	3.7	34t	16
Opponents	390	1284	3.3	41	7
RECETVI	V.C				

RECEIVI	VG				
	No.	Yds	Avg	Long	TD
Ward	81	1043	12.9	49	7
Holmes	55	821	14.9	48	5
Miller	48	514	10.7	22	3
Washington	40	631	15.8	65t	3
Moore	40	320	8.0	25	1
Spaeth	17	136	8.0	13	0
Sweed	6	64	10.7	17	0
C. Davis	5	27	5.4	14	0
McHugh	3	24	8.0	15	0
Parker	3	13	4.3	5	0
Mendenhall	2	17	8.5	11	0
Baker	1	6	6.0	6	0
Russell	1	-2	-2.0	-2	0
Roethlisberger	1	-7	-7.0	-7	0
Steelers	303	3607	11.9	65t	19
Opponents	301	2861	9.5	65t	12

INTERC	EPTIO	NS			
	No.	Yds	Avg	Long	TD
Polamalu	7	59	8.4	23	0
Carter	3	64	21.3	32t	1
Townsend	2	27	13.5	25t	1
McFadden	2	0	0.0	0	0
Timmons	1	89	89.0	89	0
J. Harrison	1	33	33.0	33	0
Gay	1	12	12.0	12	0
Woodley	1	6	6.0	6	0
Clark	1	0	0.0	0	0
Taylor	1	0	0.0	0	0
Steelers	20	290	14.5	89	2
Opponents	15	234	15.6	83t	2
DUNTTN	c				

TNO							
No.	Yds	Avg	Net	TB	In	Lg	В
66	2728	41.3	36.4	4	19	61	0
12	379	31.6	31.3	0	4	43	0
78	3107	39.8	35.6	4	23	61	0
90	3868	42.5	38.5	6	28	64	1
	No. 66 12 78	No. Yds 66 2728 12 379 78 3107	No. Yds Avg 66 2728 41.3 12 379 31.6 78 3107 39.8	No. Yds Avg Net 66 2728 41.3 36.4 12 379 31.6 31.3	No. Yds Avg Net TB 66 2728 41.3 36.4 4 12 379 31.6 31.3 0 78 3107 39.8 35.6 4	No. Yds Avg Net TB In 66 2728 41.3 36.4 4 19 12 379 31.6 31.3 0 4 78 3107 39.8 35.6 4 23	No. Yds Avg Net TB In Lg 66 2728 41.3 36.4 4 19 61 12 379 31.6 31.3 0 4 43 78 3107 39.8 35.6 4 23 61

PUNT F	RETU	RNS				
	Ret	FC	Yds	Avg	Long	TD
Holmes	34	7	226	6.6	35	0
Moore	6	12	21	3.5	12	0
Sweed	1	0	0	0.0	0	0
Steelers	41	19	247	6.0	35	0
Opponents	40	17	247	6.2	46	0

KTCKOFF	KEIL	IKNS			
	No.	Yds	Avg	Long	TD
Russell	16	371	23.2	43	0
Davenport	10	217	21.7	27	0
Moore	10	185	18.5	24	0
Mendenhall	6	115	19.2	27	0
C. Davis	6	106	17.7	24	0
Carter	1	16	16.0	16	0
Spaeth	1	3	3.0	3	0
Steelers	50	1013	20.3	43	0
Opponents	71	1357	19.1	40	0
_					

FIELD	GOAI	S			
	1-19	20-29	30-39	40-49	50+
Reed	1/1	9/9	8/9	8/10	1/2
Steelers	1/1	9/9	8/9	8/10	1/2
Opponents	0/0	11/12	9/9	4/5	0/1
Reed: (44G)	(48G)(37G,53G	(49G,19	G,46G)	
	> 4				

[386,236][216][356][426,246][51N,216,416,326] [376,386][206,256,206,40N,456][45N,246,416] [316,306][33N][226]

Opponents: (346) (316,386) (316,316) (336,206) ()(266) (266,356,256,246) (446,436) (366) (420,226) (266) (296,27N) (446,336) (286,266,286) (426) (53N)

2007 FINAL REGULAR-SEASON STATISTICS (Won 10, Lost 6)

SCI	HED	ULE						SCOR	ING								INTER	CE	πι	INS			
Date	W-L	Score	Oppon	ent	ļ	Attenda	ance		TD	Ru	Pa	Rt	PAT	FG 2	Pt	Pts			No.	Yds	Av	g Long	g TD
9/9	W	34-7	at Clev	eland	ı	73	,089	Reed	0	0	0	0 44	1/44 2	3/25	0	113	Taylor		3	56			t 1
9/16	W	26-3	Buffalo)		64	,307	Holmes	8	0	8	0	0/0	0/0	1	50	An. Smith		2	50			
9/23	W	37-16	San Fra	ancis	со	64	,313	Ward	7	0	7	0	0/0	0/0	1	44	Townsend		2	44	22.1	0 23	3 0
9/30	L	21-14	at Arizo				,844	Davenport	7	5	2	0	0/0	0/0	0	42	McFadden		1	50			
10/7	W	21-0	Seattle				,478	Miller	7	0	7	0	0/0	0/0	0	42	Harrison		1	20			
10/21	L	31-28	at Den				,038	Washingto		0	5	0	0/0	0/0	0	30	Foote		1	14			
10/28	W	24-13	at Cinc		i		,188	Spaeth	3	0	3	0	0/0	0/0	0	18	Farrior		1	C			
11/5	W	38-7	Baltim				,457	Parker	2	2	0	0	0/0	0/0	0	12	Steelers		11	234			
11/11	W	31-28	Clevela				,781	Roethlisberg		2	0	0	0/0	0/0	0	12	Opponents		14	110	7.9	9 29	9 0
11/18		19-16/0T		Jets			,659	Taylor	1	0	0	1	0/0	0/0	0	6	PUNT	ING					
11/26	W	3-0	Miami				,704	Wilson	1	0	_	0	0/0	0/0	0	6				_			_
12/2	W	24-10 34-13	Cincin				,842	Rossum	1	0	0	1	0/0	0/0	0	6		No.	Yds	Avg	Net	TB In	•
12/9 12/16	L	29-22	at New	_			756	Tuman McFadden	1	0	0	1	0/0	0/0	0	6	Sepulveda	68	2880	42.4	37.9	2 28	
12/16	W	41-24	Jackso at St. L		2		,793 ,705	Steelers	46	9	34		0/0 1 /44 2			6 393	Steelers	68	2880	42.4	37.9	2 28	
12/20	I	27-21	at Balti				,705	Opponents		6	22		/44 2			269	Opponents	82	3525	43.0	38.6	6 25	66 (
12/30		21-21	al Daili	illiore		7.1	,333	Sacks: J. H								209	PUNT	RET	URI	IS			
TEA	IM S	STATIS	TICS					Haggans 4						-		2 በ							
			Pitts	burgi	h	Oppon	ent	Keisel 2.0,									Rossum	Re 3		8 23		vg Lon .4 4	
Total Fir	et Do	wne		98		249		0.5, Carter									Wilson		ь 2	1 1			9 L
Rushing		WIIIS		08		74	,	2-Pt. Conv								-1			2 1	- '			0 (
Passing	-			79		158	3						-, -,			_	Gay Steelers	3		9 23		.u .1 4	
Penalty	•			11		17	•	RUSH	MNE								Opponents	3		4 26		.6 73	
3rd Dov	vn: Ma	ade/Att		3/220		87/2	15	_		No).	Yds	Avg	Long	,	TD	opponents	3	1 1	4 200		.o r	
3rd Dov				5.8%		40.5		Parker		32		1316	4.1	32	-	2	KICKO)FF	RET	URNS			
4th Dow		-		/13		6/1		Davenport		10	- '	499	4.7	45		5							- 70
4th Dow				3.8%		31.6		Roethlisbe	rger	3		204	5.8	30		2	D		No.	Yds 885			•
Possess				3:18		26:4		Davis	.60.	1		68	4.0	17		0	Rossum		38 7				-
Total Ne		-		239		426		Wilson			2	37	18.5	37		0	Davenport Reid		6	123			
Avg. Per				27.4		266.		Russell			7	21	3.0	8	3	0	Eason		1	10			
Total Pla				000		933	3	Holmes			5	17	3.4	1:	L	0	Steelers		52	1145			
Avg. Per	-			5.2		4.6		Ward			3	11	3.7	- 7		0	Opponents		73	1647			
Net Yard	-	shing		168		143		Kreider			1	2	2.0	- 2	2	0	opponents		7.3	1047	22.	5 100	
Avg. Per				35.5		89.9		Washingto	n		1	0	0.0	(0	FIELD	GO.	ALS				
Total Ru			5	11		361		Batch		1	2	-7	-0.6	()	0		1-1	0 20	0-29 3	0-39	40-49	50+
Net Yard	ds Pas	ssing	30	071		282	4	Steelers		51	1	2168	4.2	45	5	9	Reed	0/			0/10	40-49	
Avg. Per	Gam	e	19	1.9		176	.5	Opponents	3	36	1	1438	4.0	38	3	6	Steelers	0/	-		0/10	4/5	
Sacked			47	/347		36/2	43										Opponents	1/	-	8/8	5/5	2/4	
Gross Ya	ards		34	418		306	7	RECE	IVI	NG							Reed: (266						2/4
Attempt	ts/Cor	mpletions	442	2/282		536/2	92			No).	Yds	Avg	Long	2	TD	(36G,49G,3						suc)
Comple	tion F	ct.	63	3.8%		54.5	%	Ward		7		732	10.3	25		7	(376,336,4						300)
Had Inte	ercep	ted	1	14		11		Holmes		5	2	942	18.1	83		8	(21G,29G)	٠١١٥٥	++14,2	40)(21	.0)(23	0,440)	
Punts/A	verag	je .	68/	42.4		82/43	3.0	Miller		4	7	566	12.0	29	3	7	Opponents:	(246	:)(35	E 55E E	ເກຣາເຣ	วท)เขต	c)
Net Pun	ting A	lvg.	3	7.9		38.0	6	Washingto	n	2	9	450	15.5	40)	5	(31G,20G)(
Penaltie	es/Yar	ds	80/	/651		73/5	56	Parker		2	3	164	7.1	22	2	0	(48N,42G,2						.0,
Fumble	s/Bal	Lost	2	1/8		30/1	.4	Wilson		1	8	207	11.5	18	3	1			500,	020)(2	00,01	٠,	
Touchdo	owns		4	46		31		Davenport		1	8	184	10.2	32	t	2	• Team Red	cord					
Rushing	g			9		6		Davis		1	2	49	4.1	10)	0							
Passing				34		22		Spaeth			5	34	6.8	13	t	3							
Returns	;			3		3		Reid			4	54	13.5	25	5	0							
eci	ane	BY PER	TOD					Kreider			1	15	15.0	15	5	0							
360	////-	DY PER	HUD					Haynes			1	12	12.0	17	2	0							
		Q1	-	Q3	Q4		Pts	Tuman			1	9	9.0	9	•	1							
Steelers		75					393	Steelers		28		3418	12.1	83		34							
Oppone	ents	67	78	70	51	. 3	269	Opponents	3	29	2 :	3067	10.5	63	t	22							
PAS	SSI	VG																					
		At	t C	mp		Yds	Cm	p% TD	ı	nt	Lo	ng	Sack	/Lost	Ra	ating							
Roethlis	sberg	er 40	4 7	264	3	3154	65.	3% •32		11		83	47	/347	•1	.04.1							
Batch		3	6	17		232	47.	2% 2		3		59t		0/0		52.1							
Sepulve	eda		1	1		32	100.0	0% 0		0		32		0/0	1	18.8							
Parker			1	0		0	0.0	0% 0		0		0		0/0		39.6							
Wilson			0	0		0	0.0	0% 0		0		0		0/0		0.0							
Canalan																							

Steelers

Opponents

 63.8%

54.5%

63t 47/347

36/243 76.5

99.9

Avg Long

49 0

39

51 17.0

39 13.0

40 24 E TD

0

1

2006 FINAL REGULAR-SEASON STATISTICS (Won 8, Lost 8)

SCORING

SCI	(ED	ULE		
Date	W-L	Score	Opponent	Attendance
9/7	W	28-17	Miami	64,927
9/18	L	9-0	at Jacksonville	67,164
9/24	L	28-20	Cincinnati	64,922
10/8	L	23-13	at San Diego	67,837
10/15	W	45-7	Kansas City	64,727
10/22	L	41-38/0T	at Atlanta	71,151
10/29	L	20-13	at Oakland	62,385
11/5	L	31-20	Denver	64,661
11/12	W	38-31	New Orleans	61,911
11/19	W	24-20	at Cleveland	73,296
11/26	L	27-0	at Baltimore	70,946
12/3	W	20-3	Tampa Bay	59,843
12/7	W	27-7	Cleveland	55,246
12/17	W	37-3	at Carolina	73,798
12/24	L	31-7	Baltimore	63,224
12/31	W	23-17/0T	at Cincinnati	66,049

ance		ıυ	ĸu	ra	κτ	PAI	FG	2Pt	rts
,927	Reed	0	0	0	0	41/41	20/27	0	101
,164	Parker	16	13	3	0	0/0	0/0	0	96
,922	Ward	6	0	6	0	0/0	0/0	0	36
,837	Miller	5	0	5	0	0/0	0/0	0	30
,727	Washington	4	0	4	0	0/0	0/0	0	24
,151	Holmes	3	0	2	1	0/0	0/0	0	18
,385	Davenport	2	1	1	0	0/0	0/0	0	12
,661	Roethlisberger	2	2	0	0	0/0	0/0	0	12
,911	Porter	1	0	0	1	0/0	0/0	0	6
,296	Tuman	1	0	1	0	0/0	0/0	0	6
,946	Wallace	1	0	0	1	0/0	0/0	0	6
,843	Wilson	1	0	1	0	0/0	0/0	0	6
,246	Steelers	42	16	23	3	41/41	20/27	0	353
,798	Opponents	36	9	21	6	36/36	21/27	0	315
,224	Sacks: Porte	er 7.1), Ha	igga	ns 6	6.0, Kei	sel 5.5,	Aa.	
,049	Smith 4.5, F	arrio	r 4.0	, Fo	ote	4.0, Ca	rter 2.0		
	Kirschke 2.0), To	vnse	end a	2.0,	Brown	1.0,		
	Polamalu 1.	O S 1	eele	ers: 3	39.0	O, Oppo	nents:	49.0)
ent	2-Pt. Conve	rsio	ns: S	teel	ers	0-0, O _l	pponen	ts: 0	-0

TD Ru Pa Rt PAT

FG 2Pt Pts

Reid

Taylor

Steelers

Opponents

McFadden

PUNTIN	c				
Opponents	23	441	19.2	100t	3
Steelers	20	272	13.6	49	2
Clark	1	-1	-1.0	-1	0
Haggans	1	0	0.0	0	0
Farrior	1	1	1.0	1	0
Foote	1	11	11.0	11	0
Kriewaldt	1	12	12.0	12	0
Wallace	1	30	30.0	30t	1
Townsend	2	6	3.0	6	0
Taylor	2	34	17.0	34	0
An. Smith	2	40	20.0	20	0
Porter	~	49	24.5	421	1

INTERCEPTIONS

No. Yds

3

3

TEAM STATISTICS

_	Pittsburgh	Opponent
Total First Downs	327	269
Rushing	100	72
Passing	201	176
Penalty	26	21
3rd Down: Made/Att	93/217	86/219
3rd Down Pct.	42.9	39.3
4th Down: Made/Att	10/21	6/12
4th Down Pct.	47.6	50.0
Possession Avg.	31:13	28:47
Total Net Yards	5725	4805
Avg. Per Game	357.8	300.3
Total Plays	1041	976
Avg. Per Play	5.5	4.9
Net Yards Rushing	1992	1412
Avg. Per Game	124.5	88.3
Total Rushes	469	408
Net Yards Passing	3733	3393
Avg. Per Game	233.3	212.1
Sacked/Yards Lost	49/293	39/226
Gross Yards	4026	3619
Att./Completions	523/312	529/319
Completion Pct.	59.7	60.3
Had Intercepted	23	20
Punts/Average	65/41.3	86/43.8
Net Punting Avg.	65/36.7	86/38.0
Penalties/Yards	69/611	104/862
Fumbles/Ball Lost	27/14	16/9
Touchdowns	42	36
Rushing	16	9
Passing	23	21
Returns	3	6

RUSHING No. Yds Avg Long 337 1494 44

RECEIVING								
Opponents	408	1412	3.5	72t	9			
Steelers	469	1992	4.2	76	16			
McFadden	1	-2	-2.0	-2	0			
Kreider	1	5	5.0	5	0			
Washington	3	8	2.7	8	0			
Holmes	1	13	13.0	13	0			
Wilson	2	14	7.0	14	0			
Batch	13	15	1.2	12	0			
Kuhn	2	18	9.0	16	0			
Ward	2	30	15.0	21	0			
Haynes	15	78	5.2	13	0			
Roethlisberger	32	98	3.1	20	2			
Davenport	60	221	3.7	48	1			
raikei	SSI	1494	4.4	7.0	13			

16	Hol
9	Мо
	Tay
	Col
TD	Kir
6	Rei
2	Wil
1	Ste
4	Ор
5	
3	
0	
1	Rei
0	Ste
1	Ор
0	Re
0	28
	9 TD 6 2 1 4 5 3 0 1 0

Clark			1		-1	-1.	U	-1		U
Steelers		20)	27	2	13.	6	49		2
Opponents		2	3	44	1	19.	2	100t		3
PUNT.	INE									
	No.	Yd	s	Avg	١	let	ТВ	In	Lg	В
Gardocki	65	268	7 4	11.3	36	5.7	4	11	56	0
Steelers	65	268	7 4	11.3	36	5.7	4	11	56	0
Opponents	86	376	9 4	13.8	38	3.0	11	31	67	1
PUNT	RE	(I):	N.	;						
	R	et	FC	Y	ds	A	vg	Long	3	TD
Holmes	- 2	26	21	26	64	10	1.2	65	t	1
Colclough		4	0		6	1	5	3	3	0
Wilson		2	1		4	2	0.9	- 3	3	Ω

	No.	Yds	Avg	Long	TD
Davenport	21	448	21.3	40	0
Holmes	18	436	24.2	42	0
Morey	8	202	25.3	76	0
Taylor	4	72	18.0	23	0
Colclough	1	26	26.0	26	0
Kirschke	1	0	0.0	0	0
Reid	1	19	19.0	19	0
Wilson	1	11	11.0	11	0
Steelers	55	1214	22.1	76	0
Opponents	70	1570	22.4	92t	1

SCORE BY PERIOD

	Q1	Q2	Q3	Q4	OT	Pts
Steelers	66	107	58	116	6	353
Opponents	49	98	65	100	3	315

	No.	Yds	Avg	Long	TD
Ward	74	975	13.2	70t	6
Holmes	49	824	16.8	67t	2
Wilson	37	504	13.6	38t	1
Washington	35	624	17.8	49t	4
Miller	34	393	11.6	87t	5
Parker	31	222	7.2	25t	3
Haynes	18	95	5.3	16	0
Davenport	15	193	12.9	32	1
Kreider	8	62	7.8	15	0
Tuman	7	73	10.4	21	1
Morey	2	29	14.5	15	0
Young	1	17	17.0	17	0
Kuhn	1	15	15.0	15	0
Steelers	312	4026	12.9	87t	23
Opponents	319	3619	11.3	66t	21

FIELD (Η	1/:	LS		

1 Ω 11 11.0 11 0

1

34 22 285 8.4 65t 1

38 10 219 5.8 47 0

KICKOFF RETURNS

0 0 0.0 0 0

	1-19	20-29	30-39	40-49	50+
Reed	1/1	6/7	8/11	4/7	1/1
Steelers	1/1	6/7	8/11	4/7	1/1
Opponents	1/1	8/8	9/11	3/5	0/2
Reed: (44N) 28N) (28G) 35N) (43G)	(29G, 3 (50G, 3	39G) (40	N, 46G, 2	9G) (32G	,
45G, 26G) (3	35G)				

Opponents: (26G) (31G, 32G, 42G) (28G, 33G, 22G) (25G, 52N, 32G) (19G, 41G) (32G) (20G, 32N] (44N, 23G, 35G) (37G, 40G) (27G) (40N) (50N, 37G) (26G) (34G, 39N)

• Team Record

PASSING									
	Att	Cmp	Yds	Cmp%	TD	Int	Long	Sack/Lost	Rating
Roethlisberger	469	280	3513	59.7	18	23	67t	46/280	75.4
Batch	53	31	492	58.5	5	0	87t	3/13	121.0
Wilson	1	1	21	100.0	0	0	21	0/0	118.8
Steelers	523	312	4026	59.7	23	23	87t	49/293	80.2
Opponents	529	319	3619	60.3	21	20	66t	39/226	78.3

Passing

2005 FINAL REGULAR-SEASON STATISTICS (Won 11, Lost 5)

Date	W-L	Score	Opponent	Attendance
9/11	W	34-7	Tennessee	62,931
9/18	W	27-7	at Houston	70,742
9/25	L	23-20	New England	64,868
10/10	W	24-22	at San Diego	68,537
10/16	L	23-17/0T	Jacksonville	63,891
10/23	W	27-13	at Cincinnati	66,104
10/31	W	20-19	Baltimore	64,178
11/6	W	20-10	at Green Bay	70,607
11/13	W	34-21	Cleveland	63,491
11/20	L	16-13/0T	at Baltimore	70,601
11/28	L	26-7	at Indianapolis	57,442
12/4	L	38-31	Cincinnati	63,044
12/11	W	21-9	Chicago	61,237
12/18	W	18-3	at Minnesota	64,136
12/24	W	41-0	at Cleveland	73,136
1/1	W	35-21	Detroit	63,794

IEAM STAILST	169	
	Pittsburgh	Opponent
Total First Downs	297	275
Rushing	120	75
Passing	144	179
Penalty	33	21
3rd Down: Made/Att	68/192	92/232
3rd Down Pct.	35.4%	39.7%
4th Down: Made/Att	5/12	6/17
4th Down Pct.	41.7%	35.3%
Possession Avg.	31:16	28:44
Total Net Yards	5149	4544
Avg. Per Game	321.8	284.0
Total Plays	960	998
Avg. Per Play	5.4	4.6
Net Yards Rushing	2223	1376
Avg. Per Game	138.9	86.0
Total Rushes	549	402
Net Yards Passing	2926	3168
Avg. Per Game	182.9	198.0
Sacked/Yards Lost	32/178	47/312
Gross Yards	3104	3480
Attempts/Completions	379/228	549/315
Completion Pct.	60.2%	57.4%
Had Intercepted	14	15
Punts/Average	69/41.7	80/43.3
Net Punting Avg.	34.5	34.7
Penalties/Yards	99/876	120/1031
Fumbles/Ball Lost	22/9	30/15
Touchdowns	45	27
Rushing	21	10

SCORE BY PERIOD							
	Q1	Q2	Q3	Q4	OT	Pts	
Steelers	99	121	103	66	0	389	
Opponents	78	49	54	68	9	258	

21

15 3 2

SCOR.	INE							
	TD	Ru	Pa	Rt	PAT	FG	2Pt	Pts
Reed	0	0	0	0	45/45	24/29	0	117
Ward	11	0	11	0	0/0	0/0	0	66
Bettis	9	9	0	0	0/0	0/0	0	54
Miller	6	0	6	0	0/0	0/0	0	36
Parker	5	4	1	0	0/0	0/0	0	30
Randle El	3	0	1	2	0/0	0/0	0	18
Roethlisberge	er 3	3	0	0	0/0	0/0	0	18
Haynes	3	3	0	0	0/0	0/0	0	18
Morgan	2	0	2	0	0/0	0/0	0	12
Staley	1	1	0	0	0/0	0/0	0	6
Polamalu	1	0	0	1	0/0	0/0	0	6
Batch	1	1	0	0	0/0	0/0	0	6
Foote	0	0	0	0	0/0	0/0	0	2
Steelers	45	21	21	3	45/45	24/29	0	389
Opponents	27	10	15	2	24/25	24/30	0	258
Sacks: Porter 10.5, Haggans 9.0, Von Oelhoffen 3.5,								
Polamalu 3.0, Townsend 3.0, Foote 3.0, Keisel 3.0,								
Harrison 3.0								
Kirschke 1.	Πſa	rter '	1 N I	raz	ier1∩	Colclos	ıah 1	n

Steelers: 47.0, Opponents: 32.0 2-Pt. Conversions: Steelers 0-0, Opponents: 0-1

RUSHING					
	No.	Yds	Avg	Long	TD
Parker	255	1202	4.7	80t	4
Bettis	110	368	3.3	39	9
Haynes	74	274	3.7	20	3
Staley	38	148	3.9	17	1
Randle El	12	73	6.1	43	0
Roethlisberger	31	69	2.2	13	3
Batch	11	30	2.7	15	1
Maddox	8	26	3.3	16	0
Kreider	3	21	7.0	12	0
Ward	3	10	3.3	7	0
Herron	3	2	0.7	1	0
Wilson	1	0	0.0	0	0
Steelers	549	2223	4.0	80t	21
Opponents	402	1376	3.4	36	10
RECEIVII	VG				
	No.	Yds	Avg	Long	TD
Ward	69	975	14.1	85t	11
Miller	39	459	11.8	50	6

Ward 69 9.75 14.1 Miller 39 459 11.8 Randle El 35 558 15.9 Wilson 26 451 17.3 Parker 18 218 12.1 Haynes 11 113 10.3 Morgan 9 150 16.7 Kreider 7 43 6.1 Staley 6 34 5.7 Bettis 4 40 10.0 Tuman 3 57 19.0	85t 50 63t 46	11 6 1
Randle El 35 558 15.9 Wilson 26 451 17.3 Parker 18 218 12.1 Haynes 11 113 10.3 Morgan 9 150 16.7 Kreider 7 43 6.1 Staley 6 34 5.7 Bettis 4 40 10.0	63t	
Wilson 26 451 17.3 Parker 18 218 12.1 Haynes 11 113 10.3 Morgan 9 150 16.7 Kreider 7 43 6.1 Staley 6 34 5.7 Bettis 4 40 10.0		1
Parker 18 218 12.1 Haynes 11 113 10.3 Morgan 9 150 16.7 Kreider 7 43 6.1 Staley 6 34 5.7 Bettis 4 40 10.0	40	
Haynes 11 113 10.3 Morgan 9 150 16.7 Kreider 7 43 6.1 Staley 6 34 5.7 Bettis 4 40 10.0	40	0
Morgan 9 150 16.7 Kreider 7 43 6.1 Staley 6 34 5.7 Bettis 4 40 10.0	48	1
Kreider 7 43 6.1 Staley 6 34 5.7 Bettis 4 40 10.0	18	0
Staley 6 34 5.7 Bettis 4 40 10.0	31t	2
Bettis 4 40 10.0	9	0
	9	0
Tuman 3 52 19 0	16	0
14111411	27	0
Kranchick 1 6 6.0	6	0
Steelers 228 3104 13.6	85t	21
Opponents 315 3480 11.0	80t	15

PASSING									
	Att	Cmp	Yds	Cmp%	TD	Int	Long	Sack/Lost	Rating
Roethlisberger	268	168	2385	62.7%	17	9	85t	23/129	98.6
Maddox	71	34	406	47.9%	2	4	32	8/43	51.7
Batch	36	23	246	63.9%	1	1	43	1/6	81.5
Randle El	3	3	67	100.0%	1	0	51t	0/0	158.3
Gardocki	1	0	0	0.0%	0	0	0	0/0	39.6
Steelers	379	228	3104	60.2%	21	14	85t	32/178	89.4
Opponents	549	315	3480	57.4%	15	15	80t	47/312	74.0

INTERCE	INTERCEPTIONS									
	No.	Yds	Avg	Long	TD					
Норе	3	60	20.0	55	0					
Polamalu	2	42	21.0	36	0					
Townsend	2	26	13.0	26	0					
Porter	2	9	4.5	9	0					
Harrison	1	25	25.0	25	0					
Colclough	1	14	14.0	14	0					
Carter	1	3	3.0	3	0					
Smith	1	0	0.0	0	0					
McFadden	1	0	0.0	0	0					
Taylor	1	0	0.0	0	0					
Steelers	15	179	11.9	55	0					
Opponents	14	194	13.9	41t	1					
PUNTING	i									

	No.	Yds	Avg	Net	ТВ	In	Lg	В
Gardocki	67	2803	41.8	34.7	7	22	65	0
Roethlisberge	r 2	72	36.0	26.0	1	1	39	0
Steelers	69	2875	41.7	34.5	8	23	65	0
Opponents	80	3463	43.3	34.7	11	19	58	0

PUNT R	RETU	RNS				
	Ret	FC	Yds	Avg	Long	TD
Randle El	44	12	448	10.2	81t	2
Taylor	1	0	19	19.0	19	0
lwuoma	1	0	3	3.0	3	0
Harrison	0	1	0	0	0	0
Steelers	46	13	470	10.2	81t	2
Opponents	37	12	336	9.1	36	0

KICKOFF RETURNS								
	No.	Yds	Avg	Long	TD			
Morgan	23	583	25.3	74	0			
Colclough	22	473	21.5	63	0			
Taylor	3	59	19.7	24	0			
Wilson	3	53	17.7	29	0			
Keisel	2	23	11.5	12	0			
Randle El	1	16	16.0	16	0			
Kreider	1	3	3.0	3	0			
Harrison	1	-2	-2.0	-2	0			
Steelers	56	1208	21.6	74	0			
Opponents	77	1685	21.9	94	0			

FIELD	GU/AI	.5				
	1-19	20-29	30-39	40-49	50+	
Reed	0/0	9/9	9/9	6/9	0/2	
Steelers	0/0	9/9	9/9	6/9	0/2	
Opponents	0/0	8/8	5/8	11/13	0/1	
Reed: (44G,	27G) (37G, 350	G) (33G, S	52N, 24G))	
(40G) (29G,	46N) (27G, 39	G) (42G,	37G) (32I	G,	
24G, 51B) (4	42G, 33	3G, 44B)	(44G, 37	G) (41N)		
(23G) (21G,	41G, 2	6G) (26	G, 31G)			
Opponents:	(47N)	() (53N,	48G, 35	G, 43G) (3	34G,	
32G, 41G) (23G) (30N, 26G, 39G) (22G, 43N, 40G,						
49G, 47G), [40G, 31N] [47G, 25G, 44G] [29G, 48G,						
44G, 28G) (30G) (29G) (20G, 32B)						

TD

0

2004 FINAL REGULAR-SEASON STATISTICS (Won 15.º Lost 1)

SCHEDULE								
Date	W-L	Score	Opponent	Attendance				
9/12	W	24-21	Oakland	60,147				
9/19	L	30-13	at Baltimore	69,859				
9/26	W	13-3	at Miami	72,225				
10/3	W	28-17	Cincinnati	62,402				
10/10	W	34-23	Cleveland	63,609				
10/17	W	24-20	at Dallas	64,162				
10/31	W	34-20	New England	64,737				
11/7	W	27-3	Philadelphia	64,975				
11/14	W	24-10	at Cleveland	73,703				
11/21	W	19-14	at Cincinnati	65,780				
11/28	W	16-7	Washington	63,707				
12/5	W	17-16	at Jacksonville	76,877				
12/12	W	17-6	N.Y. Jets	63,581				
12/18	W	33-30	at N.Y. Giants	78,836				
12/26	W	20-7	Baltimore	64,227				
1/2	W	29-24	at Buffalo	73,414				

TEAM STATISTICS

	Pittsburgh	Opponent
Total First Downs	310	248
Rushing	134	79
Passing	147	146
Penalty	29	23
3rd Down: Made/Att	94/219	63/193
3rd Down Pct.	42.9	32.6
4th Down: Made/Att	7/12	7/13
4th Down Pct.	58.3	53.8
Possession Avg.	34:00	26:01
Total Net Yards	5184	4134
Avg. Per Game	324.0	258.4
Total Plays	1012	882
Avg. Per Play	5.1	4.7
Net Yards Rushing	2464	1299
Avg. Per Game	154.0	81.2
Total Rushes	618	357
Net Yards Passing	2720	2835
Avg. Per Game	170.0	177.2
Sacked/Yards Lost	36/250	41/225
Gross Yards	2970	3060
Att./Completions	358/228	484/269
Completion Pct.	63.7	55.6
Had Intercepted	13	19
Punts/Average	67/43.0	79/42.7
Net Punting Avg.	67/37.4	79/36.3
Penalties/Yards	99/837	104/875
Fumbles/Ball Lost	20/8	28/13
Touchdowns	41	26

SI	ш	R	3	V.	P	3	R	ī	П	П

PASSING

Roethlisberger

Maddox

Randle El

St. Pierre

Steelers

Opponents

Rettis

Rushing

Passing

Returns

	Ų1	Ų2	Q3 Q4	OT	Pts
Steelers	123	90	47 112	0	372
Opponents	79	42	66 64	0	251

Att Cmp

295

60

1

1

358

484

16

20

5

196 2621

30 329

1

0

228 2970

8

14

4

Yds

10

10

0

3060

SCORING								
	TD	Ru	Pa	Rt	PAT	FG	2Pt	Pts
Reed	0	0	0	0	40/40	28/33	0	124
Bettis	13	13	0	0	0/0	0/0	0	78
Burress	5	0	5	0	0/0	0/0	0	30
Ward	5	1	4	0	0/0	0/0	0	30
Randle El	3	0	3	0	0/0	0/0	0	18
Tuman	3	0	3	0	0/0	0/0	0	18
Haynes	2	0	2	0	0/0	0/0	0	12
Riemersma	2	0	2	0	0/0	0/0	0	12
Farrior	1	0	0	1	0/0	0/0	0	6
Harrison	1	0	0	1	0/0	0/0	0	6
Kreider	1	0	1	0	0/0	0/0	0	6
Polamalu	1	0	0	1	0/0	0/0	0	6
Roethlisberge	r 1	1	0	0	0/0	0/0	0	6
Staley	1	1	0	0	0/0	0/0	0	6
Stuvaints	1	0	0	1	0/0	0/0	0	6
Townsend	1	0	0	1	0/0	0/0	0	6
Steelers	41	16	20	5	40/40	28/33	1	372
Opponents	26	8	14	4	24/24	23/27	0	251

Sacks: A. Smith 8.0, Porter 7.0, Haggans 6.0, Townsend 4.0, Farrior 3.0, Foote 3.0, Colclough 1.5, Harrison 1.0, Hoke 1.0, Kirschke 1.0, Polamalu 1.0, von Oelhoffen 1.0, Williams 1.0, Kriewaldt 0.5, Steelers: 41.0, Opponents: 36.0

2-Pt. Conversions: Steelers: 0-1, Opponents: 1-2

RUSHING

RECEIVING

Cushing

Steelers

Oppopents

Morey

	No.	Yds	Avg	Long	TD
Bettis	250	941	3.8	29	13
Staley	192	830	4.3	38	1
Haynes	55	272	4.9	18	0
Parker	32	186	5.8	58	0
Roethlisberger	56	144	2.6	20	1
Randle El	8	34	4.3	12	0
Ward	7	25	3.6	16t	1
Kreider	4	18	4.5	6	0
Maddox	9	15	1.7	10	0
Brown TM	1	2	2.0	2	0
St. Pierre	4	-3	8	2	0
Steelers	618	2464	4.0	58	16
Opponents	357	1299	3.6	35	8

	No.	Yds	Avg	Long	TD
Ward	80	1004	12.6	58	4
Randle El	43	601	14.0	39	3
Burress	35	698	19.9	48	5
Haynes	18	142	7.9	26	2
Kreider	10	75	7.5	13	1
Mays	9	137	15.2	46	0
Tuman	9	89	9.9	26	3
Riemersma	7	82	11.7	26t	2
Staley	6	55	9.2	21	0
Bettis	6	46	7.7	20	0
Rasby LG	5	52	10.4	13	0
Parker	3	16	5.3	12	0

	F				
Cmp%	TD	Int	Long	Sack/Lost	Rating
66.4	17	11	58	30/213	98.1
50.0	1	2	39	6/37	58.3
100.0	1	0	10t	0/0	147.9
100.0	1	0	10t	0/0	147.9
0.0	0	0	0.0	0/0	39.6
63.7	20	13	58	36/250	93.2

1 8

228

269

19

17 17.0

2970 13.0

3060 114

8 በ

INTERCEPTIONS									
	No.	Yds	Avg	Long	TD				
Polamalu	5	58	11.6	26t	1				
Farrior	4	113	28.3	41	1				
Townsend	4	54	13.5	39t	1				
Норе	1	41	41.0	41	0				
Scott	1	23	23.0	23	0				
Porter	1	3	3.0	3	0				
Foote	1	1	1.0	1	0				
Taylor	1	0	0.0	0	0				
Williams	1	0	0.0	0	0				
Steelers	19	293	15.4	41	3				
Opponents	13	190	14.6	51t	3				

PUNTING

Λ

14

68.0

17 0

8

58 20

58t

41/225

No. Yds Avg Net TB In Lg B 67 2879 43.0 37.4 6 24 61 0 67 2879 43.0 37.4 6 24 61 0 Opponents 79 3375 42.7 36.3 7 26 63 0

PUNI RETURNS										
	Ret	FC	Yds	Avg	Long					
Randle El	42	13	347	8.3	60					
Colclough	1	0	13	13.0	13					
Haunes	1	0	5	5.0	5					

13 0 Со На 5 0 Steelers 44 13 365 8.3 60 0 34 33 Opponents 8 252 7.4 0

KICKUFF RETURNS								
No.	Yds	Avg	Long	TD				
26	566	21.8	48	0				
21	527	25.1	41	0				
11	184	16.7	22	0				
3	45	15.0	20	0				
1	13	13.0	13	0				
62	1335	21.5	48	0				
74	1595	21.6	91t	1				
	No. 26 21 11 3 1	No. Yds 26 566 21 527 11 184 3 45 1 13 62 1335	No. Yds Avg 26 566 21.8 21 527 25.1 11 184 16.7 3 45 15.0 1 13 13.0 62 1335 21.5	No. Yds Avg Long 26 566 21.8 48 21 527 25.1 41 11 184 16.7 22 3 45 15.0 20 1 13 13.0 13 62 1335 21.5 48				

LTETA	GU/AI	-5			
	1-19	20-29	30-39	40-49	50+
Reed	1/1	8/9	12/13	5/8	2/2
Steelers	1/1	8/9	12/13	5/8	2/2
Opponents	0/0	7/8	11/12	5/6	0/1
Baad. (42C)	(40N)	400 44	LAEN EA	C)[47C 3	cc)

[51G][19G,29G][33N,42G,31G][20G,24N][32G] [33G,36G,32G][37G][34G][33G,21G,36G,28G] [23G,40G][22G,21G,31G,37G,33G] Opponents: [28G,38G][35G,27G,34G][34G]

[346][246,346,466][476,396][436,256][336] (31G)(32N,20G,29G,36G,60N)(43G,41G) (22G)(44N)(37G,28N)

Returns

2003 FINAL REGULAR-SEASON STATISTICS (Won 6, Lost 10)

SCI	IED	ULE		
Date	W-L	Score	Opponent	Attendance
9/7	W	34-15	Baltimore	63,157
9/14	L	41-20	at Kansas City	78,416
9/21	W	17-10	at Cincinnati	64,596
9/28	L	30-13	Tennessee	63,244
10/5	L	33-13	Cleveland	64,595
10/12	L	17-14	at Denver	75,974
10/26	L	33-21	St. Louis	62,665
11/2	L	23-16	at Seattle	66,507
11/9	W	28-15	Arizona	59,520
11/17	L	30-14	at San Francisc	67,877
11/23	W	13-6	at Cleveland	73,658
11/30	L	24-20	Cincinnati	58,797
12/7	W	27-7	Oakland	53,079
12/14	L	6-0	at N.Y. Jets	77,900
12/21	W	40-24	San Diego	52,527
12/28	L	13-10/0T	at Baltimore	70,001
• 1,000	th ga	me in Ste	elers History	

	,	
TEAM STATIS	TICS	
_	Pittsburgh	Opponent
Total First Downs	275	270
Rushing	77	89
Passing	174	155
Penalty	24	26
3rd Down: Made/Att	82/227	71/209
3rd Down Pct.	36.1	34.0
4th Down: Made/Att	11/22	7/16
4th Down Pct.	50.0	43.8
Possession Avg.	30:42	29:18
Total Net Yards	4792	4783
Avg. Per Game	299.5	298.9
Total Plays	1020	968
Avg. Per Play	4.7	4.9
Net Yards Rushing	1488	1741
Avg. Per Game	93.0	108.9
Total Rushes	446	449
Net Yards Passing	3304	3042
Avg. Per Game	206.5	190.1
Sacked/Yards Lost	42/244	35/203
Gross Yards	3548	3245
Att./Completions	532/306	484/294
Completion Pct.	57.5	60.7
Had Intercepted	17	14
Punts/Average	85/41.4	91/40.6
Net Punting Avg.	36.0	32.1
Penalties/Yards	111/1005	96/709
Fumbles/Ball Lost	24/11	24/11
Touchdowns	33	38
Rushing	10	14
Passing	19	20

SCURE BY	243	UU				
	Q1	Q2	Q3	Q4	ОТ	Pts
Steelers	50	94	93	63	0	300
Onnononto	64	00	74	0.4	2	227

SCORI	SCORING							
	TD	Ru	Pa	Rt	PAT	FG	2Pt	Pts
Reed	0	0	0	0	31/32	23/32	0	100
Ward	10	0	10	0	0/0	0/0	0	60
Bettis	7	7	0	0	0/0	0/0	1	44
Burress	4	0	4	0	0/0	0/0	0	24
Randle El	3	0	1	2	0/0	0/0	0	18
Zereoue	2	2	0	0	0/0	0/0	0	12
Bruener	1	0	1	0	0/0	0/0	0	6
Doering	1	0	1	0	0/0	0/0	0	6
Норе	1	0	1	0	0/0	0/0	0	6
Kreider	1	1	0	0	0/0	0/0	0	6
Riemersma	1	0	1	0	0/0	0/0	0	6
Scott	1	0	0	1	0/0	0/0	0	6
Townsend	1	0	0	1	0/0	0/0	0	6
Steelers	33	10	19	4	31/32	23/32	1	300
Opponents	38	14	20	4	32/35	21/24	1	327
5.0, Bailey 2	Opponents 38 14 20 4 32/35 21/24 1 327 Sacks: vonOelhoffen 8.0, Gildon 6.0, Bell 5.0, Porter 5.0, Bailey 2.0, Polamalu 2.0, Smith 2.0, Alexander 1.0, Haggans 1.0, Hampton 1.0, Logan 1.0,							

RUSHIN	G				
	No.	Yds	Avg	Long	TD
Bettis	246	811	3.3	21	7
Zereoue	132	433	3.3	22	2
Randle El	15	75	5.0	32	0
Haynes	20	63	3.2	15	0
Ward	11	61	5.5	25	0
Kreider	7	29	4.1	9	1
Maddox	13	12	0.9	6	0
Batch	1	11	11.0	11	0
Burress	1	-7	-7.0	-7	0
Steelers	446	1488	3.3	32	10
Opponents	449	1741	3.9	78t	14
RECETV	TNG				

Townsend 1.0, Steelers: 35.0, Opponents: 42.0 2-Pt. Conversions: Steelers 1-1, Opponents 1-3

Opponents	449	1741	3.9	78t	14
RECEIV	ING				
	No.	Yds	Avg	Long	TD
Ward	95	1163	12.2	50	10
Burress	60	860	14.3	47	4
Zereoue	40	310	7.8	29	0
Randle El	37	364	9.8	32t	1
Doering	18	240	13.3	53	1
Bettis	13	86	6.6	16	0
Tuman	12	113	9.4	23	0
Riemersma	10	138	13.8	24	1
Kreider	9	107	11.9	26	0
Haynes	7	57	8.1	13	0
Mays	2	17	8.5	9	0
Bruener	2	12	6.0	11	1
Норе	1	81	81.0	81t	1
Steelers	306	3548	11.6	81t	19
Onnonente	204	3245	11 0	61+	20

INTER	CER	TIO	NS			
		No.	Yds	Avg	Long	TD
Alexander		4	63	15.8	34	0
Scott		3	50	16.7	26t	1
Townsend		3	24	8.0) 25t	1
Bell		1	61	61.0	42	0
Farrior		1	9	9.0	9	0
Washington		1	7	7.0	7	0
Gildon		1	1	1.0) 1	0
Steelers		14	215	15.4	42	2
Opponents		17	386	22.7	75t	3
PUNT	NG					
	No.	Yds	Avg	Net	TB In	Lg B

	No.	Yds	Avg	Net	TB	In	Lg	В
Miller	84	3518	41.9	36.0	8	27	69	1
Steelers	84	3518	41.9	36.0	8	27	69	1
Opponents	91	3694	40.6	32.1	11	23	61	C
PUNT	RE	TURN	IS					

	Ret	FC	Yds	Avg	Long	TD
Randle El	45	12	542	12.0	84t	2
Doering	0	0	9	0.0	9	0
Steelers	45	12	551	12.2	84t	2
Opponents	47	12	296	6.3	45	0

KICKOFF RETURNS									
	No.	Yds	Avg	Long	TD				
Taylor	37	831	22.5	53	0				
Randle El	24	466	19.4	34	0				
Mays	4	79	19.8	27	0				
Kreider	3	29	9.7	15	0				
Steelers	68	1405	20.7	53	0				
Opponents	66	1359	20.6	100t	1				

FIELD	511):1	5			
	1-19	20-29	30-39	40-49	50+
Reed	0/0	9/12	6/7	7/12	1/1
Steelers	0/0	9/12	6/7	7/12	1/1
Opponents	1/1	7/7	5/5	8/9	0/2
Reed: (29G,	31G)(2	OG,51G)	(24WR,3	3G)	
(26G,23G,30	DCR)(3	0G,37G)(24G,26G)	
(49G,33G,21	LG) (231	WL)(45W	/R)(45WF	R,23G,460	3)
(23G,39G)(4	17SH,4	4G,48SF	1,40G)(43	BWL,20W	L)
(47G,40G)(4	42G)				
Opponents:	(44G))(19G,2	2G)(47G)		
(47WL,20G,	22G)(3	6G,46G,3	4G)(20G)		
(32G,22G,44	G) (270	5,31G)(4	4G)(28G,	41G)(316	;)
(46G,52SH,	51SH,4	7G)			

PASSING	;								
	Att	Cmp	Yds	Cmp%	TD	Int	Long	Sack/Lost	Rating
Maddox	519	298	3414	57.4	18	17	53	41/242	75.3
Miller	1	1	81	100.0	1	0	81t	0/0	158.3
Batch	8	4	47	50.0	0	0	22	1/2	68.2
Randle El	4	3	6	75.0	0	0	9	0/0	77.1
Steelers	532	306	3548	57.5	19	17	81t	42/244	76.4
Opponents	484	294	3245	60.7	20	14	61t	35/203	82.4

2002 FINAL REGULAR-SEASON STATISTICS (Won 10, Lost 5, Tied 1)

SCI	SCHEDULE						
Date	W-L	Score	Opponent	Attendance			
9/9	L	30-14	at New England	68,436			
9/15	L	30-17	0akland	62,260			
9/29	W	16-13/0T	Cleveland	62,864			
10/6	L	32-29	at New Orleans	67,734			
10/13	W	34-7	at Cincinnati	63,900			
10/21	W	28-10	Indianapolis	62,800			
10/27	W	31-18	at Baltimore	69,638			
11/3	W	23-20	at Cleveland	73,718			
11/10	T	34-34/0T	Atlanta	62,779			
11/17	L	31-23	at Tennessee	68,804			
11/24	W	29-21	Cincinnati	60,473			
12/1	W	25-23	at Jacksonville	55,260			
12/8	L	24-6	Houston	58,551			
12/15	W	30-14	Carolina	58,586			
12/23	W	17-7	at Tampa Bay	65,684			
12/29	W	34-31	Baltimore	61,961			

TEAM STATISTICS

TEAM STAITS	1165	
	Pittsburgh	Opponent
Total First Downs	343	279
Rushing	119	77
Passing	200	178
Penalty	24	24
3rd Down: Made/Att	94/223	98/225
3rd Down Pct.	42.2	43.6
4th Down: Made/Att	14/23	7/13
4th Down Pct.	60.9	53.8
Possession Avg.	32:47	27:13
Total Net Yards	5952	4835
Avg. Per Game	372.0	302.2
Total Plays	1097	982
Avg. Per Play	5.4	4.9
Net Yards Rushing	2120	1375
Avg. Per Game	132.5	85.9
Total Rushes	512	359
Net Yards Passing	3832	3460
Avg. Per Game	239.5	216.3
Sacked/Yards Lost	34/204	50/313
Gross Yards	4036	3773
Att./Completions	551/350	573/336
Completion Pct.	63.5	58.6
Had Intercepted	22	19
Punts/Average	63/41.0	77/40.3
Net Punting Avg.	33.2	35.0
Penalties/Yards	90/712	106/927
Fumbles/Ball Lost	26/14	22/17
Touchdowns	43	41
Rushing	15	16
Passing	26	19
Returns	2	6

SC	П:	R١	/ P	ы.	П	П	П

	Ų1	Ų2	ŲЗ	Ų4	UI	Pts
Steelers	113	124	61	89	3	390
Opponents	79	73	86	107	0	345

PASSING	i								
	Att	Cmp	Yds	Cmp%	TD	Int	Long	Sack/Lost	Rating
Maddox	377	234	2836	62.1	20	16	72t	26/148	85.2
Stewart	166	109	1155	65.7	6	6	64t	7/46	82.8
Randle El	8	7	45	87.5	0	0	25	1/10	90.1
Steelers	551	350	4036	63.5	26	22	72t	34/204	84.6
Opponents	573	336	3773	58.6	19	19	64	50/313	75.6

SCOR	INE							
	TD	Ru	Pa	Rt	PAT	FG	2Pt	Pts
Ward	12	0	12	0	0/0	0/0	3•	78
Peterson	0	0	0	0	25/26	12/21	0	61
Reed	0	0	0	0	10/11	17/19	0	61
Bettis	9	9	0	0	0/0	0/0	0	54
Burress	7	0	7	0	0/0	0/0	1	44
Zereoue	4	4	0	0	0/0	0/0	0	24
Randle El	3	0	2	1	0/0	0/0	0	18
Mathis	2	0	2	0	0/0	0/0	0	12
Stewart	2	2	0	0	0/0	0/0	0	12
Kreider	1	0	1	0	0/0	0/0	1	8
Tuman	1	0	1	0	0/0	0/0	0	6
Scott	1	0	0	1	0/0	0/0	0	6
Bruener	1	0	1	0	0/0	0/0	0	6
Steelers	43	15	26	2	35/37	29/40	5	390
Opponents	41	16	19	6	37/38	20/26	0	345
5.5, Bailey 3.0, Hampt	Sacks: Porter 9.0, Gildon 9.0, Haggans 6.5, Smith 5.5, Bailey 5.5, Bell 4.0, Flowers 4.0, von Oelhoffen 3.0, Hampton 2.0, Alexander 1.0, Logan 0.5, Steelers: 50.0, Opponents: 34.0							

2-Pt. Conversions: Steelers 5-6, Opponents 1-3

RUSHIN	G				
	No.	Yds	Avg	Long	TD
Zereoue	193	762	3.9	42	4
Bettis	187	666	3.6	41t	9
Stewart	43	191	4.4	28t	2
Ward	12	142	11.8	39	0
Randle El	19	134	7.1	24	0
Fuamatu-Ma'a	fala 23	115	5.0	17	0
Haynes	10	51	5.1	20	0
Maddox	19	43	2.3	21	0
Kreider	6	16	2.7	5	0
Steelers	512	2120	4.1	42	15
Opponents	359	1375	3.8	59t	16
RECEIV	ING				

RECEIVI	NG				
	No.	Yds	Avg	Long	TD
Ward	112	1329	11.9	72t	12
Burress	78	1325	17.0	62t	7
Randle El	47	489	10.4	36	2
Zereoue	42	341	8.1	54	0
Mathis	23	218	9.5	22	2
Kreider	18	122	6.8	15	1
Bruener	13	66	5.1	10	1
Bettis	7	57	8.1	15	0
Tuman	4	63	15.8	27	1
Haynes	3	10	3.3	7	0
Fuamatu-Ma'afa	ıla 2	12	6.0	6	0
Cushing	1	4	4.0	4	0
Steelers	350	4036	11.5	72t	26
Opponents	336	3773	11.2	64	19

INTERCE	INTERCEPTIONS									
	No.	Yds	Avg	Long	TD					
Porter	4	153	38.3	84	0					
Alexander	4	37	9.3	25	0					
Washington	3	51	17.0	28	0					
Townsend	3	3	1.0	2	0					
Flowers	2	31	15.5	25	0					
Scott	2	30	15.0	30t	1					
Logan	1	46	46.0	46	0					
Steelers	19	351	18.5	84	1					
Opponents	22	421	19.1	70t	2					
DIINTTN	r.									

PUNT.	W								
	No.	Yds	Avg	Net	ТВ	In	Lg	В	
Miller	55	2267	41.2	33.1	5	14	62	1	
Rouen	7	316	45.1	38.7	1	1	55	0	
Steelers	62	2583	41.6	33.2	6	15	62	1	
Opponents	77	3102	40.3	35.0	6	17	63	1	
PUNT RETURNS									

Ret	FC	Yds	Avg	Long	TD
42	13	347	8.3	60	0
1	0	13	13.0	13	0
1	0	5	5.0	5	0
44	13	365	8.3	60	0
34	8	252	7.4	33	0
	42 1 1 44	42 13 1 0 1 0 44 13	42 13 347 1 0 13 1 0 5 44 13 365	42 13 347 8.3 1 0 13 13.0 1 0 5 5.0 44 13 365 8.3	42 13 347 8.3 60 1 0 13 13.0 13 1 0 5 5.0 5 44 13 365 8.3 60

KICKOFF RETURNS									
	No.	Yds	Avg	Long	TD				
Randle El	32	733	22.9	99t	1				
Mays	32	671	21.0	35	0				
Poteat	5	103	20.6	25	0				
Kreider	1	18	18.0	18	0				
Bailey	1	12	12.0	12	0				
Allred	1	7	7.0	7	0				
Steelers	72	1544	21.4	99t	1				
Opponents	78	1671	21.4	96t	1				

FIELD	GOAL	S			
	1-19	20-29	30-39	40-49	50+
T. Peterson	1/1	2/3	6/10	3/7	0/0
J. Reed	0/0	5/5	5/5	6/7	1/2
Steelers	1/1	7/8	11/15	9/14	1/2
Opponents	0/0	7/7	2/3	11/15	0/1
Peterson:(3	9N)(46	GG)(19G	27G,24B	,31G)(34	G,
32WL,30G)(- 40RU,34G,4	8B)(31	WR,37W		28G,42G)	(34G,
Reed:(33G,5					
(25G,29G,30(23G)(26G)(40G,31G,	43SH)(36	G,41G,
Opponents:					
416)(286)(,

2001 FINAL REGULAR-SEASON STATISTICS (Won 13, Lost 3)

Date	W-L	Score	Opponent	Attendance
9/9	L	21-3	at Jacksonville	63,785
9/30	W	20-3	at Buffalo	72,874
10/7	W	16-7	Cincinnati	62,335
10/14	W	20-17	at Kansas City	78,413
10/21	W	17-10	at Tampa Bay	65,588
10/29	W	34-7	Tennessee	63,763
11/4	L	13-10	Baltimore	62,906
11/11	W	15-12/0T	at Cleveland	73,218
11/18	W	20-7	Jacksonville	62,644
11/25	W	34-24	at Tennessee	68,801
12/2	W	21-16	Minnesota	62,661
12/9	W	18-7	N.Y. Jets	62,884
12/16	W	26-21	at Baltimore	69,506
12/23	W	47-14	Detroit	62,809
12/30	L	26-23/0T	at Cincinnati	63,751
1/6	W	28-7	Cleveland	59,189

	Pittsburgh	Opponent
Total First Downs	314	254
Rushing	148	70
Passing	150	160
Penalty	16	24
3rd Down: Made/Att	106/232	68/199
3rd Down Pct.	45.7	34.2
4th Down: Made/Att	6/12	4/17
4th Down Pct.	50.0	23.5
Possession Avg.	34:10	25:50
Total Net Yards	5887	4137
Avg. Per Game	367.9	258.6
Total Plays	1065	919
Avg. Per Play	5.5	4.5
Net Yards Rushing	2774	1195
Avg. Per Game	173.4	74.7
Total Rushes	580	339
Net Yards Passing	3113	2942
Avg. Per Game	194.6	183.9
Sacked/Yards Lost	31/182	55/367
Gross Yards	3295	3309
Att./Completions	454/274	525/295
Completion Pct.	60.4	56.2
Had Intercepted	12	16
Punts/Average	63/41.4	87/42.3
Net Punting Avg.	63/34.6	87/36.3
Penalties/Yards	86/737	71/585
Fumbles/Ball Lost	28/9	27/12
Touchdowns	38	26
Rushing	17	5
Passing	16	19
Returns	5	2

1 02				
L ŲZ	ŲЗ	Ų4	OT	Pts
108	102	79	3	352
81	13	82	3	212

SCORI	N[:							
	TD	Ru	Pa	Rt	PAT	FG	2Pt	Pts
Brown	0	0	0	0	34/37	30/44	0	124
Burress	6	0	6	0	0/0	0/0	0	36
Stewart	5	5	0	0	0/0	0/0	0	30
Bettis	4	4	0	0	0/0	0/0	0	24
Fuamatu-Ma'afala	4	3	1	0	0/0	0/0	0	24
Ward	4	0	4	0	0/0	0/0	0	24
Edwards	2	1	0	1	0/0	0/0	0	12
Scott	2	0	0	2	0/0	0/0	0	12
Shaw	2	0	2	0	0/0	0/0	0	12
Zereoue	2	1	1	0	0/0	0/0	0	12
Bowers	1	1	0	0	0/0	0/0	0	6
Cushing	1	0	1	0	0/0	0/0	0	6
Gildon	1	0	0	1	0/0	0/0	0	6
Kreider	1	1	0	0	0/0	0/0	0	6
Maddox	1	1	0	0	0/0	0/0	0	6
Tuman	1	0	1	0	0/0	0/0	0	6
Washington	1	0	0	1	0/0	0/0	0	6
Steelers :	38	17	16	5	34/37	30/44	0	352

Opponents 26 5 19 2 23/24 9/20 2 212 Sacks: Gildon 12.0, Bell 9.0, Porter 9.0, A. Smith 8.0, von Oelhoffen 4.0, Alexander 2.0, Bailey 2.0, Holmes 2.0, Logan 2.0, Townsend 2.0, Flowers 1.0, Hampton 1.0, Washington 1.0,

Steelers: 55.0, Opponents: 31.0

2-Pt. Conversions: Steelers 0-1, Opponents 1-2

RUSHING					
	No.	Yds	Avg	Long	TD
Bettis	225	1072	4.8	48	4
Stewart	96	537	5.6	48t	5
Fuamatu-Ma'afala	120	453	3.8	46	3
Zereoue	85	441	5.2	32	1
Bowers	18	84	4.7	21t	1
Ward	10	83	8.3	36	0
Kreider	7	29	4.1	12	1
Edwards	5	28	5.6	12t	1
Witman	5	24	4.8	14	0
Maddox	6	9	1.5	8	1
Martin	1	8	8.0	8	0
Steelers	578	2768	4.8	48t	17
Opponents	339	1195	3.5	36	5
RECEIVII	VG				

No.	Yds	Avg	Long	TD
94	1003	10.7	34	4
66	1008	15.3	43	6
24	409	17.0	90t	2
19	283	14.9	57	0
16	127	7.9	54	1
13	154	11.8	62	1
12	98	8.2	21	0
8	48	6.0	16	0
7	96	13.7	32t	1
6	32	5.3	12	0
5	24	4.8	9	1
2	5	2.5	5	0
1	8	8.0	8	0
1	0	0.0	0	0
274	3295	12.0	90t	16
295	3309	11.2	80t	19
	94 66 24 19 16 13 12 8 7 6 5 2 1 1	94 1003 66 1008 24 409 19 283 16 127 13 154 12 98 8 48 7 96 6 32 5 24 2 5 1 8 1 0 274 3295	94 1003 10.7 66 1008 15.3 24 409 17.0 19 283 14.9 16 127 7.9 13 154 11.8 12 98 8.2 8 48 6.0 7 96 13.7 6 32 5.3 5 24 4.8 2 5 2.5 1 8 8.0 1 0 0.0 274 3295 12.0	94 1003 10.7 34 66 1008 15.3 43 24 409 17.0 907 19 283 14.9 57 16 127 7.9 54 13 154 11.8 62 12 98 8.2 21 8 48 6.0 16 7 96 13.7 32t 6 32 5.3 12 5 24 4.8 9 2 5 2.5 5 1 8 8.0 8 1 0.0 00 7 274 3295 12.0 90t

PASSING									
	Att	Cmp	Yds	Cmp%	TD	Int	Long	Sack/Lost	Rating
Stewart	442	266	3109	60.2	14	11	90t	29/175	81.7
Maddox	9	7	154	77.8	1	1	57	1/4	116.2
Bettis	2	1	32	50.0	1	0	32t	0/0	135.4
Ward	1	0	0	0.0	0	0	0	1/3	39.6
Steelers	454	274	3295	60.4	16	12	90t	31/182	83.4
Opponents	525	295	3309	56.2	19	16	80t	55/367	74.5

INTERCE	PTIO	NS			
	No.	Yds	Avg	Long	TD
Scott	5	204	40.8	62	2
Alexander	4	39	9.8	22	0
Townsend	2	7	3.5	7	0
Logan	2	2	1.0	2	0
Washington	1	15	15.0	15	0
Clancy	1	3	3.0	3	0
Gildon	1	0	0.0	0	0
Steelers	16	270	16.9	62	2
Opponents	12	101	8.4	39	0
PUNTING					

No.	Yds	Avg	Net	ТВ	In	Lg	В
59	2505	42.5	34.9	5	23	64	1
3	106	35.3	27.3	0	0	46	0
62	2611	42.1	34.6	5	23	64	1
87	3677	42.3	36.3	5	28	57	0
	59 3 62	59 2505 3 106 62 2611	59 2505 42.5 3 106 35.3 62 2611 42.1	59 2505 42.5 34.9 3 106 35.3 27.3 62 2611 42.1 34.6	59 2505 42.5 34.9 5 3 106 35.3 27.3 0 62 2611 42.1 34.6 5	59 2505 42.5 34.9 5 23 3 106 35.3 27.3 0 0 62 2611 42.1 34.6 5 23	No. Yds Avg Net TB In L 59 2505 42.5 34.9 5 23 64 3 106 35.3 27.3 0 0 4 62 2611 42.1 34.6 5 23 64 87 3677 42.3 36.3 5 28 57

PUNT RE	TURN	5				
	Ret	FC	Yds	Avg	Long	TD
Poteat	36	14	292	8.1	39	0
Edwards	10	0	83	8.3	28	0
Shaw	4	1	45	11.3	23	0
Steelers	50	15	420	8.4	39	0
Opponents	28	14	334	11.9	62	0

	No.	Yds	Avg	Long	TD
Edwards	20	462	23.1	81	0
Poteat	16	250	15.6	30	0
Jackson	6	125	20.8	25	0
Blackwell	2	36	18.0	20	0
Logan	1	9	9.0	9	0
Shaw	1	2	2.0	2	0
Steelers	46	884	19.2	81	0
Opponents	73	1561	21.4	95t	1

	1-19	20-29	30-39	40-49	50+
K. Brown	0/0	7/7	15/20	6/15	2/2
Steelers	0/0	7/7	15/20	6/15	2/2
Opponents	0/0	3/5	4/6	2/7	0/2
Brown: (416	(33N	,30G,520	G)(26G,4	2G,48G)(42G,
55G)(35G)(4	48N,42	G,27G)(38G,41N,	33N,48N,	35N)
(31G,27G,37	2G,37G	,45N,32	G)(48G,2	28G)	
(39G,47N,37	7G)(40	N)(26G,	33G,40N	,44N,38G	,20G)
(22G,33G,32	2N)(48	N,37G,3	8N,31G)	(38G)	
Opponents:	(22N)	(49N,23	G)(51N)(31G)(48I	٧)
(25G,39G)(4	40G)(4	7N)(490	(25G,3	BN)(51N)	
(48N)(48N)	(32N,2	8N,34G,	31G)		

2000 FINAL REGULAR-SEASON STATISTICS (Won 9, Lost 7)

SCI	SCHEDULE								
Date	W-L	Score	Opponent	Attendance					
9/3	L	16-0	Baltimore	55,049					
9/17	L	23-20	at Cleveland	73,018					
9/24	L	23-20	Tennessee	51,769					
10/1	W	24-13	at Jacksonville	64,351					
10/8	W	20-3	at N.Y. Jets	78,441					
10/15	W	15-0	Cincinnati	54,328					
10/22	W	22-0	Cleveland	57,659					
10/29	W	9-6	at Baltimore	69,405					
11/5	L	9-7	at Tennessee	68,498					
11/12	L	26-23/0T	Philadelphia	56,702					
11/19	L	34-24	Jacksonville	50,925					
11/26	W	48-28	at Cincinnati	63,925					
12/3	W	21-20	Oakland	55,811					
12/10	L	30-10	at N.Y. Giants	78,164					
12/16	W	24-3	Washington	58,183					
12/24	W	34-21	at San Diego	50,809					
TEA	M S	TATIS	TICS						

	Pittsburgh	Opponent
Total First Downs	283	252
Rushing	124	82
Passing	128	153
Penalty	31	17
3rd Down: Made/Att	86/229	78/222
3rd Down Pct.	37.6	35.1
4th Down: Made/Att	5/10	8/17
4th Down Pct.	50.0	47.1
Possession Avg.	31:27	28:33
Total Net Yards	4766	4713
Avg. Per Game	297.9	294.6
Total Plays	1009	985
Avg. Per Play	4.7	4.8
Net Yards Rushing	2248	1693
Avg. Per Game	140.5	105.8
Total Rushes	527	425
Net Yards Passing	2518	3020
Avg. Per Game	157.4	188.8
Sacked/Yards Lost	43/220	39/229
Gross Yards	2738	3249
Att./Completions	439/217	521/280
Completion Pct.	49.4	53.7
Had Intercepted	10	17
Punts/Average	91/43.3	84/43.3
Net Punting Avg.	91/37.5	84/35.5
Penalties/Yards	81/667	105/876
Fumbles/Ball Lost	24/11	25/18
Touchdowns	35	24
Rushing	19	9
Passing	12	13
Returns	4	2

OUUNE DI I ENIOD								
	Q1	Q2	Q3	Q4	OT	Pts		
Steelers	58	99	67	97	0	321		
Opponents	67	76	50	59	3	255		

SCORE BY PERIOD								
	Q1	Q2	Q3	Q4	OT	Pts		
Steelers	58	99	67	97	0	321		
Opponents	67	76	50	59	3	255		
PASSING								

SCORI	N:							
	TD	Ru	Pa	Rt	PAT	FG	2Pt	Pts
Brown	0	0	0	0	32/33	25/30	0	107
Bettis	8	8	0	0	0/0	0/0	0	48
Stewart	7	7	0	0	0/0	0/0	0	42
Shaw	4	0	4	0	0/0	0/0	0	24
Ward	4	0	4	0	0/0	0/0	0	24
Huntley	3	3	0	0	0/0	0/0	1	20
Bruener	3	0	3	0	0/0	0/0	0	18
Porter	1	0	0	1	0/0	0/0	0	8
Blackwell	1	0	0	1	0/0	0/0	0	6
Fuamatu-Ma'afal	a 1	1	0	0	0/0	0/0	0	6
Gildon	1	0	0	1	0/0	0/0	0	6
Hawkins	1	0	1	0	0/0	0/0	0	6
Poteat	1	0	0	1	0/0	0/0	0	6
Steelers	35	19	12	4	32/33	25/30	1	321
Opponents	24	9	13	2	24/24	29/34	0	255
Sacks: Gildo	n 1	3.5, I	orte	r 1	D.5, A. S	mith 4	.0,	

Townsend 3.5, Alexander 1.5, Battles 1.0, Flowers 1.0, Holmes 1.0, von Oelhoffen 1.0, Vrabel 1.0, Steelers: 39.0, Opponents: 43.0

2-Pt. Conversions: Steelers 1-2, Opponents 0-0

RUSHIN	6				
	No.	Yds	Avg	Long	TD
Bettis	355	1341	3.8	30	8
Stewart	78	436	5.6	45t	7
Huntley	46	215	4.7	30t	3
Fuamatu-Ma'a	ala 21	149	7.1	23	1
Ward	4	53	13.3	23	0
Kreider	2	24	12.0	22	0
Zereoue	6	14	2.3	11	0
Graham	8	7	0.9	7	0
Witman	3	5	1.7	2	0
Edwards	3	4	1.3	15	0
Miller	1	0	0.0	0	0
Steelers	527	2248	4.3	45t	19
Opponents	425	1693	4.0	46	9
RECETV	INC				

KECEIV	RECEIVING									
	No.	Yds	Avg	Long	TD					
Ward	48	672	14.0	77t	4					
Shaw	40	672	16.8	45t	4					
Burress	22	273	12.4	39	0					
Hawkins	19	238	12.5	33	1					
Edwards	18	215	11.9	27	0					
Bruener	17	192	11.3	30t	3					
Bettis	13	97	7.5	25	0					
Fuamatu-Ma'af	ala 11	107	9.7	25	0					
Huntley	10	91	9.1	19	0					
Kreider	5	42	8.4	14	0					
Witman	5	33	6.6	11	0					
Cushing	4	17	4.3	5	0					
Geason	3	66	22.0	36	0					
Blackwell	2	23	11.5	14	0					
Steelers	217	2738	12.6	77t	12					

Steerers	30	33 UI	or u	JLI					
Opponents	67	76 50	59 3	255	pponents	280	3249	11.6 79	9 13
PASSING									
	Att	Cmp	Yds	Cmp%	TD	Int	Long	Sack/Lost	Rating
Stewart	289	151	1860	52.2	11	8	45t	30/150	73.6
Graham	148	66	878	44.6	1	1	77t	13/70	63.4
Bettis	2	0	0	0.0	0	1	0	0/0	0.0
Steelers	439	217	2738	49.4	12	10	77t	43/220	68.9
Opponents	521	280	3249	53.7	13	17	79	39/229	67.6

INTERCE	PTIO	INTERCEPTIONS									
	No.	Yds	Avg	Long	TD						
Washington	5	59	11.8	31	0						
Scott	5	49	9.8	33	0						
Alexander	3	31	10.3	15	0						
Codie	1	14	14.0	14	0						
Kirkland	1	1	1.0	1	0						
Flowers	1	0	0.0	0	0						
Porter	1	0	0.0	0	0						
Steelers	17	154	9.1	33	0						
Opponents	10	150	15.0	63t	2						
PUNTING	i										

	No.	Yds	Avg	Net	тв	In	Lg	В
Miller	90	3944	43.8	37.5	8	34	67	1
Steelers	90	3944	43.8	37.5	8	34	67	1
Opponents	84	3641	43.3	35.5	8	29	65	0

PUNIF	PUNT RETURNS										
	Ret	FC	Yds	Avg	Long	TD					
Poteat	36	7	467	13.0	54	1					
Hawkins	4	11	15	3.8	9	0					
Shaw	2	1	17	8.5	10	0					
Edwards	0	1	0	_	_	0					
Steelers	42	20	499	11.9	54	1					
Opponents	44	14	371	8.4	27	0					
VICVO	VICKUEE BETIIDNS										

	No.	Yds	Avg	Long	TD				
Poteat	24	465	19.4	31	0				
Edwards	15	298	19.9	37	0				
Blackwell	10	281	28.1	98t	1				
Ward	7	186	26.6	57	0				
Kreider	1	0	0.0	0	0				
Tuman	1	-1	-1.0	-1	0				
Steelers	58	1221	21.1	98t	1				
Opponents	69	1496	21.7	62	0				

	1-19	20-29	30-39	40-49	50+
K. Brown	1/1	8/8	9/10	6/9	1/2
Steelers	1/1	8/8	9/10	6/9	1/2
Opponents	2/2	9/11	6/7	11/13	1/1
Brown: (45N)(41G,	31G)(32	G,32G,50	N)(19G)	
(43G,29G)(3	36G,28	G) (44G,	20G,31G,	266,336]	
(24G)(38G,	2G,40	G) (40G,	42N)(44I	5,28G)	
(32G,36N,4-	4N)(28	G)(32G,	28G)		
Opponents:	[23G,2	6G,33G)	(23G,280	G,19G)(24	1G,
40G,40G)(1	9G,480	(29B,4	OG)(42N)(51G,49	G)
(21G,24N,3	LG,290)(26G,4	5G,38N,4	2G,42G)	
(36G,33G)(4	10G,42	G,44N)(38G,40G,	21G)(320	3)

1999 FINAL REGULAR-SEASON STATISTICS (Won 6, Lost 10)

56	HEDL	ILE		
Date	W-L	Score	Opponent	Attendance
9/12	W	43-0	at Cleveland	73,138
9/19	W	23-20	at Baltimore	68,965
9/26	L	29-10	Seattle	57,881
10/3	L	17-3	Jacksonville	57,308
10/10	L	24-21	at Buffalo	71,038
10/17	W	17-3	at Cincinnati	59,669
10/25	W	13-9	Atlanta	58,141
11/7	W	27-6	at San Francisc	68,657
11/14	L	16-15	Cleveland	58,213
11/21	L	16-10	at Tennessee	66,619
11/28	L	27-20	Cincinnati	50,907
12/2	L	20-6	at Jacksonville	68,806
12/12	L	31-24	Baltimore	46,715
12/18	L	35-19	at Kansas City	78,697
12/26	W	30-20	Carolina	39,428
1/2	L	47-36	Tennessee	48,025

SCOR	uN:							
	TD	Ru	Pa	Rt	PAT	FG	2Pt	Pts
Brown	0	0	0	0	30/31	25/29	0	105
Huntley	8	5	3	0	0/0	0/0	0	48
Ward	7	0	7	0	0/0	0/0	1	44
Bettis	7	7	0	0	0/0	0/0	0	44
Edwards	5	0	5	0	0/0	0/0	0	30
Shaw	3	0	3	0	0/0	0/0	0	18
Stewart	3	2	1	0	0/0	0/0	0	18
Davis	1	0	0	1	0/0	0/0	0	6
Porter	1	0	0	1	0/0	0/0	0	6
Steelers	35	14	19	2	30/31	25/29	1	317
Opponents	36	10	20	6	34/35	20/26	5	320
Sacks: Gild 4.5, Oldhar Vrabel 2.0, Steelers: 3 2-Pt. Conve	n 3.0 L. Br 9.0,	, Ste own Oppo	ed 3 1.0, onen	.0, K Hen ts: 3	irkland ry 1.0, 1 7.0	1 2.0, Po Shields	orter s 1.0	2.0,
L-1 CONV	C: 310	113. 3	,,,,,,,,,,,,,,,,,,,,,,,,,,,,,,,,,,,,,,,	U13	, o _l	Policii		

RUSHING

Bettis

Huntley

Stewart

Zereoue

Tomczak

Fuamatu-Ma'afala

Witman

Ward

Miller

Gonzalez

Opponents

Edwards

Hawkins

Huntley

Blackwell Bruener

Witman

Stewart

Lyons Cline

Cushing

Johnson

Zereoue

Steelers

Opponents

Bettis

Ward

Shaw

RECEIVING

No. Yds

299 1091 3.6 35

93 567 6.1 52 5

56 258 4.6 21 2

18 48 2.7

16 19 1.2 17 0

6 18

1

2 -2 -1.0 3 0

2 -3 -1.5 -1 0

2 -9 -4.5 0 0

495 1991 4.0 52 14

451 1958 4.3 82t 10

No. Yds Avg Long TD

61 714 11.7

61 638 10.5 42

30 285 9.5 23 0

28 387 13.8 49 3

27 253 9.4 25 3

21 110

20 186 9.3 26 0

18 176 9.8 29 0

12 106 8.8 38 0

9 113 12.6 28 1

8 81 10.1 25 0

2 29

2 23 11.5 18 0

2 17 8.5 14 0

301 3118 10.4 49 19

245

Avg Long

3.0

4.0

TD

0

n

0

41 5

0

17 0

88 20

11.3

14.5 22 0

3167 12.9

_					
INTERCE	PTIO	NS			
	No.	Yds	Avg	Long	TD
Shields	4	75	18.8	25	0
Washington	4	1	0.3	1	0
Kirkland	1	23	23.0	23	0
Emmons	1	22	22.0	22	0
Scott	1	16	16.0	16	0
Oldham	1	9	9.0	9	0
Roye	1	2	2.0	2	0
Davis	1	1	1.0	1	0
Steelers	14	149	10.6	25	0
Opponents	18	304	16.9	58t	3
PUNTING	3				

FUNT	111.							
	No.	Yds	Avg	Net	ТВ	In	Lg	
Miller	84	3795	45.2	38.1	10	27	75	
Steelers	84	3795	45.2	38.1	10	27	75	
Opponents	92	3737	40.6	34.3	10	32	78	

B 0 0

PUNT F	RETU	RNS				
	Ret	FC	Yds	Avg	Long	TD
Edwards	25	4	234	9.4	48	0
Hawkins	11	6	49	4.5	14	0
Shaw	4	3	53	13.3	17	0
Blackwell	1	1	39	39.0	39	0
Ward	1	0	2	2.0	2	0
Steelers	42	14	377	9.0	48	0
Opponents	39	13	392	10.1	94t	1
VICVO	EE DI	4.111	INC			

KICKUFF R	(41	UKNS			
	No.	Yds	Avg	Long	TD
Huntley	15	336	22.4	41	0
Blackwell	14	282	20.1	37	0
Edwards	13	234	18.0	44	0
Zereoue	7	169	24.1	35	0
Lyons	3	42	14.0	17	0
Cline LG	2	8	4.0	8	0
Cline TM	2	8	4.0	8	0
Fuamatu-Ma'afala	1	9	9.0	9	0
Vrabel	1	6	6.0	6	0
Ward	1	24	24.0	24	0
Steelers	57	1,110	19.5	44	0
Opponents	67	1,209	18.0	75	0

Steelers		57 1,1	10 19.5	44	0
Opponents		67 1,2	09 18.0	75	0
FIELD	GOAI	LS			
	1-19	20-29	30-39	40-49	50+
K. Brown	2/2	5/5	9/10	8/11	1/1
Steelers	2/2	5/5	9/10	8/11	1/1
Opponents	2/2	8/9	4/6	5/8	1/1
K. Brown: (1	9G,28	G,19G)(3	32G,28G,3	86G)(33G	i)

K. Brown: [196,286,196][326,286,366][336] [486][436][516,256][286,386,31N] [416,326,476][44N,246][356,336][406,386] [316,46N][426,498,476][466]

Opponents: (45G,28G)(45G,51G,41G,26G,30N, 38G)(27G,41G)(29G,36N)(37G,41N)(47N)(19G, 20G,49N)(39G)(29G)

1/2	L	47-36	Tennessee	48,025
TEA	M S	TATIS	TICS	
			Pittsburgh	Opponent
Total Firs	t Do	wns	295	260
Rushing			111	92
Passing			159	142
Penalty			25	26
3rd Down	n: Ma	de/Att	90/234	64/203
3rd Dow	n Pct		38.5	31.5
4th Dow	n: Ma	de/Att	7/24	8/16
4th Dow	n Pct		29.2	50.0
Possess	ion A	vg.	31:28	28:32
Total Net	Yard	ls	4874	4884
Avg. Per l	Gam	е	304.6	305.3
Total Play	ys		1067	953
Avg. Per l	Play		4.6	5.1
Net Yards	s Rus	shing	1991	1958
Avg. Per I	Gam	е	124.4	122.4
Total Rus	hes		495	451
Net Yards	s Pas	sing	2883	2926
Avg. Per	Gam	е	180.2	182.9
Sacked/	fards	Lost	37/235	39/241
Gross Ya	rds		3118	3167
Att./Com	pleti	ons	535/301	463/245
Completi	ion P	ct.	56.3	52.9
Had Inte	rcep	ted	18	14
Punts/Av	erag	e	84/45.2	92/40.6
Net Punt	ing A	vg.	91/37.5	84/35.5
Penalties	s/Yar	ds	119/945	101/813
Fumbles	/Ball	Lost	19/7	29/14
Touchdo	wns		35	36
Rushing			14	10
Passing			19	20
Returns			2	6

SCORE B	Y PER.	IOD				
	Q1	Q2	Q 3	Q4	ОТ	Pts
Steelers	102	72	60	83	0	317
Opponents	100	102	59	59	0	320

Opponents	100	102	59	59	0	320					
					_						
PASSING											
	Att	c	mp	Y	ds	Cmp%	TD	Int	Long	Sack/Lost	Rating
Stewart	275	:	160	14	64	58.2	6	10	42	22/131	64.9
Tomczak	258	:	139	16	25	53.9	12	8	49	15/104	75.8
Bettis	1		1	- 1	21	100.0	1	0	21t	0/0	158.3
Gonzalez	1		1		8	100.0	0	0	8	0/0	100.0
Steelers	535	:	301	31	18	56.3	19	18	49	37/235	71.1
Opponents	463	1	245	31	67	52.9	20	14	88t	40/247	76.5

1998 FINAL REGULAR-SEASON STATISTICS (Won 7, Lost 9)

SCHEDULE								
Date	W-L	Score	Opponent	Attendance				
9/6	W	20-13	at Baltimore	68,847				
9/13	W	17-12	Chicago	59,084				
9/20	L	21-0	at Miami	73,948				
9/27	W	13-10	Seattle	58,413				
10/11	L	25-20	at Cincinnati	59,979				
10/18	W	16-6	Baltimore	58,620				
10/26	W	20-13	at Kansas City	79,431				
11/1	L	41-31	Tennessee	58,222				
11/9	W	27-20	Green Bay	60,507				
11/15	L	23-14	at Tennessee	41,104				
11/22	W	30-15	Jacksonville	59,124				
11/26	L	19-16/0T	at Detroit	78,139				
12/6	L	23-9	New England	58,632				
12/13	L	16-3	at Tampa Bay	65,335				
12/20	L	25-24	Cincinnati	52,017				
12/28	L	21-3	at Jacksonville	74,143				

TEAM STATIS	TICS	
	Pittsburgh	Opponent
Total First Downs	268	266
Rushing	106	88
Passing	135	155
Penalty	27	23
3rd Down: Made/Att	87/224	89/236
3rd Down Pct.	38.8	37.7
4th Down: Made/Att	3/15	8/18
4th Down Pct.	20.0	44.4
Possession Avg.	30:20	29:40
Total Net Yards	4586	4963
Avg. Per Game	286.6	310.2
Total Plays	1014	1002
Avg. Per Play	4.5	5.0
Net Yards Rushing	2034	1642
Avg. Per Game	127.1	102.6
Total Rushes	490	479
Net Yards Passing	2552	3321

159.5

35/229

2781

489/274

56.0

20

82/43.5

82/36.8

79/691

18/12

26

8

13

5

207.6

3559

55.6

16

76/45.8

76/38.9

28/13

106/854

30

8

17

5

41/238

482/268

AGODE BY DEDTOR
SCORE BY PERIOD

Avg. Per Game

Gross Yards

Sacked/Yards Lost

Att./Completions

Completion Pct.

Had Intercepted Punts/Average

Net Punting Avg.

Penalties/Yards

Touchdowns

Rushing

Passing

Returns

Fumbles/Ball Lost

	Ų1	Q2	Û3	Ų4	OT	Pts
Steelers	40	86	70	67	0	263
Opponents	24	112	63	101	3	303

SCORI	Νŀ							
	TD	Ru	Pa	Rt	PAT	FG	2Pt	Pts
N. Johnson	0	0	0	0	21/21	26/31	0	99
C. Johnson	7	0	7	0	0/0	0/0	2	46
Bettis	3	3	0	0	0/0	0/0	0	18
Fuamatu-Ma'afal	la 3	2	1	0	0/0	0/0	0	18
Bruener	2	0	2	0	0/0	0/0	0	12
Stewart	2	2	0	0	0/0	0/0	0	12
Washington	2	0	0	2	0/0	0/0	0	12
Blackwell	1	0	1	0	0/0	0/0	1	8
Coleman	1	0	1	0	0/0	0/0	0	6
Hawkins	1	0	1	0	0/0	0/0	0	6
Huntley	1	1	0	0	0/0	0/0	0	6
Lake	1	0	0	1	0/0	0/0	0	6
McAfee	1	0	0	1	0/0	0/0	0	6
Oldham	1	0	0	1	0/0	0/0	0	6
George	0	0	0	0	2/2	0/1	0	2
Steelers	26	8	13	5	23/23	26/32	3	263

Opponents 30 8 17 5 23/24 32/41 0 303 Sacks: Gildon 11.0, Henry 4.0, Emmons 3.5, Harrison 3.5, Roye 3.5, D. Jones 3.0, Kirkland 2.5, Vrabel 2.5, Gibson 2.0, Holmes 1.5, Flowers 1.0, Lake 1.0, Steed 1.0, Oldham 0.5, Perry 0.5,

Steelers: 41.0, Opponents: 35.0 2-Pt. Conversions: Steelers 3-3, Opponents 2-6

RUSHING

	No.	Yds	Avg	Long	TD
Bettis	316	1185	3.8	42	3
Stewart	81	406	5.0	56	2
Huntley	55	242	4.4	48	1
McAfee	18	111	6.2	14	0
Hawkins	10	41	4.1	14	0
Fuamatu-Ma'afa	la 7	30	4.3	10t	2
Ward	1	13	13.0	13	0
C. Johnson	1	4	4.0	4	0
Witman	1	2	2.0	2	0
Steelers	490	2034	4.2	56	8
Opponents	479	1642	3.4	37t	8

RECEIVING

Hawkins 66 751 11.4 53 C. Johnson 65 815 12.5 55t Blackwell 32 297 9.3 24t Bruener 19 157 8.3 20 Bettis 16 90 5.6 26 Witman 15 246 16.4 45 Witman 13 74 5.7 15 Dunn 9 87 9.7 24 Fuamatu-Ma'afala 9 84 9.3 26t Lester 9 46 5.1 9 McAfee 9 27 3.0 11 Coleman 4 49 12.3 13t Lyons 3 19 6.3 11 Huntley 3 18 6.0 7 Stewart 1 17 17.0 17 Bishop 1 4 4 0.0 4 Steelers 274 2781 10.1 55t		No.	Yds	Avg	Long	TD
Blackwell 32 297 9.3 24t Bruener 19 157 8.3 20 Bettis 16 90 5.6 26 Witman 13 74 5.7 15 Dunn 9 87 9.7 24 Fuamatu-Ma'afala 9 84 9.3 26t Lester 9 46 5.1 9 McAfee 9 27 3.0 11 Coleman 4 49 12.3 13t Lyons 3 19 6.3 11 Huntley 3 18 6.0 7 Stewart 1 17 17.0 17 Bishop 1 4 4.0 4	Hawkins	66	751	11.4	53	1
Bruener 19 157 8.3 20 Bettis 16 90 5.6 26 Ward 15 246 16.4 45 Wittman 13 74 5.7 15 Dunn 9 87 9.7 24 Fuamatu-Ma'afala 9 84 9.3 26t Lester 9 46 5.1 9 McAfee 9 27 3.0 11 Coleman 4 49 12.3 13t Lyons 3 19 6.3 11 Huntley 3 18 6.0 7 Stewart 1 17 17.0 17 Bishop 1 4 4.0 4	C. Johnson	65	815	12.5	55t	7
Bettis 16 90 5.6 26 Ward 15 246 16.4 45 Witman 13 74 5.7 15 Dunn 9 87 9.7 24 Fuamatu-Ma'afala 9 84 9.3 26t Lester 9 46 5.1 9 McAfee 9 27 3.0 11 Coleman 4 49 12.3 13t Lyons 3 19 6.3 11 Huntley 3 18 6.0 7 Stewart 1 17 17.0 17 Bishop 1 4 4.0 4	Blackwell	32	297	9.3	24t	1
Ward 15 246 16.4 45 Witman 13 74 5.7 15 Dunn 9 87 9.7 24 Fuamatu-Ma'afala 9 84 9.3 26t Lester 9 46 5.1 9 McAfee 9 27 3.0 11 Coleman 4 49 12.3 13t Lyons 3 19 6.3 11 Huntley 3 18 6.0 7 Stewart 1 17 17.0 17 Bishop 1 4 4.0 4	Bruener	19	157	8.3	20	2
Witman 13 74 5.7 15 Dunn 9 87 9.7 24 Fuamatu-Ma'afala 9 84 9.3 26t Lester 9 46 5.1 9 McAfee 9 27 3.0 11 Coleman 4 49 12.3 13t Lyons 3 19 6.3 11 Huntley 3 18 6.0 7 Stewart 1 17 17.0 17 Bishop 1 4 4.0 4	Bettis	16	90	5.6	26	0
Dunn 9 87 9.7 24 Fuamatu-Ma'afala 9 84 9.3 26t Lester 9 46 5.1 9 McAfee 9 27 3.0 11 Coleman 4 49 12.3 13t Lyons 3 19 6.3 11 Huntley 3 18 6.0 7 Stewart 1 17 17.0 17 Bishop 1 4 4.0 4	Ward	15	246	16.4	45	0
Fuamatu-Ma'afala 9 84 9.3 26t Lester 9 46 5.1 9 McAfee 9 27 3.0 11 Coleman 4 49 12.3 13t Lyons 3 19 6.3 11 Huntley 3 18 6.0 7 Stewart 1 17 17.0 17 Bishop 1 4 4.0 4	Witman	13	74	5.7	15	0
Lester 9 46 5.1 9 McAfee 9 27 3.0 11 Coleman 4 49 12.3 13t Lyons 3 19 6.3 11 Huntley 3 18 6.0 7 Stewart 1 17 17.0 17 Bishop 1 4 4.0 4	Dunn	9	87	9.7	24	0
McAfee 9 27 3.0 11 Coleman 4 49 12.3 13t Lyons 3 19 6.3 11 Huntley 3 18 6.0 7 Stewart 1 17 17.0 17 Bishop 1 4 4.0 4	Fuamatu-Ma'afala	9	84	9.3	26t	1
Coleman 4 49 12.3 13t Lyons 3 19 6.3 11 Huntley 3 18 6.0 7 Stewart 1 17 17.0 17 Bishop 1 4 4.0 4	Lester	9	46	5.1	9	0
Lyons 3 19 6.3 11 Huntley 3 18 6.0 7 Stewart 1 17 17.0 17 Bishop 1 4 4.0 4	McAfee	9	27	3.0	11	0
Huntley 3 18 6.0 7 Stewart 1 17 17.0 17 Bishop 1 4 4.0 4	Coleman	4	49	12.3	13t	1
Stewart 1 17 17.0 17 Bishop 1 4 4.0 4	Lyons	3	19	6.3	11	0
Bishop 1 4 4.0 4	Huntley	3	18	6.0	7	0
- 1	Stewart	1	17	17.0	17	0
Steelers 274 2781 10.1 55t	Bishop	1	4	4.0	4	0
	Steelers	274	2781	10.1	55t	13

				opp	onents	200	3338	13.3 00	t Ir
PASSING									
	Att	Cmp	Yds	Cmp%	TD	Int	Long	Sack/Lost	Rating
Stewart	458	252	2560	55.0	11	18	55t	33/211	62.9
Tomczak	30	21	204	70.0	2	2	42	2/18	83.2
Ward	1	1	17	100.0	0	0	17	0/0	118.8
Steelers	489	274	2781	56.0	13	20	55t	35/229	64.3
Opponents	482	268	3559	55.6	17	16	86t	41/238	77.1

INTERCE	PTIO	NS			
	No.	Yds	Avg	Long	TD
Washington	5	178	35.6	78t	2
Lake	4	33	8.3	27	1
Perry	2	69	34.5	40	0
Holmes	1	36	36.0	36	0
Oldham	1	14	14.0	14	0
Emmons	1	2	2.0	2	0
Flowers	1	2	2.0	2	0
Kirkland	1	1	1.0	1	0
Steelers	16	335	20.9	78t	3
Opponents	20	169	8.5	33	2
PUNTIN	G				

	No.	Yds	Avg	Net	TB	In	Lg	В
Miller	81	3530	43.6	36.8	12	34	73	0
Stewart	1	35.0	35.0	35.0	0	1	35	0
Steelers	82	3565	43.5	36.8	12	35	73	0
Opponents	76	3482	45.8	38.9	13	22	71	1

PUNT RETURNS									
	Ret	FC	Yds	Avg	Long	TD			
Hawkins	15	8	175	11.7	47	0			
Coleman	10	3	53	5.3	12	0			
Arnold	4	1	19	4.8	8	0			
Blackwell	4	4	22	5.5	13	0			
Steelers	33	16	269	8.2	47	0			
Opponents	30	18	310	10.3	46	0			

KICKOFF RETURNS									
	No.	Yds	Avg	Long	TD				
Dunn	21	525	25.0	44	0				
Blackwell	20	382	19.1	43	0				
Huntley	6	119	19.8	26	0				
Arnold	3	78	26.0	31	0				
Lyons	2	-4	-2.0	6	0				
Gibson	1	9	9.0	9	0				
McAfee	1	10	10.0	25	0				
Roye	1	0	0.0	0	0				
Steelers	55	1112	20.2	44	0				
Opponents	64	1212	18.9	53	0				

FIELD	GOAL	.5			
	1-19	20-29	30-39	40-49	50+
N. Johnson	0/0	10/10	5/5	11/14	0/2
George	0/0	0/0	0/1	0/0	0/0
Steelers	0/0	10/10	5/6	11/14	0/2
Opponents	1/1	9/9	9/10	12/17	1/4
N. Johnson:					
(40G,40G)(4	11G,42	G,40G)(34G,22G)	(52N)(4	5G,
21G)(38G,2	9G,410	G)(30G,3	8G,53N,2	25G)(49G	,
26G,43G)(2	7G)(22	G)(47N,	24G)		
George: (36	B)				

Opponents: [41G,42N,42N,45N,25G][19G,36G] [47G,52N](44G,48G)[41G,40G)[20G,28G)[43G, 32G)[51N,42G,37G)[46G,24G,22G)[][45G,51G, 43N,35G,42G)(21G,29G,35G)(39G,37G,33B,21G) [33G,37G,43G,53N,46N,21G]

1997 FINAL REGULAR-SEASON STATISTICS (Won 11, Lost 5)

Date	W-L	Score	Opponent	Attendance			
8/31	L	37-7	Dallas	60,396			
9/7	W	14-13	Washington	58,059			
9/22	L	30-21	at Jacksonville	73,016			
9/28	W	37-24	Tennessee	57,507			
10/5	W	42-34	at Baltimore	64,421			
10/12	W	24-22	Indianapolis	57,925			
10/19	W	26-10	at Cincinnati	60,020			
10/26	W	23-17/0T	Jacksonville	57,011			
11/3	L	13-10	at Kansas City	78,301			
11/9	W	37-0	Baltimore	56,669			
11/16	W	20-3	Cincinnati	55,226			
11/23	L	23-20	at Philadelphia	67,166			
11/30	W	26-20/0T	at Arizona	66,341			
12/7	W	35-24	Denver	59,739			
12/13	W	24-21/0T	at New England	60,013			
12/21	L	16-6	at Tennessee	50,677			
TEAM STATISTICS							
Pittsburgh Opponent							
Total Fir	et Do	wnc	326	285			

	Pittsburgh	Opponent					
Total First Downs	326	285					
Rushing	154	82					
Passing	157	177					
Penalty	15	26					
3rd Down: Made/Att	98/216	102/228					
3rd Down Pct.	44.7	44.7					
4th Down: Made/Att	11/18	7/13					
4th Down Pct.	61.1	53.8					
Possession Avg.	32:05	27:55					
Total Net Yards	5542	4705					
Avg. Per Game	346.4	294.1					
Total Plays	1058	1005					
Avg. Per Play	5.2	4.7					
Net Yards Rushing	2479	1318					
Avg. Per Game	154.9	82.4					
Total Rushes	572	403					
Net Yards Passing	3063	3387					
Avg. Per Game	191.4	211.7					
Sacked/Yards Lost	20/152	48/294					
Gross Yards	3215	3681					
Att./Completions	466/253	554/295					
Completion Pct.	54.3	53.2					
Had Intercepted	19	20					
Punts/Average	64/42.6	66/42.5					
Net Punting Avg.	64/35.0	66/37.9					
Penalties/Yards	95/881	90/708					
Fumbles/Ball Lost	25/14	26/14					
Touchdowns	44	31					
Rushing	19	5					
Passing	22	24					
Returns	3	2					
SCORE BY PERIOD							

Q1	Q2	Q3	Q4	OT	Pts
67	98	86	106	15	372
69	106	65	67	0	307
	67	67 98	67 98 86	67 98 86 106	*- *- *- *

SCOR	M:							
	TD	Ru	Pa	Rt	PAT	FG	2Pt	Pts
N. Johnson	0	0	0	0	40/40	22/25	0	106
Stewart	11	11	0	0	0/0	0/0	0	66
Bettis	9	7	2	0	0/0	0/0	0	54
Thigpen	7	0	7	0	0/0	0/0	1	44
Bruener	6	0	6	0	0/0	0/0	0	36
Hawkins	3	0	3	0	0/0	0/0	0	18
Blackwell	2	0	1	1	0/0	0/0	0	12
C. Johnson	2	0	2	0	0/0	0/0	0	12
Jones	2	1	1	0	0/0	0/0	0	12
Gildon	1	0	0	1	0/0	0/0	0	6
Lake	1	0	0	1	0/0	0/0	0	6
Steelers	44	19	22	3	40/40	22/25	1	372
Opponents	31	5	24	2	28/28	29/35	1	307
Sacks: Lake	Sacks: Lake 6.0, Gildon 5.0, Kirkland 5.0, Henry							
4.5, Conley	4.0,	Harr	ison	4.0	, Holme	es 4.0, I	Oldh	am
4.0, Lloyd 3	.5, E	ell 1	.5, V	rab	el 1.5, F	uller 1.	0,	

Gibson 1.0, Perry 1.0, Roye 1.0, Steed 1.0,

Steelers: 48.0, Opponents: 20.0 2-Pt. Conversions: Steelers 1-2, Opponents 2-3

RUSHIN	G				
	No.	Yds	Avg	Long	TD
Bettis	375	1665	4.4	34	7
Stewart	88	476	5.4	74t	11
Jones	72	235	3.3	32	1
McAfee	13	41	3.2	9	0
Hawkins	5	17	3.4	11	0
Blackwell	2	14	7.0	11	0
Tomczak	7	13	1.9	17	0
Witman	5	11	2.2	4	0
Lester	2	9	4.5	6	0
Thigpen	1	3	3.0	3	0
Marsh	1	2	2.0	2	0
Miller	1	-7	-7.0	-7	0
Steelers	572	2479	4.3	74t	19
Opponents	403	1318	3.3	47	5
RECEIV	ING				

RECEIVI	NG				
	No.	Yds	Avg	Long	TD
Thigpen	79	1398	17.7	69t	7
C. Johnson	46	568	12.3	49	2
Hawkins	45	555	12.3	44t	3
Bruener	18	117	6.5	18t	6
Jones	16	96	6.0	25	1
Bettis	15	110	7.3	19t	2
Blackwell	12	168	14.0	46	1
Lester	10	51	5.1	14	0
Lyons	4	29	7.3	13	0
McAfee	2	44	22.0	30	0
Marsh	2	14	7.0	8	0
Adams	1	39	39.0	39	0
Sadowski	1	12	12.0	12	0
Botkin	1	11	11.0	11	0
Witman	1	3	3.0	3	0
Steelers	253	3215	12.7	69t	22
Opponents	295	3681	12.5	55	24

PASSING	;								
	Att	Cmp	Yds	Cmp%	TD	Int	Long	Sack/Lost	Rating
Stewart	440	236	3020	53.6	21	17	69t	20/152	75.2
Tomczak	24	16	185	66.7	1	2	28t	0/0	68.9
Quinn	2	1	10	50.0	0	0	10	0/0	64.6
Steelers	466	253	3215	54.3	22	19	69t	20/152	74.8
Opponents	554	295	3681	53.2	24	20	55	48/294	73.5

INTERC	INTERCEPTIONS								
	No.	Yds	Avg	Long	TD				
Woolford	4	91	22.8	34	0				
Perry	4	77	19.3	42	0				
Lake	3	16	5.3	11	0				
Oldham	2	16	8.0	8	0				
Kirkland	2	14	7.0	11	0				
Scott	2	-4	-2.0	0	0				
Henry	1	36	36.0	36	0				
Bell	1	10	10.0	7	0				
Conley	1	-3	3.0	3	0				
Steelers	20	253	12.7	42	0				
Opponents	19	270	14.2	43	0				
PUNTIN	G								

	No.	Yds	Avg	Net	ТВ	In	Lg	В
Miller	64	2729	42.6	35.0	11	17	72	0
Steelers	64	2729	42.6	35.0	11	17	72	0
Opponents	66	2804	42.5	37.9	4	17	59	0

PUNT F	₹ETU	RNS				
	Ret	FC	Yds	Avg	Long	TD
Blackwell	23	6	149	6.5	15	0
Coleman	5	2	5	1.0	5	0
Hawkins	4	2	68	17.0	30	0
Steelers	32	10	222	6.9	30	0
Opponents	23	6	271	11.8	38	0
KICKO	FF RE	Ш	RNS			

KTCKOL	KICKUFF RETURNS									
	No.	Yds	Avg	Long	TD					
Blackwell	32	791	24.7	97t	1					
Coleman	24	487	20.3	28	0					
Adams	10	215	21.5	31	0					
Vrabel	1	0	0.0	0	0					
Witman	1	10	10.0	10	0					
Steelers	67	1493	22.3	97t	1					
Opponents	74	1556	21.0	97t	1					
FIELD G	OALS									

	-1-71				
	1-19	20-29	30-39	40-49	50+
N. Johnson	1/1	6/6	8/8	6/8	1/2
Steelers	1/1	6/6	8/8	6/8	1/2
Opponents	1/1	13/14	11/12	3/6	1/2
N. Johnson: (436,326)(1					5G)
(46G,40G)(4	40G,39	G)(51N)	(36G,340	G,31G)	
(23G,36G)					
_				->/	

 $\textbf{Opponents:} \ [536,\!246,\!286] \ [376,\!286] \ [29N,\!20G,$ 45G,38N,27G)[43N,37G,47G,28G][34G] [37G,27G,35G,42N][33G][20G][35G,44G] (25G)(23G,35G,25G)(32G,19G,46N)(35G,53N) (34G,29G,26G)

1996 FINAL REGULAR-SEASON STATISTICS (Won 10, Lost 6)

SCI	1111	ILE		
Date	W-L	Score	Opponent	Attendance
9/1	L	24-9	at Jacksonville	70,210
9/8	W	31-17	Baltimore	57,241
9/16	W	24-6	Buffalo	59,002
9/29	W	30-16	Houston	58,608
10/7	W	17-7	at Kansas City	79,189
10/13	W	20-10	Cincinnati	58,875
10/20	L	23-13	at Houston	50,337
10/27	W	20-17	at Atlanta	58,760
11/3	W	42-6	St. Louis	58,148
11/10	L	34-24	at Cincinnati	57,265
11/17	W	28-3	Jacksonville	58,879
11/25	W	24-17	at Miami	73,489
12/1	L	31-17	at Baltimore	51,822
12/8	W	16-3	San Diego	56,368
12/15	L	25-15	San Francisco	59,823
12/22	L	18-14	at Carolina	72,217
TE	IM S	TATIS	TICS	

TEAM STATISTICS									
	Pittsburgh	Opponent							
Total First Downs	296	286							
Rushing	138	80							
Passing	146	174							
Penalty	12	32							
3rd Down: Made/Att	84/208	77/213							
3rd Down Pct.	40.4	36.2							
4th Down: Made/Att	4/10	4/11							
4th Down Pct.	40.0	36.4							
Possession Avg.	30:08	29:52							
Total Net Yards	5140	4362							
Avg. Per Game	321.3	272.6							
Total Plays	1002	1009							
Avg. Per Play	5.1	4.3							
Net Yards Rushing	2299	1415							
Avg. Per Game	143.7	88.4							
Total Rushes	525	411							
Net Yards Passing	2841	2947							
Avg. Per Game	177.6	184.2							
Sacked/Yards Lost	21/149	51/369							
Gross Yards	2990	3316							
Att./Completions	456/246	547/322							
Completion Pct.	53.9	58.9							
Had Intercepted	19	23							
Punts/Average	72/40.7	86/43.8							
Net Punting Avg.	72/33.7	86/38.1							
Penalties/Yards	84/665	97/746							
Fumbles/Ball Lost	27/14	28/17							
Touchdowns	39	27							
Rushing	18	7							
Passing	15	17							
Returns	6	3							

SCORE BY	PERI	(UU)	

	ŲΙ	ŲΖ	ŲΟ	Ų4	UI	rts
Steelers	84	115	92	53	0	344
Opponents	67	85	42	63	0	257

SCOR	W								
	TD	Ru	Pa	Rt	PAT	FG	2Pt	Pts	
N. Johnson	0	0	0	0	37/37	23/30	0	106	
Bettis	11	11	0	0	0/0	0/0	0	66	
Stewart	8	5	3	0	0/0	0/0	0	48	
Hastings	6	0	6	0	0/0	0/0	0	36	
C. Johnson	3	0	3	0	0/0	0/0	1	20	
Lake	2	0	0	2	0/0	0/0	0	12	
Pegram	2	1	0	1	0/0	0/0	0	12	
Thigpen	1	0	0	1	0/0	0/0	0	12	
Woodson	2	0	0	2	0/0	0/0	0	12	
Lester	1	1	0	0	0/0	0/0	0	6	
Mills	1	0	1	0	0/0	0/0	0	6	
Perry	1	0	0	1	0/0	0/0	0	6	
Bruener	0	0	0	0	0/0	0/0	1	2	
Steelers	39	18	15	6	37/37	23/30	2	344	
Opponents	27	7	17	3	26/26	21/26	3	257	
Sacks: Brown 13.0, Gildon 7.0, Kirkland 4.0, Buckner									
3.0, Gibson									
votti 2.0, Olo				-		-			
1.0. Woodso	n 1.	ΩJa	hnsc	n 1	.O. Jon	es 1.0.F	Holm	es	

1.0, Lloyd 1.0, Raybon 1.0, Olsavsky 0.5, TM 1.0,
Steelers: 51.0, Opponents: 21.0
2-Pt. Conversions: Steelers 2-2, Opponents 0-1

RUSHIN	5				
	No.	Yds	Avg	Long	TD
Bettis	320	1431	4.5	50t	11
Pegram	97	509	5.2	27	1
Stewart	39	171	4.4	80t	5
Hastings	4	71	17.8	37	0
Witman	17	69	4.1	15	0
Mills	2	24	12.0	15	0
Lester	8	20	2.5	5t	1
McAfee	7	17	2.4	5	0
Richardson	5	17	3.4	8	0
Arnold	1	-3	-3.0	-3	0
Miller	2	-4	-2.0	0	0
Tomczak	22	-7	-0.3	6	0
Edge	1	-16	-16.0	-16	0
Steelers	525	2299	4.4	80t	18
Opponents	411	1415	3.4	33t	7
RECEIVI	NG				

	No.	Yds	Avg	Long	TD
Hastings	72	739	10.3	38	6
C. Johnson	60	1008	16.8	70t	3
Bettis	22	122	5.5	16	0
Stewart	17	293	17.2	48	3
Pegram	17	112	6.6	14	0
Thigpen	12	244	20.3	39	2
Bruener	12	141	11.8	36	0
Mills	7	92	13.1	22	1
Lester	7	70	10.0	19	0
Arnold	6	76	12.7	26	0
McAfee	5	21	4.2	9	0
Botkin	4	36	9.0	17	0
Witman	2	15	7.5	11	0
Hayes	2	14	7.0	7	0
Holliday	1	7	7.0	7	0
Steelers	246	2990	12.2	70t	15

322 3316 10.3

INTERC	INTERCEPTIONS											
	No.	Yds	Avg	Long	TD							
Woodson	6	121	20.2	43t	1							
Perry	5	115	23.0	28	1							
Kirkland	4	12	3.0	6	0							
Brown	2	20	10.0	16	0							
Figures	2	13	6.5	13	0							
Lake	1	47	47.0	47t	1							
Olsavsky	1	5	5.0	5	0							
Williams	1	1	1.0	1	0							
Fuller	1	0	0.0	0	0							
Steelers	23	334	14.5	47t	3							
Opponents	19	234	12.3	61t	2							
_												

	No.	Yds	Avg	Net	тв	In	Lg	В
Miller	55	2256	41.0	33.6	8	18	61	0
Edge	17	675	39.7	34.1	3	7	48	0
Steelers	72	2931	40.7	33.7	11	25	61	0
Opponents	86	3771	43.8	38.1	12	25	64	0

PUNTING

FUNIT	1-11-7					
	Ret	FC	Yds	Avg	Long	TD
Hastings	37	12	242	6.5	33	C
Arnold	2	0	6	3.0	5	C
Jones	1	0	3	3.0	3	C
Steelers	40	12	250	6.3	33	C
Opponents	32	15	284	8.9	46	C

KICKOF					
	No.	Yds	Avg	Long	TD
Arnold	19	425	22.4	30	0
Pegram	17	419	24.6	91t	1
Mills	8	146	18.3	27	0
Johnson	6	111	18.5	31	0
Hastings	1	42	42.0	42	0
Perry	1	8	8.0	8	0
Witman	1	20	20.0	20	0
Steelers	53	1171	22.1	91t	1
Opponents	69	1509	21.9	90t	1
_					

FIELD GOALS									
	1-19	20-29	30-39	40-49	50+				
N. Johnson	0/0	10/12	8/10	5/7	0/1				
Steelers	0/0	10/12	8/10	5/7	0/1				
Opponents	1/1	7/7	6/7	6/9	1/2				
Johnson: (4	8G,290	G,23G)(3	5G)(30G	,37B24B)				
(336,366,36	G)(21	G,32G,28	B,43G)(3	36,226)[26G,				
38N,29G)(2	7G,200	G)()(46G	,42N)(51	N)(47G,4	17N)				
(22G)(49G,3	39G,21	G)							
Opponents:	(52G)	(29G)(3	1G,45G)	(47N)					
(43N)(19G)	(22G,	32G,48G	(41G)(a	25G,27G)					
(32G,34G)(40G)(!	56N,410	,48N)(4	DG)(25G))				

(39N,22G)(35G,30G,29G)

53 17

PASSING	;								
	Att	Cmp	Yds	Cmp%	TD	Int	Long	Sack/Lost	Rating
Tomczak	401	222	2767	55.4	15	17	70t	16/105	71.8
Stewart	30	11	100	36.7	0	2	15	3/37	18.8
Miller	25	13	123	52.0	0	0	17	2/7	65.9
Steelers	456	246	2990	53.9	15	19	70t	21/149	68.0
Opponents	547	322	3316	58.9	17	23	53	51/369	69.2

Opponents

1995 FINAL REGULAR-SEASON STATISTICS (Won 11, Lost 5)

Date	W-L	Score	Opponent	Attendance
9/3	W	23-20	Detroit	58,002
9/10	W	34-17	at Houston	44,122
9/18	L	23-10	at Miami	72,874
9/24	L	44-24	Minnesota	57,853
10/1	W	31-16	San Diego	57,012
10/8	L	20-16	at Jacksonville	72,042
10/19	L	27-9	Cincinnati	56,684
10/29	W	24-7	Jacksonville	54,516
11/5	W	37-34/0T	at Chicago	61,838
11/13	W	20-3	Cleveland	58,675
11/19	W	49-31	at Cincinnati	54,636
11/26	W	20-17	at Cleveland	67,269
12/2	W	21-7	Houston	56,013
12/10	W	29-10	at Oakland	53,516
12/16	W	41-27	New England	57,158
12/24	L	24-19	at Green Bay	60,649

TEAM STATISTICS							
	Pittsburgh	Opponent					
Total First Downs	344	272					
Rushing	117	67					
Passing	193	181					
Penalty	34	24					
3rd Down: Made/Att	97/230	68/202					
3rd Down Pct.	42.2	33.7					
4th Down: Made/Att	11/20	8/13					
4th Down Pct.	55.0	61.5					
Possession Avg.	32:36	27:24					
Total Net Yards	5769	4561					
Avg. Per Game	360.6	285.1					
Total Plays	1110	943					
Avg. Per Play	5.2	4.8					
Net Yards Rushing	1852	1321					
Avg. Per Game	115.8	82.6					
Total Rushes	494	370					
Net Yards Passing	3917	3240					
Avg. Per Game	244.8	202.5					
Sacked/Yards Lost	24/176	42/272					
Gross Yards	4093	3512					
Att./Completions	592/348	531/314					
Completion Pct.	58.8	59.1					
Had Intercepted	21	22					
Punts/Average	59/40.1	85/43.3					
Net Punting Avg.	59/33.3	85/36.3					
Penalties/Yards	109/839	101/931					
Fumbles/Ball Lost	24/13	30/12					
Touchdowns	44	37					
Rushing	17	9					
Passing	21	24					
Returns	6	4					

SCORE BY PERIOD									
	Q1	Q2	Q3	Q4	OT	Pts			
teelers	72	137	60	135	3	407			

Opponents

33 124 109 61 0 327

SCORING									
	TD	Ru	Pa	Rt	PAT	FG	2Pt	Pts	
N. Johnson	0	0	0	0	39/39	34•/41	0	141•	
Morris	9	9	0	0	0/0	0/0	0	54	
Mills	8	0	8	0	0/0	0/0	0	48	
Pegram	6	5	1	0	0/0	0/0	0	38	
Thigpen	5	0	5	0	0/0	0/0	1	30	
Bruener	3	0	3	0	0/0	0/0	0	18	
Hastings	2	0	1	1	0/0	0/0	0	12	
Stewart	2	1	1	0	0/0	0/0	0	12	
Avery	1	0	1	0	0/0	0/0	0	6	
Buckner	1	0	0	1	0/0	0/0	0	6	
Lake	1	0	0	1	0/0	0/0	0	6	
Lester	1	1	0	0	0/0	0/0	0	6	
Mays	1	0	0	1	0/0	0/0	0	6	
McAfee	1	1	0	0	0/0	0/0	0	6	
Oldham	1	0	0	1	0/0	0/0	0	6	
J. Williams	1	0	1	0	0/0	0/0	0	6	
W. Williams	1	0	0	1	0/0	0/0	0	6	
Steelers	44	17	21	6	39/39	34/41	1	407	

Opponents 37 9 24 4 34/34 23/25 0 327 Sacks: Greene 9.0, Seals 8.5, Lloyd 6.5, Brown 5.5, Buckner 3.0, Gildon 3.0, Henry 2.0, Lake 1.5, Kirkland 1.0, Olsavsky 1.0, Steed 1.0, Steelers: 42.0, Opponents: 24.0

2-Pt. Conversions: Steelers 1-5, Opponents 1-3

RUSHIN	G							
	No.	Yds	Avg	Long	TE			
Pegram	213	813	3.8	38	Ę			
Morris	148	559	3.8	30t	9			
McAfee	39	156	4.0	22t	1			
J. Williams	29	110	3.8	31	(
Stewart	15	86	5.7	22t	1			
O'Donnell	24	45	1.9	14	(
Mills	5	39	7.8	20	(
Tomczak	11	25	2.3	11	(
Hastings	1	14	14.0	14	0			
Lester	5	9	1.8	3	1			
Avery	1	3	3.0	3	(
Miller	1	2	2.0	2	0			
Thigpen	1	1	1.0	1	(
C. Johnson	1	-10	-10.0	-10	(
Steelers	494	1852	3.7	38	17			
Opponents	370	1321	3.6	58t	9			
RECEIVING								

RECEIVING								
	No.	Yds	Avg	Long	TD			
Thigpen	85	1307	15.4	43	5			
Hastings	48	502	10.5	36	1			
Mills	39	679	17.4	62t	8			
C. Johnson	38	432	11.4	33	0			
Bruener	26	238	9.2	29	3			
Pegram	26	206	7.9	22	1			
J. Williams	24	127	5.3	20	1			
McAfee	15	88	5.9	18	0			
Stewart	14	235	16.8	71t	1			
Hayes	11	113	10.3	32	0			
Avery	11	82	7.5	18t	1			
Morris	8	36	4.5	13	0			
Barnes	3	48	16.0	25	0			

348

314

4093 11.8

3512 11.2

71t 21

76t 24

PASSING	;								
	Att	Cmp	Yds	Cmp%	TD	Int	Long	Sack/Lost	Rating
O'Donnell	416	246	2970	59.1	17	7	71t	15/126	87.7
Tomczak	113	65	666	57.5	1	9	29	6/42	44.3
Miller	56	32	397	57.1	2	5	42t	2/8	53.9
Stewart	7	5	60	71.4	1	0	32	0/0	136.9
Steelers	592	348	4093	58.8	21	21	71t	24/176	76.9
Opponents	531	314	3512	59.1	24	22	76t	42/272	76.7

Opponents

INTERCEPTIONS									
	No.	Yds	Avg	Long	TD				
W. Williams	7	122	17.4	63t	1				
Perry	4	71	17.8	26	0				
Lloyd	3	85	28.3	52	0				
Mays	2	35	17.5	32t	1				
Bell	2	4	2.0	4	0				
Lake	1	32	32.0	32t	1				
Oldham	1	12	12.0	12	0				
Greene	1	0	0.0	0	0				
Seals	1	0	0.0	0	0				
Steelers	22	361	16.4	63t	3				
Opponents	21	185	8.8	60t	3				
PUNTIN	3								

	No.	Yds	Avg	Net	ТВ	In	Lg	В
Stark	59	2368	40.1	33.3	11	20	64	0
Steelers	59	2368	40.1	33.3	11	20	64	0
Opponents	85	3682	43.3	36.3	6	19	66	0

PUNI KETUKNS										
	Ret	FC	Yds	Avg	Long	TD				
Hastings	48	8	474	9.9	72t	1				
Steelers	48	8	474	9.9	72t	1				
Opponents	22	9	186	8.5	16	0				

KICKOFF RETURNS										
	No.	Yds	Avg	Long	TD					
Mills	54	1306	24.2	57	0					
McAfee	5	56	11.2	25	0					
Pegram	4	85	21.3	28	0					
Bruener	2	19	9.5	10	0					
Johnson	2	47	23.5	40	0					
Gibson	1	10	10.0	10	0					
T. Greene	1	7	7.0	7	0					
Steelers	69	1530	22.2	57	0					
Opponents	88	1544	17.5	62	0					

	1-19	20-29	30-39	40-49	50+					
N. Johnson	1/1	10/10	14/16	8/13	1/1					
Steelers	1/1	10/10	14/16	8/13	1/1					
Opponents	0/0	8/8	7/7	7/8	1/2					
N. Johnson: (39G,45N,47G,31G)(42G,40G)(40G)										
[45N,47N,32G,35G)[25G][41G,19G,22G][39N,										
36N,25G,28	G,38G)	(36G)(4	OG,46G,2	24G)						
(48N,38N,34	4G)(50	G,26G)(33G,27G)						
[41G,35G,32G,20G,22G)[43N,32G,32G)[33G,25G]										
Opponents:	(43G,3	6G)(43G)(37G,39	G,52N,2:	LG)					
(33G,43G,40)(28	G)(53G,	32G)(310	G,23G)(40	OG,					

27G,44N)(29G)(27G)(44G)(39G)(23G,22G)(47G)

• Team Record

FIELD GOALS

1994 FINAL REGULAR-SEASON STATISTICS (Won 12, Lost 4)

SCHEDULE								
Date	W-L	Score	Opponent	Attendance				
9/4	L	26-9	Dallas	55,049				
9/11	W	17-10	at Cleveland	73,018				
9/18	W	31-21	Indianapolis	51,769				
9/25	L	30-13	at Seattle	64,351				
10/3	W	30-14	Houston	78,441				
10/16	W	14-10	Cincinnati	54,328				
10/23	W	10-6	at N.Y. Giants	57,659				
10/30	L	20-17/0T	at Arizona	69,405				
11/6	W	12-9/0T	at Houston	68,498				
11/14	W	23-10	Buffalo	56,702				
11/20	W	16-13/0T	Miami	50,925				
11/27	W	21-3	at L.A. Raiders	63,925				
12/4	W	38-15	at Cincinnati	55,811				
12/11	W	14-3	Philadelphia	78,164				
12/18	W	17-7	Cleveland	58,183				
12/24	L	37-34	at San Diego	50,809				
TEA	M S	TATIS	TICS					

_	Pittsburgh	Opponent
Total First Downs	307	262
Rushing	138	76
Passing	148	156
Penalty	21	30
3rd Down: Made/Att	89/228	72/225
3rd Down Pct.	39.0	32.0
4th Down: Made/Att	4/10	11/19
4th Down Pct.	40.0	57.9
Possession Avg.	31:58	28:02
Total Net Yards	5144	4326
Avg. Per Game	321.5	270.4
Total Plays	1048	1008
Avg. Per Play	4.9	4.3
Net Yards Rushing	2180	1452
Avg. Per Game	136.3	90.8
Total Rushes	546	421
Net Yards Passing	2964	2874
Avg. Per Game	185.3	179.6
Sacked/Yards Lost	39/283	55/382
Gross Yards	3247	3256
Att./Completions	463/266	532/280
Completion Pct.	57.5	52.6
Had Intercepted	9	17
Punts/Average	97/39.7	97/42.2
Net Punting Avg.	97/35.7	97/37.0
Penalties/Yards	119/974	91/763
Fumbles/Ball Lost	18/8	31/14
Touchdowns	35	23
Rushing	15	7
Passing	17	12
Returns	3	4

	Q1	Q2	Q3	Q4	OT	Pts
Steelers	64	106	20	120	6	316
Opponents	50	86	31	64	3	234

SCORE BY PERIOD

SCORI	M:							
	TD	Ru	Pa	Rt	PAT	FG	2Pt	Pts
Anderson	0	0	0	0	32/32	24/29	0	104
Morris	7	7	0	0	0/0	0/0	0	42
Foster	5	5	0	0	0/0	0/0	0	30
Green	4	0	4	0	0/0	0/0	0	24
Thigpen	4	0	4	0	0/0	0/0	0	24
Johnson	3	0	3	0	0/0	0/0	0	18
J. Williams	3	1	2	0	0/0	0/0	0	18
Hastings	2	0	2	0	0/0	0/0	0	12
McAfee (LG)	2	2	0	0	0/0	0/0	0	12
McAfee (TM)	1	1	0	0	0/0	0/0	0	6
Woodson	2	0	0	2	0/0	0/0	0	12
Hayes	1	0	1	0	0/0	0/0	0	6
Mills	1	0	1	0	0/0	0/0	0	6
0'Donnell	1	1	0	0	0/0	0/0	0	6
G. Williams	1	0	0	1	0/0	0/0	0	6
Stone	0	0	0	0	0/0	0/0	1	2
Steelers	35	15	17	3	32/32	24/29	1	316
Opponents	23	7	12	4	22/22	24/29	0	234
Sacks: Gree	ne 1	4.0.	I Inii	ıd 1	nn Br	wn 8 5	Sea	als

Sacks: Greene 14.0, Lloyd 10.0, Brown 8.5, Seals 7.0, Kirkland 3.0, Woodson 3.0, Buckner 2.0, Gildon 2.0, Steed 2.0, Williams 1.5, Figures 1.0, Lake 1.0, Steelers: 55.0, Opponents: 39.0

2-Pt. Conversions: Steelers 1-3, Opponents 1-1

RUSHING No. Yds Avg Long TD Foster 216 851 3.9 29t Morris 198 836 4.2 20 J. Williams 68 317 4.7 23 1 O'Donnell 31 80 2.6 18 McAfee (LG) 18 51 2.8 13 McAfee (TM) 16 56 3.50 13 Tomczak 22 5.5 13 Mills 3 18 6.0 17 Stone 2 7 3.5 4 Avery 2 2.0 Anderson 3 3.0 3 -0.2 Johnson 4 -1 Royals 1 -13 -13.0 -13 0 Steelers 546 2180 4.0 29t 15 421 1452 3.4 46 7 Opponents RECEIVING

1

2

1

0

0

0

0

Ω

	No.	Yds	Avg	Long	TD
J. Williams	51	378	7.4	23	2
Green	46	618	13.4	46	4
Johnson	38	577	15.2	84t	3
Thigpen	36	546	15.2	60t	4
Morris	22	204	9.3	49	0
Hastings	20	281	14.1	46	2
Foster	20	124	6.2	27	0
Mills	19	384	20.2	43	1
Stone	7	81	11.6	25	0
Hayes	5	50	10.0	17	1
McAfee (LG)	1	4	4.0	4	0
Avery	1	2	2.0	2	0
Keith	1	2	2.0	2	0
Steelers	266	3247	12.2	84t	17
Opponents	280	3249	11.6	76t	12

PASSING									
	Att	Cmp	Yds	Cmp%	TD	Int	Long	Sack/Lost	Rating
O'Donnell	370	212	2443	57.3	13	9	60t	35/250	78.9
Tomczak	93	54	804	58.1	4	0	84t	4/33	100.8
Steelers	463	266	3247	57.5	17	9	84t	39/283	83.3
Opponents	532	280	3256	52.6	12	17	76t	55/382	65.6

INTER	INTERCEPTIONS											
		No.	Yds	Avg	Long	TD						
Perry		7	112	16.0	42	0						
Woodson		4	109	27.3	37t	2						
Kirkland		2	0	0.0	0	0						
Brown		1	9	9.0	9	0						
Lloyd		1	8	8.0	8	0						
Lake		1	2	2.0	2	0						
G. Jones		1	0	0.0	0	0						
Steelers		17	240	14.1	42	2						
Opponents		9	106	11.8	35t	1						
PUNT1	NG											

FUNTE	111.							
	No.	Yds	Avg	Net	ТВ	In	Lg	В
Royals	97	3849	39.7	35.7	6	35	64	0
Steelers	97	3849	39.7	35.7	6	35	64	0
Opponents	97	4096	42.2	37.0	4	31	59	0
		,,,,,,,						

PUNI KETUKNS										
	Ret	FC	Yds	Avg	Long	TD				
Woodson	39	9	319	8.2	42	0				
Johnson	15	7	90	6.0	15	0				
Hastings	2	0	15	7.5	12	0				
Steelers	56	16	424	7.6	42	0				
Opponents	39	23	263	6.7	19	0				
_										

KICKOFF	KICKOFF RETURNS									
	No.	Yds	Avg	Long	TD					
Johnson	16	345	21.6	71	0					
Woodson	15	365	24.3	54	0					
Stone	11	182	16.5	31	0					
McAfee (LG)	7	113	16.1	29	0					
Thigpen	5	121	24.2	31	0					
Morris	4	114	28.5	45	0					
Mills	2	6	3.0	6	0					
Zgonina	2	8	4.0	8	0					
Steelers	55	1141	20.7	71	0					
Opponents	68	1530	22.5	95t	2					

LTETA	5U/A	.5			
	1-19	20-29	30-39	40-49	50+
Anderson	1/1	7/8	8/9	7/9	1/2
Steelers	1/1	7/8	8/9	7/9	1/2
Opponents	1/1	4/5	10/13	7/8	2/2
Anderson: (41G)(4	6N,25G)	(46G)(3	1G,38G)(42G,
25G,22G)(2	9G)(23	BG)(50G,	39G,37G	,40G)(39	Ĝ,
39G,30G)[1	9G,480	6,39G)(4	9N,54N,2	27N)(41G)

Opponents: (40G,31G,21G,32G)(23G,32N) ()(31G,40G,31G)(48N)(47G)(19G,49G) (20G,26N,51G)(32G,49G,38G)(52G,32B) (34G,36N,48G)(32G)(21G)(37G,40G,32G)

(49G,32N)(28G,28G)

Steelers

Opponents

1993 FINAL REGULAR-SEASON STATISTICS (Won 9, Lost 7)

SCI	IEDL	ILE		
Date	W-L	Score	Opponent	Attendance
9/5	L	24-13	San Francisco	57,502
9/12	L	27-0	at L.A. Rams	50,588
9/19	W	34-7	Cincinnati	53,682
9/27	W	45-17	at Atlanta	65,477
10/10	W	16-3	San Diego	55,264
10/17	W	37-14	New Orleans	56,056
10/24	L	28-23	at Cleveland	78,118
11/7	W	24-16	at Cincinnati	51,202
11/15	W	23-0	Buffalo	60,265
11/21	L	37-13	at Denver	74,840
11/28	L	23-3	at Houston	61,238
12/5	W	17-14	New England	51,358
12/13	W	21-20	at Miami	70,232
12/19	L	26-17	Houston	57,592
12/26	L	16-6	at Seattle	51,814
1/2	W	16-9	Cleveland	49,208

SCOR.	TD	Ru	Pa	Rt	PAT	FG	2Pt	Pts
Anderson	0	0	0	0	32/32	28/30	0	116
Foster	9	8	1	0	0/0	0/0	0	54
Green	5	0	5	0	0/0	0/0	0	30
Hoge	5	1	4	0	0/0	0/0	0	30
Stone	3	1	2	0	0/0	0/0	0	18
Thigpen	3	0	3	0	0/0	0/0	0	18
Thompson	3	3	0	0	0/0	0/0	0	18
Davidson	1	0	0	1	0/0	0/0	0	6
Kirkland	1	0	0	1	0/0	0/0	0	е
Mills	1	0	1	0	0/0	0/0	0	е
Woodson	1	0	0	1	0/0	0/0	0	E
Steelers	32	13	16	3	32/32	28/30	0	308
Opponents	30	6	16	8	29/30	24/29	0	281
Sacks: Gree	ene 1	12.5,	Evai	ns 6	.5, Llo	yd 6.0,	Lake	5.0
Brown 3.0,								
Kirkland 1.0				1.0,	Henry	1.0, St	eeler	s:
42.0, Oppo								
2-Pt. Conve	rsio	ns: S	iteel	ers	0-0, 0	pponen	ts 0-	0

INTERCE	PTIO	NS			
	No.	Yds	Avg	Long	TD
Woodson	8	138	17.3	63t	1
Perry	4	61	15.3	30	0
Lake	4	31	7.8	26	0
Johnson	3	51	17.0	26	0
Figures	1	78	78.0	78	0
Henry	1	10	10.0	10	0
Davidson	1	6	6.0	6	0
Steelers	24	386	16.1	78	1
Opponents	12	216	18.0	97t	2
PUNTING					
No.	Yds	Avg	Net 1	TB In	Lg B

TEAM STA	ITIS	111(S		

TEAM STATISTICS							
	Pittsburgh	Opponent					
Total First Downs	307	267					
Rushing	116	74					
Passing	180	163					
Penalty	11	30					
3rd Down: Made/Att	92/235	68/201					
3rd Down Pct.	39.1	33.8					
Total Net Yards	5235	4531					
Avg. Per Game	327.2	283.2					
Total Plays	1079	962					
Avg. Per Play	4.9	4.7					
Net Yards Rushing	2003	1368					
Avg. Per Game	125.2	85.5					
Total Rushes	491	399					
Net Yards Passing	3232	3163					
Avg. Per Game	202.2	197.7					
Sacked/Yards Lost	48/374	42/277					
Gross Yards	3606	3440					
Att./Completions	540/299	521/277					
Completion Pct.	55.4	53.2					
Had Intercepted	12	24					
Punts/Average	89/42.5	82/43.9					
Net Punting Avg.	89/34.2	82/38.1					
Penalties/Yards	100/861	77/652					
Fumbles/Ball Lost	28/15	37/14					
Touchdowns	32	30					
Rushing	13	6					
Passing	16	16					
Returns	3	8					
SCORE BY PERI	(OD						

Q1 Q2 Q3 Q4 OT Pts

38 110 79 81 0 308

75 102 40 64

RUSHING

ROBIIZA					
	No.	Yds	Avg	Long	TD
Thompson	205	763	3.7	36	3
Foster	177	711	4.0	38	8
Hoge	51	249	4.9	30	1
Stone	12	121	10.1	38t	1
O'Donnell	26	111	4.3	27	0
Worley	10	33	3.3	8	0
Mills	3	12	4.0	19	0
Cuthbert	1	7	7.0	7	0
Woodson	1	0	0.0	0	0
Tomczak	5	-4	-0.8	2	0
Steelers	491	2003	4.1	38t	13
Opponents	399	1368	3.4	37	6
RECEIV	ING				
	No.	Yds	Avg	Long	TD
Green	No. 63	Yds 942	Avg 15.0	Long 71t	TD
Green Stone			_		
	63	942	15.0	71t	5
Stone	63 41	942 587	15.0 14.3	71t 44	5
Stone Graham	63 41 38	942 587 579	15.0 14.3 15.2	71t 44 51	2
Stone Graham Thompson	63 41 38 38	942 587 579 259	15.0 14.3 15.2 6.8	71t 44 51 28	2
Stone Graham Thompson Hoge	63 41 38 38 38	942 587 579 259 247	15.0 14.3 15.2 6.8 7.5	71t 44 51 28 18	5 2 0 0
Stone Graham Thompson Hoge Mills	63 41 38 38 33 29	942 587 579 259 247 386	15.0 14.3 15.2 6.8 7.5 13.3	71t 44 51 28 18 30	5 2 0 0 4 1
Stone Graham Thompson Hoge Mills Foster	63 41 38 38 33 29 27	942 587 579 259 247 386 217	15.0 14.3 15.2 6.8 7.5 13.3 8.0	71t 44 51 28 18 30 21	5 2 0 0 4 1
Stone Graham Thompson Hoge Mills Foster Thigpen	63 41 38 38 33 29 27	942 587 579 259 247 386 217 154	15.0 14.3 15.2 6.8 7.5 13.3 8.0 17.1	71t 44 51 28 18 30 21 39t	5 2 0 0 4 1 1

44 14.7

12 12.0

0

12 0

71t 16

66t

13 4.3

299 3606 12.1

277 3440 12.4

1

1 3 3.0 3

Royals	89	3781	42.5	34.	2 :	3 28	3 61	. U
Steelers	89	3781	42.	5 34.	2 :	3 28	61	0
Opponents	82 :	3600	43.9	38.	1 (6 2	3 58	0
PUNT	REI	URN	S					
	Re	t F	c '	Yds	Avg	Lo	ng	TD
Woodson	4	1 1	1 3	38	8.2		39	n

15 3.0 6

16 678 13.6

0

91t 3

5 2

46 13 353 7.7 39 0

50

Figures

Steelers

Opponents

KICKOF	KICKOFF RETURNS									
	No.	Yds	Avg	Long	TD					
Woodson	15	294	19.6	44	0					
Hastings	12	177	14.8	22	0					
Stone	11	168	15.3	30	0					
Thompson	4	77	19.3	27	0					
Worley	4	85	21.3	26	0					
Hoge	3	33	11.0	15	0					
Cooper	1	2	2.0	2	0					
Thigpen	1	23	23.0	23	0					
Williams	1	19	19.0	19	0					
Steelers	52	878	16.9	44	0					
Opponents	54	1165	21.6	97t	1					

FIELD	GOAL	.5			
	1-19	20-29	30-39	40-49	50+
Anderson	1/1	8/9	14/14	5/6	0/0
Steelers	1/1	8/9	14/14	5/6	0/0
Opponents	0/0	7/7	9/10	6/9	2/3

PASSING									
	Att	Cmp	Yds	Cmp%	TD	Int	Long	Sack/Lost	Rating
O'Donnell	486	270	3208	55.6	14	7	71t	41/331	79.5
Tomczak	54	29	398	53.7	2	5	39t	7/43	51.3
Steelers	540	299	3606	55.4	16	12	71t	48/374	76.7
Opponents	521	277	3440	53.2	16	24	66t	42/277	64.9

0 281

Hastings

Worley

Jorden

Cuthbert

Steelers

Opponents

1992 FINAL REGULAR-SEASON STATISTICS (Won 11, Lost 5)

SCI	SCHEDULE							
Date	W-L	Score	Opponent	Attendance				
9/6	W	29-24	at Houston	63,713				
9/13	W	27-10	N.Y. Jets	56,050				
9/20	W	23-6	at San Diego	46,127				
9/27	L	17-3	at Green Bay	58,724				
10/11	L	17-9	at Cleveland	78,080				
10/19	W	20-0	Cincinnati	55,411				
10/25	W	27-3	at Kansas City	76,175				
11/1	W	21-20	Houston	58,074				
11/8	L	28-20	at Buffalo	80,924				
11/15	W	17-14	Detroit	52,242				
11/22	W	30-14	Indianapolis	51,101				
11/29	W	21-9	at Cincinnati	54,253				
12/6	W	20-14	Seattle	47,015				
12/13	L	30-6	at Chicago	52,904				
12/20	L	6-3	Minnesota	53,613				
12/27	W	23-13	Cleveland	53,776				

TEAM STATISTICS							
	Pittsburgh	Opponent					
Total First Downs	284	266					
Rushing	119	99					
Passing	143	146					
Penalty	22	21					
3rd Down: Made/Att	73/211	65/195					
3rd Down Pct.	34.6	33.3					
Total Net Yards	4906	4658					
Avg. Per Game	306.6	291.1					
Total Plays	989	949					
Avg. Per Play	5.0	4.9					
Net Yards Rushing	2156	1841					
Avg. Per Game	134.8	115.1					
Total Rushes	518	425					
Net Yards Passing	2750	2817					
Avg. Per Game	171.9	176.1					
Sacked/Yards Lost	36/248	40/296					
Gross Yards	3046	3065					
Att./Completions	431/249	478/252					
Completion Pct.	57.8	52.7					
Had Intercepted	14	22					
Punts/Average	74/42.1	74/42.0					
Net Punting Avg.	74/35.6	84/34.4					
Penalties/Yards	106/941	104/814					
Fumbles/Ball Lost	28/18	34/21					
Touchdowns	31	24					
Rushing	13	6					
Passing	15	15					
Returns	3	3					
SCORE BY PERI	nn _						

OUGHE DI I EN10D								
	Q1	Q2	Q3	Q4	OT	Pts		
Steelers	58	90	51	100	0	299		
Opponents	33	86	56	50	0	225		
DACCTNC								

PASSING									
	Att	Cmp	Yds	Cmp%	TD	Int	Long	Sack/Lost	Rating
O'Donnell	313	185	2283	59.1	13	9	51	27/208	83.6
Brister	116	63	719	54.3	2	5	42	13/88	61.0
Foster	1	0	0	0.0	0	0	0	0/0	39.6
Royals	1	1	44	100.0	0	0	44	0/0	118.8
Steelers	431	249	3046	57.8	15	14	51	40/296	77.7
Opponents	478	252	3065	52.7	15	22	81	36/248	64.0

Steelers

Opponents

SCOR	W:							
	TD	Ru	Pa	Rt	PAT	FG	2Pt	Pts
Anderson	0	0	0	0	29/31	28/36	0	113
Foster	11	11	0	0	0/0	0/0	0	66
Cooper	3	0	3	0	0/0	0/0	0	18
Mills	3	0	3	0	0/0	0/0	0	18
Stone	3	0	3	0	0/0	0/0	0	18
Green	2	0	2	0	0/0	0/0	0	12
Jorden	2	0	2	0	0/0	0/0	0	12
Davenport	1	0	0	1	0/0	0/0	0	6
Graham	1	0	1	0	0/0	0/0	0	6
Griffin	1	0	0	1	0/0	0/0	0	6
Hoge	1	0	1	0	0/0	0/0	0	6
O'Donnell	1	1	0	0	0/0	0/0	0	6
Thompson	1	1	0	0	0/0	0/0	0	6
Woodson	0	0	0	1	0/0	0/0	0	6
Steelers	31	13	15	3	29/31	28/36	0	299
Opponents	24	6	15	3	24/24	19/28	0	225
Sacks: Lloy	d 6.	5, Wo	ods	on 6	5.0, Will	iams 4	.5, E\	/ans
3.0, Little 3.0, Williams 3.0, Nickerson 2.0, Lake 2.0								
Jones 2.0, I			2.0,	Hov	we 2.0,	Steele	rs: 41	0.0,
Opponents								
2.Pt Conve	rein	ne. 9	tool	ore	n_n n _t	nonen	te N.	n

t. Conversions: Steelers 0-0, Opponents 0-0

RUSHIN	G				
	No.	Yds	Avg	Long	TD
oster	390	1690	4.3	69	11
hompson	35	157	4.5	25	1
loge	41	150	3.7	15	0
itone	12	118	9.8	30	0
Mills	1	20	20.0	20	0
Brister	10	16	1.6	8	0
Donnell 'Donnell	27	5	0.2	9	1
Villiams	2	0	0.0	2	0
teelers	518	2156	4.2	69	13
pponents	435	1841	4.2	44	6
RECETVI	ING				

KEGEIVI	NO				
	No.	Yds	Avg	Long	TD
Graham	49	711	14.5	51	1
oster	36	344	9.6	42	0
Stone	34	501	14.7	49	3
Mills	30	383	12.8	22	3
loge	28	231	8.3	20	1
hompson	22	278	12.6	29	0
Cooper	16	197	12.3	27	3
Green	14	152	10.9	24	2
Davenport	9	136	15.1	31	0
lorden	6	28	4.7	8	2
Didio	3	39	13.0	18	0
Villiams	1	44	44.0	44	0
hignen	1	2	2 በ	2	n

249 3046 12.2

252 3065 12.2

51

81 15

INTERCEPTIONS								
	No.	Yds	Avg	Long	TD			
Perry	6	69	11.5	34	0			
Johnson	5	67	13.4	35	0			
Woodson	4	90	22.5	57	0			
Griffin	3	98	32.7	65t	1			
Little	2	6	3.0	6	0			
Lloyd	1	35	35.0	35	0			
Williams	1	4	4.0	4	0			
Shelton	0	15	-	15	0			
Steelers	22	384	17.5	65t	1			
Opponents	14	235	16.8	77t	1			
DUNTTN	0							

	No.	Yds	Avg	Net	ТВ	In	Lg	В
Royals	73	3119	42.7	35.6	9	22	58	1
Steelers	73	3119	42.7	35.6	9	22	58	1
Opponents	74	3107	42.0	34.4	10	12	84	1

PUNT RETURNS								
	Ret	FC	Yds	Avg	Long	TD		
Woodson	32	13	364	11.4	80t	1		
Steelers	32	13	364	11.4	80t	1		
Opponents	39	7	308	7.9	36	0		
KICKOFF RETURNS								

KICKUFF KETUKNA								
	No.	Yds	Avg	Long	TD			
Woodson	25	469	18.8	32	0			
Stone	12	219	18.3	28	0			
Thompson	2	51	25.5	33	0			
Thigpen	2	44	22.0	29	0			
Hoge	2	28	14.0	17	0			
Bentley	1	17	17.0	17	0			
Mills	1	11	11.0	11	0			
Cooper	1	8	8.0	8	0			
Campbell	1	0	0.0	0	0			
Williams	1	0	0.0	0	0			
Steelers	48	847	17.6	33	0			
Opponents	52	1052	20.2	48	0			

FIELD GOALS							
	1-19	20-29	30-39	40-49	50+		
Anderson	0/0	12/13	12/15	4/6	0/2		
Steelers	0/0	12/13	12/15	4/6	0/2		
Opponents	1/1	5/7	8/11	3/7	2/2		
Toom Doo	ord						

1991 FINAL REGULAR-SEASON STATISTICS (Won 7, Lost 9)

Date	W-L	Score	Opponent	Attendance
9/1	W	26-20	San Diego	55,848
9/8	L	52-34	at Buffalo	79,545
9/15	W	20-6	New England	53,703
9/22	L	23-14	at Philadelphia	65,511
10/6	W	21-3	at Indianapolis	55,383
10/14	L	23-20	N.Y. Giants	57,608
10/20	L	27-7	Seattle	54,678
10/27	L	17-14	at Cleveland	78,285
11/3	L	20-13	at Denver	70,973
11/10	W	33-27/0T	at Cincinnati	55,503
11/17	L	41-14	Washington	56,813
11/24	W	26-24	Houston	45,795
11/28	L	20-10	at Dallas	62,253
12/8	L	31-6	at Houston	59,225
12/15	W	17-10	Cincinnati	35,420
12/22	W	17-10	Cleveland	47,070
TEA	AM S	STATIS	TICS	
			Pittsburgh	Opponent
Total Fir	st Do	wns	254	320
Rushing	g		82	98
Passing	3		158	194
Penalty			14	28

TEAM STATISTICS						
	Pittsburgh	Opponent				
Total First Downs	254	320				
Rushing	82	98				
Passing	158	194				
Penalty	14	28				
3rd Down: Made/Att	62/197	94/218				
3rd Down Pct.	31.5	43.1				
Total Net Yards	4581	5168				
Avg. Per Game	286.3	323.0				
Total Plays	915	1039				
Avg. Per Play	5.0	5.0				
Net Yards Rushing	1627	1582				
Avg. Per Game	101.7	98.9				
Total Rushes	394	466				
Net Yards Passing	2954	3586				
Avg. Per Game	186.4	224.1				
Sacked/Yards Lost	45/359	38/257				
Gross Yards	3313	3843				
Att./Completions	476/259	535/334				
Completion Pct.	54.4	62.4				
Had Intercepted	19	16				
Punts/Average	75/39.9	65/41.6				
Net Punting Avg.	75/36.3	84/35.3				
Penalties/Yards	116/933	84/685				
Fumbles/Ball Lost	37/14	27/11				
Touchdowns	32	38				
Rushing	8	14				
Passing	20	21				
Returns	4	3				

SCORE BY PERIOD									
	Q1	Q2	Q3	Q4	OT	Pts			
Steelers	42	53	67	124	6	292			
Opponents	61	116	54	113	0	344			

SCOR	M:							
	TD	Ru	Pa	Rt	PAT	FG	2Pt	Pts
Anderson	0	0	0	0	31/31	23/33	0	100
Green	6	0	6	0	0/0	0/0	0	36
Stone	5	0	5	0	0/0	0/0	0	30
W. Williams	4	4	0	0	0/0	0/0	0	24
Hoge	3	2	1	0	0/0	0/0	0	18
Cooper	2	0	2	0	0/0	0/0	0	17
Foster	2	1	1	0	0/0	0/0	0	17
Lipps	2	0	2	0	0/0	0/0	0	17
Mills	2	0	1	1	0/0	0/0	0	17
Calloway	1	0	1	0	0/0	0/0	0	ε
Cash	1	0	1	0	0/0	0/0	0	
Hinkle	1	0	0	1	0/0	0/0	0	
O'Donnell	1	1	0	0	0/0	0/0	0	
Shelton	1	0	0	1	0/0	0/0	0	
J. Williams	1	0	0	1	0/0	0/0	0	
Steelers	32	8	20	4	31/31	23/33	0	292
Opponents	38	14	21	3	38/38	26/41	0	344
Sacks: J. W	illian	ns 9	0.11	oud	8.0. W	illis 7.0	. Hin	kle

2.0,G. Williams 2.0, Evans 2.0, Jones 2.0, Veasey 2.0, Nickerson 1.0, Lake 1.0, Johnson 1.0, Woodson 1.0, Steelers: 38.0, Opponents: 45.0 2-Pt. Conversions: Steelers 0-0, Opponents 0-0

RUSHIN	G				
	No.	Yds	Avg	Long	TD
Hoge	165	610	3.7	24	2
Foster	96	488	5.1	56t	1
Williams	57	262	4.6	21	4
Worley	22	117	5.3	16	0
O'Donnell	18	82	4.6	22	1
Thompson	20	60	3.0	14	0
Brister	11	17	1.5	8	0
Stone	1	2	2.0	2	0
Stryzinski	4	-11	-2.8	0	0
Steelers	394	1627	4.1	56t	8
Opponents	466	1582	3.4	33	14
RECEIV	ING				
	No.	Yds	Avg	Long	TD
Lipps	55	671	12.2	35	2
Hoge	49	379	7.7	25	1
Green	41	582	14.2	49	6
Stone	32	649	20.3	89t	5
Calloway	15	254	16.9	33t	1
W. Williams	15	139	9.3	29	0
Thompson	14	118	84	32	Π

Lipps	55	671	12.2	35	2
Hoge	49	379	7.7	25	1
Green	41	582	14.2	49	6
Stone	32	649	20.3	89t	5
Calloway	15	254	16.9	33t	1
W. Williams	15	139	9.3	29	0
Thompson	14	118	8.4	32	0
Cooper	11	147	13.4	47t	2
Foster	9	117	13.0	31	1
Cash	7	90	12.9	20	1
Mularkey	6	67	11.2	21	0
Mills	3	79	26.3	35t	1
Graham	2	21	10.5	15	0
Steelers	259	3313	12.8	89t	20
Opponents	334	3843	11.5	66t	21

PASSING									
	Att	Cmp	Yds	Cmp%	TD	Int	Long	Sack/Lost	Rating
O'Donnell	286	156	1963	54.5	11	7	89t	30/214	78.8
Brister	190	103	1350	54.2	9	9	65t	15/145	72.9
Steelers	476	259	3313	54.4	20	16	89t	45/359	76.4
Opponents	535	334	3843	62.4	21	19	66t	38/257	82.3

INTERCEPTIONS									
	No.	Yds	Avg	Long	TD				
Everett	4	53	13.3	27	0				
Woodson	3	72	24.0	41	0				
Shelton	3	57	19.0	57t	1				
Hinkle	2	68	34.0	57t	1				
Vincent	2	52	26.0	27	0				
Griffin	1	22	22.0	22	0				
Little	1	5	5.0	5	0				
Jones	1	0	0.0	0	0				
Johnson	1	0	0.0	0	0				
Lloyd	1	0	0.0	0	0				
Steelers	19	329	17.3	57t	2				
Opponents	16	182	11.4	40	2				

PU	N	ш	N	G
----	---	---	---	---

No. Yds Avg Net TB In Lg B Stryzinski 74 2996 40.5 36.3 3 10 63 1 Steelers 74 2996 39.9 36.3 3 10 63 1 Opponents 65 2705 41.6 35.3 2 17 59 0

PUNT F	PUNT RETURNS									
	Ret	FC	Yds	Avg	Long	TD				
Woodson	28	12	320	11.4	40	0				
Graham	8	2	46	5.8	13	0				
Cash	1	0	6	6.0	6	0				
Mills	1	0	0	0.0	Ot	1				
Vincent	1	0	1	1.0	1	0				
Steelers	39	14	373	9.6	40	1				
Oppopante	20	27	210	72	24	n				

KICKOFF RETURNS										
	No.	Yds	Avg	Long	TD					
Woodson	44	880	20.0	47	0					
Mills	11	284	25.8	54	0					
Stone	6	75	12.5	25	0					
Graham	3	48	16.0	23	0					
McGovern	1	0	0.0	0	0					
Thompson	1	8	8.0	8	0					
Williams	1	19	19.0	19	0					
Steelers	67	1314	19.6	54	0					
Opponents	43	825	19.2	63	0					
ETELD C	DALC									

FIELD	GOAL	S			
	1-19	20-29	30-39	40-49	50+
Anderson	0/0	8/10	9/11	5/6	1/6
Steelers	0/0	8/10	9/11	5/6	1/6
Opponents	3/3	8/9	7/12	7/13	1/4

1990 FINAL REGULAR-SEASON STATISTICS (Won 9, Lost 7)

SCI	SCHEDULE						
Date	W-L	Score	Opponent	Attendance			
9/9	L	13-3	at Cleveland	78,298			
9/16	W	20-9	Houston	54,814			
9/23	L	20-3	at L.A. Raiders	50,657			
9/30	L	28-6	Miami	54,691			
10/7	W	36-14	San Diego	53,486			
10/14	W	34-17	at Denver	74,285			
10/21	L	27-7	at San Francisc	64,301			
10/29	W	41-10	L.A. Rams	56,466			
11/4	W	21-9	Atlanta	57,093			
11/18	L	27-3	at Cincinnati	60,064			
11/25	W	24-7	at N.Y. Jets	57,806			
12/2	L	16-12	Cincinnati	58,200			
12/9	W	24-3	New England	48,354			
12/16	W	9-6	at New Orleans	68,582			
12/23	W	35-0	Cleveland	51,665			
12/30	L	34-14	at Houston	56,906			

TEAM STATISTICS

	Pittsburgh	Opponent
Total First Downs	263	257
Rushing	93	102
Passing	150	130
Penalty	20	25
3rd Down: Made/Att	74/187	81/205
3rd Down Pct.	39.6	39.5
Total Net Yards	4525	4115
Avg. Per Game	282.8	257.2
Total Plays	897	940
Avg. Per Play	5.0	4.4
Net Yards Rushing	1880	1615
Avg. Per Game	117.5	100.9
Total Rushes	456	446
Net Yards Passing	2645	2500
Avg. Per Game	165.3	156.3
Sacked/Yards Lost	33/242	34/228
Gross Yards	2887	2728
Att./Completions	408/237	460/236
Completion Pct.	58.1	51.3
Had Intercepted	20	9
Punts/Average	66/37.2	64/40.9
Net Punting Avg.	66/34.1	64/33.7
Penalties/Yards	110/928	89/719
Fumbles/Ball Lost	40/17	33/18

SCURE BY PERIOD							
	Q1	Q2	QЗ	Q4	OT	Pts	
Steelers	64	71	54 1	.03	0	292	
Opponents	58	86	56	40	0	240	

33

11

20

2

Touchdowns

Rushing

Passing

Returns

PASSING									
	Att	Cmp	Yds	Cmp%	TD	Int	Long	Sack/Lost	Rating
Brister	387	223	2725	57.6	20	14	90	28/213	81.6
Strom	21	14	162	66.7	0	1	22	5/29	69.9
Steelers	408	237	2887	58.1	20	15	90	33/242	81.0
Opponents	460	236	2728	51.3	9	24	66t	34/228	54.3

26

13

9

4

SCORING								
	TD	Ru	Pa	Rt	PAT	FG	2Pt	Pts
Anderson	0	0	0	0	32/32	20/25	0	92
Hoge	10	7	3	0	0/0	0/0	0	60
Green	7	0	7	0	0/0	0/0	0	42
W. Williams	4	3	1	0	0/0	0/0	0	24
Lipps	3	0	3	0	0/0	0/0	0	18
Mularkey	3	0	3	0	0/0	0/0	0	18
Bell	1	0	1	0	0/0	0/0	0	6
Calloway	1	0	1	0	0/0	0/0	0	6
Foster	1	1	0	0	0/0	0/0	0	6
Johnson	1	0	0	1	0/0	0/0	0	6
Stone	1	0	1	0	0/0	0/0	0	6
Woodson	1	0	0	1	0/0	0/0	0	6
Steelers	33	11	20	2	32/32	20/25	0	292
Opponents	23	13	9	1	26/26	18/28	0	222
Sacks: G. W	illiar	ns 6	.0, W	illis	5.0, LI	oyd 4.5	,	
Davidson 3	.5, E	vans	3.0,	Fre	eman 2	2.0, Jen	kins	2.0,
Hinkle 2.0,	Nick	erso	n 2.0	l, Jo	nes 2.0	J. Wil	liams	S

Davidson 3.5, Evans 3.0, Freeman 2.0, Jenkins 2.0 Hinkle 2.0, Nickerson 2.0, Jones 2.0, J. Williams 1.0, Lake 1.0, Steelers: 34.0, Opponents: 33.0 2-Pt. Conversions: Steelers 0-0, Opponents 0-0

RUSHIN	G				
	No.	Yds	Avg	Long	TD
Hoge	203	772	3.8	41t	7
Worley	109	418	3.8	38	0
Williams	68	389	5.7	70t	3
Foster	36	203	5.6	38	1
Brister	25	64	2.6	11	0
Bell	5	18	3.6	12	0
Stryzinski	3	17	5.7	9	0
Strom	4	10	2.5	10	0
Lipps	1	-5	-5.0	-5	0
Stone	2	-6	-3.0	10	0
Steelers	456	1880	4.1	70t	11
Opponents	446	1615	3.6	31	13
DECETV	ING				

KECEIV	ING				
	No.	Yds	Avg	Long	TD
Lipps	50	682	13.6	37	3
Hoge	40	342	8.6	27	3
Green	34	387	11.4	46	7
Mularkey	32	365	11.4	28	3
Hill	25	391	15.6	66	0
Stone	19	332	17.5	90	1
Bell	12	137	11.4	43	1
Calloway	10	124	12.4	20t	1
Worley	8	70	8.8	27	0
W. Williams	5	42	8.4	13	1
0'Shea	1	13	13.0	13	0
Foster	1	2	2.0	2	0
Steelers	237	2887	12.2	90	20
Opponents	236	2728	11.6	66t	9

INTERC	EPTIO	NS			
	No.	Yds	Avg	Long	TD
Woodson	5	67	13.4	34	0
Griffin	4	75	18.8	36	0
Woodruff	3	110	36.7	59	0
Everett	3	2	0.7	2	0
Johnson	2	60	30.0	34	1
Little	1	35	35.0	35	0
Hinkle	1	19	19.0	19	0
Lloyd	1	9	9.0	9	0
Willis	1	5	5.0	5	0
Jones	1	3	3.0	3	0
Hall	1	0	0.0	0	0
Lake	1	0	0.0	0	0
Steelers	24	385	16.0	59	1
Opponents	15	124	8.3	24	C

PUNT			Avg	Net	ТВ	In	Lg	В
Stryzinski			_				_	
Steelers	65	2454	37.8	34.1	5	18	51	1
Opponents	64	2616	40.9	33.7	3	13	62	1

	Ret	FC	Yds	Avg	Long	TD	
Woodson	38	8	398	10.5	52t	1	
Hill	1	0	0	0.0	0	0	
Steelers	39	8	398	10.2	52t	1	
Opponents	16	32	105	6.6	39	0	
KICKOFF RETURNS							

KICKUFF RETURNS								
	No.	Yds	Avg	Long	TD			
Woodson	35	764	21.8	49	0			
Stone	5	91	18.2	24	0			
J. Williams	3	31	10.3	20	0			
Foster	3	29	9.7	13	0			
Griffin	2	16	8.0	14	0			
Green	1	16	16.0	16	0			
Lipps	1	9	9.0	9	0			
Steelers	50	956	19.1	49	0			
Opponents	56	1245	22.2	99t	1			

	TILLD COMES							
	1-19	20-29	30-39	40-49	50+			
Anderson	1/1	3/3	8/8	8/11	0/2			
Steelers	1/1	3/3	8/8	8/11	0/2			
Opponents	0/0	4/4	4/5	9/17	1/2			

FTFI N GNAIS

Total First Downs

3rd Down: Made/Att

3rd Down Pct.

Total Net Yards

Avg. Per Game

Fumbles/Ball Lost

Touchdowns

Rushing

Passing

Returns

Rushing

Passing

Penalty

1989 FINAL REGULAR-SEASON STATISTICS (Won 9, Lost 7)

SCORING

Date	W-L	Score	Opponent	Attendance
9/10	L	51-0	Cleveland	57,928
9/17	L	41-10	at Cincinnati	53,885
9/24	W	27-14	Minnesota	50,744
10/1	W	23-3	at Detroit	43,804
10/8	L	26-16	Cincinnati	52,785
10/15	W	17-7	at Cleveland	78,840
10/22	L	27-0	at Houston	59,091
10/29	W	23-17	Kansas City	54,194
11/5	L	34-7	at Denver	74,739
11/12	L	20-0	Chicago	56,505
11/19	W	20-17	San Diego	44,203
11/26	W	34-14	at Miami	59,936
12/3	L	23-16	Houston	40,541
12/10	W	13-0	at N.Y. Jets	41,037
12/17	W	28-10	New England	26,594
12/24	W	31-22	at Tampa Bay	29,690
TE	AM S	TATIS	TICS	
_			Pittsburgh	Opponent

244

106

117

21

66/209

31.6

2178

249.8

323

112

177

34

46.3

3541

346.8

40/21 38

16

17

5

106/229

OOOM	ш.	_						
	TD	Ru	Pa	Rt	PAT	FG	2Pt	Pt
Anderson	0	0	0	0	28/28	21/30	0	9:
Hoge	8	8	0	0	0/0	0/0	0	48
Lipps	6	1	5	0	0/0	0/0	0	36
Worley	5	5	0	0	0/0	0/0	0	30
Carter	4	1	3	0	0/0	0/0	0	24
Hill	1	0	1	0	0/0	0/0	0	
Mularkey	1	0	1	0	0/0	0/0	0	- (
Wallace	1	1	0	0	0/0	0/0	0	
W. Williams	1	1	0	0	0/0	0/0	0	- (
Woodson	1	0	0	1	0/0	0/0	0	
Steelers	28	17	10	1	28/28	21/30	0	259
Opponents	34	16	17	1	37/38	19/27	0	302
Sacks: Lloy	d 7.0	o, Wi	llis 6	.5, J	ohnso	n 4.5,		
J. Williams	3.0,	G. Wi	lliam	ns 3.	O, Little	e 2.0, J	ones	2.0
Lake 1.0, 01	savs	sky 1	.0, N	licke	erson 1	0,		
Steelers: 3	1.0,	Орро	nen	ts: 5	1.0			
2-Pt. Conve	rsio	ns: S	iteel	ers	0-0, Op	ponen	ts 0-	0

2-Pt. Conversions: Steelers 0-0, Opponents 0-0									
RUSHING									
	No.	Yds	Avg	Long	TD				
Worley	195	770	3.9	38	5				
Hoge	186	621	3.3	31	8				
Lipps	13	180	13.8	58t	1				
W. Williams	37	131	3.5	13	1				
Stone	10	53	5.3	32	0				
Brister	27	25	0.9	15	0				
Blackledge	9	20	2.2	11	0				
Carter	11	16	1.5	7	1				
Wallace	5	10	2.0	5	1				
Tyrrell	1	3	3.0	3	0				
Strom	4	-3	-0.8	0	0				
Newsome	2	-8	-4.0	0	0				
Steelers	500	1818	3.6	58t	17				
Opponents	498	2008	4.0	65t	16				
RECEIV	ING								

newsome	2	-8	-4.0	U	U
Steelers	500	1818	3.6	58t	17
Opponents	498	2008	4.0	65t	16
RECEIVI	NG				
	No.	Yds	Avg	Long	TD
Lipps	50	944	18.9	79t	5
Carter	38	267	7.0	22t	3
Hoge	34	271	8.0	22	0
Hill	28	455	16.3	53	1
Mularkey	22	326	14.8	34	1
Worley	15	113	7.5	19	0
Stone	7	92	13.1	16	0
W. Williams	6	48	8.0	16	0
Stock	4	74	18.5	27	0
Thompson	4	74	18.5	28	0
D'Shea	1	8	8.0	8	0
Brister	1	-10	-10.0	-10	0
Steelers	210	2662	12.7	79t	10
Opponents	290	3721	12.8	66t	17

			INTERC	EPTIO	NS
FG	2Pt	Pts		No.	Yd
21/30	0	91	Woodruff	4	5
0/0	0	48	Everett	3	Е
0/0	0	36	Lloyd	3	4
0/0	0	30	Woodson	3	3
0/0	0	24	Little	3	2
0/0	0	6	Griffin	1	1
0/0	0	6	Hall	1	
0/0	0	6	Hinkle	1	
0/0	0	6	Johnson	1	
0/0	0	6	Lake	1	
21/30	0	259	Steelers	21	26
19/27	0	302	Opponents	13	10
n 4.5, e 2.0, J	ones	2.0,	PUNTIN	IG	
n					

	No.	Yds	Avg	Long	TD
Woodruff	4	57	14.3	35	0
Everett	3	68	22.7	32	0
Lloyd	3	49	16.3	31	0
Woodson	3	39	13.0	39	0
Little	3	23	7.7	13	0
Griffin	1	15	15.0	15	0
Hall	1	6	6.0	6	0
Hinkle	1	4	4.0	4	0
Johnson	1	0	0.0	0	0
Lake	1	0	0.0	0	0
Steelers	21	261	12.4	39	0
Opponents	13	103	7.9	21	1
PUNTING	;				

	No.	Yds	Avg	Net	TB	In	Lg	В
Newsome	82	3368	41.1	34.1	9	15	57	1
Steelers	82	3368	41.1	34.1	9	15	57	1
Opponents	69	2793	40.5	33.8	9	16	62	0

PUNT F	PUNT RETURNS								
	Ret	FC	Yds	Avg	Long	TD			
Woodson	29	2	207	7.1	20	0			
Hill	5	0	22	4.4	12	0			
Lipps	4	0	27	6.8	9	0			
Johnson	2	0	22	11.0	13	0			
Steelers	40	2	278	7.0	20	0			
Opponents	45	19	361	8.0	42	0			
KICKO	FF RI	1111	RNS						

KICKUFF RETURNS									
	No.	Yds	Avg	Long	TD				
Woodson	36	982	27.3	84t	1				
Stone	7	173	24.7	73	0				
Thompson	4	41	10.3	15	0				
J. Williams	4	31	7.8	22	0				
J. Johnson	3	43	14.3	19	0				
Griffin	1	21	21.0	21	0				
Hinnant	1	13	13.0	13	0				
Steelers	56	1304	23.3	84t	1				
Opponents	53	1096	20.7	42	0				
FIFI D GDAIS									

FIELD	GOAL	.5			
	1-19	20-29	30-39	40-49	50+
Anderson	2/2	5/5	5/8	9/15	0/0
Steelers	2/2	5/5	5/8	9/15	0/0
Opponents	0/0	11/11	3/8	3/6	2/2

Total Plays	955	1077
Avg. Per Play	4.2	5.2
Net Yards Rushing	1818	2008
Avg. Per Game	113.6	125.5
Total Rushes	500	498
Net Yards Passing	2178	3541
Avg. Per Game	157.4	188.8
Sacked/Yards Lost	43/220	39/229
Gross Yards	2738	3249
Att./Completions	404/210	548/290
Completion Pct.	52.0	52.9
Had Intercepted	13	21
Punts/Average	83/40.6	69/40.5
Net Punting Avg.	83/34.1	84/33.8
Penalties/Yards	116/986	96/785

SCORE BY PERIOD										
	Q1	Q2	Q3	Q4	ОТ	Pts				
Steelers	57	91	72	45	0	265				
Opponents	78	110	60	78	0	326				

32/18

29

17

10

2

PASSING									
	Att	Cmp	Yds	Cmp%	TD	Int	Long	Sack/Lost	Rating
Brister	342	187	2365	54.7	9	10	79t	45/452	73.1
Blackledge	60	22	282	36.7	1	3	30	4/25	36.9
Carter	1	1	15	100.0	0	0	15	2/7	118.8
Strom	1	0	0	0.0	0	0	0	0/0	39.6
Steelers	404	210	2662	52.0	10	13	79t	51/484	67.7
Onnonents	548	290	3721	52 9	17	21	66t	31/180	68.8

1988 FINAL REGULAR-SEASON STATISTICS (Won 5, Lost 11)

SCI	SCHEDULE							
Date	W-L	Score	Opponent	Attendance				
9/4	W	24-21	Dallas	56,813				
9/11	L	30-29	at Washington	54,083				
9/18	L	17-12	Cincinnati	56,647				
9/25	L	36-28	at Buffalo	78,735				
10/2	L	23-9	Cleveland	56,410				
10/9	L	31-14	at Phoenix	53,278				
10/16	L	34-14	Houston	52,229				
10/23	W	39-21	Denver	49,811				
10/30	L	24-20	at N.Y. Jets	64,862				
11/6	L	42-7	at Cincinnati	56,403				
11/13	L	27-26	Philadelphia	46,026				
11/20	L	27-7	at Cleveland	77,131				
11/27	W	16-10	Kansas City	42,057				
12/4	W	37-34	at Houston	47,791				
12/11	L	20-14	at San Diego	33,816				
12/18	W	40-24	Miami	36,051				
TEA	IM S	TATIS	TICS					

	Pittsburgh	Opponent
Total First Downs	292	319
Rushing	120	110
Passing	150	181
Penalty	22	28
3rd Down: Made/Att	78/216	98/225
3rd Down Pct.	36.1	43.6
Total Net Yards	5204	5805
Avg. Per Game	325.3	362.8
Total Plays	1030	1067
Avg. Per Play	5.1	5.4
Net Yards Rushing	2228	1864
Avg. Per Game	139.3	116.5
Total Rushes	499	516
Net Yards Passing	2976	3941
Avg. Per Game	186.0	246.3
Sacked/Yards Lost	42/331	19/145
Gross Yards	3307	4086
Att./Completions	489/226	532/309
Completion Pct.	46.2	58.1
Had Intercepted	20	20
Punts/Average	71/41.5	67/40.7
Net Punting Avg.	71/32.8	67/35.0
Penalties/Yards	99/803	79/705
Fumbles/Ball Lost	40/19	35/13
Touchdowns	36	49
Rushing	17	20
Passing	15	25
Returns	4	4

	Q1	Q2	Q 3	Q4	ОТ	Pts
Steelers	85	94	47	110	0	336
Opponents	64	138	103	116	0	421
Opponents	64	138	103	116		0

Steelers	85	94	47	110	0	336	Pollard		2	22	11.0
Opponents	64	138	103	116	0	421	Hinnan	t	1	23	23.0
							Steeler	s	226	3307	14.6
							Oppone	ents	309	4086	13.2
PASSING											
	Att	(Cmp	•	Yds	Cmp	o% 1	TD	Int	Long	Sack
Brister	370		175	26	34	47	.3 1	1	14	89t	36
									_		

SCOR	W:							
	TD	Ru	Pa	Rt	PAT	FG	2Pt	Pts
Anderson	0	0	0	0	34/35	28/36	0	118
Brister	6	6	0	0	0/0	0/0	0	36
Hoge	6	3	3	0	0/0	0/0	0	36
Lipps	6	1	5	0	0/0	0/0	0	36
Carter	5	3	2	0	0/0	0/0	0	30
Jackson	3	3	0	0	0/0	0/0	0	18
Stone	2	0	1	1	0/0	0/0	0	12
Blackledge	1	1	0	0	0/0	0/0	0	6
Gothard	1	0	1	0	0/0	0/0	0	6
Jordan	1	0	0	1	0/0	0/0	0	6
Lockett	1	0	1	0	0/0	0/0	0	6
Thompson	1	0	1	0	0/0	0/0	0	6
W. Williams	1	0	1	0	0/0	0/0	0	6
Woodruff	1	0	0	1	0/0	0/0	0	6
Woodson	1	0	0	1	0/0	0/0	0	6
Steelers	36	17	15	4	34/36	28/36	0	336
Opponents	47	20	25	2	47/48	26/32	0	409
Sacks: John	Sacks: Johnson 4.0, Nickerson 3.5, G. Williams 3.5,							
Carr 3.5, Joi	nes	1.5, F	Rees	e 1.	O, Woo	dson O	.5, LI	oyd
0.5, Hinkle	0.5,	Thon	nas (0.5,				

Steelers: 19.0, Opponents: 42.0 2-Pt. Conversions: Steelers 0-0, Opponents 0-0

RUSHING									
	No.	Yds	Avg	Long	TD				
Hoge	170	705	4.1	20	3				
Williams	87	409	4.7	33	0				
Jackson	74	315	4.3	29t	3				
Carter	36	216	6.0	64t	3				
Brister	45	209	4.6	20	6				
Lipps	6	129	21.5	39t	1				
Stone	40	127	3.2	11	0				
Pollard	31	93	3.0	7	0				
Blackledge	8	25	3.1	10	1				
Newsome	2	0	0.0	0	0				
Steelers	499	2228	4.5	64t	17				
Opponents	516	1864	3.6	64	20				
RECEIV	TNG								

KEGEIVING								
	No.	Yds	Avg	Long	TD			
Lipps	50	973	19.5	89t	5			
Hoge	50	487	9.7	40	3			
Carter	32	363	11.3	33	2			
Lockett	22	365	16.6	44	1			
Thompson	16	370	23.1	50	1			
Gothard	12	121	10.1	26	1			
Stone	11	196	17.8	72t	1			
W. Williams	11	66	6.0	21	1			
Johnson	10	237	23.7	60	0			
Jackson	9	84	9.3	24	0			
Pollard	2	22	11.0	19	0			
Hinnant	1	23	23.0	23	0			
Steelers	226	3307	14.6	89t	15			
Opponents	309	4086	13.2	86t	25			

-					
INTERCE	PTIO	NS			
	No.	Yds	Avg	Long	TD
Woodruff	4	109	27.3	78t	1
Woodson	4	98	24.5	29	0
Everett	3	31	10.3	29	0
Griffin	2	63	31.5	33	0
Jordan	1	28	28.0	28t	1
Carr	1	27	27.0	27	0
Gowdy	1	24	24.0	24	0
Hinkle	1	1	1.0	1	0
Little	1	0	0.0	0	0
Nickerson	1	0	0.0	0	0
Sanchez	1	0	0.0	0	0
Steelers	20	381	19.1	78t	2
Opponents	20	367	18.4	75t	1
DUNTTN	_				

PUNTING

No. Yds Avg Net TB In Lg B Newsome 65 2950 45.4 32.8 10 9 62 0 65 2950 45.4 32.8 10 9 62 6 Opponents 67 2726 40.7 35.0 3 16 63 0

PUNI RETURNS									
	Ret	FC	Yds	Avg	Long	TD			
Woodson	33	6	281	8.5	28	C			
Lipps	4	2	30	7.5	11	C			
Sanchez	2	4	11	5.5	6	C			
Steelers	39	12	322	8.3	28	C			
Opponents	40	9	418	10.5	32	C			

KICKUFF RETURNS								
	No.	Yds	Avg	Long	TD			
Woodson	37	850	23.0	92t	1			
Stone	29	610	21.0	92t	1			
Sanchez	4	71	17.8	19	0			
Boyle	1	19	19.0	19	0			
Jackson	1	10	10.0	10	0			
W. Williams	1	10	10.0	10	0			
Blankenship	1	5	5.0	5	0			
Steelers	74	1575	21.3	92t	2			
0	60	4254	24.4	004				

FIELD GOALS									
	1-19	20-29	30-39	40-49	50+				
Anderson	1/1	11/11	9/10	6/12	1/2				
Steelers	1/1	11/11	9/10	6/12	1/2				
Opponents	3/3	6/7	9/10	7/10	1/2				

PASSING									
	Att	Cmp	Yds	Cmp%	TD	Int	Long	Sack/Lost	Rating
Brister	370	175	2634	47.3	11	14	89t	36/292	65.3
Blackledge	79	38	494	48.1	2	3	34	4/25	60.8
Bono	35	10	110	28.6	1	2	15	1/8	25.9
Carter	3	2	56	66.7	0	0	40	0/0	109.7
Lipps	2	1	13	50.0	1	1	13t	1/6	70.8
Steelers	489	226	3307	46.2	15	20	89t	42/331	62.0
Opponents	532	309	4086	58.1	25	20	86t	19/145	82.5

N STATISTICS (Won 8, Lost 7)

SCI	HED	ULE		
Date	W-L	Score	Opponent	Attendance
9/13	W	30-17	San Francisco	55,735
9/20	L	34-10	at Cleveland	79,543
9/27		Cancelled	N.Y. Jets [Player Strike)
10/4	W	28-12	at Atlanta	16,667
10/11	L	31-21	at L.A. Rams	20,219
10/18	W	21-7	Indianapolis	34,627
10/25	W	23-20	Cincinnati	53,692
11/1	L	35-24	at Miami	52,578
11/8	W	17-16	at Kansas City	45,249
11/15	L	23-3	Houston	56,177
11/22	W	30-16	at Cincinnati	59,910
11/29	L	20-16	New Orleans	47,896
12/6	W	13-9	Seattle	48,881
12/13	W	20-16	at San Diego	51,605
12/20	L	24-16	at Houston	38,683
12/26	L	19-13	Cleveland	56,394
TE	M S	STATIS	TICS	
			Pittsburgh	Opponent
Total Fir	st Do	wns	263	289
Rushing	3		114	94
Passing	,		126	170
Penalty			23	25
3rd Dov	vn: Ma	ade/Att	86/229	78/222
3rd Dov	vn Pc1	t.	39.5	34.0
Total Ne	t Yard	is	4410	4920
Avg. Per	Gam	е	294.0	328.0
Total Pla	ays		973	962
Avg. Pei	Play		4.5	5.1
Net Yard	is Ru	shing	2144	1610
Avg. Per			142.9	107.3
Total Ru	shes		517	455
Net Yard			2266	3310
	C	0	151.1	220.7
-				
Avg. Pei Sacked	/Yard		27/198	26/196
-	/Yard			

	Pittsburgh	Opponent
Total First Downs	263	289
Rushing	114	94
Passing	126	170
Penalty	23	25
3rd Down: Made/Att	86/229	78/222
3rd Down Pct.	39.5	34.0
Total Net Yards	4410	4920
Avg. Per Game	294.0	328.0
Total Plays	973	962
Avg. Per Play	4.5	5.1
Net Yards Rushing	2144	1610
Avg. Per Game	142.9	107.3
Total Rushes	517	455
Net Yards Passing	2266	3310
Avg. Per Game	151.1	220.7
Sacked/Yards Lost	27/198	26/196
Gross Yards	2464	3506
Att./Completions	429/198	481/290
Completion Pct.	46.2	60.3
Had Intercepted	25	27
Punts/Average	82/40.2	70/39.2
Net Punting Avg.	82/31.2	70/33.4
Penalties/Yards	105/801	95/771
Fumbles/Ball Lost	37/8	41/17
Touchdowns	31	34
Rushing	11	8
Passing	13	22
Returns	7	4

SCORE BY PERIOD								
	Q1	Q2	Q3	Q4	OT	Pts		
Steelers	50	88	51	96	0	285		
Opponents	45	79	77	98	0	299		

SCORI	NE							
	TD	Ru	Pa	Rt	PAT	FG	2Pt	Pts
Anderson	0	0	0	0 2	21/21	22/27	0	87
Carter	3	0	3	0	0/0	0/0	0	18
Malone	3	3	0	0	0/0	0/0	0	18
Pollard	3	3	0	0	0/0	0/0	0	18
Abercrombie	2	2	0	0	0/0	0/0	0	12
Alston	2	0	2	0	0/0	0/0	0	12
Stallworth	2	0	2	0	0/0	0/0	0	12
Trout	0	0	0	0 1	0/10	0/2	0	10
Bono	1	1	0	0	0/0	0/0	0	6
Clinkscales	1	0	1	0	0/0	0/0	0	6
Gothard	1	0	1	0	0/0	0/0	0	6
Gowdy	1	0	0	1	0/0	0/0	0	6
Hall	2	0	0	2	0/0	0/0	0	6
Hairston	1	0	1	0	0/0	0/0	0	6
Hoge	1	0	1	0	0/0	0/0	0	6
Jackson	1	1	0	0	0/0	0/0	0	6
Lockett	1	0	1	0	0/0	0/0	0	6
Sanders	1	1	0	0	0/0	0/0	0	6
Shell	2	0	0	2	0/0	0/0	0	6
Thompson	1	0	1	0	0/0	0/0	0	6
Woodruff	1	0	0	1	0/0	0/0	0	6
Woodson	1	0	0	1	0/0	0/0	0	6
Steelers	29	11	13	5 3	31/31	22/29	0	273
Opponents	31	8	22	13	31/33	20/26	0	281
Sacks: Merri 3.0, Hinkle 2 1.0, J. Williar Steelers: 26	.0, 1 ns :	eam L.O, V	2.0, Varre	Little n 1.0	1.5, C , G. Wi	ole 1.0	, Dav	
2-Pt. Conve	rsio	ns: S	iteel	ers ()-0, Op	ponen	ts 0-	0
RUSHI	N	;						
		No)	Yds	s Av	g Loi	ng	TD
Jackson		18	0	698	3.	.9 3	39	1
Pollard		12	8	536	5 4	.2 3	33	3
Abercrombie	9	12	3	459	3.	.7 2	8t	2
Molono		2	4	165		0 4	2.	2

RUSHIN	6		RUSHING										
	No.	Yds	Avg	Long	TD								
Jackson	180	696	3.9	39	1								
Pollard	128	536	4.2	33	3								
Abercrombie	123	459	3.7	28t	2								
Malone	34	162	4.8	42t	3								
Stone	17	135	7.9	51	0								
Sanders	11	65	5.9	14	1								
BoNo.	8	27	3.4	23	1								
Collier	4	20	5.0	12	0								
Newsome	2	16	8.0	16	0								
Carter	5	12	2.4	4	0								
Hoge	3	8	2.7	5	0								
Reeder	2	8	4.0	4	0								
Steelers	517	2144	4.1	51	11								
Opponents	455	1610	3.5	58	8								
RECEIVI	NG												

	No.	Yds	Avg	Long	TD
Stallworth	41	521	12.7	45	2
Abercrombie	24	209	8.7	24	0
Thompson	17	313	18.4	63	1
Sweeney	16	217	13.6	34	0
Carter	16	180	11.3	26t	3
Pollard	14	77	5.5	17	0
Clinkscales	13	240	18.5	57	1
Lee	12	124	10.3	24	0
Lipps	11	164	14.9	27	0
Lockett	7	116	16.6	25	1
Steelers	198	2464	12.4	63	13
Opponents	290	3506	12.1	52t	22

PASSIN	6								
	Att	Cmp	Yds	Cmp%	TD	Int	Long	Sack/Lost	Rating
Malone	336	156	1896	46.4	6	19	63	18/151	46.7
Bono	74	34	438	45.9	5	2	57	6/30	76.3
Brister	12	4	20	33.3	0	3	10	2/14	2.8
Collier	7	4	110	57.1	2	1	49	1/3	101.8
Steelers	429	198	2464	46.2	13	25	63	27/198	50.3
Opponents	481	290	3506	60.3	22	27	52t	26/196	74.6

INTERCEPTIONS										
	No.	Yds	Avg	Long	TD					
Woodruff	5	91	18.2	33t	1					
Hall	3	29	9.7	25t	1					
Everett	3	22	7.3	21	0					
Hinkle	3	15	5.0	8	0					
Gowdy	2	50	25.0	45t	1					
Merriweather	2	26	13.0	15	0					
Griffin	2	2	1.0	2	0					
Shell	1	50	50.0	50t	1					
Woodson	1	45	45.0	45t	1					
Riley	1	4	4.0	4	0					
Sheffield	1	2	2.0	2	0					
Cole	1	0	0.0	0	0					
Edwards	1	0	0.0	0	0					
Williams	1	0	0.0	0	0					
Steelers	27	336	12.4	50t	5					
Opponents	25	330	13.2	49	1					

PUNI.	PUNIING											
	No.	Yds	Avg	Net	ТВ	In	Lg	В				
Newsome	64	2678	41.8	31.5	13	8	57	1				
Bruno	16	619	38.7	30.4	4	5	56	1				
Steelers	80	3297	41.2	31.2	17	13	57	2				
Opponents	70	2741	39.2	33.4	8	17	55	0				

PUNIF	PUNI RETURNS									
	Ret	FC	Yds	Avg	Long	TD				
Woodson	16	1	135	8.4	20	C				
Lipps	7	1	46	6.6	12	C				
Anderson	7	1	38	5.4	10	C				
Everett	4	2	22	5.5	11	C				
Lockett	2	1	3	1.5	5	C				
Steelers	36	6	244	6.8	20	C				
Opponents	46	7	395	8.6	44	0				

KICKOFF RETURNS									
	No.	Yds	Avg	Long	TD				
Woodson	36	982	27.3	84t	1				
Stone	7	173	24.7	73	0				
Thompson	4	41	10.3	15	0				
J. Williams	4	31	7.8	22	0				
J. Johnson	3	43	14.3	19	0				
Griffin	1	21	21.0	21	0				
Hinnant	1	13	13.0	13	0				
Steelers	56	1304	23.3	84t	1				
Opponents	53	1096	20.7	42	0				

FIELD GOALS								
	1-19	20-29	30-39	40-49	50+			
Anderson	0/0	8/9	4/4	8/12	2/2			
Trout	0/0	0/1	0/1	0/0	0/0			
Steelers	0/0	8/10	4/5	8/12	2/2			
Opponents	0/0	6/6	10/10	4/7	0/3			

1986 FINAL REGULAR-SEASON STATISTICS (Won 6, Lost 10)

SCI	IED	ULE					
Date	W-L	Score	Opponent	Attendance			
9/7	L	30-0	at Seattle	61,461			
9/15	L	21-10	Denver	57,305			
9/21	L	31-7	at Minnesota	56,795			
9/28	W	22-16/0T	at Houston	42,001			
10/5	L	27-24	Cleveland	57,327			
10/13	L	24-22	at Cincinnati	54,283			
10/19	L	34-0	New England	54,743			
10/26	W	30-9	Cincinnati	50,815			
11/2	W	27-3	Green Bay	52,831			
11/9	L	16-12	at Buffalo	72,000			
11/16	W	21-10	Houston	49,724			
11/23	L	37-31/0T	at Cleveland	76,452			
11/30	L	13-10/0T	at Chicago	61,425			
12/7	W	27-17	Detroit	45,042			
12/13	W	45-24	at N.Y. Jets	58,044			
12/21	L	24-19	Kansas City	47,150			
TEA	TEAM STATISTICS						

	Pittsburgh	Opponent
Total First Downs	292	303
Rushing	125	97
Passing	140	176
Penalty	27	30
3rd Down: Made/Att	86/232	81/228
3rd Down Pct.	37.1	35.5
Total Net Yards	4811	5252
Avg. Per Game	300.7	328.3
Total Plays	1075	1050
Avg. Per Play	4.5	5.0
Net Yards Rushing	2223	1872
Avg. Per Game	138.9	117.0
Total Rushes	564	471
Net Yards Passing	2588	3380
Avg. Per Game	161.8	211.3
Sacked/Yards Lost	20/159	43/289

2747

491/238

48.5

20

89/38.7

89/30.6

104/853

28/16

35

18

16

1

Gross Yards Att./Completions

Completion Pct. Had Intercepted

Punts/Average

Net Punting Avg.

Penalties/Yards

Touchdowns

Rushing

Passing

Returns

Fumbles/Ball Lost

3669

58.0

536/311

20

82/31.0

31/13 39

10

22

108/899

82/39.0

SCORE BY	PER.	IOD				
	Q1	Q2	Q3	Q4	OT	Pts
Steelers	51	83	90	77	6	307
Opponents	67	129	54	77	9	336

PASSING									
	Att	Cmp	Yds	Cmp%	TD	Int	Long	Sack/Lost	Rating
Malone	425	216	2444	50.8	15	18	48	13/97	62.5
Brister	60	21	291	35.0	0	2	58	6/57	37.6
Campbell	4	0	0	0.0	0	0	0	1/5	39.6
Newsome	2	1	12	50.0	1	0	12t	0/0	108.3
Steelers	491	238	2747	48.5	16	20	58	20/159	59.7
Opponents	536	311	3669	58.0	22	20	55t	43/289	77.1

SCOR	W:							
	TD	Ru	Pa	Rt	PAT	FG	2Pt	Pts
Anderson	0	0	0	0	32/32	21/32	0	95
Abercrombi	e 8	6	2	0	0/0	0/0	0	48
Jackson	5	5	0	0	0/0	0/0	0	30
Malone	5	5	0	0	0/0	0/0	0	30
Thompson	5	0	5	0	0/0	0/0	0	30
Erenberg	4	1	3	0	0/0	0/0	0	24
Lipps	3	2	1	0	0/0	0/0	0	18
Brister	1	1	0	0	0/0	0/0	0	6
Gothard	1	0	1	0	0/0	0/0	0	6
Sanchez	1	0	0	1	0/0	0/0	0	6
Stallworth	1	0	1	0	0/0	0/0	0	6
Sweeney	1	0	1	0	0/0	0/0	0	6
Steelers	35	18	16	1	32/34	21/32	0	307
Opponents	39	10	22	7	36/38	22/39	0	324
Sacks: Willi	s 12	.0, G	ary 6	5.5,	Merriw	eather	6.0,	
Nelson 5.0,	Hinl	kle 4	.5, G	. Wi	lliams 3	3.5, Dur	nn 2.	5,
Sims 1.0, Te	am	1.0,	Little	0.5	, Cole (0.5		

Steelers: 43.0, Opponents: 20.0 2-Pt. Conversions: Steelers 0-0, Opponents 0-0

RUSHIN	G				
	No.	Yds	Avg	Long	TD
Jackson	216	910	4.2	31	5
Abercrombie	214	877	4.1	38t	6
Erenberg	42	170	4.0	17	1
Malone	31	107	3.5	45	5
Pollard	24	86	3.6	12	0
Hughes	14	32	2.3	8	0
Reeder	6	20	3.3	6	0
Sanders	4	12	3.0	13	0
Brister	6	10	1.7	9	1
Seitz	3	2	0.7	2	0
Lipps	4	-3	-0.8	8	0
Steelers	564	2223	3.9	45	18
Opponents	471	1872	4.0	61t	10
DECETVI	MC				

RECEIVI	NG				
	No.	Yds	Avg	Long	TD
Abercrombie	47	395	8.4	27	2
Lipps	38	590	15.5	48	3
Stallworth	34	466	13.7	40t	1
Erenberg	27	217	8.0	19	3
Sweeney	21	337	16.0	58	1
Gothard	21	246	11.7	34	1
Thompson	17	191	11.2	20	5
Jackson	17	176	9.9	28	0
Hughes	10	98	9.8	22	0
Sanders	2	19	9.5	10	0
Pollard	2	15	7.5	10	0
Reeder	2	4	2.0	3	0
Steelers	238	2747	11.5	58	16
Opponents	311	3669	11.8	55t	22

_					
INTERCE	PTIO	NS			
	No.	Yds	Avg	Long	TD
Sanchez	3	71	23.7	67t	1
Williams	3	44	14.7	25	0
Shell	3	29	9.7	17	0
Woods	3	26	8.7	23	0
Clayton	3	18	6.0	14	0
Hinkle	3	7	2.3	6	0
Merriweather	2	14	7.0	11	0
Swain	0	9	1.0	1	0
Steelers	20	218	10.9	67t	1
Opponents	20	244	12.2	37t	2
PUNTING	;				

No.	Yds	Avg	Net	TB	In	Lg	В
86	3447	40.1	38.7	11	18	64	0
86	3447	40.1	38.7	11	18	64	0
82	3194	39.0	31.0	7	17	69	0
	86 86	86 3447 86 3447	86 3447 40.1 86 3447 40.1	86 3447 40.1 38.7 86 3447 40.1 38.7	86 3447 40.1 38.7 11 86 3447 40.1 38.7 11	86 3447 40.1 38.7 11 18 86 3447 40.1 38.7 11 18	No. Yds Avg Net IB In Lg 86 3447 40.1 38.7 11 18 64 86 3447 40.1 38.7 11 18 64 82 3194 39.0 31.0 7 17 69

PUNT F	₹ETU	RNS				
	Ret	FC	Yds	Avg	Long	TD
Woods	33	12	294	8.9	41	0
Lipps	3	1	16	5.3	10	0
Steelers	36	13	310	8.6	41	0
Opponents	34	14	364	10.7	44	0
KTCKO	EE RI	1111	2NS			

KICKOFF	KI TU	KICKOFF RETURNS								
	No.	Yds	Avg	Long	TD					
Sanchez	25	591	23.6	64	0					
Elder	21	425	20.2	36	0					
Sanders	8	148	18.5	29	0					
Reeder	4	52	13.0	17	0					
Hughes	2	16	8.0	16	0					
Seitz	2	25	12.5	14	0					
Merriweather	1	27	27.0	27	0					
Woods	1	17	17.0	17	0					
Rostosky	1	3	3.0	3	0					
Sweeney	1	0	0.0	0	0					
Steelers	66	1304	19.8	64	0					
Opponents	56	1362	24.3	100t	3					

FIELU GUALS								
	1-19	20-29	30-39	40-49	50+			
Anderson	0/1	6/7	6/7	9/14	0/3			
Steelers	0/1	6/7	6/7	9/14	0/3			
Opponents	2/2	6/10	7/11	7/13	0/3			

1985 FINAL REGULAR-SEASON STATISTICS (Won 7, Lost 9)

Date	W-L	Score	Opponent	Attendance
9/8	W	45-3	Indianapolis	55,279
9/16	L	17-7	at Cleveland	79,042
9/22	W	20-0	Houston	58,752
9/30	L	37-24	Cincinnati	59,541
10/6	L	24-20	at Miami	72,820
10/13	L	27-13	at Dallas	62,932
10/20	W	23-10	St. Louis	56,478
10/27	L	26-21	at Cincinnati	55,421
11/3	W	10-9	Cleveland	51,976
11/10	W	36-28	at Kansas City	46,126
11/17	W	30-7	at Houston/0T	45,977
11/24	L	30-23	Washington	59,293
12/1	L	31-23	Denver	56,797
12/8	L	54-44	at San Diego	52,098
12/15	W	30-24	Buffalo	35,953
12/21	L	28-10	at N.Y. Giants	66,785

12/21	L	28-10	at N.Y. Giants	66,785		
TEA	M S	TATIS	TICS			
_			Pittsburgh	Opponent		
Total Fire	st Dow	ns	315	273		
Rushing	;		125	105		
Passing			165	144		
Penalty			25	24		
3rd Dow	n: Ma	de/Att	92/237	71/207		
3rd Dow	n Pct.		38.8	34.3		
Total Ne	t Yards	3	5350	4659		
Avg. Per	Game		334.4	291.2		
Total Pla	ys		1086	990		
Avg. Per	Play		4.9	4.7		
Net Yard	s Rus	hing	2177	1876		
Avg. Per	Game		136.1	117.3		
Total Ru	shes		541	470		
Net Yard	s Pass	sing	3173	2783		
Avg. Per	Game		198.3	173.9		
Sacked/	Yards	Lost	33/224	36/305		
Gross Ya	ırds		3397	3088		
Att./Com	pletio	ins	512/254	484/287		
Complet	tion Po	t.	49.6	59.3		
Had Inte	rcept	ed	27	20		
Punts/A	verage	•	79/39.1	86/40.9		
Net Pun	ting Av	/g.	79/32.5	86/32.9		
Penaltie	s/Yard	ls	85/665	89/679		
Fumbles	s/Ball	Lost	31/9	34/14		
Touchdo	wns		40	43		
Rushing			14	19		
Passing			23	18		
Returns			3	6		

Rushing		1	4		19	3	Steelers		54 33	37 13.4	69	23
Passing		2	3		18	3	Opponents	2	87 308	88 10.8	75t	18
Returns		3	3		6							
SCORE BY	PER	COD										
	Q1	Q2	Q3	Q4	OT	Pts						
Steelers	58	134	83	104	0	379						
Opponents	72	129	53	101	0	355						
PASSING	Att	С	mp		Yds	Cm	p% TD	Int	Long	Sack/I	Lost	Rating
Malone	233	1	.17	14	428	50	0.2 13	7	451	: 10	0/80	75.6
Woodley	183		94	13	357	51	.4 6	14	69	13	8/84	54.7
Campbell	96		43	6	512	44	1.8 4	6	51	10	0/60	53.7
Steelers	512	2	254	33	397	49	1.6 23	27	69	33/	224	64.0
Opponents	484	2	287	31	880	59	.3 18	20	75t	36/	305	73.3
	707		.01		,,,,		10	LU	130	30,	JUJ	1 3.0

SCORING									
TD	Ru	Pa	Rt	PAT	FG	2Pt	Pts		
0	0	0	0	40/40	33/42	0	139		
15	1	12	2	0/0	0/0	0	90		
e 9	7	2	0	0/0	0/0	0	54		
5	0	5	0	0/0	0/0	0	30		
3	0	3	0	0/0	0/0	0	18		
3	3	0	0	0/0	0/0	0	18		
2	2	0	0	0/0	0/0	0	12		
1	1	0	0	0/0	0/0	0	6		
1	0	1	0	0/0	0/0	0	6		
er 1	0	0	1	0/0	0/0	0	6		
40	14	23	3	40/40	33/42	0	379		
42	19	18	6	39/40	19/25	0	349		
s 5.5	5, Hir	ıkle !	5.0,	Merriw	eather	4.0,	Gary		
an 3	.O, C	ole 3	.0,1	Catano	3.0, Du	nn 2	.5,		
arr 1	.0, N	elso	n 1.	O, Little	1.0, W	oods	5		
1.0, Sims 1.0, Steelers: 36.0, Opponents: 33.0									
rsio	ns: S	iteel	ers	0-0, Op	ponen	ts 0-	0		
	TD 0 15 e 9 5 3 3 2 1 1 er 1 40 42 s 5.5 an 3 arr 1 0, \$5	TD Ru 0 0 0 15 1 e 9 7 5 0 3 0 3 3 2 2 1 1 1 0 er1 0 40 14 42 19 s 5.5, Hir an 3.0, C arr 1.0, N 0, Steele	TD Ru Pa 0 0 0 0 15 1 12 e 9 7 2 5 0 5 3 0 3 3 0 3 3 3 0 2 2 0 1 1 0 1 er1 0 0 40 14 23 42 19 18 s 5.5, thinkle la arr 1.0, Nelso 0, Steelers: 3	TD Ru Pa Rt 0 0 0 0 0 15 1 12 2 e 9 7 2 0 3 0 3 0 0 3 3 0 3 0 2 2 0 0 1 1 0 1 0 1 0 1 0 1 0 1 0 40 14 23 3 42 19 18 6 s 5.5, Hinkle 5.0, an 3.0, Cole 3.0, I 0, Steelers: 36.00	TD Ru Pa Rt PAT 0 0 0 0 40/40 15 1 12 2 0/00 e 9 7 2 0 0/0 3 0 3 0 0/0 3 0 0 0/0 1 1 0 0 0/0 1 1 0 0 0/0 1 1 0 0 0/0 e1 0 1 0 0/0 e1 0 1 0 0/0 e1 0 0 1 0/0 e1 0 0 0 0 0 0 0/0 e1 0 0 0 0 0 0 0/0 e1 0 0 0 0 0 0 0 0 0 0 0 0 0 0 0 0 0 0 0	TD Ru Pa Rt PAT FG 0 0 0 0 040/40 33/42 15 1 12 2 0/00 0/0 e 9 7 2 0 0 0/0 0/0 3 0 3 0 0 0/0 0/0 3 0 3 0 0 0/0 0/0 2 2 0 0 0 0/0 0/0 1 1 0 0 0/0 0/0 1 0 1 0 0 0/0 0/0 1 0 1 0 0 0/0 0/0 e1 0 1 0 0 0/0 0/0 e1 0 0 1 0/0 0/0 40 14 23 340/40 33/42 42 19 18 6 39/40 19/32 5 5.5, Hirkle 5.0, Merriweather an 3.0, Duar 1.0, Nelson 1.0, Little 1.0, M 0, Steelers: 36.0, Upponents:	TD Ru Pa Rt PAT F6 2Pt 0 0 0 0 0 040/40 33/42 0 15 1 12 2 0 0/0 0/0 0 5 0 5 0 0 0/0 0/0 0/0 0 3 0 0 0 0/0 0/0 0/0 0 3 0 0 0 0/0 0/0 0/0 0 1 1 0 0 0 0/0 0/0 0 1 1 0 0 0 0/0 0/0 0 1 1 1 0 0 0 0/0 0/0 0 1 1 1 0 0 0 0/0 0/0 0 1 1 1 0 0 0 0/0 0/0 0 40 14 23 340/40 33/42 0 42 19 18 639/40 19/25 0 5 5.5, Hinkle 5.0, Merriweather 4.0, and 3.0, Cole 3.0, Catano 3.0, Dunn 2 arr 1.0, Nelson 1.0, Little 1.0, Woods		

RUSHING									
	No.	Yds	Avg	Long	TD				
Pollard	233	991	4.3	56	3				
Abercrombie	227	851	3.8	32t	7				
Malone	15	80	5.3	25	1				
Woodley	17	71	4.2	13	2				
Erenberg	16	67	4.2	12	0				
Spencer	13	56	4.3	11	0				
Campbell	9	28	3.1	14	0				
Morse	8	17	2.1	9	0				
Lipps	3	16	5.3	15t	1				
Steelers	541	2177	4.0	56	14				
Opponents	470	1876	4.0	77t	19				
RECEIVI	NG								

Steelers	541	2177	4.0	56	14
Opponents	470	1876	4.0	77t	19
эррополю		20.0			
RECEIV	ING				
	No.	Yds	Avg	Long	TD
Stallworth	75	937	12.5	41	5
ipps	59	1134	19.2	51	12
Frenberg	33	326	9.9	35	3
Pollard	24	250	10.4	20	0
Abercrombie	24	209	8.7	27	2
Sweeney	16	234	14.6	69	0
hompson	8	138	17.3	42	1
Gothard	6	83	13.8	24	0
Cunningham	6	61	10.2	17	0
Spencer	3	25	8.3	13	0
Steelers	254	3397	13.4	69	23
Opponents	287	3088	10.8	75t	18

INTERCEPTIONS								
	No.	Yds	Avg	Long	TD			
Woodruff	5	80	16.0	33	0			
Williams	4	47	11.8	29	0			
Shell	4	40	10.0	26	0			
Merriweather	2	36	18.0	35t	1			
Swain	2	4	2.0	4	0			
Little	2	0	0.0	3	0			
Cole	1	4	4.0	4	0			
Steelers	20	211	10.6	35t	0			
Opponents	27	409	15.2	57t	5			

PUNTING									
	No.	Yds	Avg	Net	ТВ	In	Lg	В	
Newsome	78	3088	39.6	32.5	7	17	59	0	
Steelers	78	3088	39.6	32.5	7	17	59	0	
Opponents	86	3515	40.9	32.9	10	17	65	0	

PUNI KETUKNS									
	Ret	FC	Yds	Avg	Long	TD			
Lipps	36	2	437	12.1	71t	2.			
Woods	13	2	46	3.5	10	0			
Steelers	49	4	483	9.9	71t	2			
Opponents	43	8	380	8.8	31	0			

KICKOFF RETURNS								
	No.	Yds	Avg	Long	TD			
Spencer	27	617	22.9	40	0			
Erenberg	21	441	21.0	35	0			
Lipps	13	237	18.2	24	0			
Washington	3	34	11.3	14	0			
Tuggle	1	8	8.0	8	0			
Steelers	65	1337	20.6	40	0			
Opponents	65	1566	24.1	95	0			

FIELD GUALS								
	1-19	20-29	30-39	40-49	50+			
Anderson	1/1	12/13	14/15	5/9	1/4			
Steelers	1/1	12/13	14/15	5/9	1/4			
Opponents	2/2	2/3	11/12	4/5	0/3			
T D								

1984 FINAL REGULAR-SEASON STATISTICS (Won 9, Lost 7)

SCI	HED	ULE		
Date	W-L	Score	Opponent	Attendance
9/2	L	37-27	Kansas City	56,709
9/6	W	23-17	at N.Y. Jets	70,564
9/16	W	24-14	L.A. Rams	58,104
9/23	L	20-10	at Cleveland	77,312
10/1	W	38-17	Cincinnati	57,098
10/7	L	31-7	Miami	59,103
10/14	W	20-17	at San Francisco	59,110
10/21	L	17-16	at Indianapolis	60,026
10/28	W	35-10	Atlanta	55,971
11/4	W	35-7	Houston	48,892
11/11	L	22-20	at Cincinnati	52,497
11/19	L	27-24	at New Orleans	66,005
11/25	W	52-24	San Diego	55,586
12/2	L	23-20/0T	at Houston	39,786
12/9	W	23-20	Cleveland	55,825
12/16	W	13-7	at L.A. Raiders	83,056

	-							
	-71	n_H	ST	///	**	41	•	4
••	7.1	17						

	Pittsburgh	Opponent
Total First Downs	302	282
Rushing	117	87
Passing	167	167
Penalty	18	28
3rd Down: Made/Att	92/227	75/225
3rd Down Pct.	40.5	33.3
Total Net Yards	5420	4916
Avg. Per Game	338.8	307.3
Total Plays	1052	1016
Avg. Per Play	5.2	4.8
Net Yards Rushing	2179	1617
Avg. Per Game	136.2	101.1
Total Rushes	574	454
Net Yards Passing	3241	3299
Avg. Per Game	202.6	206.2
Sacked/Yards Lost	35/278	47/390
Gross Yards	3519	3689
Att./Completions	443/240	515/299
Completion Pct.	54.2	58.1
Had Intercepted	25	31
Punts/Average	70/41.2	90/42.4
Net Punting Avg.	70/34.7	90/32.5
Penalties/Yards	112/948	107/945
Fumbles/Ball Lost	40/15	30/11
Touchdowns	45	35
Rushing	13	12
Passing	25	19
Returns	7	4

SCORE BY PERIOD

	ŲΙ	ŲΖ	Ų3	Ų4	UI	Pts
Steelers	50	147	95	95	0	387
Opponents	26	105	69	107	3	310

SCORI	N!							
	TD	Ru	Pa	Rt	PAT	FG	2Pt	Pts
Anderson	0	0	0	0	45/45	24/32	0	117
Stallworth	11	0	11	0	0/0	0/0	0	66
Lipps	11	1	9	1	0/0	0/0	0	66
Pollard	6	6	0	0	0/0	0/0	0	36
Erenberg	3	2	1	0	0/0	0/0	0	18
Malone	3	3	0	0	0/0	0/0	0	18
Thompson	3	0	3	0	0/0	0/0	0	18
Washington	2	0	0	2	0/0	0/0	0	12
Abercrombie	e 1	1	0	0	0/0	0/0	0	Е
Shell	1	0	0	1	0/0	0/0	0	Е
Cunningham	1	0	1	0	0/0	0/0	0	Е
Woodruff	1	0	Ω	1	0/0	0/0	0	E

Opponents 35 12 19 3 34/35 22/28 0 310 Sacks: Merriweather 15.0, E.Nelson 7.0, Hinkle 5.5, Willis 5.0, Gary 4.0, Goodman 2.5, Cole 2.0, E. Williams 2.0, Little 1.0, Dunn 1.0, Clayton 1.0, Team 1.0,

Steelers 43 13 25 5 45/45 24/32 0 375

Steelers: 47.0, Opponents: 35.0

2-Pt. Conversions: Steelers 0-0, Opponents 0-0

RUSHIN	G				
	No.	Yds	Avg	Long	TD
Pollard	213	851	4.0	52	6
Abercrombie	145	610	4.2	31	1
Erenberg	115	405	3.5	31t	2
Corley	18	89	4.9	23	0
Veals	31	87	2.8	9	0
Lipps	3	71	23.7	36t	1
Malone	25	42	1.7	13t	3
Gillespie	7	18	2.6	9	0
Woodley	11	14	1.3	7	0
Spencer	1	0	0.0	0	0
Colquitt	1	0	0.0	0	0
Capers	1	-3	-3.0	-3	0
Campbell	3	-5	-5.0	-5	0
Steelers	574	2179	3.8	52	13
Opponents	454	1617	3.6	31	12

RECEIVING

	No.	Yds	Avg	Long	TD
Stallworth	80	1395	17.4	51	11
Lipps	45	860	19.1	80t	9
Erenberg	38	358	9.4	25	1
Pollard	21	186	8.9	18	0
Thompson	17	291	17.1	59	3
Abercrombie	16	135	8.4	59	0
Capers	7	81	11.6	19	0
Kolodziejski	5	59	11.8	22	0
Cunningham	4	64	16.0	29	1
D. Nelson	2	31	15.5	19	0
Sweeney	2	25	12.5	16	0
Garrity	2	22	11.0	12	0
Gillespie	1	12	12.0	12	0
Steelers	240	3519	14.7	80t	25
Oppopente	200	2000	12 2	60	10

INTERCEPTIONS No. Yds Avg Long TD Shell 7 61 8.7 52t 1 Washington 138 23.0 6 69t 2 Woodruff 56 11.2 42t 5 1 77 25.7 43 49 16.3 44 3

Hinkle 0 E. Williams Ω Merriweather 2 9 4.5 8 0 Woods 0 0.0 0 0 31 31.0 Ω C. Brown 1 31 Cole 12 12.0 12 0 1 Clayton 0 0.0 69t 433 14.0 Steelers 31 4 Opponents 25 371 14.8 70 1

PUNTING

Yds Avg Net TB Colquitt 70 2883 41.2 34.7 5 21 62 0 Steelers 70 2883 41.2 34.7 5 21 62 0 Opponents 90 3818 42.4 32.5 10 13 60 0

PUNT F	RETUR	RNS				
	Ret	FC	Yds	Avg	Long	TD
Lipps	53	0	656	12.4	76t	1
Woods	6	0	40	6.7	14	0
Clayton	1	0	0	0.0	0	0
Long	1	0	0	0.0	0	0
Steelers	61	0	696	11.4	76t	1
Opponents	37	0	351	9.5	58t	1

KICKOFF RETURNS							
	No.	Yds	Avg	Long	TD		
Erenberg	28	575	20.5	47	0		
Spencer	18	373	20.7	40	0		
Veals	4	40	10.0	18	0		
Corley	1	15	15.0	15	0		
Gillespie	1	12	12.0	12	0		
C. Brown	1	11	11.0	11	0		
Catano	1	0	0.0	0	0		
Steelers	54	1026	19.0	47	0		
Opponents	61	1338	21.9	97t	1		

FIELD GOALS

	1-19	20-29	30-39	40-49	50+
Anderson	0/0	8/9	6/9	8/11	2/3
Steelers	0/0	8/9	6/9	8/11	2/3
Opponents	2/2	5/5	8/10	6/9	1/2

• Team Record

PASSING	;								
	Att	Cmp	Yds	Cmp%	TD	Int	Long	Sack/Lost	Rating
Malone	272	147	2137	54.0	16	17	61t	25/211	73.4
Woodley	156	85	1273	54.5	8	7	80t	10/67	79.9
Campbell	15	8	109	53.3	1	1	25t	0/0	71.3
Steelers	443	240	3519	54.2	25	25	80t	35/278	75.6
Opponents	515	299	3689	58.1	19	31	68	47/390	67.5

1983 FINAL REGULAR-SEASON STATISTICS (Won 10, Lost 6)

Date	W-L	Score	Opponent	Attendance
9/4	L	14-10	Denver	58,233
9/11	W	25-21	at Green Bay	58,154
9/18	W	40-28	at Houston	44,150
9/25	L	28-23	New England	58,282
10/2	W	17-10	Houston	56,901
10/10	W	24-14	at Cincinnati	56,086
10/16	W	44-17	Cleveland	59,263
10/23	W	27-21	at Seattle	61,615
10/30	W	17-12	Tampa Bay	57,468
11/6	W	26-3	San Diego	58,191
11/13	W	24-13	at Baltimore	57,319
11/20	L	17-14	Minnesota	58,417
11/24	L	45-3	at Detroit	77,724
12/4	L	23-10	Cincinnati	55,832
12/10	W	34-7	at N.Y. Jets	53,996
12/18	L	30-17	at Cleveland	72,313

TEAM STATISTICS								
	Pittsburgh	Opponent						
Total First Downs	312	278						
Rushing	156	100						
Passing	141	151						
Penalty	15	27						
3rd Down: Made/Att	99/231	77/216						
3rd Down Pct.	42.9	35.6						
Total Net Yards	5014	4728						
Avg. Per Game	313.4	295.5						
Total Plays	1075	1006						
Avg. Per Play	4.7	4.7						
Net Yards Rushing	2610	1833						
Avg. Per Game	163.1	114.6						
Total Rushes	614	509						
Net Yards Passing	2404	2895						
Avg. Per Game	150.3	180.9						
Sacked/Yards Lost	52/350	50/361						
Gross Yards	2754	3256						
Att./Completions	409/211	447/238						
Completion Pct.	51.6	53.2						
Had Intercepted	23	28						
Punts/Average	80/41.9	88/41.1						
Net Punting Avg.	80/35.0	88/33.1						
Penalties/Yards	99/836	96/782						
Fumbles/Ball Lost	42/20	34/17						
Touchdowns	39	37						
Rushing	17	14						
Passing	15	19						
Returns	7	4						

SCORE BY PERIOD								
	Q1	Q2	Q3	Q4	OT	Pts		
Steelers	95	105	30	125	0	355		
Opponents	80	78	72	73	0	303		

SCOR.	INE											
	TD	Ru	Pa	Rt	PAT	FG	2Pt	Pts				
Anderson	0	0	0	0	38/39	27/31	0	119				
Abercromb	ie 7	4	3	0	0/0	0/0	0	42				
F. Harris	7	5	2	0	0/0	0/0	0	42				
Sweeney	5	0	5	0	0/0	0/0	0	30				
Pollard	4	4	0	0	0/0	0/0	0	24				
Stoudt	4	4	0	0	0/0	0/0	0	24				
Cunningha	m 3	0	3	0	0/0	0/0	0	18				
Hinkle	1	0	0	1	0/0	0/0	0	6				
Johnson	1	0	0	1	0/0	0/0	0	6				
Clayton	1	0	0	1	0/0	0/0	0	6				
Merriweath	er1	0	0	1	0/0	0/0	0	6				
Capers	1	0	1	0	0/0	0/0	0	6				
Garrity	1	0	1	0	0/0	0/0	0	6				
Steelers	36	17	15	4	38/39	27/31	0	337				
Opponents	37	14	19	4	36/37	15/20	0	303				
Sacks: Willis 14.0, Gary 7.5, Dunn 6.0, Cole 5.0,												
Lambert 4.												
Clayton 2.0	I, Koł	rs 1	.5, G	ood	Clayton 2.0, Kohrs 1.5, Goodman 1.0, Woodruff 1.0,							

2-Pt. Conversions: Steelers 0-0, Opponents 0-0									
RUSHING									
	No.	Yds	Avg	Long	TD				
F. Harris	279	1007	3.6	19	5				
Pollard	135	608	4.5	32	4				
Stoudt	77	479	6.2	23	4				
Abercrombie	112	446	4.0	50t	4				
Hawthorne	5	47	9.4	20	0				
T. Harris	2	15	7.5	10	0				
0dom	2	7	3.5	4	0				
Bradshaw	8	7	0.9	7	0				
Sweeney	3	5	1.7	2	0				
Steelers	614	2610	4.3	50t	17				
Opponents	509	1833	3.6	30	14				
DEGETIO									

Merriweather 0.5, Steelers: 50.0, Opponents: 52.0

RECEIVING										
	No.	Yds	Avg	Long	TD					
Sweeney	39	577	14.8	42	5					
Cunningham	35	442	12.6	25	3					
F. Harris	34	278	8.2	29t	2					
Abercrombie	26	391	15.0	51t	3					
Hawthorne	19	300	15.8	52	0					
Garrity	19	279	14.7	38	1					
Pollard	16	127	7.9	17	0					
Capers	10	185	18.5	36	1					
Stallworth	8	100	12.5	20	0					
Skansi	3	39	13.0	21	0					
Rodgers	2	36	18.0	25	0					
Steelers	211	2754	13.1	52	15					
Opponents	238	3256	13.7	76t	19					

INTERCEPTIONS									
	No.	Yds	Avg	Long	TD				
Woods	5	53	10.6	31	0				
Shell	5	18	3.6	18	0				
Blount	4	32	8.0	21	0				
Woodruff	3	85	28.3	47	0				
Johnson	3	84	28.0	34t	1				
Merriweather	3	55	18.3	31t	1				
Lambert	2	-1	-0.5	0	0				
Clayton	1	70	70.0	70t	1				
Washington	1	25	25.0	25	0				
Hinkle	1	14	14.0	14t	1				
Steelers	28	435	15.5	70t	4				
Opponents	23	252	11.0	41t	2				
PUNTING									

	No.	Yds	Avg	Net	TB	In	Lg	В
Colquitt	80	3352	41.9	35.0	7	20	58	0
Steelers	80	3352	41.9	35.0	7	20	58	0
Opponents	88	3615	41.1	33.1	14	10	61	0

PUNT RETURNS								
	Ret	FC	Yds	Avg	Long	TD		
Skansi	43	9	363	8.4	57	0		
Woods	5	0	46	9.2	13	0		
T. Harris	3	0	12	4.0	6	0		
Steelers	51	9	421	8.3	57	0		
Opponents	44	5	418	9.5	81t	1		
KICKO	FF RI	10)	RNS					

KICKOFF RETURNS									
	No.	Yds	Avg	Long	TD				
0dom	39	758	19.4	35	0				
T. Harris	18	289	16.1	32	0				
Bingham	1	15	15.0	15	0				
Kohrs	1	6	6.0	6	0				
Steelers	59	1068	18.1	35	0				
Opponents	65	1507	23.2	97t	1				

	1-19	20-29	30-39	40-49	50+				
Anderson	2/2	8/9	9/10	8/10	0/0				
Steelers	2/2	8/9	9/10	8/10	0/0				
Opponents	1/1	6/7	6/6	2/5	0/1				

FIELD GOALS

PASSING									
	Att	Cmp	Yds	Cmp%	TD	Int	Long	Sack/Lost	Rating
Stoudt	381	197	2553	51.7	12	21	52	51/339	60.6
Malone	20	9	124	45.0	1	2	38	1/11	42.5
Bradshaw	8	5	77	62.5	2	0	24	0/0	133.9
Steelers	409	211	2754	51.6	15	23	52	52/350	61.9
Opponents	447	238	3256	53.2	19	28	76t	50/361	64.9

1982 FINAL REGULAR-SEASON STATISTICS (Won 6, Lost 3)

SCI	HEDU	ILE						
Date	W-L	Score	Opponent	Attendance				
9/13	W	36-28	at Dallas	63,431				
9/19	W	26-20/0T	Cincinnati	53,973				
9/26	Can	celled	N.Y. Giants					
10/3	Can	celled	at Denver•					
10/11	Can	celled	Philadelphia •					
10/17	Can	celled	at Washington	•				
10/31	Can	celled	at Cincinnati					
11/7	Can	celled	Houston•					
11/14	Can	celled	N.Y. Jets					
11/21	W	24-10	at Houston	42,338				
11/28	L	16-0	at Seattle	55,553				
12/5	W	35-14	Kansas City	52,090				
12/12	L	13-0	at Buffalo	58,391				
12/19	L	10-9	at Cleveland	67,139				
12/26	W	37-14	New England	50,515				
1/2	W	37-21	Cleveland	52,312				
 Game 	Game cancelled for player strike							

TD	Ru	_					
0		Pa	Rt	PAT	FG	2Pt	Pts
U	0	0	0	22/22	10/12	0	52
7	0	7	0	0/0	0/0	0	42
4	0	4	0	0/0	0/0	0	24
3	0	3	0	0/0	0/0	0	18
2	0	2	0	0/0	0/0	0	12
2	2	0	0	0/0	0/0	0	12
2	2	0	0	0/0	0/0	0	12
2	2	0	0	0/0	0/0	0	12
1	1	0	0	0/0	0/0	0	6
1	0	1	0	0/0	0/0	0	6
24	7	17	0	22/22	10/12	0	198
17	5	12	0	17/17	9/14	0	146
ley	6.0,	Duni	n 6.I	D, Cole	5.0, La	mber	t
I, To	ews	2.5,	Koh	rs 2.0,	Goodm	an 1	.5,
nkle	1.0,	Woo	dru	ff 1.0,	Willis 1	.0,	
۰۵, ۱	Oppo	nen	ts: :	19.0			
sio	ns: S	teel	ers	0-0, Op	ponen	ts 0-	0
Ne							
	4 3 2 2 2 2 2 1 1 24 17 (ley), To nkle	7 0 4 0 3 0 2 2 2 2 2 2 2 2 1 1 0 24 7 17 5 ley 6.0, 0, Toews nkle 1.0,	7 0 7 4 0 4 3 0 3 1 2 0 2 2 2 0 0 2 2 2 0 1 1 0 1 24 7 17 17 5 12 leg 6.0, Dunce 0, Opponen rsions: Steel	7 0 7 0 7 0 4 0 4 0 3 3 0 3 0 2 2 0 2 0 0 2 2 0 0 1 1 1 0 0 1 0 1 7 1 7 0 1 7 1 7 0 1 7 1 7	7 0 7 0 0 0/0 4 0 4 0 0/0 1 2 0 2 0 0 0/0 2 2 0 0 0/0 2 2 0 0 0/0 1 1 0 0 0/0 1 1 0 0 0/0 1 1 0 0 0/0 1 1 0 0 0/0 1 1 0 1 0 0/0 1 1 0 1 0 0/0 1 1 0 1 0 0/0 1 1 0 0 0/0 1 1 0 0 0/0 1 1 0 0 0/0 1 1 0 0 0/0 1 1 0 0 0/0 1 1 0 0 0/0 1 1 0 0 0/0 1 1 0 0 0/0 1 0 0 0/0 1 0 0 0 0/0 1 0 0 0 0/0 1 0 0 0 0/0 1 0 0 0 0/0 1 0 0 0 0/0 1 0 0 0 0/0 1 0 0 0 0/0 1 0 0 0 0/0 1 0 0 0 0/0 1 0 0 0 0/0 1 0 0 0 0 0/0 1 0 0 0 0 0/0 1 0 0 0 0 0/0 1 0 0 0 0 0/0 1 0 0 0 0 0 0/0 1 0 0 0 0 0 0 0/0 1 0 0 0 0 0 0 0/0 1 0 0 0 0 0 0 0 0/0 1 0 0 0 0 0 0 0 0 0 0 0 0 0 0 0 0 0 0	7 0 7 0 0/0 0/0 4 0 4 0 0/0 0/0 3 0 0/0 0/0 0 2 0 0 0 0/0 0/0 2 2 0 0 0 0/0 0/0 2 2 0 0 0/0 0/0 1 1 0 0 0/0 0/0 1 1 0 0 0/0 0/0 1 1 0 0 0/0 0/0 1 1 0 0 0/0 0/0 1 1 0 0 0/0 0/0 1 1 0 0 0/0 0/0 1 1 0 0 0/0 0/0 1 1 0 0 0/0 0/0 1 1 0 0 0/0 0/0 1 1 0 0 0/0 0/0 1 1 0 0 0/0 0/0 1 1 0 0 0/0 0/0 1 1 0 0 0/0 0/0 1 1 0 0 0/0 0/0 1 1 0 0 0/0 0/0 1 1 0 0 0/0 0/0 1 0 0/0 0/0 1 0 0 0 0/0 0/0	7 0 7 0 0 0/0 0/0 0/0 0/0 0/0 0/0 0/0 0/

INTER	11:	ŢÜ	N	S						
		No.		Yd	s	Ave	,	Long	1	D
Woodruff		5		5	3	10.6	,	30		0
Shell		5		2	7	5.2	2	18		0
Johnson		2			5	2.5	;	5		0
Toews		1		20	0	20.0	1	20		0
Woods		1		17	2	12.0)	12		0
Lambert		1		- (6	6.0	1	6		0
Ham		1		- 7	2	2.0)	2		0
Blount		1			2	2.0	1	2		0
Steelers		17		12	7	7.5	;	30		0
Opponents		16		16	8	10.5	;	28		0
PUNTI	NG									
	No.	Yds	_	vg		Net	тв	In	Lg	В
		981		1.4		5.1	4	11	66	1
		1981		1.4	-	5.1	4	11	66	1
		2019			-	0.6	4	9	54	2
					i			-	•	Ē
PUNT F	141	IJĸĸ	Ь							
	Re	t F	C	Yd	s	Av	g	Long	3	TD
Sydnor	22	2	3	17	2	7.	8	21		0
Woods	13	3	2	14	2	10.	9	20)	0
Merriweathe	r 1	Į.	0		3	3.	0	3	3	0
Steelers	36	6	5	31	7	8.	8	21	L	0
Opponents	28	3	4	18	2	6.	5	17	,	0
KICKOFF	RE	TUR	N	S						
		No.		Yd	s	Avg	,	Long	1	D
Bohannon		14		329	9	23.5	;	57		0
Abercrombie		7		139	9	19.9		46		Ω

TEAM STATISTICS									
	Pittsburgh	Opponent							
Total First Downs	171	174							
Rushing	69	92							
Passing	91	142							
Penalty	11	14							
3rd Down: Made/Att	47/121	47/126							
3rd Down Pct.	39.0	37.3							
Total Net Yards	2970	2874							
Avg. Per Game	330.0	319.3							
Total Plays	583	599							
Avg. Per Play	5.1	4.8							
Net Yards Rushing	1187	762							
Avg. Per Game	131.9	84.7							
Total Rushes	289	236							
Net Yards Passing	1783	2112							
Avg. Per Game	198.1	234.7							
Sacked/Yards Lost	19/139	34/273							
Gross Yards	1922	2385							
Att./Completions	275/141	329/176							
Completion Pct.	51.3	53.5							
Had Intercepted	16	17							
Punts/Average	49/40.4	53/38.1							
Net Punting Avg.	49/35.1	53/30.6							
Penalties/Yards	59/459	44/345							
Fumbles/Ball Lost	18/7	17/8							
Touchdowns	25	17							
Rushing	7	5							
Passing	17	12							
Returns	1	6							

	No.	Yds	Avg	Long	TD
Harris	140	604	4.3	21	2
Pollard	62	238	3.8	18	2
Abercrombie	21	100	4.8	34	2
Davis	24	72	3.0	9	0
Hawthorne	15	68	4.5	11	0
Thornton	6	33	5.5	13	1
Stoudt	11	28	2.5	8	0
Swann	1	25	25.0	25	0
Bradshaw	8	10	2.3	6	0
Stallworth	1	9	9.0	9	0
Steelers	289	1187	4.1	34	7
Opponents	236	762	3.2	33	5
RECEIVI	NG				
	No.	Yds	Avg	Long	TD
Harris	No. 31	Yds 249	Avg 8.0	Long 20	TD 0
Harris Stallworth			_	_	
	31	249	8.0	20	0
Stallworth	31 27	249 441	8.0 16.3	20 74t	0
Stallworth Cunningham	31 27 21	249 441 277	8.0 16.3 13.2	20 74t 31	0 7
Stallworth Cunningham Swann	31 27 21 18	249 441 277 265	8.0 16.3 13.2 14.7	20 74t 31 60	0 7 2 0
Stallworth Cunningham Swann Smith	31 27 21 18	249 441 277 265 387	8.0 16.3 13.2 14.7 22.8	20 74t 31 60 51	0 7 2 0 4
Stallworth Cunningham Swann Smith Hawthorne	31 27 21 18 17	249 441 277 265 387 182	8.0 16.3 13.2 14.7 22.8 15.2	20 74t 31 60 51 46t	0 7 2 0 4 3
Stallworth Cunningham Swann Smith Hawthorne Pollard	31 27 21 18 17 12 6	249 441 277 265 387 182 39	8.0 16.3 13.2 14.7 22.8 15.2 6.5	20 74t 31 60 51 46t 11	0 7 2 0 4 3
Stallworth Cunningham Swann Smith Hawthorne Pollard Sweeney	31 27 21 18 17 12 6	249 441 277 265 387 182 39 50	8.0 16.3 13.2 14.7 22.8 15.2 6.5 10.0	20 74t 31 60 51 46t 11	0 7 2 0 4 3 0
Stallworth Cunningham Swann Smith Hawthorne Pollard Sweeney Abercrombie	31 27 21 18 17 12 6 5	249 441 277 265 387 182 39 50	8.0 16.3 13.2 14.7 22.8 15.2 6.5 10.0 14.0	20 74t 31 60 51 46t 11 17	0 7 2 0 4 3 0
Stallworth Cunningham Swann Smith Hawthorne Pollard Sweeney Abercrombie Davis	31 27 21 18 17 12 6 5	249 441 277 265 387 182 39 50 14	8.0 16.3 13.2 14.7 22.8 15.2 6.5 10.0 14.0 11.0	20 74t 31 60 51 46t 11 17 14	0 7 2 0 4 3 0 0
Stallworth Cunningham Swann Smith Hawthorne Pollard Sweeney Abercrombie Davis Thornton	31 27 21 18 17 12 6 5 1	249 441 277 265 387 182 39 50 14 11	8.0 16.3 13.2 14.7 22.8 15.2 6.5 10.0 14.0 11.0 4.0	20 74t 31 60 51 46t 11 17 14	0 7 2 0 4 3 0 0

TD	Steelers		28 5	69	20.3	57	0
0							-
	Opponents		36 8	321	22.8	39	0
7	FIELD	GNAI	S				
	7.55.5	-1-7.1					
0		1-19	20-29	30	.39	40-49	50+
4							
3	Anderson	0/0	4/4		1/2	5/5	0/1
	Steelers	0/0	4/4		1/2	5/5	0/1
0	Opponents	0/0	2/2		4/5	2/5	1/2
0	орроненка	0,0	L/ L		T/ J	L/J	-/-
0							
0							

2

1 8 8.0 8 0

1 20 ECO 20.2 E7

38 19.0

37 18.5

18 18.0

0.0

26 0

20 0

0 0

0

French

Sydnor

Moser

Swann

Donnalley

Q1 Q2 Q3 Q4 OT Pts Steelers 47 54 38 59 6 204 Opponents 13 43 38 52 0 146

PASSING									
	Att	Cmp	Yds	Cmp%	TD	Int	Long	Sack/Lost	Rating
Bradshaw	240	127	1768	52.9	17	11	74t	18/131	81.4
Stoudt	35	14	154	40.0	0	5	24	1/8	14.2
Steelers	275	141	1922	51.3	17	16	74t	19/139	70.3
Opponents	329	176	2385	53.5	12	17	75t	34/273	67.5

ISTICS (Won 8, Lost 8)

SCI	HEDL	ILE			SC
Date	W-L	Score	Opponent	Attendance	
9/6	L	37-33	Kansas City	53,305	Trout
9/10	L	30-10	at Miami	74,190	Harris
9/20	W	38-10	N.Y. Jets	52,973	Smith
9/27	W	27-21	New England	53,344	Stallwo
10/4	W	20-6	at New Orleans	64,578	Swann
10/11	W	13-7	Cleveland	53,255	Thornto
10/18	L	34-7	at Cincinnati	57,090	Cunning
10/26	W	26-13	Houston	52,732	Malone
11/1	L	17-14	San Francisco	52,878	Pollard
11/8	L	24-21	at Seattle	59,058	Hawtho
11/15	W	34-20	at Atlanta	57,485	Bradsh
11/22	W	32-10	at Cleveland	77,958	Davis
11/29	W	24-0	L.A. Rams	51,854	Blount
12/7	L	30-27	at Oakland	51,769	Grossm
12/13	L	17-10	Cincinnati	50,623	Pinney
12/20	L	21-20	at Houston	41,056	Moser
					Steeler
TE	IM S	TATIS	TICS		Oppone
			Pittsburgh	Opponent	Sacks:
Total Fir	st Dov	vns	318	323	4.5, Bai
Rushing			137	114	Cole 2.5
Passing	,		156	181	Steeler
Penalty			25	28	2-Pt. Co
3rd Dov		de/Att	83/203	90/231	RU:
3rd Dov			40.9	39.0	RU
Total Ne	t Yard	s	5598	5652	
Avg. Per			349.9	353.3	Harris
Total Pla			1042	1084	Pollard
Avg. Per			5.4	5.2	Davis
Net Yard		hing	2372	1869	Thornto
Avg. Per		-	148.3	116.8	Bradsh
Total Ru			554	500	Malone
Net Yard		sing	3226	3783	Hawtho
Avg. Per			201.6	236.4	Stallwo
Sacked.			27/231	40/325	Smith
Gross Y	ards		3457	4107	Stoudt
Att./Con		ns	461/247	542/302	Colquit
Comple			53.6	55.5	Moser
Had Inte			19	30	Steeler
Punts/A			84/43.3	78/42.1	Oppone
Net Pun	- 0		84/35.3	78/35.8	
Penaltie	-	-	97/840	112/960	RE
Fumble			39/22	31/16	
Touchd		2001	47	35	Stallwo
Rushing			21	10	Cunning
Passing	-		25	22	Harris
_	•		1	3	Swann
Returns					

SCORE BY PERIOD										
	Q1	Q2	Q3	Q4	OT	Pts				
Steelers	90	97	84	79	6	356				
Opponents	33	97	58	109	3	297				

	TD	Ru	Pa	Rt	PAT	FG	2Pt	Pt
Trout	0	0	0	0	38/46	12/17	0	74
Harris	9	8	1	0	0/0	0/0	0	54
Smith	7	0	7	0	0/0	0/0	0	4
Stallworth	5	0	5	0	0/0	0/0	0	3
Swann	5	0	5	0	0/0	0/0	0	31
Thornton	4	4	0	0	0/0	0/0	0	2
Cunningham	3	0	3	0	0/0	0/0	0	1
Malone	3	2	1	0	0/0	0/0	0	1
Pollard	2	2	0	0	0/0	0/0	0	1
Hawthorne	2	2	0	0	0/0	0/0	0	1
Bradshaw	2	2	0	0	0/0	0/0	0	1
Davis	1	1	0	0	0/0	0/0	0	-
Blount	1	0	0	1	0/0	0/0	0	
Grossman	1	0	1	0	0/0	0/0	0	-
Pinney	1	0	1	0	0/0	0/0	0	
Moser	1	0	1	0	0/0	0/0	0	-
Steelers	47	21	25	1	38/46	12/17	0	35
Opponents	34	10	22	3	33/35	18/33	0	29

aszak 4.0, Greenwood 3.0, Goodman 3.0, Lambert 2.0, Winston 1.5, Woodruff 1.0, 40.0, Opponents: 27.0

versions: Steelers 0-0, Opponents 0-0

RUSHIN	G				
	No.	Yds	Avg	Long	TD
Harris	242	987	4.1	50	8
Pollard	123	570	4.6	29	2
Davis	47	270	5.7	28	1
Thornton	56	202	3.6	17t	4
Bradshaw	38	162	4.3	16	2
Malone	16	68	4.3	19	2
Hawthorne	25	58	2.3	16	2
Stallworth	1	17	17.0	17	0
Smith	1	15	15.0	15	0
Stoudt	3	11	3.7	10	0
Colquitt	1	8	8.0	8	0
Moser	1	4	4.0	4	0
Steelers	554	2372	4.3	50	21
Opponents	500	1869	3.7	60	10
RECEIV	ING				

RECEIVI	NG				
	No.	Yds	Avg	Long	TD
Stallworth	63	1098	17.4	55	5
Cunningham	41	574	14.0	30	3
Harris	37	250	6.8	26	1
Swann	34	505	14.9	44	5
Smith	29	571	19.7	46t	7
Pollard	19	156	8.2	26	0
Thornton	8	78	9.8	30	0
Davis	4	34	8.5	19	0
Hawthorne	4	23	5.8	12	0
Grossman	3	19	6.3	14t	1
Sweeney	2	53	26.5	32	0
Malone	1	90	90.0	90t	1
Moser	1	5	5.0	5t	1
Pinney	1	1	1.0	1t	1
Steelers	247	3457	14.0	90t	25
Opponents	302	4108	13.6	73t	22

PASSING	;								
	Att	Cmp	Yds	Cmp%	TD	Int	Long	Sack/Lost	Rating
Bradshaw	370	201	2887	54.3	22	14	90t	17/155	83.9
Malone	88	45	553	51.1	3	5	30	10/76	58.6
Stoudt	3	1	17	33.3	0	0	17	0/0	53.5
Steelers	461	247	3457	53.6	25	19	90t	27/231	78.9
Opponents	544	302	4107	55.5	22	30	73t	40/325	70.3

INTERCEPTIONS												
	No.	Yds	Avg	Long	TD							
Blount	6	106	17.7	50t	1							
Lambert	6	76	12.7	31	0							
Shell	5	52	10.4	25	0							
Thomas	4	18	4.5	16	0							
Washington	3	46	15.3	35	0							
Johnson	2	8	4.0	8	0							
Cole	1	29	29.0	29	0							
Ham	1	23	23.0	23	0							
Woodruff	1	17	17.0	17	0							
Winston	1	1	1.0	1	0							
Steelers	30	376	12.5	50t	1							
Opponents	19	226	11.9	34	0							
PUNTIN	G											

	No.	Yds	Avg	Net	ТВ	In	Lg	В
Colquitt	84	3641	43.3	35.3	16	25	74	0
Steelers	84	3641	43.3	35.3	16	25	74	0
Opponents	78	3286	42.1	35.8	4	12	62	0

PUNT RETURNS												
	Ret	FC	Yds	Avg	Long	TD						
Smith	30	1	204	6.8	28	0						
Anderson	20	8	208	10.4	33	0						
Steelers	50	9	412	8.2	33	0						
Opponents	34	10	358	10.5	87t	2						

KICKOFF RETURNS												
	No.	Yds	Avg	Long	TD							
Anderson	37	825	22.3	35	0							
Hawthorne	7	138	19.7	30	0							
Moser	3	76	25.3	29	0							
Dirden	3	45	15.0	18	0							
Davis	1	8	8.0	8	0							
Malone	1	3	3.0	3	0							
Thornton	1	1	1.0	1	0							
Steelers	53	1096	20.7	35	0							
Opponents	52	1253	24.1	51	0							

FIELD GOALS											
	1-19	20-29	30-39	40-49	50+						
Trout	4/5	4/4	1/2	3/5	0/1						
Steelers	4/5	4/4	1/2	3/5	0/1						
Opponents	0/0	5/5	7/10	6/14	0/4						

1980 FINAL REGULAR-SEASON STATISTICS (Won 9, Lost 7)

SCHEDULE									
Date	W-L	Score	Opponent	Attendance					
9/7	W	31-17	Houston	54,386					
9/14	W	20-17	at Baltimore	54,914					
9/21	L	30-28	at Cincinnati	52,490					
9/28	W	38-3	Chicago	53,987					
10/5	W	23-17	at Minnesota	47,583					
10/12	L	17-16	Cincinnati	53,668					
10/20	L	45-34	Oakland	53,940					
10/26	L	27-26	at Cleveland	79,095					
11/2	W	22-20	Green Bay	52,165					
11/9	W	24-21	at Tampa Bay	71,636					
11/16	W	16-13	Cleveland	54,563					
11/23	L	28-13	at Buffalo	79,659					
11/30	W	23-10	Miami	51,384					
12/4	L	6-0	at Houston	53,960					
12/14	W	21-16	Kansas City	50,013					
12/22	L	26-17	at San Diego	51,785					
777		T/1777	TTOO						

TEAM STATISTICS

	Pittsburgh	Upponent
Total First Downs	308	302
Rushing	111	101
Passing	177	171
Penalty	20	30
3rd Down: Made/Att	101/224	94/232
3rd Down Pct.	45.1	40.5
Total Net Yards	5554	5134
Avg. Per Game	347.1	320.9
Total Plays	1033	1036
Avg. Per Play	5.4	5.0
Net Yards Rushing	1986	1762
Avg. Per Game	124.1	110.1
Total Rushes	512	486
Net Yards Passing	3568	3372
Avg. Per Game	223.0	210.8
Sacked/Yards Lost	18/145	37/264
Gross Yards	3832	3517
Att./Completions	484/250	532/280
Completion Pct.	51.7	52.6
Had Intercepted	24	26
Punts/Average	66/40.2	73/40.7
Penalties/Yards	111/933	93/806
Fumbles/Ball Lost	38/18	23/14
Touchdowns	42	37
Rushing	15	9
Passing	26	25
Returns	1	3

SCORE BY PERIOD

Opponents

	Q1	Q2	Q3	Q4	OT	Pts
Steelers	79	115	76	82	0	352
Opponents	57	91	81	84	0	313

532

280 3517

PASSING									
	Att	Cmp	Yds	Cmp%	TD	Int	Long	Sack/Lost	Rating
Bradshaw	424	218	3339	51.4	24	22	68t	33/245	75.0
Stoudt	60	32	493	53.3	2	2	72	4/19	78.0
Steelers	484	250	3832	51.7	26	24	72	37/264	75.4

52.6

Opponents

26 69t

SCORING										
	TD	Ru	Pa	Rt	PAT	FG	2Pt	Pts		
Bahr	0	0	0	0 :	39/42	19/28	0	96		
Smith	9	0	9	0	0/0	0/0	0	54		
Swann	7	0	7	0	0/0	0/0	0	42		
Harris	6	4	2	0	0/0	0/0	0	36		
Hawthorne	4	4	0	0	0/0	0/0	0	24		
Thornton	4	3	1	0	0/0	0/0	0	24		
Bradshaw	2	2	0	0	0/0	0/0	0	12		
Bell	2	0	2	0	0/0	0/0	0	12		
Bleier	2	1	1	0	0/0	0/0	0	12		
Cunninghar	n 2	0	2	0	0/0	0/0	0	12		
Stallworth	1	0	1	0	0/0	0/0	0	6		
Sweeney	1	0	1	0	0/0	0/0	0	6		
Davis	1	1	0	0	0/0	0/0	0	6		
Winston	1	0	0	1	0/0	0/0	0	6		
Steelers	42	15	26	1 3	39/42	19/28	0	352		
Opponents	37	9	25	3 :	34/37	19/29	0	313		
Sacks: Gree	enwo	od 5	.O, G	reer	ie 3.5,	Furnes	s 3.5	,		
Banaszak 2			-				1.0, [Junr		
0.5, Steelers: 18.0, Opponents: 37.0										

RUSHING											
	No.	Yds	Avg	Long	TD						
Harris	208	789	3.8	26	4						
Bleier	78	340	4.4	19	1						
Thornton	78	325	4.2	28	3						
Hawthorne	63	226	3.6	15	4						
Davis	33	132	4.0	12	1						
Bradshaw	36	111	3.1	18	2						
Stoudt	9	35	3.9	12	0						
Colquitt	1	17	17.0	17	0						
Pollard	4	16	4.0	12	0						
Smith	1	-1	-1.0	-1	0						
Swann	1	-4	-4.0	-4	0						
Steelers	512	1986	3.9	28	15						
Opponents	486	1762	3.6	37	9						
RECEIV	ING										

RECEIVI	NG				
	No.	Yds	Avg	Long	TD
Swann	44	710	16.1	68t	7
Smith	37	711	19.2	45t	9
Harris	30	196	6.5	31	2
Bell	29	748	25.8	72	2
Grossman	23	293	12.7	35	0
Bleier	21	174	8.3	17	1
Cunningham	18	232	12.9	35	2
Thornton	15	131	8.7	29t	1
Sweeney	12	282	23.5	34	1
Hawthorne	12	158	13.2	33	0
Stallworth	9	197	21.9	50t	1
Steelers	250	3832	15.3	72	26

3517 12.6

18/145

68.8

INTERCEPTIONS										
	No.	Yds	Avg	Long	TD					
Shell	7	135	19.3	67	0					
Wagner	6	27	4.5	6	0					
Blount	4	28	7.0	17	0					
Ham	2	16	8.0	15	0					
Lambert	2	1	0.5	1	0					
Thomas	2	0	0.0	0	0					
Cole	1	34	34.0	34	0					
Johnson	1	19	19.0	19	0					
Woodruff	1	0	0.0	0	0					
Steelers	26	260	10.0	67	0					
Opponents	24	226	9.4	36	2					

PUNT1	NG						
	No.	Yds	Avg	TB	In	Lg	В
Colquitt	61	2483	40.7	5	13	54	0
Bradshaw	5	173	34.6	0	0	44	0
Steelers	66	2656	40.2	5	13	54	0
Opponents	73	2970	40.7	10	18	61	1

PUNT F	(ETU)	RNS				
	Ret	FC	Yds	Avg	Long	TD
Bell	34	6	339	10.0	27	0
Smith	7	0	28	4.0	11	0
Cobb	3	0	19	6.3	13	0
Pollard	1	0	5	5.0	5	0
Steelers	45	6	391	8.7	27	0
Opponents	34	6	217	6.4	33	0

KICKOFF RETURNS											
	No.	Yds	Avg	Long	TD						
Pollard	22	494	22.5	34	0						
Anderson	14	379	27.1	63	0						
Hawthorne	9	169	18.8	36	0						
Davis	9	160	17.7	24	0						
Bell	3	50	16.7	21	0						
Sweeney	3	42	14.0	25	0						
Cobb	1	19	19.0	19	0						
Thornton	1	15	15.0	15	0						
Winston	1	13	13.0	13	0						
Blount	1	9	9.0	9	0						
Valentine	1	0	0.0	0	0						
Steelers	65	1350	20.8	63	0						
Opponents	68	1339	19.7	41	0						

FIELD	GOAL	LS			
	1-19	20-29	30-39	40-49	50+
Bahr	2/2	8/9	7/10	2/6	0/1
Steelers	2/2	8/9	7/10	2/6	0/1
Onnonents	n/n	8/9	7/11	3/6	1/3

Opponents

TISTICS (Won 12, Lost 4)

SC	1140	ULE			SCOR	W.		
Date	W-L			Attendance		TD	Ru	Pa
9/3			at New England		Bahr	0	0	0
9/9	W	38-7	Houston	49,792	Harris	12	11	1
9/16	W	24-21	at St. Louis	50,416	Thornton	10	6	4
9/23	W	17-13	Baltimore	49,483	Stallworth	8	0	8
9/30	L	17-14	at Philadelphia	70,352	Swann	6	1	5
10/7	W	51-35	at Cleveland	81,260	Cunninghar		0	4
10/14	L	34-10	at Cincinnati	52,381	Bleier	4	4	0
10/22	W	42-7	Denver	49,699	Smith	2	0	2
10/28	W	14-3	Dallas	50,199	Hawthorne	1	1	0
11/4	W	38-7	Washington	49,462	Winston	1	0	0
11/11	W	30-3	at Kansas City	70,132	A. Anderson	1	1	0
11/18	L	35-7	at San Diego	51,910	Grossman	1	0	0
11/25	W	33-30/0T	Cleveland	48,773	Moser	1	1	0
12/2	W	37-17	Cincinnati	46,521	Brown	1	0	1
12/10	L	20-17	at Houston	55,923	Steelers	52	25	26
12/16	W	28-0	Buffalo	48,002	Opponents	31	9	19
TE/	M S	STATIS	TICS		Sacks: Gree 5.5, Ham 5.			
				•	Lambert 3.5			
			Pittsburgh	Opponent	Toews 1.0, \			
Total Fi		wns	337	260	Opponents			,
Rushin	_		141	95				
Passing	,		179 17	135 30	RUSHI	W		
Penalty 3rd Dov		/Aaa	106/245	76/247			No).
3rd Dov			43.2	30.8	Harris		26	
ora Dov Total Ne			6258	4270	Thornton		11	
				266.9	Bleier		9	
Avg. Pe		e	391.1		Hawthorne		2	
Total Pla	-		1080	1035	A. Anderson		1	
Avg. Pe			5.8	4.1	Bradshaw		2	
Net Yar			2603	1709	Moser		1	
Avg. Pe			162.7	106.8	Kruczek		_	4
Total Ru			561	506	Smith			1
Net Yar		-	3655	2561	Swann			1
Avg. Pe			228.4	160.1	Steelers		56	
Sacked		s Lost	27/222	49/351	Opponents		50	
Gross Y			3877	2912				
Att./Cor	•		492/272	480/226	RECEI	W	NG	
Comple			55.3	47.1			M	_
Had Int			26	27	Ceallman		No	
Punts/A	,	,	68/40.2	100/40.0	Stallworth		7	
Penalti			108/866	95/744	Swann Cunninghar		4	
						n		n
		Lost	47/26	32/15	_			
Touchd	owns	Lost	52	31	Harris		3	6
Fumble Touchd Rushin	owns g	LOST			_			6

11/10	L	33-1		at Jani	piego		31	,510	Ulussiliali	1	U	U	1	0/0		,,,,	,	U
11/25	W	33-30/	OT.	Clevela	nd		48	,773	Moser	1	1	0	0	0/0	(0/0 ()	6
12/2	W	37-17	7	Cincinn	ati		46	,521	Brown	1	0	1	0	0/0	(0/0 ()	6
12/10	L	20-17	7	at Hous	ston		55	,923	Steelers	52	25	26	15	0/52	18/	30 (41	6
12/16	W	28-0)	Buffalo			48	,002	Opponents	31	9	19	3 2	8/31	16/	26 (26	2
TEA	N/ C	31/41	73	TCC					Sacks: Gree									
11-7:	IVI è	11/:11/	ы	169					5.5, Ham 5.									
				Pittsl	burgh	1 (ppon	ent	Lambert 3.5				-					
Total Fire	st Do	wns		33	37		260)	Toews 1.0, \			, Vale	ntine	e U.5,	Ste	elers:	49.0	,
Rushing				14	41		95		Opponents:	27.0								
Passing				17	79		135	5	RUSHI	M								ı
Penalty				1	7		30							-			-	•
3rd Dow	n: Ma	ade/Att		106	/245		76/2	47			No		Yds		•	Long	TE	
3rd Dow	n Pct	t.		43	3.2		30.8	В	Harris		267		186			71t	11	
Total Net	Yard	is		62	58		427	0	Thornton		118		585		.0	75		ŝ
Avg. Per	Gam	е		39	1.1		266.	.9	Bleier		92		434			70t		4
Total Pla	ys			10	180		103	5	Hawthorne		28		123			19		1
Avg. Per	Play			5	.8		4.1		A. Anderson		18		118			31		1
Net Yard	s Ru	shing		26	03		170	9	Bradshaw		2:		83	4.		28)
Avg. Per	Gam	е		16	2.7		106	.8	Moser		1:		33	3.		8		1
Total Rus	shes			56	61		506	6	Kruczek			4	20		.0	22)
Net Yard	s Pas	ssing		36	55		256	1	Smith			1	12	12.		12)
Avg. Per	Gam	е		22	8.4		160	.1	Swann			1	9	9.		9t		1
Sacked/	Yard:	s Lost		27/	222		49/3	51	Steelers		56:		603	4.		75	25	
Gross Ya	rds			38	77		291	2	Opponents		506	5 1	709	3.	4	34	9	9
Att./Com	pleti	ions		492	/272		480/2	226	RECE1	777	IG.							I
Complet	ion F	ct.		55	5.3		47.:	1	11.50.5.	7.1								
Had Inte	rcep	ted		2	6		27				No		Yds		-	Long	TE	
Punts/Av	/erag	ge		68/	40.2	- :	100/4	0.0	Stallworth		70	-	183			65t		3
Penaltie:	s/Yar	rds		108	/866		95/7	44	Swann		4:		808			65		5
Fumbles	/Bal	l Lost		47.	/26		32/1	.5	Cunninghar	n	36		512			41		4
Touchdo	wns			5	2		31		Harris		36		291			21		1
Rushing				2	5		9		Bleier		3:		277	8.		28)
Passing				2	6		19		Smith		17		243			25		2
Returns				:	1		3		Thornton		16		231			32		4
cos	101	DV B		TOD					Grossman		17		217			54		1
รแ	Iil-	BY P	411	IUII					Hawthorne			3	47	5.		17		כ
			Q1	Q2	Q3	Q4	OT	Pts	Bell			3	61	20.		31)
									14				_	_	0	_		1

						INTER	CEF	TIOI	VS				
	Rt	PAT	FG	2Pt	Pts			No.	Yds	Avg	Lo	ng	TE
	0	50°/52	18/30	0	104	Lambert		6	29	4.8		23	C
	0	0/0	0/0	0	72	Shell		5	10	2.0		8	C
	0	0/0	0/0	0	60	Wagner		4	31	7.8		19	0
	0	0/0	0/0	0	48	Winston		3	48	16.0	4	41t	1
	0	0/0	0/0	0	36	Blount		3	1	0.3		1	0
	0	0/0	0/0	0	24	Ham		2	8	4.0		6	0
	0	0/0	0/0	0	24	Woodruff		1	31	31.0		31	0
	0	0/0	0/0	0	12	Johnson		1	20	20.0		20	0
	0	0/0	0/0	0	6	L. Anderson		1	19	19.0		19	0
	1	0/0	0/0	0	6	Banaszak		1	3	3.0		3	0
	0	0/0	0/0	0	6	Steelers		27	200	7.4	4	41t	1
	1	0/0	0/0	0	6	Opponents		26	401	15.4	7	77t	1
	0	0/0	0/0	0	6	DUNT	Me						
	0	0/0	0/0	0	6	PUNTI	NG						
	1	50/52	18/30	0	416		No.	Yds	Avg	TB	In	Lg	E
	3	28/31	16/26	0	262	Colquitt	68	2733	40.2	8	19	61	(
F	urn	ess 7.0	, Banas	szak		Steelers	68	2733	40.2	8	19	61	(
		ene 5.0				Opponents	100	3995	40.0	6	23	59	C

6 0

1t 1

65t

64t

6.0

1.0

1 6

1 1

226

272 3877 14.3

2912 12.9

PUNT F	₹ETU	RNS				
	Ret	FC	Yds	Avg	Long	TD
Bell	45	7	378	8.4	27	0
Smith	16	1	146	9.1	38	0
Woodruff	1	0	0	0.0	0	0
Swann	1	3	-1	-1.0	-1	0
Steelers	63	11	523	8.3	38	0
Opponents	31	10	276	8.9	68	0

NICKUFF RETURNS										
	No.	Yds	Avg	Long	TD					
L. Anderson	34	732	21.5	44	0					
A. Anderson	13	200	15.4	26	0					
Hawthorne	2	46	23.0	23	0					
Moser	1	6	6.0	6	0					
Cole	1	3	3.0	3	0					
Steelers	51	987	19.4	44	0					
Opponents	81	1668	20.6	38	0					

FIELD	GOAI	S			
	1-19	20-29	30-39	40-49	50+
Bahr	0/0	6/6	6/11	6/12	0/1
Steelers	0/0	6/6	6/11	6/12	0/11
Opponents	0/0	7/8	5/8	4/9	0/1

• Team Record

PASSING	;								
	Att	Cmp	Yds	Cmp%	TD	Int	Long	Sack/Lost	Rating
Bradshaw	472	259	3724	54.9	26	25	65t	24/196	77.0
Kruczek	20	13	153	65.0	0	1	31	3/26	67.3
Steelers	492	272	3877	55.3	26	26	65t	27/222	76.6
Opponents	480	226	2912	47.1	19	27	64t	49/351	56.4

Moser

Brown

Steelers

Opponents

89 114 62 145 6 416

57 104 53 48 0 262

1978 FINAL REGULAR-SEASON STATISTICS (Won 14, Lost 2)

SCORING

Gerela

Swann

Harris

Bleier

TD Ru Pa Rt PAT

0 11 0 Stallworth 9 0 9 0 0/0

5 1 0 0/0

0 0 0 0 44/45 12/26 0 80

FG 2Pt Pts

0/0 0 54

0/0 0 36

SCH	SCHEDULE										
Date	W-L	Score	Opponent	Attendance							
9/3	W	28-17	at Buffalo	64,147							
9/10	W	21-10	Seattle	48,277							
9/17	W	28-3	at Cincinnati	50,260							
9/24	W	15-9/0T	Cleveland	49,513							
10/1	W	28-17	at N.Y. Jets	52,058							
10/8	W	31-7	Atlanta	48,202							
10/15	W	34-14	at Cleveland	81,302							
10/23	L	24-17	Houston	48,021							
10/29	W	27-24	Kansas City	48,185							
11/5	W	20-14	New Orleans	48,525							
11/12	L	10-7	at L.A. Rams	63,089							
11/19	W	7-6	Cincinnati	47,578							
11/27	W	24-7	at San Francisc	0 51,657							
12/3	W	13-3	at Houston	54,267							
12/9	W	35-13	Baltimore	41,957							
12/16	W	21-17	at Denver	74,104							

Pittsburgh

316

133

149

34 112/233

48.1

105

119 **4**N

90/231

Kruczek Steelers

TEAM STATISTICS

Total First Downs

3rd Down: Made/Att 3rd Down Pct.

Rushing

Passing

Penalty

	48,202	Thornton	3	2	1	0	0/0	0/0	0	18
	81,302	Cunningham	1 2	0	2	0	0/0	0/0	0	12
	48,021	Smith	2	0	2	0	0/0	0/0	0	12
	48,185	Bradshaw	1	0	0	0	0/0	0/0	0	6
	48,525	Bell	1	0	1	0	0/0	0/0	0	6
	63,089	L. Anderson	1	0	0	1	0/0	0/0	0	6
	47,578	Shell	1	0	0	1	0/0	0/0	0	6
0	51,657	Grossman	1	0	1	0	0/0	0/0	0	6
	54,267	Steelers	46	16	28	2 4	14/45	12/26	0	356
	41,957	Opponents	22	11	10	1 7	21/22	14/26	0	195
	74,104	Sacks: Gree	nwo	od 8	.5, G	reer	e 4.5,	Ham 4.0), Di	unn
		4.0. Toews 3	.5. L	amb	ert 3	3.5.5	Shell 3	.O. Cole	3.0.	
		Banaszak 3.	o, v	/hite	2.0,	Wag	ner 2.	0, Beasl	ey 1	1.0,
Ор	ponent	Oldham 1.0,	Win	ston	1.0,					
	264	Steelers: 44	.0,	Орро	nen	ts: 2	5.0			

8 8 0 0 0/0 0/0 0 48

6

1.0, Toews 3.5, Lambert 3.5, Shell 3.0, Cole 3.0, Janaszak 3.0, White 2.0, Wagner 2.0, Beasley 1.0, Jidham 1.0, Winston 1.0, Steelers: 44.0, Opponents: 25.0										
RUSHIN	G									
	No.	Yds	Avg	Long	TD					
Harris	310	1082	3.5	37	8					
Bleier	165	633	3.8	24	5					
Thornton	71	264	3.7	27	2					
Moser	42	153	3.6	15	0					
Bradshaw	32	93	2.9	17	1					
Deloplaine	11	49	4.5	19	0					
Maxson	4	9	2.3	7	(
Swann	1	7	7.0	7	C					

641 2297 3.6 37 16

513	1774	3.5	30	11
VG				
No.	Yds	Avg	Long	TD
61	880	14.1	62	11
41	798	19.5	70	9
37	448	12.1	26	1
22	144	6.5	15	0
17	168	9.9	32	1
16	321	20.1	48	2
6	83	13.8	29t	2
6	53	8.8	15t	1
5	66	13.2	24	1
1	-1	-1.0	-1	0
0	1	-	1	0
212	2961	14.0	70	28
	No. 61 41 37 22 17 16 6 5 1 0	No. Yds 61 880 41 798 37 448 22 144 17 168 16 321 6 83 6 53 5 66 1 -1 0 1	No. Yds Avg 61 880 14.1 41 798 19.5 37 448 12.1 22 144 6.5 17 168 9.9 16 321 20.1 6 83 13.8 6 53 8.8 5 66 13.2 1 -1 -1.0 0 1 -	No. Yds Avg Long 61 880 14.1 62 41 798 19.5 70 37 448 12.1 26 22 144 6.5 15 17 168 9.9 32 16 321 20.1 48 6 83 13.8 29t 6 53 8.8 15t 5 66 13.2 24 1 1 1.0 -1

221 2755 12.5 49 10

Total Net Yards	4987	4168						
Avg. Per Game	311.7	260.5						
Total Plays	1046	999						
Avg. Per Play	4.8	4.2						
Net Yards Rushing	2297	1774						
Avg. Per Game	143.6	110.6						
Total Rushes	641	513						
Net Yards Passing	2690	2394						
Avg. Per Game	168.1	149.6						
Sacked/Yards Lost	25/271	44/361						
Gross Yards	2961	2755						
Att./Completions	380/212	442/221						
Completion Pct.	55.8	50.0						
Had Intercepted	22	27						
Punts/Average	66/40.0	82/39.4						
Penalties/Yards	108/943	106/954						
Fumbles/Ball Lost	35/17	33/21						
Touchdowns	46	22						
Rushing	16	11						
Passing	28	10						
Returns	2	1						
SCORE BY PERIOD								
U.	1 02 03	∩A ∩T Pte						

	Q1	Q2	Q3	Q4	OT	Pts
Steelers	63	135	76	79	6	356
Opponents	6	63	57	62	0	195

PASSING									
	Att	Cmp	Yds	Cmp%	TD	Int	Long	Sack/Lost	Rating
Bradshaw	368	207	2915	56.3	28	20	70	21/222	84.8
Kruczek	11	5	46	45.5	0	2	21	4/49	17.8
Harris	1	0	0	0.0	0	0	0	0/0	39.6
Steelers	380	212	2961	55.8	28	22	70	25/271	81.6
Opponents	442	221	2755	50.0	10	27	49	44/361	52.0

Opponents

INTERCEPTIONS										
	No.	Yds	Avg	Long	TD					
Dungy	6	95	15.8	65	0					
Blount	4	55	13.8	35	0					
Lambert	4	41	10.3	24	0					
Johnson	4	24	6.0	21	0					
Shell	3	21	7.0	20	0					
Ham	3	7	2.3	7	0					
Wagner	2	34	17.0	20	0					
Toews	1	12	12.0	12	0					
Steelers	27	289	10.7	65	0					
Opponents	22	212	9.6	31	0					
PUNTIN	G									

	No.	Yds	Avg	ТВ	In	Lg	В		
Colquitt	66	2642	40.0	4	14	58	0		
Steelers	66	2642	40.0	4	14	58	0		
Opponents	82	3228	39.4	6	18	60	1		
DIINT DETIIDNS									

FUNT RETURNS										
	Ret	FC	Yds	Avg	Long	TD				
Bell	21	2	152	7.2	18	0				
Reutershan	20	0	148	7.4	18	0				
Smith	9	0	65	7.2	13	0				
Terry	7	0	80	11.4	24	0				
Shell	1	0	6	6.0	6	0				
Steelers	58	2	451	7.8	24	0				
Opponents	38	9	239	6.3	42	0				

KICKOFF RETURNS										
	No.	Yds	Avg	Long	TD					
L. Anderson	37	930	25.1	95t	1					
Maxson	2	33	16.5	21	0					
Thornton	1	37	37.0	37	0					
Deloplaine	1	19	19.0	19	0					
Smith	1	16	16.0	16	0					
Moser	1	8	8.0	8	0					
Mullins	1	0	0.0	0	0					
Steelers	44	1043	23.7	95t	1					
Opponents	60	1336	22.3	40	0					

FIELD GOALS								
	1-19	20-29	30-39	40-49	50+			
Bahr	2/2	8/9	7/10	2/6	0/1			
Steelers	2/2	8/9	7/10	2/6	0/1			
Opponents	0/0	8/9	7/11	3/6	1/3			

1977 FINAL REGULAR-SEASON STATISTICS (Won 9, Lost 5)

Date	W-L	Score	Opponent	Attendance
9/19	W	27-0	San Francisco	48,046
9/25	L	16-7	Oakland	50,398
10/2	W	28-14	at Cleveland	80,588
10/9	L	27-10	at Houston	49,226
10/17	W	20-14	Cincinnati	47,950
10/23	W	27-10	Houston	48,517
10/30	L	31-21	at Baltimore	60,225
11/6	L	21-7	at Denver	74,967
11/13	W	35-31	Cleveland	47,055
11/20	W	28-13	Dallas	49,761
11/27	W	23-20	at N.Y. Jets	47,385
12/4	W	30-20	Seattle	45,429
12/10	L	17-10	at Cincinnati	36,133
12/18	W	10-9	at San Diego	50,727
TE	AM S	TATIS	TICS	
			Pittsburgh	Opponent
Rushing	g		122	80
Passing	3		124	112
Penalty			20	36
3rd Dov	vn· Ma	de/Δtt	65/201	64/188

SCORING										
	TD	Ru	Pa	Rt	PAT	FG	2Pt	Pts		
Harris	11	11	0	0	0/0	0/0	0	66		
Gerela	0	0	0	0	34/37	9/14	0	61		
Stallworth	7	0	7	0	0/0	0/0	0	42		
Swann	7	0	7	0	0/0	0/0	0	42		
Bleier	4	4	0	0	0/0	0/0	0	24		
Bradshaw	3	3	0	0	0/0	0/0	0	18		
Cunningha	m 2	0	2	0	0/0	0/0	0	12		
Thornton	2	2	0	1	0/0	0/0	0	12		
Lewis	1	0	1	0	0/0	0/0	0	6		
Steelers	37	20	17	0	34/37	9/14	0	283		
Opponents	29	9	16	4	27/29	14/22	0	243		
Sacks: Furr	Sacks: Furness 8.5, White 6.5, Holmes 4.5, Greene									
4.0, Greenwood 2.5, Banaszak 2.5, Cole 1.5, Ham										
1.0, Toews	1.0,	Steel	ers:	32.	0, Орр	onents	: 27.0)		
Duou										

INTER	CEF	TTO	IS				
		No.	Yds	Avg	Lo	ng	TD
Blount		6	65	10.8	- 3	37	0
Allen		5	76	15.2		48	0
Ham		4	17	4.3		9	0
Edwards		3	116	38.7	. !	51	0
Dungy		3	37	12.3	- 7	29	0
Shell		3	14	4.7		8	0
White		2	27	13.5		19	0
Thomas		2	10	5.0		12	0
Winston		2	7	3.5		7	0
Lambert		1	5	5.0		5	0
Steelers		31	374	12.1		51	0
Opponents		21	299	14.2	4	7t	1
PUNT1	NG						
	No.	Yds	Avg	TB	In	Lg	В
Walden	67	2482	37.0	5	13	65	0
Engles	5	169	33.8	0	1	48	0

TEAM STATISTICS							
	Pittsburgh	Opponent					
Rushing	122	80					
Passing	124	112					
Penalty	20	36					
3rd Down: Made/Att	65/201	64/188					
3rd Down Pct.	32.3	34.0					
Total Net Yards	4645	3692					
Avg. Per Game	331.8	263.7					
Total Plays	949	882					
Avg. Per Play	4.9	4.2					
Net Yards Rushing	2258	1723					
Avg. Per Game	161.3	123.1					
Total Rushes	581	493					
Net Yards Passing	2387	1969					
Avg. Per Game	170.5	140.6					
Sacked/Yards Lost	27/245	32/285					
Gross Yards	2632	2254					
Att./Completions	341/173	357/157					
Completion Pct.	50.7	44.0					
Had Intercepted	21	31					
Punts/Average	73/36.3	79/40.3					
Penalties/Yards	122/973	82/784					
Fumbles/Ball Lost	41/28	28/13					
Touchdowns	37	29					
Rushing	20	9					
Passing	17	16					
Returns	0	4					
SCORE BY PERIOD							

Q1 Q2

59

Opponents

Q3 Q4 OT Pts 30 109 47 97 0 283

71 44 69 0 243

RUSHIN	IG				
	No.	Yds	Avg	Long	TD
Harris	300	1162	3.9	61t	11
Bleier	135	465	3.4	16	4
Harrison	36	175	4.9	33	0
Bradshaw	31	171	5.5	26	3
Thornton	27	103	3.8	18	2
Maxson	18	56	3.1	8	0
L. Smith	14	55	3.9	16	0
Stallworth	6	47	7.8	15	0
Swann	2	6	3.0	14	0
Dungy	3	8	2.7	6	0
Delopaine	2	7	3.5	5	0
Graff	5	3	0.6	4	0
Kruzcek	1	0	0.0	0	0
Walden	1	0	0.0	0	0
Steelers	581	2258	3.9	61t	20
Opponents	493	1723	3.5	39	9
RECEIV	ING				
	No.	Yds	Avg	Long	TD
Swann	50	789	15.8	47	7

Opponents	493	1723	3.5	39	9
RECEIVI	NG				
	No.	Yds	Avg	Long	TD
Swann	50	789	15.8	47	7
Stallworth	44	784	17.8	49t	7
Cunningham	20	347	17.4	43t	2
Bleier	18	161	8.9	30	0
Lewis	11	263	23.9	65t	1
Harris	11	62	5.6	15	0
Maxson	5	70	14.0	34	0
Grossman	5	57	11.4	20	0
J. Smith	4	80	20.0	26	0
Harrison	3	11	3.7	7	0
Thornton	1	5	5.0	5	0
Pough	1	3	3.0	3	0
Steelers	173	2632	15.2	65t	17
Opponents	157	2254	14.4	65t	16

Opponents	79 3	180	40.3	7 1	15 63	0					
PUNT RETURNS											
	Ret	FC	Yds	Avg	Long	TD					
J. Smith	36	0	294	8.2	30	0					
Swann	9	0	88	9.8	31	0					
Deloplaine	1	0	7	7.0	7	0					
Steelers	46	0	389	8.5	31	0					
Opponents	34	11	380	11.2	87t	1					
KICKOFF RETURNS											

72 2651 36.8 5 14 65 1

THE STREET	11.71	711110			
	No.	Yds	Avg	Long	TD
J. Smith	16	381	23.8	37	0
L. Smith	16	365	22.8	33	0
Pough	7	106	15.1	22	0
Maxson	5	120	24.0	43	0
Deloplaine	1	18	18.0	18	0
Steelers	45	990	22.0	43	0
Opponents	48	1080	22.5	48	0

	30-39	40-49	50-
4/5	2/2	3/6	0/:
4/5	2/2	3/6	0/:
6/8	2/4	5/8	0/:
	4/5	4/5 2/2	4/5 2/2 3/6

PASSING									
	Att	Cmp	Yds	Cmp%	TD	Int	Long	Sack/Lost	Rating
Bradshaw	314	162	2523	51.6	17	19	65t	26/235	71.2
Graff	12	6	47	50.0	0	0	21	1/10	20.5
Dungy	8	3	43	37.5	0	2	18	0/0	16.1
Kruczek	7	2	19	28.6	0	0	13	0/0	39.6
Steelers	341	173	2632	50.7	17	21	65t	27/245	67.3
Opponents	357	157	2254	43.9	16	31	65t	32/285	43.7

4/7 0/1 0/1 4/7 8/13 1/3

1976 FINAL REGULAR-SEASON STATISTICS (Won 10, Lost 4)

SCHEDULE										
Date	W-L	Score	Opponent	Attendance						
9/12	L	31-28	at Oakland	51,371						
9/19	W	31-14	Cleveland	49,169						
9/26	L	30-27	New England	47,379						
10/4	L	17-6	at Minnesota	47,809						
10/10	L	18-16	at Cleveland	76,411						
10/17	W	23-6	Cincinnati	48,311						
10/24	W	27-0	at N.Y. Giants	69,783						
10/31	W	23-0	San Diego	45,484						
11/7	W	45-0	at Kansas City	71,516						
11/14	W	14-3	Miami	48,945						
11/21	W	32-16	Houston	47,947						
11/28	W	7-3	at Cincinnati	55,142						
12/5	W	42-0	Tampa Bay	43,385						
12/11	W	21-0	at Houston	44,743						

TEAM STATIS	TIUS	
	Pittsburgh	Opponent
Total First Downs	271	182
Rushing	163	68
Passing	94	96
Penalty	14	17
3rd Down: Made/Att	81/208	61/210
3rd Down Pct.	38.9	29.0
Total Net Yards	4637	3322
Avg. Per Game	331.2	237.3
Total Plays	957	866
Avg. Per Play	4.8	3.8
Net Yards Rushing	2971	1457
Avg. Per Game	212.2	104.1
Total Rushes	653	452
Net Yards Passing	1666	1865
Avg. Per Game	119.0	133.2
Sacked/Yards Lost	27/269	41/313
Gross Yards	1935	2178
Att./Completions	277/143	373/158
Completion Pct.	51.6	42.4
Had Intercepted	12	22
Punts/Average	76/39.2	94/37.4
Penalties/Yards	111/836	80/637
Fumbles/Ball Lost	40/19	42/24
Touchdowns	43	14
Rushing	33	5
Passing	10	9
Returns	0	0

SCORE BY PERIOD											
	Q1	Q2	Q3	Q4	OT	Pt					
Steelers	37	57	69	116	0	27					
Onnonente	15	44	36	43	n	13					

SCOR1	NE							
	TD	Ru	Pa	Rt	PAT	FG	2Pt	Pts
Harris	14	14	0	0	0/0	0/0	0	84
Gerela	0	0	0	0	40/43	14/26	0	82
Bleier	5	5	0	0	0/0	0/0	0	30
Harrison	4	4	0	0	0/0	0/0	0	24
Stallworth	3	1	2	0	0/0	0/0	0	18
Bradshaw	3	3	0	0	0/0	0/0	0	18
Swann	3	0	3	0	0/0	0/0	0	18
Lewis	2	1	1	0	0/0	0/0	0	12
Deloplaine	2	2	0	0	0/0	0/0	0	12
Kruczek	2	2	0	0	0/0	0/0	0	12
Bell	1	0	1	0	0/0	0/0	0	6
Grossman	1	0	1	0	0/0	0/0	0	6
Cunningham	n 1	0	1	0	0/0	0/0	0	6
Pough	1	0	1	0	0/0	0/0	0	6
Fuqua	1	1	0	0	0/0	0/0	0	6
Toews	0	0	0	0	0/0	0/0	1	2
Steelers	43	33	10	0	40/43	14/26	1	342
Opponents	14	5	9	0	12/14	14/24	0	138
Sacks: Gree Holmes 4.0,),

RUSHIN	IG				
	No.	Yds	Avg	Long	TD
Harris	289	1128	3.9	30	14
Bleier	220	1036	4.7	28	5
Harrison	54	235	4.4	27	4
Bradshaw	31	219	7.1	17	3
Kruczek	18	106	5.9	22t	2
Deloplaine	17	91	5.4	19	2
Fuqua	15	63	4.2	12	1
Lewis	2	24	12.0	16t	1
Pough	2	8	4.0	6	0
Walden	3	7	2.3	7	0
Bell	1	5	5.0	5	0
Swann	1	2	2.0	2	0
Stallworth	0	47	47.0	47t	1
Steelers	653	2971	4.5	47t	33
Opponents	452	1457	3.2	30	5

11111111					
	No.	Yds	Avg	Long	TD
Swann	28	516	18.4	47	3
Bleier	24	294	12.3	32	0
Harris	23	151	6.6	39	0
Lewis	17	306	18.0	64	1
Grossman	15	181	12.1	35	1
Stallworth	9	111	12.3	25	2
Pough	8	161	20.1	50	1
Brown	7	97	13.9	35	0
Cunningham	5	49	9.8	20	1
Bell	3	43	14.3	19	1
Harrison	2	19	9.5	10	0
Fuqua	1	4	4.0	4	0
Deloplaine	1	3	3.0	3	0
Steelers	143	1935	13.5	64	10
Opponents	158	2178	13.8	69t	9

SCORING INTERCEPTIONS													
	TD	Ru	Pa	Rt	PAT	FG	2Pt	Pts			No.	Yds	Avg
Harris	14	14•	0	0	0/0	0/0	0	84	Edwards		6	95	15.8
Gerela	0	0	0	0 40	0/43	14/26	0	82	Blount		6	75	12.5
Bleier	5	5	0	0	0/0	0/0	0	30	Thomas		2	43	21.5
Harrison	4	4	0	0	0/0	0/0	0	24	Lambert		2	32	16.0
Stallworth	3	1	2	0	0/0	0/0	0	18	Ham		2	13	6.5
Bradshaw	3	3	0	0	0/0	0/0	0	18	Wagner		2	0	0.0
Swann	3	0	3	0	0/0	0/0	0	18	Shell		1	4	4.0
Lewis	2	1	1	0	0/0	0/0	0	12	Russell		1	0	0.0
Deloplaine	2	2	0	0	0/0	0/0	0	12	Steelers		22	262	11.9
Kruczek	2	2	0	0	0/0	0/0	0	12	Opponents		12	106	8.8
Bell	1	0	1	0	0/0	0/0	0	6	PUNTI	MC			
Grossman	1	0	1	0	0/0	0/0	0	6	FUNTI	W			
Cunningha	m 1	0	1	0	0/0	0/0	0	6		No.	Yds	Avg	TB
Pough	1	0	1	0	0/0	0/0	0	6	Walden	76	2982	39.2	13
Fuqua	1	1	0	0	0/0	0/0	0	6	Steelers		2982	39.2	13
Toews	0	0	0	0	0/0	0/0	1	2	Opponents	94	3513	37.4	4
Steelers	43		10			14/26		342	PUNT		III NA		
Opponents		5	9			14/24	-	138	PUNI	KE II	UKINE	,	
Sacks: Gree										Ret	t FC	Yds	Avg
Holmes 4.0									Bell	39	9 2	390	10.0
Banaszak,							_		Deloplaine	17	, 0	150	8.8
Shell 1.5, A			dwa	ras U.	.5, S t	eelers:	41.0	,	Fuqua	11	. 0	77	7.0
Opponents	: 27.	U							Swann	3	3 0	11	3.8
RUSH	INE	;							Edwards	1	. 0	8	8.0
					_	-			Steelers	71	. 2	636	9.0
Harris		No.		Yds 1128	Av 3.	•	n g 30	TD 14•	Opponents	36	0	206	5.7
Bleier		289		1036	4.		28	5	KICKO	EE I)ETII	RNS	
Harrison		54		235	4.		27	4	NZONO				
Bradshaw		31		219	7.		17	3			No.	Yds	Avg
Kruczek		18		106	5.		2t	2	Pough		18	369	20.5
Deloplaine		17		91	5.		19	2	Deloplaine		17	385	22.6
Fugua		15		63	4.		12	1	Fuqua		4	75	18.8
Lewis		2		24	12.		6t	1	Harrison		1	26	26.0
Pough		2		8	4.		6	0	Clack		1	0	0.0
Walden		3		7	2.		7	0	Steelers		41	855	20.9
Bell		1		5	5.		5	0	Opponents		61	1284	21.0
Swann		1		2	2.		2	0	FIELD	GUZ	US.		
Stallworth		0		47	47.		7t	1	21441				
Steelers		653		2971	4.			33		1-19)-39
Opponents		452		1457	3.		30	5	Gerela	1/1			5/10
								_	Steelers	1/1			5/10
RECE	W	NG							Opponents	1/1	. 4	-5	0/2
		No.		Yds	Av	g Lo	nø	TD	• Team Rec	ord			
Swann		28		516	18.	•	17	3	1100				
Bleier		24		294	12.		+r 32	0					
Harria		24		151	12.		20	0					

				opp	Julients	130	2110	13.0 03	
PASSING									
	Att	Cmp	Yds	Cmp%	TD	Int	Long	Sack/Lost	Rating
Bradshaw	192	92	1177	47.9	10	9	50	16/164	65.3
Kruczek	85	51	758	60.0	0	3	64	11/105	74.7
Steelers	277	143	1935	51.6	10	12	64	27/269	68.2
Oppopante	272	150	2170	12.1	٥	22	60+	41/212	4E 2

INTER	CEP	TIOI	15							
		No.	Yds	Avg	Long	TD				
Edwards		6	95	15.8	55	0				
Blount		6	75	12.5	28	0				
Thomas		2	43	21.5	38	0				
Lambert		2	32	16.0	22	0				
Ham		2	13	6.5	13	0				
Wagner		2	0	0.0	0	0				
Shell		1	4	4.0	4	0				
Russell		1	0	0.0	0	0				
Steelers		22	262	11.9	55	0				
Opponents		12	106	8.8	30	0				
PUNTING										
	No.	Yds	Avg	TB	In Lg	E				
Walden	76	2982	39.2	13	33 58	1				
Steelers	76	2982	39.2	13	33 58	1				
Opponents	94	3513	37.4	4	11 63	1				
PUNT RETURNS										
	Ret	FC	Yds	Av	g Long	TE				
Bell	39	2	390	10.0	35	(
Deloplaine	17	' 0	150	8.8	36	(
Fuqua	11	. 0	77	7.0	13	(
Swann	3	0	11	3.8	3 7	(
Edwards	1	. 0	8	8.0	8 ((
Steelers	71	. 2	636	9.0	36	(
Opponents	36	0	206	5.7	7 32	(
KICKO	FF I	RETU	RNS							
		No.	Yds	Avg	Long	TD				
Pough		18	369	20.5	29	0				
Deloplaine		17	385	22.6	39	0				
Fuqua		4	75	18.8	26	0				
Harrison		1	26	26.0	26	0				
Clack		1	0	0.0	0	0				
Steelers		41	855	20.9	39	0				
Opponents 61 1284 21.0 47										
FIELD GOALS										
	1-19		29 30	1-39	40-49	50+				

1975 FINAL REGULAR-SEASON STATISTICS (Won 12, Lost 2)

SCHEDULE										
Date	W-L	Score	Opponent	Attendance						
9/21	W	37-0	at San Diego	37,987						
9/28	L	30-21	Buffalo	49,348						
10/5	W	42-6	at Cleveland	73,595						
10/12	W	20-9	Denver	49,164						
10/19	W	34-3	Chicago	47,579						
10/26	W	16-13	at Green Bay	52,815						
11/2	W	30-24	at Cincinnati	58,418						
11/9	W	24-17	Houston	49,460						
11/16	W	28-3	Kansas City	48,803						
11/24	W	32-9	at Houston	49,947						
11/30	W	20-7	at N.Y. Jets	52,618						
12/7	W	31-17	Cleveland	47,962						
12/13	W	35-14	Cincinnati	48,889						
12/20	L	10-3	at L.A. Rams	69,389						
TE	IM S	TATIS	TICS							

	Pittsburgh	Opponent
Total First Downs	288	214
Rushing	149	91
Passing	125	97
Penalty	14	26
3rd Down: Made/Att	92/205	79/216
3rd Down Pct.	44.9	36.6
Total Net Yards	4887	3661
Avg. Per Game	349.1	261.5
Total Plays	949	870
Avg. Per Play	5.1	4.2
Net Yards Rushing	2633	1825
Avg. Per Game	188.1	130.4
Total Rushes	581	431
Net Yards Passing	2254	1836
Avg. Per Game	161.0	131.1
Sacked/Yards Lost	31/290	43/358
Gross Yards	2544	2194
Att./Completions	337/191	396/183
Completion Pct.	56.7	46.2
Had Intercepted	27	12
Punts/Average	69/39.4	90/40.1
Penalties/Yards	89/756	85/700
Fumbles/Ball Lost	34/23	22/10
Touchdowns	46	19
Rushing	22	8
Passing	21	9
Returns	3	2

SCORE BY PERIOD										
	Q1	Q 2	Q3	Q4	ОТ	Pts				
Steelers	63	118	81	111	0	373				
Opponents	9	62	23	68	0	162				

SCORING										
	TD	Ru	Pa	Rt	PAT	FG	2Pt	Pts		
Gerela	0	0	0	0	44/46	17/21	0	95		
Swann	11	0	11	0	0/0	0/0	0	66		
Harris	11	10	1	0	0/0	0/0	0	66		
Collier	4	3	0	1	0/0	0/0	0	24		
Stallworth	4	0	4	0	0/0	0/0	0	24		
Harrison	3	3	0	0	0/0	0/0	0	18		
Bradshaw	3	3	0	0	0/0	0/0	0	18		
Bleier	2	2	0	0	0/0	0/0	0	12		
Lewis	2	0	2	0	0/0	0/0	0	12		
Mullins	1	0	0	1	0/0	0/0	0	6		
Grossman	1	0	1	0	0/0	0/0	0	6		
Garrett	1	0	1	0	0/0	0/0	0	6		
L. Brown	1	0	1	0	0/0	0/0	0	6		
Fuqua	1	1	0	0	0/0	0/0	0	6		
Thomas	1	0	0	1	0/0	0/0	0	6		
White	0	0	0	0	0/0	0/0	1	2		
Steelers	46	22	21	3	44/46	17/21	1	373		
Opponents	19	8	9	2	15/19	11/18	0	162		
Sacks: Holi	mes	8.5,1	White	e 7.5	5, Furne	ess 6.5	, Gre	en-		

wood 6.0, Greene 3.0, Ham 3.0, Russell 3.0, Toews 2.5, Banaszak 2.0, Lambert 1.0, Steelers: 43.0, Opponents: 31.0

RUSHIN	G				
	No.	Yds	Avg	Long	TD
Harris	262	1246	4.8	36	10
Bleier	140	528	3.8	17	2
Fuqua	74	285	3.9	18	1
Bradshaw	35	210	6.0	27	3
Harrison	43	191	4.4	17	3
Collier	21	124	5.9	23	3
Lewis	2	36	18.0	24	0
Swann	3	13	4.3	11	0
Hanratty	1	0	0.0	0	0
Steelers	581	2633	4.5	36	22
Opponents	431	1825	4.2	88t	8
RECEIV	ING				
	No.	Yds	Avg	Long	TD

KLULIV.					
	No.	Yds	Avg	Long	TD
Swann	49	781	15.9	43t	11
Harris	28	214	7.6	44t	1
Stallworth	20	423	21.2	59	4
Fuqua	18	146	8.1	21	0
Lewis	17	308	18.1	40	2
L. Brown	16	244	15.3	27	1
Bleier	15	65	4.3	13	0
Garrett	13	178	13.7	45	1
Grossman	11	135	12.3	21	1
Shell	2	39	19.5	20	0
Collier	1	7	7.0	7	0
Harrison	1	4	4.0	4	0
Steelers	191	2544	13.3	59	21
Opponents	183	2194	12.0	59t	9

PASSING									
	Att	Cmp	Yds	Cmp%	TD	Int	Long	Sack/Lost	Rating
Bradshaw	286	165	2055	57.7	18	9	59	31/290	88.2
Gilliam	48	24	450	50.0	3	3	53	0/0	77.6
Walden	3	2	39	66.7	0	0	20	0/0	109.7
Steelers	337	191	2544	56.7	21	12	59	31/290	86.5
Opponents	396	183	2194	46.2	9	27	51	43/358	43.0

INTERCEPTIONS										
	No.	Yds	Avg	Long	TD					
Blount	11•	121	11.0	47	0					
Wagner	4	122	30.5	65	0					
Edwards	3	68	22.7	47	0					
Thomas	3	44	14.7	14	0					
Lambert	2	35	17.5	24	0					
Allen	2	0	0.0	0	0					
Shell	1	29	29.0	29	0					
Ham	1	2	2.0	2	0					
Steelers	27	421	15.6	65	0					
Opponents	12	47	3.9	25	0					
DIINTTN	2									

No.	Yds	Avg	Long	В
69	2717	39.4	67	1
69	2717	39.4	67	1
90	3612	40.1	68	1
	69 69	69 2717 69 2717	69 2717 39.4 69 2717 39.4	69 2717 39.4 67 69 2717 39.4 67

PUNIF	KETU	IIIS				
	Ret	FC	Yds	Avg	Long	TD
Edwards	25	3	267	10.7	25	0
D. Brown	22	9	217	9.9	48	0
Swann	7	1	64	9.1	21	0
Steelers	54	13	548	10.5	48	0
Opponents	36	3	199	5.5	19	0

KIUKUFI	K1CKUFF RETURNS									
	No.	Yds	Avg	Long	TD					
Collier	22	523	23.8	94t	1					
Blount	8	139	17.4	23	0					
D. Brown	6	126	21.0	26	0					
Harris	1	27	27.0	27	0					
Fuqua	1	0	0.0	0	0					
Steelers	38	815	21.4	94t	1					
Opponents	64	1304	20.4	40	0					

FIELD	GOAL	S			
	1-19	20-29	30-39	40-49	50+
Gerela	4/4	7/7	5/7	1/2	0/1
Steelers	4/4	7/7	5/7	1/2	0/1
Opponents	0/0	5/5	5/7	1/6	0/0

65

65 0

0

1974 FINAL REGULAR-SEASON STATISTICS (Won 10, Lost 3, Tied 1)

SCI	HEDU	ILE		
Date	W-L	Score	Opponent	Attendance
9/15	W	30-0	Baltimore	48,890
9/22	Т 3	35-35/0T	at Denver	51,068
9/29	L	17-0	Oakland	48,304
10/6	W	13-7	at Houston	30,049
10/13	W	34-24	at Kansas City	65,517
10/20	W	20-16	Cleveland	48,100
10/28	W	24-17	Atlanta	48,094
11/3	W	27-0	Philadelphia	47,996
11/10	L	17-10	at Cincinnati	57,532
11/17	W	26-16	at Cleveland	77,739
11/25	W	28-7	at New Orleans	71,907
12/1	L	13-10	Houston	41,195
12/8	W	21-17	at New England	52,107
12/14	W	27-3	Cincinnati	42,878

TEAM STATISTICS							
	Pittsburgh	Opponent					
Total First Downs	251	200					
Rushing	136	87					
Passing	98	83					
Penalty	17	30					
3rd Down: Made/Att	89/227	68/208					
3rd Down Pct.	39.2	32.7					
Total Net Yards	4375	3074					
Avg. Per Game	312.5	219.6					
Total Plays	950	863					
Avg. Per Play	4.6	3.6					
Net Yards Rushing	2417	1608					
Avg. Per Game	172.6	114.9					
Total Rushes	546	472					
Net Yards Passing	1958	1466					
Avg. Per Game	139.2	104.7					
Sacked/Yards Lost	18/196	52/406					
Gross Yards	2154	1872					
Att./Completions	386/166	339/147					
Completion Pct.	43.0	43.4					
Had Intercepted	21	25					
Punts/Average	78/39.0	91/41.2					
Penalties/Yards	104/978	76/575					
Fumbles/Ball Lost	33/19	38/22					
Touchdowns	35	22					
Rushing	19	7					
Passing	12	14					
Returns	4	1					

SCURE BY PERIOD									
	Q1	Q2	Q3	Q4	OT	Pts			
Steelers	69	102	78	56	0	305			
Opponents	41	74	44	30	0	189			

	TD	Ru	Pa	Rt	PAT	FG	2Pt	Pts
Gerela	0	0	0	0	33/35	20/29	0	93
Harris	6	5	1	0	0/0	0/0	0	36
Pearson	4	4	0	0	0/0	0/0	0	24
Lewis	4	0	4	0	0/0	0/0	0	24
S. Davis	3	2	1	0	0/0	0/0	0	18
Swann	3	0	2	1	0/0	0/0	0	18
Fuqua	2	2	0	0	0/0	0/0	0	12
Bleier	2	2	0	0	0/0	0/0	0	12
Bradshaw	2	2	0	0	0/0	0/0	0	12
Gilliam	1	1	0	0	0/0	0/0	0	Е
Edwards	1	0	0	1	0/0	0/0	0	е
Blount	1	0	0	1	0/0	0/0	0	е
Shanklin	1	0	1	0	0/0	0/0	0	Е
Thomas	1	0	0	1	0/0	0/0	0	е
Brown	1	0	1	0	0/0	0/0	0	Е
Stallworth	1	0	1	0	0/0	0/0	0	е
Mullins	1	0	1	0	0/0	0/0	0	Е
Harrison	1	1	0	0	0/0	0/0	0	е
Greenwood	0	0	0	0	0/0	0/0	1	2
Steelers	35	19	12	4	33/35	20/29	1	305
Opponents	22	7	14	1	21/22	12/17	0	189
Sacks: Holmes 11.5, Greenwood 11.0, Greene 9.0, White 8.5, Russell 5.0, Furness 3.0, Lambert 2.0, Ham 1.0, Kellum 0.5, Toews 0.5, Steelers: 52.0,								
Oppenents:	18.	0						

RUSHIN	G				
	No.	Yds	Avg	Long	TE
Harris	208	1006	4.8	54	5
Bleier	88	373	4.2	18	2
Pearson	70	317	4.5	53	4
S. Davis	71	246	3.5	22	2
Bradshaw	34	224	6.6	34	2
Fuqua	50	156	3.2	14	2
Gilliam	14	41	2.9	13	1
Harrison	6	30	5.0	15	1
Lewis	2	25	12.5	22	(
Swann	1	14	14.0	14	0
Hanratty	1	-6	-6.0	-6	(
Stallworth	1	-9	-9.0	-9	(
Steelers	546	2417	4.4	54	19
Opponents	472	1608	3.4	47t	7
RECEIV	ING				

KECEIVI	NG				
	No.	Yds	Avg	Long	TD
Lewis	30	365	12.2	31t	4
Harris	23	200	8.7	31t	1
Shanklin	19	324	17.1	35	1
Brown	17	190	11.2	35	1
Stallworth	16	289	16.8	56	1
Grossman	13	164	12.6	32	0
Swann	11	208	18.9	54t	2
S. Davis	11	152	13.8	61t	1
Pearson	11	118	10.7	31	0
Bleier	7	87	12.3	24	0
Fuqua	6	68	11.3	18	0
Mullins	1	7	7.0	7t	1
Harrison	1	2	2.0	2	0
Steelers	166	2154	13.0	61t	12
Opponents	147	1872	12.7	52	14

PASSING									
	Att	Cmp	Yds	Cmp%	TD	Int	Long	Sack/Lost	Rating
Gilliam	212	96	1274	45.3	4	8	61t	7/79	55.4
Bradshaw	148	67	785	45.3	7	8	56	10/104	55.1
Hanratty	26	3	95	11.5	1	5	35	1/13	15.4
Steelers	386	166	2154	43.0	12	21	61t	18/196	49.0
Opponents	339	174	1872	43.4	14	25	52	52/406	44.1

INTERCEPTIONS									
	No.	Yds	Avg	Long	TD				
Edwards	5	153	30.6	59	1				
Thomas	5	22	4.4	14	0				
Ham	5	13	2.6	10	0				
Blount	2	74	37.0	52t	1				
Lambert	2	19	19.0	19	0				
Wagner	2	13	6.5	9	0				
Greene	1	26	26.0	26	0				
Kellum	1	0	0.0	0	0				
Russell	1	0	0.0	0	0				
Shell	1	0	0.0	0	0				
Steelers	25	320	12.8	59	2				
Opponents	21	222	10.6	62	1				
PUNTING									

		-				-
Opponents	9	91	3749	41.2	62	0
PUNT F	₹ETU	RNS	;			
	Ret	FC	Yds	Avg	Long	TD
Swann	41	3	577	14.1	59	1
Edwards	16	0	128	8.0	19	0
Conn	10	0	69	6.9	18	0
Steelers	67	3	774	11.6	69	1
Opponents	47	4	413	8.8	74	0

78

3040 39.0

3040 39.0

Walden

Steelers

KICKOFF RETURNS							
	No.	Yds	Avg	Long	TD		
S. Davis	12	269	22.4	34	0		
Pearson	12	258	21.5	25	0		
Blount	5	152	30.4	60	0		
Harrison	4	72	18.0	27	0		
Bleier	3	67	22.3	35	0		
Edwards	2	31	15.5	19	0		
Swann	2	11	5.5	11	0		
Conn	1	34	34.0	34	0		
Allen	1	7	7.0	7	0		
Steelers	42	901	21.5	60	0		
Opponents	56	1275	22.8	45	0		
FTELD G	DALE						

	1-19	20-29	30-39	40-49	50+
Gerela	0/0	8/9	8/12	4/7	0/1
Steelers	0/0	8/9	8/12	4/7	0/1
Opponents	1/1	3/4	6/7	2/5	0/0

1973 FINAL REGULAR-SEASON STATISTICS (Won 10, Lost 4)

SCORING

Date	W-L	Score	Opponent	Attendance
9/16	W	24-10	Detroit	48,913
9/23	W	33-6	Cleveland	49,936
9/30	W	36-7	at Houston	39,331
10/7	W	38-21	San Diego	48,795
10/14	L	19-7	at Cincinnati	55,819
*10/21	W	26-14	N. Y. Jets	48,682
10/28	W	20-13	Cincinnati	45,761
11/5	W	21-16	Washington	48,969
11/11	W	17-9	at Oakland	47,535
11/18	L	23-13	Denver	48,580
11/25	L	21-16	at Cleveland	67,773
12/3	L	30-26	at Miami	68,901
12/9	W	33-7	Houston	38,004
12/15	W	37-14	at San Francisc	0 52,752

cally an away game. The Jets could not host a home game due to the World Series being played at Shea Stadium.

TEAM STATISTICS

	Pittsburgh	Opponent
Total First Downs	217	210
Rushing	111	95
Passing	89	91
Penalty	17	24
3rd Down: Made/Att	84/223	69/207
3rd Down Pct.	37.7	33.3
Total Net Yards	4070	3324
Avg. Per Game	290.7	237.4
Total Plays	894	880
Avg. Per Play	4.6	3.8
Net Yards Rushing	2143	1652
Avg. Per Game	153.1	118.0
Total Rushes	555	488
Net Yards Passing	1927	1672
Avg. Per Game	137.6	119.4
Sacked/Yards Lost	30/230	33/251
Gross Yards	2157	1923
Att./Completions	309/140	359/164
Completion Pct.	45.3	45.7
Had Intercepted	26	37
Punts/Average	62/41.1	75/42.4
Penalties/Yards	84/817	86/757
Fumbles/Ball Lost	36/14	41/18
Touchdowns	37	22
Rushing	12	8
Passing	20	11
Returns	5	3

SCORE BY PERIOD

Q1 Q2 Q3 Q4 OT Pts 60 Steelers 93 83 111 0 347 Opponents 56 27 71 0 210

	TD	Ru	Pa	Rt	PAT	FG	2Pt	Pts
Gerela	0	0	0	0	36/37	29/43	0	123
Shanklin	10	0	10	0	0/0	0/0	0	60
P. Pearson	4	2	2	0	0/0	0/0	0	24
Bradshaw	3	3	0	0	0/0	0/0	0	18
Harris	3	3	0	0	0/0	0/0	0	18
B. Pearson	3	0	3	0	0/0	0/0	0	18
Lewis	3	0	3	0	0/0	0/0	0	18
S. Davis	3	2	1	0	0/0	0/0	0	18
Fuqua	2	2	0	0	0/0	0/0	0	12
McMakin	1	0	1	0	0/0	0/0	0	Е
Edwards	1	0	0	1	0/0	0/0	0	Е
Wagner	1	0	0	1	0/0	0/0	0	Е
Ham	1	0	0	1	0/0	0/0	0	Е
Russell	1	0	0	1	0/0	0/0	0	Е
Rowser	1	0	0	1	0/0	0/0	0	Е
White	0	0	0	0	0/0	0/0	1	2
Steelers	37	12	20	5	36/37	29/43	1	347
Opponents	22	8	11	3	21/21	19/29	0	210

Sacks: Greenwood 8.5, White 7.5, Holmes 7.0, Greene 4.0, Russell 2.0, Ham 1.0, Furness 1.0, H. Davis 1.0, Keating 1.0, Steelers: 33.0, Opponents: 30.0

RUSHIN	G				
	No.	Yds	Avg	Long	TD
Harris	188	698	3.7	35	3
P. Pearson	132	554	4.2	47	2
Fuqua	117	457	3.9	25	2
S. Davis	67	266	4.0	27	2
Bradshaw	34	145	4.3	21	3
Gilliam	6	23	3.8	14	0
Shanklin	3	1	0.3	10	0
Bleier	3	0	0.0	1	0
Hanratty	3	0	0.0	0	0
Walden	1	0	0.0	0	0
Lewis	1	-1	-1.0	0	0
Steelers	555	2143	3.9	47	12
Opponents	488	1652	3.4	50	8

RECEIVING No. Yds Avg Long Shanklin 711 23.7 67 409 17.8 23 53t 23 317 13.8 17 150 8.8

TD

3

3

1

0

Lewis B. Pearson 46t 22 Fuqua McMakin 13 195 15.0 44 P. Pearson 123 15 2 11 36 Harris 10 69 6.9 S. Davis 31 4.4 45 5 88 17.6 Brown 1 14 14.0 14 Steelers 140 2157 15.4 67 20 164 1923 11.7 Opponents 84t

INTERCEPTIONS								
	No.	Yds	Avg	Long	TD			
Wagner	8	134	16.8	38	0			
Edwards	6	186	31.0	86t	1			
Rowser	6	131	21.8	71t	1			
Blount	4	82	20.5	24	0			
Russell	3	54	18.0	45t	1			
Ham	2	30	15.0	27	0			
H. Davis	2	23	11.5	15	0			
Toews	2	13	6.5	8	0			
White	2	10	5.0	8	0			
Thomas	1	10	10.0	10	0			
Dockery	1	0	0.0	0	0			
Steelers	37	673	18.2	86t	3			
Opponents	26	512	19.7	55	2			

PUNTING									
	No.	Yds	Avg	Long	В				
Walden	62	2548	41.1	57	1				
Steelers	62	2548	41.1	57	1				
Opponents	75	3182	42.4	60	1				

PUNT F	RETU	RNS				
	Ret	FC	Yds	Avg	Long	TE
Edwards	34	5	376	9.9	44	(
Meyer	18	2	80	4.4	18	(
Bleier	0	2	0	0.0	0	(
Steelers	52	9	416	8.0	44	(
Opponents	37	8	308	8.3	62	(

KEIL	IKNS			
No.	Yds	Avg	Long	TD
16	308	19.3	28	0
15	404	26.9	48	0
3	47	15.7	20	0
1	23	23.0	23	0
1	22	22.0	22	0
1	20	20.0	20	0
1	10	10.0	10	0
1	9	9.0	9	0
1	0	0.0	0	0
40	843	21.1	48	0
59	1357	23.0	46	0
	No. 16 15 3 1 1 1 1 40	16 308 15 404 3 47 1 23 1 22 1 20 1 10 1 9 1 0	No. Yds Avg 16 308 19.3 15 404 26.9 3 47 15.7 1 23 23.0 1 22 22.0 1 20 20.0 1 10 10.0 1 9 9.0 1 0 0.0 40 843 21.1	No. Yds Avg Long 16 308 19.3 28 15 404 26.9 48 3 47 15.7 20 1 22 23.0 23 1 22 22.0 22 1 20 20.0 20 1 10 10.0 10 1 9 9.0 9 1 0 0.0 0 40 843 21.1 48

FIELD	HU!	.5			
	1-19	20-29	30-39	40-49	50+
Gerela	9/10	10/12	5/9	5/12	0/0
Steelers	9/10	10/12	5/9	5/12	0/0
Opponents	6/6	4/4	2/6	7/10	0/3

PASSING	;								
	Att	Cmp	Yds	Cmp%	TD	Int	Long	Sack/Lost	Rating
Bradshaw	180	89	1183	49.4	10	15	67	24/186	54.7
Hanratty	69	31	643	44.9	8	5	53t	3/27	86.6
Gilliam	60	20	331	33.3	2	6	46t	3/7	24.3
Steelers	309	140	2157	45.3	20	26	67	30/230	55.3
Opponents	359	164	1923	45.7	11	37	84t	33/251	33.3

1972 FINAL REGULAR-SEASON STATISTICS (Won 11, Lost 3)

SCI		ILE		
Date	W-L	Score	Opponent	Attendance
9/17	W	34-28	Oakland	50,141
9/24	L	15-10	at Cincinnati	54,292
10/1	W	25-19	at St. Louis	49,140
10/8	L	17-13	at Dallas	65,582
10/15	W	24-7	Houston	42,929
10/22	W	33-3	New England	46,081
10/29	W	38-21	at Buffalo	45,882
11/5	W	40-17	Cincinnati	50,350
11/12	W	16-7	Kansas City	50,350
11/19	L	26-24	at Cleveland	83,009
11/26	W	23-10	Minnesota	50,348
12/3	W	30-0	Cleveland	50,350
12/10	W	9-3	at Houston	36,528
12/17	W	24-2	at San Diego	52,873

	Pittsburgh	Opponent
Total First Downs	228	219
Rushing	131	79
Passing	79	116
Penalty	18	24
3rd Down: Made/Att	63/188	66/208
3rd Down Pct.	33.5	31.7
Total Net Yards	4231	3771
Avg. Per Game	302.2	269.4
Total Plays	853	896
Avg. Per Play	5.0	4.2
Net Yards Rushing	2520	1715
Avg. Per Game	180.0	122.5
Total Rushes	497	445
Net Yards Passing	1711	2056
Avg. Per Game	122.2	146.9
Sacked/Yards Lost	32/247	40/337
Gross Yards	1958	2393
Att./Completions	324/156	411/206
Completion Pct.	48.1	50.1
Had Intercepted	12	28
Punts/Average	66/43.6	74/40.3
Penalties/Yards	81/728	77/712
Fumbles/Ball Lost	27/14	37/20
Touchdowns	37	18
Rushing	22	6
Passing	12	9
Returns	3	3

	Q1	Q2	Q 3	Q4	OT	Pts
Steelers	66	103	73	101	0	343
Opponents	28	40	46	61	0	175

SCOR	SCORING									
	TD	Ru	Pa	Rt	PAT	FG	2Pt	Pts		
Gerela	0	0	0	0	35/36	28/41	0	119		
Harris	11	10	1	0	0/0	0/0	0	66		
Bradshaw	7	7	0	0	0/0	0/0	0	42		
Lewis	5	0	5	0	0/0	0/0	0	30		
Fuqua	4	4	0	0	0/0	0/0	0	24		
Shanklin	3	0	3	0	0/0	0/0	0	18		
H. Davis	1	0	0	1	0/0	0/0	0	6		
Blount	1	0	0	1	0/0	0/0	0	6		
Ham	1	0	0	1	0/0	0/0	0	6		
L. Brown	1	0	1	0	0/0	0/0	0	6		
S. Davis	1	1	0	0	0/0	0/0	0	6		
Mullins	1	0	1	0	0/0	0/0	0	6		
McMakin	1	0	1	0	0/0	0/0	0	6		
Anderson	0	0	0	0	0/0	0/0	1	2		
Steelers	37	22	12	3	35/36	28/41	1	343		
Opponents		6	9		17/18	16/27	1	175		

Opponents 18 6 9 3 17/18 16/27 1 175
Sacks: Greene 11.0, White 10.0, Greenwood 4.0,
E. Holmes 4.0, McGee 2.0, Anderson 2.0, Ham 2.0,
Wagner 2.0, Hanneman 2.0, Russell 1.0,

Steelers: 40.0, Opponents: 32.0

RUSHIN	G								
	No.	Yds	Avg	Long	TD				
Harris	188	1055	5.6	75t	10				
Fuqua	150	665	4.4	47	4				
Bradshaw	58	346	6.0	20t	7				
Pearson	67	264	3.9	21	0				
S. Davis	20	85	4.3	28t	1				
Lewis	3	68	22.7	41	0				
Bankston	7	20	2.9	11	0				
Bleier	1	17	17.0	17	0				
McMakin	1	0	0.0	0	0				
Gilliam	2	0	0.0	0	0				
Steelers	497	2520	5.1	75t	22				
Opponents	444	1719	3.9	94t	6				
RECEIV	RECEIVING								

	No.	Yds	Avg	Long	TD
Shanklin	38	669	17.9	57t	3
Lewis	27	391	14.5	52	5
McMakin	21	277	13.2	78t	1
Harris	21	180	8.6	29	1
Fuqua	18	152	8.4	28	0
Pearson	11	79	7.2	15	0
Smith	10	98	9.8	25	0
Young	6	86	14.3	33	0
L. Brown	1	13	13.0	13t	1
Bankston	1	5	5.0	5	0
S. Davis	1	5	5.0	5	0
Mullins	1	3	3.0	3	0
Steelers	156	1958	12.6	78t	12
Opponents	206	2393	11.6	70t	9

PASSING									
	Att	Cmp	Yds	Cmp%	TD	Int	Long	Sack/Lost	Rating
Bradshaw	308	147	1897	47.7	12	12	78t	29/237	64.3
Gilliam	11	7	48	63.6	0	0	9	2/8	73.3
Hanratty	4	2	23	50.0	0	0	14	1/2	67.7
Walden	1	0	0	0.0	0	0	0	0/0	39.6
Steelers	324	156	1958	48.1	12	12	78t	32/247	64.3
Opponents	411	206	2393	50.1	9	28	70t	40/337	47.0

INTERCEPTIONS											
	No.	Yds	Avg	Long	TD						
Ham	7	83	11.8	32t	1						
Wagner	6	77	12.9	35	0						
Bowser	4	30	7.5	23	0						
Blount	3	75	25.0	34	0						
Anderson	3	68	22.7	41	0						
H. Davis	2	32	16.0	28	0						
Beatty	2	16	8.0	16	0						
Edwards	1	14	14.0	14	0						
Steelers	28	395	14.1	41	1						
Opponents	12	195	16.3	65t	1						
PUNTING	3										

PUNTIN	5									
	No.	Yds	Avg	Lg	В					
Walden	65	2846	43.8	72	2					
Gerela	1	29	29.0	29	0					
Steelers	66	2875	43.6	72	2					
Opponents	74	2982	40.3	65	1					
PUNT RETURNS										

Ret	FC	Yds	Avg	Long	TD
22	19	202	9.2	52	0
5	1	56	11.2	26	0
2	0	1	0.5	1	0
1	0	3	3.0	3	0
30	20	262	8.7	52	0
37	10	169	4.6	30	0
	22 5 2 1 30	22 19 5 1 2 0 1 0 30 20	22 19 202 5 1 56 2 0 1 1 0 3 30 20 262	22 19 202 9.2 5 1 56 11.2 2 0 1 0.5 1 0 3 3.0 30 20 262 8.7	22 19 202 9.2 52 5 1 56 11.2 26 2 0 1 0.5 1 1 0 3 3.0 3 30 20 262 8.7 52

KICKOFF RETURNS										
	No.	Yds	Avg	Long	TD					
Pearson	13	292	22.4	42	0					
Harris	8	183	22.9	32	0					
S. Davis	7	207	29.6	82	0					
Bleier	2	40	20.0	20	0					
Bankston	1	20	20.0	20	0					
Edwards	1	18	18.0	18	0					
McMakin	1	0	0.0	0	0					
Steelers	33	760	23.0	82	0					
Opponents	54	1190	22.0	47	0					

LIELD GOALS										
	1-19	20-29	30-39	40-49	50+					
Gerela	9/9	8/10	8/12	3/9	0/1					
Steelers	9/9	8/10	8/12	3/9	0/1					
Opponents	3/3	4/6	6/9	3/6	0/3					

1971 FINAL REGULAR-SEASON STATISTICS (Won 6, Lost 8)

Date	W-L	Score	Opponent	Attendance
9/19	L	17-15	at Chicago	55,049
9/26	W	21-10	Cincinnati	48,448
10/3	W	21-17	San Diego	44,339
10/10	L	27-17	at Cleveland	83,391
10/18	L	38-16	at Kansas City	49,533
10/24	W	23-16	Houston	45,872
10/31	L	34-21	at Baltimore	60,238
11/7	W	26-9	Cleveland	50,202
11/14	L	24-21	at Miami	66,435
11/21	W	17-13	N.Y. Giants	50,008
11/28	L	22-10	Denver	39,710
12/5	L	29-3	at Houston	37,778
12/12	W	21-13	at Cincinnati	60,022
12/19	L	23-14	L.A. Rams	45,233

	TD	Ru	Pa	Rt	PAT	FG	2Pt	Pt
Gerela	0	0	0	0	27/27	17/27	0	7
Shanklin	6	0	6	0	0/0	0/0	0	3
Bradshaw	5	5	0	0	0/0	0/0	0	3
Smith	5	0	5	0	0/0	0/0	0	3
Fuqua	5	4	1	0	0/0	0/0	0	3
Pearson	3	0	2	1	0/0	0/0	0	1
Staggers	1	0	0	1	0/0	0/0	0	
Rowser	1	0	0	1	0/0	0/0	0	
Hanratty	1	1	0	0	0/0	0/0	0	
L. Brown	1	0	1	0	0/0	0/0	0	
Steelers	28	10	15	3	27/27	17/27	0	24
Opponents	32	13	16	3	30/32	22/35	0	29
Sacks: N/A	Stee	lers:	37.0), O _l	ponen	ts: 33.	0	

		INTERCEPTIONS									
Yds	Avg	Long	TD								
94	23.5	70	1								
45	15.0	29	0								
53	26.5	29	0								
16	8.0	16	0								
4	2.0	4	0								
0	0.0	0	0								
20	20.0	20	0								
14	14.0	14	0								
246	14.5	70	1								
350	13.5	44	1								
Yds	Avg	Long	В								
455	43.7	57	0								
455	43.7	57	0								
	45 53 16 4 0 20 14 246 350 Yds	45 15.0 53 26.5 16 8.0 4 2.0 0 0.0 20 20.0 14 14.0 246 14.5 350 13.5 Yds Avg 455 43.7	45 15.0 29 53 26.5 29 16 8.0 16 4 2.0 4 0 0.0 0 20 20.0 20 14 14.0 14 0 14.0 14 0 350 13.5 44 Yds Avg Long 455 43.7 57								

	Pittsburgh	Opponent
Total First Downs	226	225
Rushing	98	81
Passing	111	132
Penalty	17	12
Total Net Yards	3882	4248
Avg. Per Game	277.3	303.4
Total Plays	867	881
Avg. Per Play	4.5	4.8
Net Yards Rushing	1758	1482
Avg. Per Game	125.6	105.9
Total Rushes	416	440
Net Yards Passing	2124	2766
Avg. Per Game	151.7	197.6
Sacked/Yards Lost	37/322	33/294
Gross Yards	2446	3060
Att./Completions	414/214	408/235
Completion Pct.	51.7	57.6
Had Intercepted	26	17
Punts/Average	79/43.9	77/41.5
Penalties/Yards	88/898	81/784
Fumbles/Ball Lost	37/21	27/9
Touchdowns	28	32
Rushing	10	13
Passing	15	16
Returns	3	3

SCORE BY PERIOD

Steelers Opponents Q1 Q2

Q3 Q4 OT Pts 53 60 57 76 0 246

69 117 42 64 0 292

RUSHIN	IG				
	No.	Yds	Avg	Long	TD
Fuqua	155	625	4.0	30	4
Pearson	131	605	4.6	27	0
Bankston	70	274	3.9	30	0
Bradshaw	53	247	4.7	39	5
Walden	1	14	14.0	14	0
Staggers	1	5	5.0	5	0
Hanratty	1	3	3.0	3	1
Shanklin	2	1	0.5	2	0
Leahy	1	-6	-6.0	-6	0
Smith	1	-10	-10.0	-10	0
Steelers	416	1758	4.2	39	10
Opponents	440	1482	3.4	28	13
RECEIV	ING				
	No.	Yds	Avg	Long	TD
Shanklin	49	652	13.3	42	6
Fuqua	49	427	8.7	40	1
Smith	47	663	14.1	49	5
Pearson	20	246	12.3	44	2

PUNT RETURNS										
	Ret	FC	Yds	Avg	Long	TD				
Staggers	31	14	262	8.5	67	1				
Wagner	2	3	2	1.0	2	0				
Edwards	1	0	0	0.0	0	0				
Fuqua	1	0	0	0.0	0	0				
Bleier	0	1	0	0.0	0	0				
Steelers	35	18	264	7.5	67	1				
Opponents	45	15	319	7.1	47	1				
KICKOFF RETURNS										
	N	0	Yds	Δνσ	Long	TN				

77 3195 41.5

Opponents

73 1

RECEIVING									
	No.	Yds	Avg	Long	TD	9			
Shanklin	49	652	13.3	42	6	E			
Fuqua	49	427	8.7	40	1	F			
Smith	47	663	14.1	49	5	E			
Pearson	20	246	12.3	44	2	E			
Adams	20	160	8.0	21	0	E			
Bankston	17	148	8.7	31	0	(
Staggers	8	103	12.9	20	0	9			
Lewis	3	44	14.8	22	0	C			
L. Brown	1	3	3.0	3t	1				
Steelers	214	2446	11.4	49	15				
Opponents	235	3060	13.0	86	16				

KICKUFF RETURNS								
	No.	Yds	Avg	Long	TD			
Brumfield	12	271	22.6	35	0			
Staggers	10	261	26.1	47	0			
Edwards	9	198	22.0	29	0			
Pearson	7	205	29.3	77	0			
Bankston	5	76	15.2	23	0			
Blount	4	76	19.0	23	0			
Bleier	1	21	21.0	21	0			
Clack	1	12	12.0	12	0			
Steelers	49	1120	22.9	77	0			
Opponents	45	1002	22.3	57	0			
FIELD GOALS								

PASSING	i								
	Att	Cmp	Yds	Cmp%	TD	Int	Long	Sack/Lost	Rating
Bradshaw	373	203	2259	54.4	13	22	49	33/287	59.7
Hanratty	29	7	159	24.1	2	3	40	3/32	33.3
Leahy	11	3	18	27.3	0	1	18	1/3	1.7
Walden	1	1	10	100.0	0	0	10	0/0	108.3
Steelers	414	214	2157	51.7	15	26	49	37/322	52.8
Opponents	408	235	3060	57.6	16	17	86	33/294	66.8

	1-19	20-29	30-39	40-49	50+
Gerela	5/6	5/7	4/7	3/6	0/1
Steelers	5/6	5/7	4/7	3/6	0/1
Opponents	6/6	11/13	4/5	1/10	0/1

1970 FINAL REGULAR-SEASON STATISTICS (Won 5, Lost 9)

SC	H=1)(ILE		
Date	W-L	Score	Opponent	Attendance
9/20	L	19-7	Houston	45,538
9/27	L	16-13	at Denver	50,705
10/3	L	15-7	at Cleveland	84,349
10/11	W	23-10	Buffalo	42,140
10/18	W	7-3	at Houston	42,799
10/25	L	31-14	at Oakland	54,423
11/2	W	21-10	Cincinnati	38,968
11/8	W	21-17	N.Y. Jets	50,028
11/15	L	31-14	Kansas City	50,081
11/22	L	34-7	at Cincinnati	59,276
11/29	W	28-9	Cleveland	50,214
12/6	L	20-12	Green Bay	46,418
12/13	L	27-16	at Atlanta	54,126
12/20	L	30-20	at Philadelphia	55,252
TE	IM S	TATIS	TICS	
			Pittsburgh	Opponent
Total Fir	st Dov	vns	206	225
Rushin	g		84	91
Paccino			0.7	120

TEAM STATISTICS							
	Pittsburgh	Opponent					
Total First Downs	206	225					
Rushing	84	91					
Passing	97	120					
Penalty	25	14					
Total Net Yards	3752	3996					
Avg. Per Game	268.0	285.4					
Total Plays	844	906					
Avg. Per Play	4.4	4.4					
Net Yards Rushing	1715	1679					
Avg. Per Game	122.5	119.9					
Total Rushes	432	487					
Net Yards Passing	2037	2317					
Avg. Per Game	145.5	165.5					
Sacked/Yards Lost	28/275	26/238					
Gross Yards	2312	2555					
Att./Completions	384/150	393/191					
Completion Pct.	39.1	48.6					
Had Intercepted	32	23					
Punts/Average	78/44.2	85/41.9					
Penalties/Yards	82/835	76/790					
Fumbles/Ball Lost	30/14	29/14					
Touchdowns	26	32					
Rushing	13	8					
Passing	12	21					
Returns	1	3					
SCORE BY PERIOD							

	Δtt	r	mn	,	Vde	Cn	_
PASSING							
Opponents	63	65	82	62	0	272	
Steelers	33	76	50	51	0	210	

Q1 Q2 Q3 Q4 OT Pts

RUSHING									
	TD	Ru	Pa	Rt	PAT	FG	2Pt	Pts	
Fuqua	9	7	2	0	0/0	0/0	0	54	
Mingo	0	0	0	0	17/17	5/18	0	32	
Shanklin	4	0	4	0	0/0	0/0	0	24	
Watson	0	0	0	0	7/9	5/10	0	22	
Hughes	3	0	3	0	0/0	0/0	0	18	
Pearson	2	2	0	0	0/0	0/0	0	12	
Bankston	2	2	0	0	0/0	0/0	0	12	
Smith	2	0	2	0	0/0	0/0	0	12	
Hoak	1	1	0	0	0/0	0/0	0	Е	
Bradshaw	1	1	0	0	0/0	0/0	0	Е	
Staggers	1	0	1	0	0/0	0/0	0	Е	
Beatty	1	0	0	1	0/0	0/0	0	Е	
Steelers	26	13	12	1	24/26	10/28	0	210	
Opponents	32	8	21	3	29/32	15/32	3	272	
Sacks: N/A Steelers: 28.0, Opponents: 26.0									

RUSHING								
	No.	Yds	Avg	Long	TD			
Fuqua	138	691	5.0	85	7			
Pearson	173	503	2.9	30	2			
Bradshaw	32	233	7.3	22	1			
Bankston	26	122	4.7	31	2			
Hoak	40	115	2.6	13	1			
Bryant	3	25	8.3	24	0			
Wilburn	5	25	5.0	10	0			
Cole	9	8	0.9	6	0			
Smith	1	6	6.0	6	0			
Hanratty	4	-5	-1.3	0	0			
Hughes	1	-8	-8.0	-8	0			
Steelers	432	1715	4.0	85	13			
Opponents	487	1679	3.4	40	8			
RECEIV	ING							

	No.	Yds	Avg	Long	TD
Shanklin	30	691	23.0	81	4
Smith	30	458	15.3	87	2
Hughes	24	332	13.8	72	3
Fuqua	23	289	12.6	57	2
Bryant	8	154	19.3	63	0
Bankston	7	30	4.3	20	0
Staggers	6	118	19.7	31	1
Wilburn	6	77	12.8	15	0
Pearson	6	71	11.8	18	0
Hoak	4	25	6.3	18	0
Adams	3	36	12.0	17	0
Cole	3	31	10.3	20	0
Steelers	150	2312	15.4	87	12
Opponents	191	2555	13.4	65	21

PASSING									
	Att	Cmp	Yds	Cmp%	TD	Int	Long	Sack/Lost	Rating
Bradshaw	218	83	1460	38.1	6	24	87	25/242	31.3
Hanratty	163	64	792	39.3	5	8	72	3/33	44.8
Hoak	2	2	40	100.0	1	0	27	0/0	158.3
Walden	1	1	20	100.0	0	0	20	0/0	118.8
Steelers	384	150	2312	39.1	12	32	87	28/247	35.4
Opponents	393	191	2555	48.6	21	23	65	26/238	63.1

INTERCEPTIONS									
	No.	Yds	Avg	Long	TD				
Calland	7	38	5.4	21	0				
Allen	4	48	12.0	30	0				
Russell	3	64	21.3	37	0				
Rowser	3	27	9.0	12	0				
Beatty	2	49	24.5	30	1				
Hillebrand	2	14	7.0	14	0				
Austin	1	22	22.0	22	0				
Blount	1	4	4.0	4	0				
Steelers	23	266	11.5	37	1				
Opponents	32	318	9.9	57	1				
PUNTIN	G								
	No	Yds	Δνσ	Ισ	R				

FUNTAN					
	No.	Yds	Avg	Lg	E
Walden	75	3393	45.2	66	1
Bradshaw	3	52	17.3	39	(
Steelers	78	3445	44.2	66	- 1
Opponents	85	3517	41.9	61	1

KETU	ИID				
Ret	FC	Yds	Avg	Long	TD
37	7	159	4.3	33	0
13	12	70	5.4	15	0
1	0	52	52.0	52	0
51	19	281	5.5	52	0
51	11	304	6.0	31	0
	Ret 37 13 1 51	37 7 13 12 1 0 51 19	Ret FC Yds 37 7 159 13 12 70 1 0 52 51 19 281	Ret FC Yds Avg 37 7 159 4.3 13 12 70 5.4 1 0 52 52.0 51 19 281 5.5	Ret FC Yds Avg Long 37 7 159 4.3 33 13 12 70 5.4 15 1 0 52 52.0 52 51 19 281 5.5 52

NICKUFF RETURNS									
	No.	Yds	Avg	Long	TD				
Blount	18	535	29.7	91	0				
Staggers	14	333	23.8	46	0				
Pearson	4	114	28.5	35	0				
Sharp	1	9	9.0	9	0				
Wenzel	1	6	6.0	6	0				
Calland	1	0	0.0	0	0				
Washington	1	0	0.0	0	0				
Steelers	40	997	24.9	91	0				
Opponents	49	1068	21.8	100	1				
FIELD GO	ALS								

	1-19	20-29	30-39	40-49	50+
Mingo	2/2	1/6	0/0	2/7	0/3
Watson	2/2	2/2	0/1	1/4	0/1
Steelers	4/4	3/8	0/1	3/11	0/4
Opponents	7/9	1/3	4/7	2-12	1/1

1969 FINAL REGULAR-SEASON STATISTICS (Won 1, Lost 13)

Date	W-L	Score	Opponent	Attendance
9/21	W	16-13	Detroit	51,360
9/28	L	41-27	at Philadelphia	60,658
10/5	L	27-14	St. Louis	45,011
10/12	L	10-7	at N.Y. Giants	62,987
10/18	L	42-31	at Cleveland	84,078
10/26	L	14-7	Washington	47,557
11/2	L	38-34	Green Bay	46,403
11/9	L	38-7	at Chicago	45,856
11/16	L	24-3	Cleveland	47,670
11/23	L	52-14	at Minnesota	47,202
11/30	L	47-10	at St. Louis	43,721
12/7	L	10-7	Dallas	24,990
12/14	L	21-17	N.Y. Giants	21,069
12/21	L	27-24	at New Orleans	72,256

Mingo 0 0 0 0 26/26 12/26 0 Jefferson 9 0 9 0 0/0 0/0 0/0 Gros 7 4 3 0 0/0 0/0 0/0 0 Henderson 3 0 10 0/0 0/0 0/0 Bankston 1 1 0 0 0/0 0/0 0/0 Shiner 1 1 0 0 0/0 0/0 0/0 McCall 1 0 0 1 26/26 12/26 0 Steelers 26 8 17 126/26 12/26 0		TD	Ru	Pa	Rt	PAT	EC	2Pt	Pts
Jefferson 9 0 9 0 0/0									
Gros 7 4 3 0 0 0/0 0/0 0 Hoak 3 2 1 0 0/0 0/0 0 Henderson 3 0 3 0 0/0 0/0 0/0 Henderson 1 1 0 0 0/0 0/0 0/0 Shiner 1 1 0 0 0/0 0/0 0/0 Williams 1 0 1 0 0/0 0/0 0/0 McCall 1 0 0 1 0/0 0/0 WcCall 1 0 0 1 0/0 0/0 Opponents 50 17 27 649/50 17/25 2 4	Mingo	U	U	U	U	26/26	12/26	U	62
Hoak 3 2 1 0 0/0 0/0 0/0 0 Henderson 3 0 3 0 0/0 0/0 0/0 0 Bankston 1 1 0 0 0/0 0/0 0/0 0 Shiner 1 1 0 0 0/0 0/0 0/0 0 Williams 1 0 1 0 0/0 0/0 0/0 0 Williams 1 0 0 1 0/0 0/0 0/0 0 Steelers 26 8 17 1 26/26 12/26 0 Opponents 50 17 27 6 49/50 17/25 2 4	Jefferson	9	0	9	0	0/0	0/0	0	54
Henderson 3 0 3 0 0/0 0/0 0/0 0 Bankston 1 1 0 0 0/0 0/0 0/0 0 Shiner 1 1 0 0 0/0 0/0 0/0 0 Williams 1 0 1 0 0/0 0/0 0/0 0 Williams 1 0 1 0 0/0 0/0 0 Steelers 26 8 17 126/26 12/26 0 Opponents 50 17 27 649/50 17/25 2	Gros	7	4	3	0	0/0	0/0	0	42
Bankston 1 1 0 0 0 0/0 0/0 0 Shiner 1 1 0 0 0 0/0 0/0 0 Williams 1 0 1 0 0/0 0/0 0 McCall 1 0 0 1 0/0 0/0 0 Steelers 26 8 17 126/26 12/26 0 Opponents 50 17 27 649/50 17/25 2	Hoak	3	2	1	0	0/0	0/0	0	18
Shiner 1 1 0 0 0/0 0/0 0 0 Williams 1 0 1 0 0/0 0/0 0 0 McCall 1 0 0 1 0/0 0/0 0/0 0 Steelers 26 8 17 1 26/26 12/26 0 <td< td=""><td>Henderson</td><td>3</td><td>0</td><td>3</td><td>0</td><td>0/0</td><td>0/0</td><td>0</td><td>18</td></td<>	Henderson	3	0	3	0	0/0	0/0	0	18
Williams 1 0 1 0 0/0 0/0 0 McCall 1 0 0 1 0/0 0/0 0 Steelers 26 8 17 1 26/26 12/26 0 Opponents 50 17 27 6 49/50 17/25 2 4	Bankston	1	1	0	0	0/0	0/0	0	6
McCall 1 0 0 1 0/0 0/0 0 Steelers 26 8 17 1 26/26 12/26 0 0 Opponents 50 17 27 6 49/50 17/25 2 4	Shiner	1	1	0	0	0/0	0/0	0	6
Steelers 26 8 17 1 26/26 12/26 0 7 Opponents 50 17 27 6 49/50 17/25 2 4	Williams	1	0	1	0	0/0	0/0	0	6
Opponents 50 17 27 6 49/50 17/25 2 4	McCall	1	0	0	1	0/0	0/0	0	6
	Steelers	26	8	17	1	26/26	12/26	0	218
Sacks: N/A Steelers: 33.0, Opponents: 52.0	Opponents	50	17	27	6	49/50	17/25	2	404
	Sacks: N/A S	Stee	lers:	33.0	0, 0	pponer	nts: 52.	0	
RUSHING									

INTERCEPTIONS										
	No.	Yds	Avg	Long	TD					
Hohn	5	64	12.8	24	0					
Martha	5	37	7.4	15	0					
Shorter	3	47	15.7	23	0					
Stenger	3	36	12.0	19	0					
Russell	2	48	24.0	26	0					
May	2	4	2.0	2	0					
Calland	2	0	0.0	0	0					
Hillebrand	1	14	14.0	14	0					
Hinton	1	7	7.0	7	0					
Woodson	1	0	0.0	0	0					
Steelers	25	257	10.3	26	0					
Opponents	29	535	18.4	77t	3					
PUNTING										

Yds

3254 42.3

3254 42.3

61 0

61 0

77

Walden

Steelers

	Pittsburgh	Opponent
Total First Downs	210	260
Rushing	81	101
Passing	115	142
Penalty	14	17
Total Net Yards	3626	4401
Avg. Per Game	259.0	314.4
Total Plays	843	898
Avg. Per Play	4.3	4.9
Net Yards Rushing	1542	1732
Avg. Per Game	110.1	123.7
Total Rushes	400	455
Net Yards Passing	2084	2669
Avg. Per Game	148.9	190.6
Sacked/Yards Lost	52/374	33/304
Gross Yards	2458	2973
Att./Completions	391/176	410/227
Completion Pct.	45.0	55.4
Had Intercepted	29	25
Punts/Average	77/42.3	65/40.1
Penalties/Yards	67/659	74/772
Fumbles/Ball Lost	36/16	25/9
Touchdowns	26	50
Rushing	8	17
Passing	17	27
Returns	1	6

RUSHING									
	No.	Yds	Avg	Long	TD				
Hoak	151	531	3.5	13	2				
Gros	116	343	3.0	16	4				
Bankston	62	259	4.2	15	1				
Hanratty	10	106	10.6	31	0				
McCall	30	98	3.3	14	0				
Nix	10	70	7.0	20	0				
Shiner	14	55	3.9	18	1				
Jefferson	4	46	11.5	22	0				
Wilburn	2	29	14.5	35	0				
Campbell	1	5	5.0	5	0				
Steelers	400	1542	3.9	35	8				
Opponents	455	1732	3.8	54	17				
RECEIV	ING								

Opponents		65 2608		40.1	55	0			
PUNT RETURNS									
	Ret	FC	Yds	Avg	Long	TD			
Campbell	28	7	133	4.8	23	0			
Jefferson	4	2	23	5.8	9	0			
Martha	3	2	0	0.0	0	0			
Hoak	1	1	9	9.0	9	0			
Davis	1	0	0	0.0	0	0			
Beatty	0	1	0	0.0	0	0			
Steelers	37	13	165	4.5	23	0			
Opponents	41	15	396	9.7	83t	1			
KICKO	FF R	ŧτU	RNS						

Fumbles/Ball Los	36/16			25/	9	Ac	
Touchdowns		26			50)	Ва
Rushing Passing Returns			8			,	w
		17			27		М
			1				Ca
SCORE BY	PER	(OD					
SCORE BY	PER) 01	(1) 1 Q2	Q 3	Q4	OT	Pts	St
SCORE BY			Q3 35	Q4 79	OT 0	Pts 218	Al St O

No.	Yds	Avg	Long	TD
67	1079	16.1	63	9
20	373	18.7	53	0
20	190	9.5	26	1
17	131	7.7	20	3
12	231	19.3	34	0
12	188	15.7	45	3
9	116	12.9	19	0
6	80	13.3	19	0
6	6	1.0	8	0
3	14	4.7	6t	1
2	2	1.0	5	0
1	32	32.0	32	0
1	16	16.0	16	0
176	2458	14.0	63	17
227	2973	13.1	58	27
	67 20 20 17 12 12 9 6 6 3 2 1	67 1079 20 373 20 190 17 131 12 231 12 188 9 116 6 80 6 6 6 3 14 2 2 1 32 1 16 176 2458	67 1079 16.1 20 373 18.7 20 190 9.5 17 131 7.7 12 231 19.3 12 188 15.7 9 116 12.9 6 80 13.3 6 6 1.0 3 14 4.7 2 2 1.0 1 32 32.0 1 16 16.0 176 2458 14.0	67 1079 16.1 63 20 373 18.7 53 20 190 9.5 26 17 131 7.7 20 12 231 19.3 34 12 188 15.7 45 9 116 12.9 19 6 80 13.3 19 6 6 6 1.0 8 3 14 4.7 6t 2 2 1.0 5 1 32 32.0 32 1 16 16.0 16 176 2458 14.0 63

KICKOFF RETURNS									
	No.	Yds	Avg	Long	TD				
Campbell	26	522	20.1	46	0				
McCall	21	532	25.3	101t	1				
Bankston	4	89	22.3	41	0				
Jefferson	4	80	20.0	27	0				
Woodson	1	18	18.0	18	0				
Davis	3	0	0.0	0	0				
Kolb	1	0	0.0	0	0				
Steelers	60	1241	21.0	101t	1				
Opponents	46	962	20.9	96t	1				
FIELD GOALS									
1	L-19 20	-29 30	1-39	40-49	50+				

4/7

2/9 0/0

3/6 0/0

Opponents 3/3 • Team Record

Mingo

Steelers

5/6 1/4

5/6 1/4 4/7 2/9 0/0

> 5/7 6/9

PASSING									
	Att	Cmp	Yds	Cmp%	TD	Int	Long	Sack/Lost	Rating
Shiner	209	97	1422	46.4	7	10	63	24/157	60.3
Hanratty	126	52	716	41.3	8	13	41	20/168	41.7
Nix	53	25	290	47.2	2	6	47	7/39	37.2
Hoak	3	2	30	66.7	0	0	16	1/10	99.3
Steelers	391	176	2458	45.0	17	29	63	52/374	49.4
Opponents	410	227	2973	55.4	27	25	58	33/304	75.0